New York State Law 2805-t Hospital Clinical Staffing Committee

SOUTH SHORE UNIVERSITY HOSPITAL

PFI Number: 924

HOSPITAL CLINICAL STAFFING COMMITTEE CHARGE

The New York State Hospital Clinical Staffing Committee (NYSHCSC) law enacted in June 2021 requires hospitals to collaboratively develop and implement a clinical staffing plan for registered nurses (RNs) and other members of the frontline team. The hospital clinical staffing committee (HCSC) is charged with creating a forum to give frontline workers, RNs, licensed practical nurses (LPNs) and nursing assistive staff, including certified nursing assistants (CNAs), patient care attendants (PCTs), medical assistants (MAs) and unit clerks a role/voice in developing unit level staffing plans—while preserving management's role in designing and implementing the staffing plan. The HCSC's primary responsibilities are to develop and oversee implementation of the hospital's annual clinical staffing plan.



Acute Care Inpatient Units

CTICU - 10 Beds

Date of Services Budgeted: FY 2024

Average Number of Patients Per Day:	8
-------------------------------------	---

	Number of Staff									
Direct Caregivers	Scheduled Hours	Shift Length	Mon	Tues	Wed	Thu	Fri	Sat	Sun	
	Day Shift									
RN/Charge Nurse	7am-7:30pm	12.00	4.00	4.00	4.00	4.00	4.00	4.00	4.00	
Nursing Attendant	7am-3pm	8.00	1.00	1.00	1.00	1.00	1.00	1.00	1.00	
Ward clerk	7am-3pm	8.00	1.0	1.0	1.0	1.0	1.0	1.0	1.0	
Asst. Nurse Mgr.	8am-6pm	10.00	1.00	1.00		1.00	1.00			

	Evening Shift								
Nursing Attendant	3p-11pm	8.00	1.00	1.00	1.00	1.00	1.00	1.00	1.00
Ward clerk	3p-11pm	8.00	1.00	1.00	1.00	1.00	1.00	1.00	1.00

		Night Shift								
RN/Charge Nurse	7pm-7:30am	12.00	4.00	4.00	4.00	4.00	4.00	4.00	4.00	
Nursing Attendant	11pm-7am	8.00	1.00	1.00	1.00	1.00	1.00	1.00	1.00	
Asst. Nurse Mgr.	10pm-8am	10.00			1.00	1.00	1.00	1.00		



[PFI 924] [SOUTH SHORE UNIVERSITY HOSPITAL] Acute Care Inpatient Units

<u>Skills</u>	<u>Sh</u> Day	ift Coverag	ze			
	Day	Shift Coverage				
		Evening	Night			
Unit Nurse Management	Χ					
Assistant Nurse Management	Χ	Х	Х			
Staff Educator	Χ	Х	Χ			
Clinical Nurse Specialist						
Unit Clerical Support	Х	Х				
1:1 Patient Observer/sitter	Х	Х	Х			
Admissions Nurse (Facilitator/ Functional Nurse)						
Patient Transport Team	Х	Х	Х			
IV Therapy Team / Line Access						
Monitor /Tele Technician						
Rapid Response Team	Х	Х	Х			
Respiratory Therapy Support	Х	Х	Х			
Nutritionist	Х	Х				
Rehab Activities (OT, PT, Speech)	Х	Х				
Clinical Pharmacist	Х	Х	Х			
Licensed Social Services / Case Management	Х	х				
Spiritual Services	Х	Х	Х			
Hospitalist / NP / PA	Х	Х	Χ			
Intensivist	Х					
Nursing Student	Х	Х				
Recreation / Milieu Therapist (BH units)						
Intern / Resident	Х	Х	Х			
Other						



Acute Care Inpatient Units

MICU/SICU - 26 Beds

Date of Services Budgeted: FY 2024

Average Number of Patients Per Day:	21
-------------------------------------	----

	Number of Staff									
Direct Caregivers	Scheduled Hours	Shift Length	Mon	Tues	Wed	Thu	Fri	Sat	Sun	
	Day Shift									
RN/Charge Nurse	7am-7:30pm	12.00	11.00	11.00	11.00	11.00	11.00	11.00	11.00	
Nursing Attendant	7am-3pm	8.00	2.00	2.00	2.00	2.00	2.00	2.00	2.00	
Ward Clerk	7am-3pm	8.00	2.00	2.00	2.00	2.00	2.00	2.00	2.00	
Asst. Nurse Mgr.	7a-5p/12p-10p	10.00	.50	1.50	1.50	2.00	1.50	1.50	.50	

		Evening Shift								
Nursing Attendant	3p-11pm	8.00	2.00	2.00	2.00	2.00	2.00	2.00	2.00	
Ward Clerk	3p-11pm	8.00	2.00	2.00	2.00	2.00	2.00	2.00	2.00	

		Night Shift							
RN/Charge Nurse	7pm-7:30am	12.00	11.00	11.00	11.00	11.00	11.00	11.00	11.00
Nursing Attendant	11pm-7am	8.00	2.00	2.00	2.00	2.00	2.00	2.00	2.00
Asst. Nurse Mgr.	12p-10p/10p-8a	10.00	1.0	1.0	1.0	1.0			



[PFI 924] [SOUTH SHORE UNIVERSITY HOSPITAL] Acute Care Inpatient Units

Additional Care Team Members										
<u>Skills</u>	<u>S</u> h	ift Covera	g <u>e</u>							
	Day	Evening	Night							
Unit Nurse Management	Х									
Assistant Nurse Management	Х	Х	Х							
Staff Educator	Х	Х	Χ							
Clinical Nurse Specialist										
Unit Clerical Support	Х	Х								
1:1 Patient Observer/sitter	Х	Х	Х							
Admissions Nurse (Facilitator/ Functional Nurse)										
Patient Transport Team	Х	Х	Х							
IV Therapy Team / Line Access										
Monitor /Tele Technician										
Rapid Response Team	Х	Х	Х							
Respiratory Therapy Support	Х	Х	Х							
Nutritionist	Х	Х								
Rehab Activities (OT, PT, Speech)	Х	Х								
Clinical Pharmacist	Х	Х	Х							
Licensed Social Services / Case Management	Х	Х								
Spiritual Services	Х	Х	Х							
Hospitalist / NP / PA	Χ	Х	Χ							
Intensivist	Х	Х								
Nursing Student	Х	Х								
Recreation / Milieu Therapist (BH units)										
Intern / Resident	Х	Х	Х							
Other										



[PFI 924] [SOUTH SHORE UNIVERSITY HOSPITAL] Acute Care Inpatient Units

Neuro ICU -8 Beds

Date of Services Budgeted: FY 2024

Average Number of Patients Per Day:	7
-------------------------------------	---

	Number of Staff									
Direct Caregivers	Scheduled Hours	Shift Length	Mon	Tues	Wed	Thu	Fri	Sat	Sun	
	Day Shift									
RN/Charge Nurse	7am-7:30pm	12.00	4.00	4.00	4.00	4.00	4.00	4.00	4.00	
Nursing Attendant	7am-3pm	8.00	1.00	1.00	1.00	1.00	1.00	1.00	1.00	
Ward Clerk	7am-3pm	8.00	1.00	1.00	1.00	1.00	1.00	1.00	1.00	
Asst. Nurse Mgr.	7am-5p	10.00	1.00	1.00	1.00		1.00			

		Evening Shift									
Nursing Attendant	3p-11pm	8.00	1.00	1.00	1.00	1.00	1.00	1.00	1.00		
Ward Clerk	3p-11pm	8.00	1.00	1.00	1.00	1.00	1.00	1.00	1.00		

	Night Shift								
RN/Charge Nurse	7pm-7:30am	12.00	4.00	4.00	4.00	4.00	4.00	4.00	4.00
Nursing Attendant	11pm-7am	8.00	1.00	1.00	1.00	1.00	1.00	1.00	1.00
Asst. Nurse Mgr.	10pm-8am	10.00	1.00	1.00		1.00	1.00		



[PFI 924] [SOUTH SHORE UNIVERSITY HOSPITAL] Acute Care Inpatient Units

Additional Care Tea	m Meml	bers	
<u>Skills</u>	<u>S</u> h	ift Coverag	<u>ge</u>
	Day	Evening	Night
Unit Nurse Management	Х		
Assistant Nurse Management	Х	Х	Χ
Staff Educator	Х	Х	Χ
Clinical Nurse Specialist			
Unit Clerical Support	Х	Х	
1:1 Patient Observer/sitter	Х	Х	Х
Admissions Nurse (Facilitator/ Functional Nurse)			
Patient Transport Team	Х	Х	Х
IV Therapy Team / Line Access			
Monitor /Tele Technician			
Rapid Response Team	Х	Х	Х
Respiratory Therapy Support	Х	Х	Х
Nutritionist	Х	Х	
Rehab Activities (OT, PT, Speech)	Х	Х	
Clinical Pharmacist	Х	Х	Х
Licensed Social Services / Case Management	Х	х	
Spiritual Services	Х	Х	Х
Hospitalist / NP / PA	Х	Х	Χ
Intensivist	Х	Х	
Nursing Student	Х	Х	
Recreation / Milieu Therapist (BH units)			
Intern / Resident	Х	Х	Х
Other			
		1	




[PFI 924] [SOUTH SHORE UNIVERSITY HOSPITAL] Acute Care Inpatient Units

3 Tower -34 Beds

Date of Services Budgeted: FY 2024

A well-staffed unit is not only defined by the number of caregivers included in the team, but by the carefully chosen members of each team depending upon the needs of each patient and the unit overall.

*Mixed unit of stepdown and telemetry patients. Number of nurses is dependent on number of tele patients at 6:1 versus stepdown at 3:1 ratio



			Number of Staff						
Direct Caregivers	Scheduled Hours	Shift Length	Mon	Tues	Wed	Thu	Fri	Sat	Sun
		Day Shift							
RN/Charge Nurse	7am-7:30pm	12.00	* 7/8.	* 7/8.	* 7/8.	* 7/8.	* 7/8.	* 7/8.	* 7/8.
Nursing Attendant	7am-3pm	8.00	3.00	3.00	3.00	3.00	3.00	3.00	3.00
Ward Clerk	7am-3pm	8.0	1.0	1.0	1.0	1.0	1.0	1.0	1.0
Asst. Nurse Mgr.	7a-5p/12p-10p	10.00	1.0	1.0	1.0	1.0	2.0	1.0	1.0

	Evening Shift								
Nursing Attendant	3p-11pm	8.00	3.00	3.00	3.00	3.00	3.00	3.00	3.00
Ward Clerk	3p-11pm	8.0	1.0	1.0	1.0	1.0	1.0	1.0	1.0

	Night Shift								
RN/ Charge Nurse	7pm-7:30am	12.00	* 7/8.						
Nursing Attendant	11pm-7am	8.00	3.00	3.00	3.00	3.00	3.00	3.00	3.00
Asst. Nurse Mgr.	12p-10p/10p-8a	10.00	1.00		1.0	1.0			1.00



[PFI 924] [SOUTH SHORE UNIVERSITY HOSPITAL] Acute Care Inpatient Units

Additional Care Tea	m Meml	bers	
<u>Skills</u>	<u>S</u> h	ift Covera	g <u>e</u>
	Day	Evening	Night
Unit Nurse Management	Х		
Assistant Nurse Management	Х	Х	Χ
Staff Educator	Х	Х	Χ
Clinical Nurse Specialist			
Unit Clerical Support	Х	Х	
1:1 Patient Observer/sitter	Х	Х	Х
Admissions Nurse (Facilitator/ Functional Nurse)			
Patient Transport Team	Х	Х	Χ
IV Therapy Team / Line Access			
Monitor /Tele Technician	Х	Х	Χ
Rapid Response Team	Х	Х	Х
Respiratory Therapy Support	Х	Х	Х
Nutritionist	Х	Х	
Rehab Activities (OT, PT, Speech)	Х	Х	
Clinical Pharmacist	Х	Х	Χ
Licensed Social Services / Case Management	Х	Х	Х
Spiritual Services	Х	Х	Χ
Hospitalist / NP / PA	Х	Х	Χ
Intensivist			
Nursing Student	Х	Х	
Recreation / Milieu Therapist (BH units)			
Intern / Resident	Х	Х	Х
Other			
		1	



Acute Care Inpatient Units

2 Brackett - 33 Beds

Date of Services Budgeted: FY 2024

A well-staffed unit is not only defined by the number of caregivers included in the team, but by the carefully chosen members of each team depending upon the needs of each patient and the unit overall.

Average Number of Patients Per Day:	19
-------------------------------------	----

Does not include AD/DC RN that is weekdays 4 days a week

			Number of Staff							
Direct Caregivers	Scheduled Hours	Shift Length	Mon	Tues	Wed	Thu	Fri	Sat	Sun	
		Day Shift								
RN/Charge Nurse	7am-7:30pm	12.00	*4.00	*4.00	*4.00	*4.00	*4.00	4.00	4.00	
Nursing Attendant	7am-3pm	8.00	3.00	3.00	3.00	3.00	3.00	3.00	3.00	
Ward Clerk	7am-3pm	8.0	1.0	1.0	1.0	1.0	1.0	1.0	1.0	
Asst. Nurse Mgr.	7am-5pm	10.00	1.00	1.00	1.00	1.00				

	Evening Shift								
Nursing Attendant	3p-11pm	8.00	3.00	3.00	3.00	3.00	3.00	3.00	3.00
Ward Clerk	3p-11pm	8.0	1.0	1.0	1.0	1.0	1.0	1.0	1.0

	Night Shift								
RN/Charge Nurse	7pm-7:30am	12.00	4.00	4.00	4.00	4.00	4.00	4.00	4.00
Nursing Attendant	11pm-7am	8.00	3.00	3.00	3.00	3.00	3.00	3.00	3.00
Asst. Nurse Mgr.	8pm-6am	10.00		1.00	1.00		1.00	1.00	



[PFI 924] [SOUTH SHORE UNIVERSITY HOSPITAL] Acute Care Inpatient Units

Additional Care Team Members									
<u>Skills</u>	<u>S</u> h	ift Covera	g <u>e</u>						
	Day	Evening	Night						
Unit Nurse Management	Х								
Assistant Nurse Management	Х	Х	Χ						
Staff Educator	Х	Х	Χ						
Clinical Nurse Specialist									
Unit Clerical Support	Х	Х							
1:1 Patient Observer/sitter	Х	Х	Х						
Admissions Nurse (Facilitator/ Functional Nurse)		х							
Patient Transport Team	Х	Х	Х						
IV Therapy Team / Line Access									
Monitor /Tele Technician	Х	Х	Х						
Rapid Response Team	Х	Х	Х						
Respiratory Therapy Support	Х	Х	Х						
Nutritionist	Х	Х							
Rehab Activities (OT, PT, Speech)	Х	Х							
Clinical Pharmacist	Х	Х	Х						
Licensed Social Services / Case Management	Х	х							
Spiritual Services	Х	Х	Х						
Hospitalist / NP / PA	Х	Х	Χ						
Intensivist									
Nursing Student	Х	Х							
Recreation / Milieu Therapist (BH units)									
Intern / Resident	Х	Х	Х						
Other									



Acute Care Inpatient Units

2 Gulden-20 Beds

Date of Services Budgeted: FY 2024

Average Number of Patients Per Day:	16
-------------------------------------	----

			Number of Staff							
Direct Caregivers	Scheduled Hours	Shift Length	Mon	Tues	Wed	Thu	Fri	Sat	Sun	
	Day Shift									
RN/Charge Nurse	7am-7:30pm	12.00	3.00	3.00	3.00	3.00	3.00	3.00	3.00	
Nursing Attendant	7am-3pm	8.00	2.00	2.00	2.00	2.00	2.00	2.00	2.00	
Ward Clerk	7am-3pm	8.00	1.0	1.0	1.0	1.0	1.0	1.0	1.0	
Asst. Nurse Mgr.	10am-8pm	10.00		1.00	1.00		1.00	1.00		

	Evening Shift								
Nursing Attendant	3p-11pm	8.00	2.00	2.00	2.00	2.00	2.00	2.00	2.00
Ward Clerk	3p-11pm	8.00	1.0	1.0	1.0	1.0	1.0	1.0	1.0

	Night Shift									
RN/Charge Nurse	7pm-7:30am	12.00	3.00	3.00	3.00	3.00	3.00	3.00	3.00	
Nursing Attendant	11pm-7am	8.00	2.00	2.00	2.00	2.00	2.00	2.00	2.00	
Asst. Nurse Mgr.	10pm-8am	10.00								



[PFI 924] [SOUTH SHORE UNIVERSITY HOSPITAL] Acute Care Inpatient Units

Additional Care Team Members									
<u>Skills</u>	<u>S</u> h	ift Covera	g <u>e</u>						
	Day	Evening	Night						
Unit Nurse Management	Х								
Assistant Nurse Management	Х	Х	Χ						
Staff Educator	Х	Х	Χ						
Clinical Nurse Specialist									
Unit Clerical Support	Х	Х							
1:1 Patient Observer/sitter	Х	Х	Х						
Admissions Nurse (Facilitator/ Functional Nurse)									
Patient Transport Team	Х	Х	Х						
IV Therapy Team / Line Access									
Monitor /Tele Technician	Х	Х	Χ						
Rapid Response Team	Х	Х	Х						
Respiratory Therapy Support	Х	Х	Х						
Nutritionist	Х	Х							
Rehab Activities (OT, PT, Speech)	Х	Х							
Clinical Pharmacist	Х	Х	Х						
Licensed Social Services / Case Management	Х	х							
Spiritual Services	Х	Х	Χ						
Hospitalist / NP / PA	Х	Х	Χ						
Intensivist									
Nursing Student	Х	Х							
Recreation / Milieu Therapist (BH units)									
Intern / Resident	Х	Х	Χ						
Other									



Acute Care Inpatient Units

*4 Tower – 42 Beds

Date of Services Budgeted: FY 2024

Average Number of Patients Per Day:	38
-------------------------------------	----

- Does not include AD/DC RN (Monday -Friday)
- Tele patients 6:1, Post open heart patients 5:1

			Number of Staff							
Direct Caregivers	Scheduled Hours	Shift Length	Mon	Tues	Wed	Thu	Fri	Sat	Sun	
	Day Shift									
RN/Charge Nurse	7am-7:30pm	12.00	* 7/8.	* 7/8.	* 7/8.	*7/8	* 7/8.	7/8.0	7/8.0	
Nursing Attendant	7am-3pm	8.00	4.00	4.00	4.00	4.00	4.00	4.00	4.00	
Ward Clerk	7am-3pm	8.00	1.0	1.0	1.0	1.0	1.0	1.0	1.0	
Asst. Nurse Mgr.	7am-5p/12p-10p	10.00	1.00	0.50	1.50	1.50	1.50			

	Evening Shift									
Nursing Attendant	3p-11pm	8.00	4.00	4.00	4.00	4.00	4.00	4.00	4.00	
Ward Clerk	3p-11pm	8.00	1.0	1.0	1.0	1.0	1.0	1.0	1.0	

	Night Shift								
RN/Charge Nurse	7pm-7:30am	12.00	*7/8	*7/88	*7/88	* 7/88	*7/88	*7/88	*7/88
Nursing Attendant	11pm-7am	8.00	4.00	4.00	4.00	4.00	4.00	4.00	4.00
Asst. Nurse Mgr.	12p-10p/10p-8a	10.00		1.50	1.50	0.50	1.50	1.00	



^{*}Asterisk indicates final staffing plan decision by Executive Director.

[PFI 924] [SOUTH SHORE UNIVERSITY HOSPITAL] Acute Care Inpatient Units

Additional Care Team Members									
<u>Skills</u>	<u>S</u> h	ift Covera	g <u>e</u>						
	Day	Evening	Night						
Unit Nurse Management	Χ								
Assistant Nurse Management	Х	Х	Х						
Staff Educator	Х	Х	Χ						
Clinical Nurse Specialist									
Unit Clerical Support	Χ	Х							
1:1 Patient Observer/sitter	Х	Х	Х						
Admissions Nurse (Facilitator/ Functional Nurse)		х							
Patient Transport Team	Х	Х	Х						
IV Therapy Team / Line Access									
Monitor /Tele Technician	Х	Х	Χ						
Rapid Response Team	Х	Х	Х						
Respiratory Therapy Support	Х	Х	Х						
Nutritionist	Х	Х							
Rehab Activities (OT, PT, Speech)	Х	Х							
Clinical Pharmacist	Х	Х	Х						
Licensed Social Services / Case Management	Х	х							
Spiritual Services	Х	Х	Х						
Hospitalist / NP / PA	Х	Х	Χ						
Intensivist									
Nursing Student	Х	Х							
Recreation / Milieu Therapist (BH units)									
Intern / Resident	Х	Х	Х						
Other									



[PFI 924] [SOUTH SHORE UNIVERSITY HOSPITAL] Acute Care Inpatient Units

*5 Tower – 42 Beds

Date of Services Budgeted: FY 2024

Average Number of Patients Per Day:	38
-------------------------------------	----

			Number of Staff							
Direct Caregivers	Scheduled Hours	Shift Length	Mon	Tues	Wed	Thu	Fri	Sat	Sun	
	Day Shift									
RN/Charge Nurse	7am-7:30pm	12.00	7.00	7.00	7.00	7.00	7.00	7.00	7.00	
Nursing Attendants	7am-3pm	8.00	4.0	4.0	4.0	4.0	4.0	4.0	4.0	
Ward Clerks	7am-3pm	8.0	1.0	1.0	1.0	1.0	1.0	1.0	1.0	
Asst. Nurse Mgr.	10a-8p/2p-12m	10.00	1.00	1.50	1.50	1.50	0.50			

	Evening Shift									
Nursing Attendants	3p-11pm	8.00	4.0	4.0	4.0	4.0	4.0	4.0	4.0	
Ward Clerks	3p-11pm	8.0	1.0	1.0	1.0	1.0	1.0	1.0	1.0	

	Night Shift									
RN/Charge Nurse	7pm-7:30am	12.00	7.00	7.00	7.00	7.00	7.00	7.00	7.00	
Nursing Attendants	11pm-7am	8.00	4.00	4.00	4.00	4.00	4.00	4.00	4.00	
Asst. Nurse Mgr.	2p-12m/10p-8a	10.00	1.00	1.50	0.50	0.50	1.50	1.00		



^{*}Asterisk indicates final staffing plan decision by Executive Director.

[PFI 924] [SOUTH SHORE UNIVERSITY HOSPITAL] Acute Care Inpatient Units

Additional Care Tea	m Meml	pers	
<u>Skills</u>	<u>S</u> h	ift Covera	g <u>e</u>
	Day	Evening	Night
Unit Nurse Management	Х		
Assistant Nurse Management	Х	Х	Х
Staff Educator	Х	Х	Χ
Clinical Nurse Specialist			
Unit Clerical Support	Х	Х	
1:1 Patient Observer/sitter	Х	Х	Х
Admissions Nurse (Facilitator/ Functional Nurse)			
Patient Transport Team	Х	Х	Х
IV Therapy Team / Line Access			
Monitor /Tele Technician	Х	Х	Х
Rapid Response Team	Х	Х	Х
Respiratory Therapy Support	Х	Х	Х
Nutritionist	Х	Х	
Rehab Activities (OT, PT, Speech)	Х	Х	
Clinical Pharmacist	Х	Х	Χ
Licensed Social Services / Case Management	Х	х	
Spiritual Services	Х	Х	Χ
Hospitalist / NP / PA	Х	Х	Х
Intensivist			
Nursing Student	Х	Х	
Recreation / Milieu Therapist (BH units)			
Intern / Resident	Х	Х	Х
Other			



Acute Care Inpatient Units

*6 Tower – 42 Beds

Date of Services Budgeted: FY 2024

Average Number of Patients Per Day:	38
-------------------------------------	----

			Number of Staff							
Direct Caregivers	Scheduled Hours	Shift Length	Mon	Tues	Wed	Thu	Fri	Sat	Sun	
	Day Shift									
RN/Charge Nurse	7am-7:30pm	12.00	7.00	7.00	7.00	7.00	7.00	7.00	7.00	
Nursing Attendant	7am-3pm	8.00	4.0	4.0	4.0	4.0	4.0	4.0	4.0	
Ward Clerks	7am-3pm	8.00	1.0	1.0	1.0	1.0	1.0	1.0	1.0	
Asst. Nurse Mgr.	10a-8p/12p-10p	10.00	0.50	1.00	1.50	1.50	0.50	1.00		

	Evening Shift									
Nursing Attendant	3p-11pm	8.00	4.0	4.0	4.0	4.0	4.0	4.0	4.0	
Ward Clerks	3p-11pm	8.00	1.0	1.0	1.0	1.0	1.0	1.0	1.0	

	Night Shift								
RN/Charge Nurse	7pm-7:30am	12.00	7.00	7.00	7.00	7.00	7.00	7.00	7.00
Nursing Attendant	11pm-7am	8.00	4.00	4.00	4.00	4.00	4.00	4.00	4.00
Asst. Nurse Mgr.	12p-10p/10p-8a	10.00	0.50	1.00	1.50	0.50	0.50	1.00	1.00



^{*}Asterisk indicates final staffing plan decision by Executive Director.

[PFI 924] [SOUTH SHORE UNIVERSITY HOSPITAL] Acute Care Inpatient Units

Additional Care Tea	m Meml	bers	
<u>Skills</u>	<u>S</u> h	ift Coverag	<u>ge</u>
	Day	Evening	Night
Unit Nurse Management	Х		
Assistant Nurse Management	Х	Х	Χ
Staff Educator	Х	Х	Χ
Clinical Nurse Specialist			
Unit Clerical Support	Х	Х	
1:1 Patient Observer/sitter	Х	Х	Χ
Admissions Nurse (Facilitator/ Functional Nurse)			
Patient Transport Team	Х	Х	Χ
IV Therapy Team / Line Access			
Monitor /Tele Technician	Х	Х	Χ
Rapid Response Team	Х	Х	Х
Respiratory Therapy Support	Х	Х	Χ
Nutritionist	Х	Х	
Rehab Activities (OT, PT, Speech)	Х	Х	
Clinical Pharmacist	Х	Х	Χ
Licensed Social Services / Case Management	Х	х	
Spiritual Services	Х	Х	Χ
Hospitalist / NP / PA	Χ	Х	Χ
Intensivist			
Nursing Student	Х	Х	
Recreation / Milieu Therapist (BH units)			
Intern / Resident	Х	Х	Х
Other			
		1	



Acute Care Inpatient Units

ESSU

Date of Services Budgeted: FY 2024

Average Number of Patients Per Day:	27
-------------------------------------	----

			Number of Staff							
Direct Caregivers	Scheduled Hours	Shift Length	Mon	Tues	Wed	Thu	Fri	Sat	Sun	
	Day Shift									
RN/Charge Nurse	7am-7:30pm	12.00	5.00	5.00	5.00	5.00	5.00	5.00	5.00	
Nursing Attendant	7am-3pm	8.00	3.00	3.00	3.00	3.00	3.00	3.00	3.00	
Ward Clerk	7am-3pm	8.00	1.0	1.0	1.0	1.0	1.0	1.0	1.0	
Asst. Nurse Mgr.	7a-5p/12p-10p	12.00	1.00	1.00	1.00	1.00	1.00	1.00		

	Evening Shift									
Nursing Attendant	3p-11pm	8.00	3.00	3.00	3.00	3.00	3.00	3.00	3.00	
Ward Clerk	3p-11pm	8.00	1.0	1.0	1.0	1.0	1.0	1.0	1.0	

		Night Shift									
RN/Charge Nurse	7pm-7:30am	12.00	5.00	5.00	5.00	5.00	5.00	5.00	5.00		
Nursing Attendant	11pm-7am	8.00	3.00	3.00	3.00	3.00	3.00	3.00	3.00		
Asst. Nurse Mgr.	12p-10p/10p-8a	12.00	1.00	1.00	1.00	1.00	1.00		1.00		



[PFI 924] [SOUTH SHORE UNIVERSITY HOSPITAL] Acute Care Inpatient Units

Additional Care Team Members							
<u>Skills</u>	<u>Sh</u>	ift Covera	g <u>e</u>				
	Day	Evening	Night				
Unit Nurse Management	Χ						
Assistant Nurse Management	Χ	Х	Χ				
Staff Educator	Х	Х	Χ				
Clinical Nurse Specialist							
Unit Clerical Support	Χ	Х					
1:1 Patient Observer/sitter	Х	Х	Х				
Admissions Nurse (Facilitator/ Functional Nurse)							
Patient Transport Team	Х	Х	Х				
IV Therapy Team / Line Access							
Monitor /Tele Technician	Х	Х	Χ				
Rapid Response Team	Х	Х	Х				
Respiratory Therapy Support	Х	Х	Х				
Nutritionist	Х	Х					
Rehab Activities (OT, PT, Speech)	Х	Х					
Clinical Pharmacist	Х	Х	Х				
Licensed Social Services / Case Management	Х	х					
Spiritual Services	Х	Х	Х				
Hospitalist / NP / PA	Х	Х	Χ				
Intensivist							
Nursing Student	Χ	Х					
Recreation / Milieu Therapist (BH units)							
Intern / Resident	Х	Х	Х				
Other							



Acute Care Inpatient Units

2 East - 29 Beds

Date of Services Budgeted: FY 2024

Average Number of Patients Per Day:	23
-------------------------------------	----

					Nun	nber of	Staff		
Direct Caregivers	Scheduled Hours	Shift Length	Mon	Tues	Wed	Thu	Fri	Sat	Sun
	Day Shift								
RN/Charge Nurse	7am-7:30pm	12.0	5.0	5.0	5.0	5.0	5.0	5.0	5.0
Nursing Attendant	7am-3pm	8.0	2.0	2.0	2.0	2.0	2.0	2.0	2.0
Ward Clerk	7am-3pm	8.0	1.0	1.0	1.0	1.0	1.0	1.0	1.0

	Evening Shift								
Nursing Attendant	3p-11pm 8.00 2.0 2.0 2.0 2.0 2.0 2.0 2.0								
Ward Clerk	3p-11pm	8.00	2.0	2.0	2.0	2.0	2.0	2.0	2.0

	Night Shift								
RN/Charge Nurse	7pm-7:30am	12.00	5.0	5.0	5.0	5.0	5.0	5.0	5.0
Nursing Attendant	11pm-7am	8.00	2.00	2.00	2.00	2.00	2.00	2.00	2.00
Asst. Nurse Mgr.	12p-10p/10p-8a	10.00		1.00	1.00	1.00	1.00		



[PFI 924] [SOUTH SHORE UNIVERSITY HOSPITAL] Acute Care Inpatient Units

Additional Care Team Members							
<u>Skills</u>	<u>Sh</u>	ift Covera	g <u>e</u>				
	Day	Evening	Night				
Unit Nurse Management	Х						
Assistant Nurse Management	Х	Х	Χ				
Staff Educator	Х	Х	Χ				
Clinical Nurse Specialist							
Unit Clerical Support	Х	Х					
1:1 Patient Observer/sitter	Х	Х	Х				
Admissions Nurse (Facilitator/ Functional Nurse)							
Patient Transport Team	Х	Х	Х				
IV Therapy Team / Line Access							
Monitor /Tele Technician							
Rapid Response Team	Х	Х	Х				
Respiratory Therapy Support	Х	Х	Х				
Nutritionist	Х	Х					
Rehab Activities (OT, PT, Speech)	Х	Х					
Clinical Pharmacist	Х	Х	Х				
Licensed Social Services / Case Management	х	х					
Spiritual Services	Х	Х	Х				
Hospitalist / NP / PA	Х	Х	Х				
Intensivist							
Nursing Student	Х	Х					
Recreation / Milieu Therapist (BH units)							
Intern / Resident	Х	Х	Х				
Other							



[PFI 924] [SOUTH SHORE UNIVERSITY HOSPITAL] Acute Care Inpatient Units

NICU - 9 Beds

Date of Services Budgeted: FY 2024

Average Number of Patients Per Day:	6
-------------------------------------	---

					Nun	nber of	Staff		
Direct Caregivers	Scheduled Hours	Shift Length	Mon	Tues	Wed	Thu	Fri	Sat	Sun
			D	ay Shif	t				
RN/Charge Nurse	7am-7:30pm	12.00	3.00	3.00	3.00	3.00	3.00	3.00	3.00
Ward Clerk	7am-3pm	8.00	.5	.5	.5	.5	.5		

	Evening Shift								
Ward Clerk	3p-11pm	8.00	0.0	0.0	0.0	0.0	0.0	0.0	0.0

	Night Shift								
RN/Charge Nurse	7pm-7:30am	12.00	3.00	3.00	3.00	3.00	3.00	3.00	3.00
Unlicensed Assistive Personnel	11pm-7am	8.00	0.00	0.00	0.00	0.00	0.00	0.00	0.00
Asst. Nurse Mgr.	7pm-7:30 am	10.00		0.5	0.5	0.5	0.5		



[PFI 924] [SOUTH SHORE UNIVERSITY HOSPITAL] Acute Care Inpatient Units

			Additional Care Team Members							
<u>Skills</u>	Sh	ift Covera	g <u>e</u>							
	Day	Evening	Night							
Unit Nurse Management	Х									
Assistant Nurse Management	Х	Х	Χ							
Staff Educator	Х	Х	Χ							
Clinical Nurse Specialist										
Unit Clerical Support	Х	Х								
1:1 Patient Observer/sitter	Х	Х	Х							
Admissions Nurse (Facilitator/ Functional Nurse)										
Patient Transport Team	Х	Х	Х							
IV Therapy Team / Line Access										
Monitor /Tele Technician										
Rapid Response Team	Х	Х	Х							
Respiratory Therapy Support	Х	Х	Х							
Nutritionist	Х	Х								
Rehab Activities (OT, PT, Speech)	Х	Х								
Clinical Pharmacist	Х	Х	Х							
Licensed Social Services / Case Management	Х	х								
Spiritual Services	Х	Х	Х							
Hospitalist / NP / PA	Х	Х	Χ							
Intensivist										
Nursing Student	Х	Х								
Recreation / Milieu Therapist (BH units)										
Intern / Resident	Х	Х	Х							
Other										



[PFI 924] [SOUTH SHORE UNIVERSITY HOSPITAL]

Acute Care Inpatient Units

Delivery Room

Date of Services Budgeted: FY 2024

Average Number of Patients Per Day:	7
-------------------------------------	---

					Nun	nber of	Staff		
Direct Caregivers	Scheduled Hours	Shift Length	Mon	Tues	Wed	Thu	Fri	Sat	Sun
			D	ay Shif	t				
RN/Charge Nurse	7am-7:30pm	12.00	8.00	8.00	8.00	8.00	8.00	8.00	8.00
Nursing Attendant	7am-3pm	8.00	2.0	2.0	2.0	2.0	2.0	2.0	2.0
Ward Clerk	7am-3pm	8.0	1.0	1.0	1.0	1.0	1.0	1.0	1.0
Asst. Nurse Mgr.	7a-5pm	10.00	1.00	1.00	1.00	1.00	0.00	0.00	

			Eve	ening Sh	nift				
Nursing Attendant	3p-11pm	8.00	2.0	2.0	2.0	2.0	2.0	2.0	2.0
Ward Clerk	3p-11pm	8.00	1.0	1.0	1.0	1.0	1.0	1.0	1.0

		Night Shift							
RN/Charge Nurse	7pm-7:30am	12.00	7.00	7.00	7.00	7.00	7.00	7.00	7.00
Nursing Attendant	11pm-7am	8.00	2.00	2.00	2.00	2.00	2.00	2.00	2.00
Ward Clerk	11pm-7am	8.00	1.0	1.0	1.0	1.0	1.0	1.0	1.0
Asst. Nurse Mgr.	7pm-7:30am	12.00	1.00	1.00	1.00	1.00	1.00	1.00	1.00



[PFI 924] [SOUTH SHORE UNIVERSITY HOSPITAL] Acute Care Inpatient Units

Additional Care Tea	m Meml	bers	
<u>Skills</u>	<u>S</u> h	ift Coverag	<u>ge</u>
	Day	Evening	Night
Unit Nurse Management	Х		
Assistant Nurse Management	Х	Х	Χ
Staff Educator	Х	Х	Χ
Clinical Nurse Specialist			
Unit Clerical Support	Х	Х	
1:1 Patient Observer/sitter	Х	Х	Χ
Admissions Nurse (Facilitator/ Functional Nurse)			
Patient Transport Team	Х	Х	Χ
IV Therapy Team / Line Access			
Monitor /Tele Technician			
Rapid Response Team	Х	Х	Х
Respiratory Therapy Support	Х	Х	Х
Nutritionist	Х	Х	
Rehab Activities (OT, PT, Speech)	Х	Х	
Clinical Pharmacist	Х	Х	Χ
Licensed Social Services / Case Management	Х	х	
Spiritual Services	Х	Х	Х
Hospitalist / NP / PA	Х	Х	Χ
Intensivist			
Nursing Student	Х	Х	
Recreation / Milieu Therapist (BH units)			
Intern / Resident	Х	Х	Х
Other			
		1	



Acute Care Inpatient Units

Pediatrics – 6 Beds

Date of Services Budgeted: FY 2024

Average Number of Patients Per Day:	4
-------------------------------------	---

		Number of Staff							
Direct Caregivers	Scheduled Hours	Shift Length	Mon	Tues	Wed	Thu	Fri	Sat	Sun
			D	ay Shif	t				
RN/Charge Nurse	7am-7:30pm	12.00	2.00	2.00	2.00	2.00	2.00	2.00	2.00
Ward Clerk	7am-3pm	8.00	.5	.5	.5	.5	.5		
Asst. Nurse Mgr.	7a-5p/12p-10p	10.00	0.00	0.00	0.00	0.00	0.00	0.00	

			Eve	ning Sh	nift		
Unlicensed Assistive Personnel (NA/PCA/PCT/US)	3p-11pm	8.00					

			Ni	ght Shi	ft				
RN/Charge Nurse	7pm-7:30am	12.00	2.00	2.00	2.00	2.00	2.00	2.00	2.00
Unlicensed Assistive Personnel	11pm-7am	8.00							
Asst. Nurse Mgr.	10p-8a	10.00		0.50	0.50	0.50	0.50		



[PFI 924] [SOUTH SHORE UNIVERSITY HOSPITAL] Acute Care Inpatient Units

Additional Care Tea	m Meml	oers	
<u>Skills</u>	<u>S</u> h	ift Covera	g <u>e</u>
	Day	Evening	Night
Unit Nurse Management	Х		
Assistant Nurse Management	Х	Х	Χ
Staff Educator	Х	Х	Χ
Clinical Nurse Specialist			
Unit Clerical Support	Х	Х	
1:1 Patient Observer/sitter	Х	Х	Х
Admissions Nurse (Facilitator/ Functional Nurse)			
Patient Transport Team	Х	Х	Х
IV Therapy Team / Line Access			
Monitor /Tele Technician			
Rapid Response Team	Х	Х	Χ
Respiratory Therapy Support	Х	Х	Χ
Nutritionist	Х	Х	
Rehab Activities (OT, PT, Speech)	Х	Х	
Clinical Pharmacist	Х	Х	Χ
Licensed Social Services / Case Management	Х	х	
Spiritual Services	Х	Х	Χ
Hospitalist / NP / PA	Х	Х	Х
Intensivist			
Nursing Student	Х	Х	
Recreation / Milieu Therapist (BH units)			
Intern / Resident	Х	Х	Х
Other			

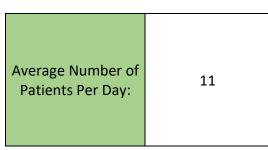


Acute Care Inpatient Units

*4 Brackett

Date of Services Budgeted: FY 2024

A well-staffed unit is not only defined by the number of caregivers included in the team, but by the carefully chosen members of each team depending upon the needs of each patient and the unit overall.



* Unit is under construction for expansion unknown completion date

					Nun	nber of	Staff		
Direct Caregivers	Scheduled Hours	Shift Length	Mon	Tues	Wed	Thu	Fri	Sat	Sun
			D	ay Shif	t				
RN/Charge Nurse	7am-7:30pm	12.00	* 2.0	* 2.00	*2.00	*2.00	*2.00	* 2.00	*2.00
Nursing Attendant	7am-3pm	8.00	*1.00	* 1.00	*1.00	*1.00	*1.00	*1.00	*1.00
Ward Clerk	7am-3pm	8.00	1.0	1.0	1.0	1.0	1.0	1.0	1.0
Asst. Nurse Mgr.	8am-6pm	10.00	1.00	1.00		1.00	1.00		

			Eve	ning Sh	nift					
Nursing Attendant	3p-11pm	o-11pm 8.00 *1.00 *1.00 *1.00 *1.00 *1.00 *								
Ward Clerk	3p-11pm	8.0	1.0	1.0	1.0	1.0	1.0	1.0	1.0	

		Night Shift							
RN/Charge Nurse	7pm-7:30am	12.00	*2.00	*2.00	* 2.00	* 2.00	*2.00	*2.00	*2.00
Nursing Attendant	11pm-7am	8.00	*1.00	*1.00	* 1.00	*1.00	*1.00	*1.00	*1.00
Asst. Nurse Mgr.	10pm-8am	10.00							

^{*}Asterisk indicates final staffing plan decision by Executive Director.



[PFI 924] [SOUTH SHORE UNIVERSITY HOSPITAL] Acute Care Inpatient Units

Additional Care Tea	m Meml	bers	
<u>Skills</u>	<u>S</u> h	ift Covera	g <u>e</u>
	Day	Evening	Night
Unit Nurse Management	Х		
Assistant Nurse Management	Х	Х	
Staff Educator	Х	Х	Х
Clinical Nurse Specialist			
Unit Clerical Support	Х	Х	
1:1 Patient Observer/sitter	Х	Х	Х
Admissions Nurse (Facilitator/ Functional Nurse)			
Patient Transport Team	Х	Х	Χ
IV Therapy Team / Line Access			
Monitor /Tele Technician			
Rapid Response Team	Х	Х	Χ
Respiratory Therapy Support	Х	Х	Х
Nutritionist	Х	Х	
Rehab Activities (OT, PT, Speech)	Х	Х	
Clinical Pharmacist	Х	Х	Х
Licensed Social Services / Case Management	Х	Х	
Spiritual Services	Х	Х	Χ
Hospitalist / NP / PA	Χ	Х	Х
Intensivist	Х		
Nursing Student	Х	Х	
Recreation / Milieu Therapist (BH units)			
Intern / Resident	Х	Х	Х
Other			



[PFI 924] [SOUTH SHORE UNIVERSITY HOSPITAL] AMBULATORY/PROCEDURAL AREAS

*Interventional Radiology: ER CT, Main CT, Stress Lab, Out Pt Cardiac

Date of Services Budgeted: FY 2024

	6 IR cases(7a-5pm) 38 CT injections
Average Number of	(ATC mainCT and
Patients Per Day:	ER CT)
	6 outpt cardiac(7a-
	5pm)

			Number of Staff						
Direct Caregivers	Scheduled Hours	Shift Length	Mon	Tues	Wed	Thu	Fri	Sat	Sun
	Day Shift								
RN/Charge Nurse	7am-7:30pm	12.00	*6	*6	*6	*6	*6	1	1
Interventional Rad Tech	7am-3pm	8.00	1	1	1	1	1		
Ward Clerk	7am-3pm	8.00	1	1	1	1	1		

	Eve/Night Shift										
Interventional Rad Tech	3pm-11pm	8.00	1	1	1	1	1				
RN/Charge Nurse	7pm-7:30am	12.00	1	1	1	1	1	1	1		



^{*}Volume and case dependent

^{*}Asterisk indicates final staffing plan decision by Executive Director.

[PFI 924] [SOUTH SHORE UNIVERSITY HOSPITAL] AMBULATORY/PROCEDURAL AREAS

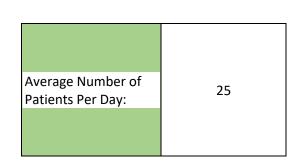
Additional Care Team Members			
<u>Skills</u>	Shift Co	verage	
	Day	Evening	Night
Unit Nurse Management	X*		
Assistant Nurse Management			
Staff Educator	Х	Х	
Clinical Nurse Specialist			
Unit Clerical Support	X*	X*	
1:1 Patient Observer/sitter			
Admissions Nurse (Facilitator/ Functional Nurse)			
Patient Transport Team	Х	х	
IV Therapy Team / Line Access			
Monitor /Tele Technician			
Rapid Response Team			
Respiratory Therapy Support	Х	Х	
Nutritionist			
Rehab Activities (OT, PT, Speech)			
Clinical Pharmacist			
Licensed Social Services / Case Management			
Spiritual Services			
Hospitalist / NP / PA	х	х	
Intensivist			
Nursing Student			
Recreation / Milieu Therapist (BH units)			
Intern / Resident			
Other			



[PFI 924] [SOUTH SHORE UNIVERSITY HOSPITAL] AMBULATORY/PROCEDURAL AREAS

*Cath Holding

Date of Services Budgeted: FY 2024



^{*}Volume and case dependent

			Numb	Number of Staff					
Direct Caregivers	Scheduled Hours	Shift Length	Mon	Tues	Wed	Thu	Fri	Sat	Sun
	Day Shift		•						
RN/Charge Nurse	7am-7:30pm	12.00	*4	*4	*4	*4	* 4		
RN/Charge Nurse	9am-9:30pm	12.00	2	2	2	2	2		
Senior Nursing Attendant	7am-3pm	8.00	1	1	1	1	1		
Ward Clerk	7am-3pm	8.00	1	1	1	1	1		

	Evening Shift											
RN/Charge Nurse	11am-11:30PM	12.00	2	2	2	2	2					
Senior Nursing Attendant	2pm-10pm	8.0	1	1	1	1	1					
Ward Clerk	3pm-8PM	5.0	1	1	1	1	1					

^{*}Asterisk indicates final staffing plan decision by Executive Director.



[PFI 924] [SOUTH SHORE UNIVERSITY HOSPITAL] AMBULATORY/PROCEDURAL AREAS

Additional Care Team Members										
<u>Skills</u>	Shift Co	verage								
	Day	Evening	Night							
Unit Nurse Management	X*	X*								
Assistant Nurse Management										
Staff Educator	Х	Х								
Clinical Nurse Specialist										
Unit Clerical Support	X*	X*								
1:1 Patient Observer/sitter										
Admissions Nurse (Facilitator/ Functional Nurse)										
Patient Transport Team	х	х								
IV Therapy Team / Line Access										
Monitor /Tele Technician										
Rapid Response Team										
Respiratory Therapy Support	Х	Х								
Nutritionist										
Rehab Activities (OT, PT, Speech)										
Clinical Pharmacist										
Licensed Social Services / Case Management										
Spiritual Services										
Hospitalist / NP / PA	X *	X *								
Intensivist										
Nursing Student										
Recreation / Milieu Therapist (BH units)										
Intern / Resident										
Other										



[PFI 924] [SOUTH SHORE UNIVERSITY HOSPITAL] AMBULATORY/PROCEDURAL AREAS

*Cath Lab/Neuro Lab

Date of Services Budgeted: FY 2024

A well-staffed unit is not only defined by the number of caregivers included in the team, but by the carefully chosen members of each team depending upon the needs of each patient and the unit overall.

Average Number of Patients Per Day:

14 cath/neuro 8@7a-3p 6@3p-7p

^{*}Volume and case dependent

			Number of Staff									
Direct Caregivers	Scheduled Hours	Shift Length	Mon	Tues	Wed	Thu	Fri	Sat	Sun			
	Day Shift											
RN/Charge Nurse	7am-7:30pm	12.00	*4	*4	*4	*4	* 4	On call	On call			
RN/Charge Nurse	8am-8:30pm	12.00	*2	* 2	* 2	* 2	* 2					
Cardiovascular Tech	7a-5pm	10.00	*2	*2	*2	*2	*2	On call	On call			
Cardiovascular Tech	9a-7pm	10.00	*1	*1	*1	*1	*1					

	Night Shift								
RN/Charge Nurse	7pm-7:30am	12.00	On Call						
Cardiovascular Tech	7pm-7:30 am	12.00	On call						



^{*}Asterisk indicates final staffing plan decision by Executive Director.

[PFI 924] [SOUTH SHORE UNIVERSITY HOSPITAL] AMBULATORY/PROCEDURAL AREAS

Additional Care Team Members			
<u>Skills</u>	Shift Co	verage	
	Day	Evening	Night
Unit Nurse Management	X*	X*	
Assistant Nurse Management			
Staff Educator	Х	Х	
Clinical Nurse Specialist			
Unit Clerical Support			
1:1 Patient Observer/sitter			
Admissions Nurse (Facilitator/ Functional Nurse)			
Patient Transport Team			
IV Therapy Team / Line Access			
Monitor /Tele Technician			
Rapid Response Team			
Respiratory Therapy Support	Х	Х	
Nutritionist			
Rehab Activities (OT, PT, Speech)			
Clinical Pharmacist			
Licensed Social Services / Case Management			
Spiritual Services			
Hospitalist / NP / PA	X *	X *	
Intensivist			
Nursing Student			
Recreation / Milieu Therapist (BH units)			
Intern / Resident			
anesthesia	х	х	



[PFI 924] [SOUTH SHORE UNIVERSITY HOSPITAL] AMBULATORY/PROCEDURAL AREAS

Electrophysiology Lab

Date of Services Budgeted: FY 2024

Average Number of Patients Per Day:	8 6@7a-3pm 2@3p-11pm

^{*}Volume and case dependent

			Number of Staff							
Direct Caregivers	Scheduled Hours	Shift Length	Mon	Tues	Wed	Thu	Fri	Sat	Sun	
	Day Shift									
RN/Charge Nurse	7am-7:30pm	12.00	*4	*4	*4	*4	*4			
RN/Charge Nurse	9am-9:30 PM	12.00	*2	*2	*2	*2	*2			
Interventional Rad Tech	7am-5pm	10.00	*2	*2	*2	*2	*2			
Interventional Rad Tech	9am-7pm	10.00	*1	*1	*1	*1	*1			



[PFI 924] [SOUTH SHORE UNIVERSITY HOSPITAL] AMBULATORY/PROCEDURAL AREAS

<u>Skills</u>	Shift Co	verage					
	Day	Shift Coverage Day Evening Nig					
		Evening	Night				
Unit Nurse Management	X*	X*					
Assistant Nurse Management							
Staff Educator	Х	Х					
Clinical Nurse Specialist							
Unit Clerical Support							
1:1 Patient Observer/sitter							
Admissions Nurse (Facilitator/ Functional Nurse)							
Patient Transport Team							
IV Therapy Team / Line Access							
Monitor /Tele Technician							
Rapid Response Team							
Respiratory Therapy Support	Х	Х					
Nutritionist							
Rehab Activities (OT, PT, Speech)							
Clinical Pharmacist							
Licensed Social Services / Case Management							
Spiritual Services							
Hospitalist / NP / PA	X*	X*					
Intensivist							
Nursing Student							
Recreation / Milieu Therapist (BH units)							
Intern / Resident							
Anesthesia	х	х					



[PFI 924] [SOUTH SHORE UNIVERSITY HOSPITAL] AMBULATORY/PROCEDURAL AREAS

*PACU

Date of Services Budgeted: FY 2024

Average Number of Patients Per Day:	38 23 @7am-3pm 15@ 3pm-11pm
-------------------------------------	-----------------------------------

^{*}Volume and case dependent

			Number of Staff						
Direct Caregivers	Scheduled Hours	Shift Length	Mon	Tues	Wed	Thu	Fri	Sat	Sun
	Day Shift				•	•			
RN/Charge Nurse	7am-7:30pm	12.00	*8	*8	*8	*8	*8	1 +on call	1+on call
Nursing Attendant	7am-3pm	8.00	1	1	1	1	1	0	0
Ward Clerk/Sec tech	7am-3pm	8.00	2	2	2	2	2	0	0
Ward clerk/Sec Tech	11am-7pm	8.00	2	2	2	2	2	0	0
Asst. Nurse Mgr.	6a6:30pm/9a:930 pm	12.00	1	1	1	1	1	0	0

	Evening Shift								
Nursing Attendant	3p-11pm	8.00	1	1	1	1	1	0	0

	Night Shift								
RN/Charge Nurse	7pm-7:30am	12.00	1+call						

^{*}Asterisk indicates final staffing plan decision by Executive Director.



[PFI 924] [SOUTH SHORE UNIVERSITY HOSPITAL] AMBULATORY/PROCEDURAL AREAS

Additional Care Team Members									
<u>Skills</u>	Shift Co	verage							
	Day	Evening	Night						
Unit Nurse Management	X*								
Assistant Nurse Management	X*	X*							
Staff Educator	Х	Х	Х						
Clinical Nurse Specialist									
Unit Clerical Support	X2*	X*							
1:1 Patient Observer/sitter									
Admissions Nurse (Facilitator/ Functional Nurse)									
Patient Transport Team	Х	Х							
IV Therapy Team / Line Access									
Monitor /Tele Technician									
Rapid Response Team									
Respiratory Therapy Support	Х	Х	Х						
Nutritionist									
Rehab Activities (OT, PT, Speech)	х	х							
Clinical Pharmacist	Х								
Licensed Social Services / Case Management									
Spiritual Services									
Hospitalist / NP / PA	Х	Х							
Intensivist									
Nursing Student									
Recreation / Milieu Therapist (BH units)									
Intern / Resident	Х	х	Х						
Anesthesia	Х	х							



[PFI 924] [SOUTH SHORE UNIVERSITY HOSPITAL] AMBULATORY/PROCEDURAL AREAS

*Operating Room

Date of Services Budgeted: FY 2024

^{*}Volume and case dependent

			Number of Staff							
Direct Caregivers	Scheduled Hours	Shift Length	Mon	Tues	Wed	Thu	Fri	Sat	Sun	
	Day Shift									
RN/Charge Nurse Main OR	6:30am-7:00 pm	12.00	*10	*10	*10	*10	*10	2+call	2+call	
RN/Charge Nurse Cardiac OR	6:30am-7:00 PM	12.00	2	2	2	2	2	Call	call	
Surgical Tech	6am-6:30pm	12.00	*12	*12	*12	*12	*12	1+call	1+call	
Nursing Attendant	7am-3pm	8.00	1	1	1	1	1	0	0	
Ward Clerk	7am-3pm	8.00	1	1	1	1	1	0	0	
Asst. Nurse Mgr.	7a-7:30pm	12.00	1	1	1	.5	.5			

	Evening Shift								
Nursing Attendant	3p-11pm	8.00	1	1	1	1	1	0	0
Ward Clerk	3p-11pm	8.0	1	1	1	1	1	0	0
Asst. Nurse Mgr.	10:30am-11pm	12.00	1	1	1	1	2	0	0

	Night Shift								
RN/Charge Nurse	6:30pm-7:00am	12.00	1+call						
Surgical Tech	6:30pm-7:00am	12.00	1+call						

^{*}Asterisk indicates final staffing plan decision by Executive Director.



Average Number of Patients Per Day:

38
15@ 7am-3pm
23@3pm-11pm

[PFI 924] [SOUTH SHORE UNIVERSITY HOSPITAL] AMBULATORY/PROCEDURAL AREAS


Additional Care Team Members			
<u>Skills</u>	Shift Co	verage	
	Day	Evening	Night
Unit Nurse Management	X*	x *	
Assistant Nurse Management	X*	X*	
Staff Educator	Х		
Clinical Nurse Specialist			
Unit Clerical Support	X*	X*	
1:1 Patient Observer/sitter			
Admissions Nurse (Facilitator/ Functional Nurse)			
Patient Transport Team	Х	Х	Х
IV Therapy Team / Line Access			
Monitor /Tele Technician			
Rapid Response Team			
Respiratory Therapy Support			
Nutritionist			
Rehab Activities (OT, PT, Speech)			
Clinical Pharmacist			
Licensed Social Services / Case Management			
Spiritual Services			
Hospitalist / NP / PA	Х	х	
Intensivist			
Nursing Student			
Recreation / Milieu Therapist (BH units)			
Intern / Resident	Х	Х	Х
Anesthesia Tech and anesthesia	х	х	х



[PFI 924] [SOUTH SHORE UNIVERSITY HOSPITAL] AMBULATORY/PROCEDURAL AREAS

*Same Day Surgery

Date of Services Budgeted: FY 2024



^{*}Volume and case dependent

			Number of Staff							
Direct Caregivers	Scheduled Hours	Shift Length	Mon	Tues	Wed	Thu	Fri	Sat	Sun	
	Day Shift									
RN/Charge Nurse	5:30am-6pm or 5:30am-3:30pm	12.00/10. 00	*5	*5	*5	*5	*5	0	0	
Nursing Attendant	7am-3pm	8.00	1	1	1	1	1	0	0	
Asst. Nurse Mgr.	8am-6pm	12.00	1	1	1	1	1	0	0	

	Evening Shift							
Nursing Attendant	3p-11pm	8.00	1	1	1	1	1	



^{*}Asterisk indicates final staffing plan decision by Executive Director.

[PFI 924] [SOUTH SHORE UNIVERSITY HOSPITAL] AMBULATORY/PROCEDURAL AREAS

Additional Care Team Members			
<u>Skills</u>	Shift Co	verage_	
	Day	Evening	Night
Unit Nurse Management	X*		
Assistant Nurse Management	X*		
Staff Educator	Х		
Clinical Nurse Specialist	х		
Unit Clerical Support			
1:1 Patient Observer/sitter			
Admissions Nurse (Facilitator/ Functional Nurse)			
Patient Transport Team	х	х	
IV Therapy Team / Line Access			
Monitor /Tele Technician			
Rapid Response Team			
Respiratory Therapy Support	Х	х	
Nutritionist			
Rehab Activities (OT, PT, Speech)	Х	х	
Clinical Pharmacist			
Licensed Social Services / Case Management			
Spiritual Services			
Hospitalist / NP / PA	x	х	
Intensivist			
Nursing Student			
Recreation / Milieu Therapist (BH units)			
Intern / Resident	Х		
Anesthesia	х		



[PFI 924] [SOUTH SHORE UNIVERSITY HOSPITAL] AMBULATORY/PROCEDURAL AREAS

*Emergency Department

Date of Services Budgeted: FY 2024

Average Number of Patients Per Day:	186 46@7am-3pm 99@3pm-11pm 40@11pm-7am
-------------------------------------	---

^{*}Pilot program with LPN care model, additional staff but can work without one if unable to replace that does not impact staffing model

			Numb	er of St	aff					
Direct Caregivers	Scheduled Hours	Shift Length	Mon	Tues	Wed	Thu	Fri	Sat	Sun	
	Day Shift									
RN/Charge Nurse	7am-7:30pm	12.00	12.00	12.00	12.00	12.00	12.00	12.00	12.00	
RN/Charge Nurse	Mid Shift	12.00	5.00	5.00	5.00	5.00	5.00	5.00	5.00	
Senior Nursing Attendant	7am-3pm	8.00	9.00	9.00	9.00	9.00	9.00	9.00	9.00	
Ward Clerk	7am-3pm	8.00	2.00	2.00	2.00	2.00	2.00	2.00	2.00	
Asst. Nurse Mgr.	7am-7:30pm	12.00	1.00	1.00	1.00	1.00	1.00	1.00		

	Evening Shift								
Senior Nursing Attendant	3p-11pm	8.00	9.00	9.00	9.00	9.00	9.00	9.00	9.00
Licensed Practical Nurse	1pm-9pm	8.00	*1.0	*1.0	*1.0	*1.0	*1.0	*1.0	*1.0
Ward Clerk	3pm-11pm	8.00	2.0	2.0	2.0	2.0	2.0	2.0	2.0

	Night Shift								
RN/ Charge Nurse	7pm-7:30am	12.00	12.00	12.00	12.00	12.00	12.00	12.00	12.00
Senior Nursing Attendant	11pm-7am	8.00	9.00	9.00	9.00	9.00	9.00	9.00	9.00
Ward Clerk	11pm-7am	8.00	1.00	1.00	1.0	1.00	1.00	1.00	1.00
Asst. Nurse Mgr.	7pm-7:30am	12.00	1.00	1.00	1.50	1.50	1.50	1.00	1.00

^{*}Asterisk indicates final staffing plan decision by Executive Director.



[PFI 924] [SOUTH SHORE UNIVERSITY HOSPITAL] AMBULATORY/PROCEDURAL AREAS


Additional Care Team Members			
<u>Skills</u>	Shift Co	verage	
	Day	Evening	Night
Unit Nurse Management	X*		
Assistant Nurse Management	X*	X*	X*
Staff Educator	Х	Х	Х
Clinical Nurse Specialist			
Unit Clerical Support	X*	X*	X*
1:1 Patient Observer/sitter	Х	Х	Х
Admissions Nurse (Facilitator/ Functional Nurse)			
Patient Transport Team	Х	Х	Х
IV Therapy Team / Line Access			
Monitor /Tele Technician	X *	X*	X *
Rapid Response Team			
Respiratory Therapy Support	X*	X*	X*
Nutritionist	Х		
Rehab Activities (OT, PT, Speech)			
Clinical Pharmacist	X*		
Licensed Social Services / Case Management	X*	X*	
Spiritual Services			
Hospitalist / NP / PA	X *	X *	X *
Intensivist			
Nursing Student			
Recreation / Milieu Therapist (BH units)			
Intern / Resident	X*	X*	X*
Other			



[PFI 924] [SOUTH SHORE UNIVERSITY HOSPITAL] AMBULATORY/PROCEDURAL AREAS

*Endoscopy

Date of Services Budgeted: FY 2024



^{*}Volume and case dependent

			Number of Staff							
Direct Caregivers	Scheduled Hours	Shift Length	Mon	Tues	Wed	Thu	Fri	Sat	Sun	
	Day Shift									
RN/Charge Nurse	7am-5pm	10.00	*4	*4	*4	*4	*4	0	0	
Surgical tech	7am-5pm	10.00	*3	*3	*3	*3	*3	0	0	
Unlicensed Assistive Personnel (NA/PCA/PCT/US)	7am-3pm	8.00	1	1	1	1	1	0	0	
Ward Clerk	7a-3pm	8.00	1	1	1	1	1	0	0	



^{*}Asterisk indicates final staffing plan decision by Executive Director.

[PFI 924] [SOUTH SHORE UNIVERSITY HOSPITAL] AMBULATORY/PROCEDURAL AREAS

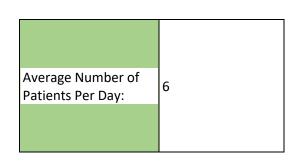
Additional Care Team Members			
<u>Skills</u>	Shift Co	verage	
	Day	Evening	Night
Unit Nurse Management	X*		
Assistant Nurse Management			
Staff Educator	Х		
Clinical Nurse Specialist			
Unit Clerical Support	X*		
1:1 Patient Observer/sitter			
Admissions Nurse (Facilitator/ Functional Nurse)			
Patient Transport Team			
IV Therapy Team / Line Access			
Monitor /Tele Technician			
Rapid Response Team			
Respiratory Therapy Support	Х		
Nutritionist			
Rehab Activities (OT, PT, Speech)			
Clinical Pharmacist			
Licensed Social Services / Case Management			
Spiritual Services			
Hospitalist / NP / PA	Χ		
Intensivist			
Nursing Student			
Recreation / Milieu Therapist (BH units)			
Intern / Resident			
Other			



[PFI 924] [SOUTH SHORE UNIVERSITY HOSPITAL] AMBULATORY/PROCEDURAL AREAS

Behavioral Health in Emergency Room

Date of Services Budgeted: FY 2024



			Numb	er of St	aff					
Direct Caregivers	Scheduled Hours	Shift Length	Mon	Tues	Wed	Thu	Fri	Sat	Sun	
	Day Shift									
RN/Charge Nurse	7am-7:30pm	12.00	1.00	1.00	1.00	1.00	1.00	1.00	1.00	
Clinical Assistant/SNA	7am-3pm	8.00	1.00	1.00	1.00	1.00	1.00	1.00	1.00	
	_									
	Evening Shift									
Clinical Assistant/SNA	3pm-11pm	8.00	1.0	1.0	1.0	1.0	1.0	1.0	1.0	

	Night Shift								
RN/ Charge Nurse	7pm-7:30am	12.00	1.00	1.00	1.00	1.00	1.00	1.00	1.00
Clinical Assistant/SNA	11pm-7am	8.00	1.00	1.00	1.00	1.00	1.00	1.00	1.00



[PFI 924] [SOUTH SHORE UNIVERSITY HOSPITAL] AMBULATORY/PROCEDURAL AREAS

Skills	Shift Co	overage	
	Day	Evening	Night
Unit Nurse Management	X*		
Assistant Nurse Management	X*	X*	X*
Staff Educator	Х	Х	Х
Clinical Nurse Specialist			
Unit Clerical Support			
1:1 Patient Observer/sitter	Х	Х	Х
Admissions Nurse (Facilitator/ Functional Nurse)			
Patient Transport Team			
IV Therapy Team / Line Access			
Monitor /Tele Technician			
Rapid Response Team			
Respiratory Therapy Support			
Nutritionist			
Rehab Activities (OT, PT, Speech)			
Clinical Pharmacist	Х		
Licensed Social Services / Case Management	Х	x	
Spiritual Services			
Hospitalist / NP / PA	Х	Х	Х
Intensivist			
Nursing Student			
Recreation / Milieu Therapist (BH units)			
Intern / Resident	Х	Х	Х
Other			




[PFI 924] [SOUTH SHORE UNIVERSITY HOSPITAL] AMBULATORY/PROCEDURAL AREAS

Clinical Decision

Date of Services Budgeted: FY 2024

A well-staffed unit is not only defined by the number of caregivers included in the team, but by the carefully chosen members of each team depending upon the needs of each patient and the unit overall.



*Volume dependent

			Number of Staff						
Direct Caregivers	Scheduled Hours	Shift Length	Mon	Tues	Wed	Thu	Fri	Sat	Sun
	Day Shift								
RN/Charge Nurse	7am-7:30pm	12.00	*2.00	*2.00	*2.00	*2.00	*2.00	*2.00	*2.00
Senior Nursing Attendant	7am-3pm	8.00	1.00	1.00	1.00	1.00	1.00	1.00	1.00
	Evening Shift								
Senior Nursing Attendant	3pm-11pm	8.00	1.0	1.0	1.0	1.0	1.0	1.0	1.0

	Night Shift								
RN/ Charge Nurse	7pm-7:30am	12.00	*2.00	*2.00	*2.00	*2.00	*2.00	*2.00	*2.00
Senior Nursing Attendant	11pm-7am	8.00	1.00	1.00	1.00	1.00	1.00	1.00	1.00



[PFI 924] [SOUTH SHORE UNIVERSITY HOSPITAL] AMBULATORY/PROCEDURAL AREAS

Additional Care Team Members			
<u>Skills</u>	Shift Co	verage	
	Day	Evening	Night
Unit Nurse Management	X*		
Assistant Nurse Management	X*	X*	X*
Staff Educator	Х	Х	Х
Clinical Nurse Specialist			
Unit Clerical Support	х	х	х
1:1 Patient Observer/sitter	Х	Х	Х
Admissions Nurse (Facilitator/ Functional Nurse)			
Patient Transport Team			
IV Therapy Team / Line Access			
Monitor /Tele Technician	х	х	х
Rapid Response Team			
Respiratory Therapy Support	х	х	х
Nutritionist	х		
Rehab Activities (OT, PT, Speech)	х		
Clinical Pharmacist	X*		
Licensed Social Services / Case Management	X*	X*	
Spiritual Services			
Hospitalist / NP / PA	X *	X *	X *
Intensivist			
Nursing Student			
Recreation / Milieu Therapist (BH units)			
Intern / Resident	X*	X*	X*
Other			



[PFI 924] [SOUTH SHORE UNIVERSITY HOSPITAL] AMBULATORY/PROCEDURAL AREAS

Inpatient Hemodialysis

Date of Services Budgeted: FY 2024

Average Number of Patients Per Day:	8

			Number of Staff						
Direct Caregivers	Scheduled Hours	Shift Length	Mon	Tues	Wed	Thu	Fri	Sat	Sun
	Day Shift								
RN	7am-3pm	8.00	1.0	1.0	1.0	1.0	1.0	1.0	n/a

	Evening Shift								
RN	3pm-11pm	8.00	1.0	1.0	1.0	1.0	1.0	1.0	n/a

	Night Shift				
N/A					



[PFI 924] [SOUTH SHORE UNIVERSITY HOSPITAL] AMBULATORY/PROCEDURAL AREAS

Additional Care Team Members			
Skills	Shift Co	verage_	
	Day	Evening	Night
Unit Nurse Management	х		
Assistant Nurse Management			
Staff Educator	х	х	х
Clinical Nurse Specialist			
Unit Clerical Support	х		
1:1 Patient Observer/sitter			
Admissions Nurse (Facilitator/ Functional Nurse)			
Patient Transport Team	х	х	х
IV Therapy Team / Line Access			
Dialysis Patient Care Technician			
Rapid Response Team	х	х	х
Respiratory Therapy Support			
Nutritionist			
Rehab Activities (OT, PT, Speech)			
Clinical Pharmacist	х	х	х
Licensed Social Services / Case Management			
Spiritual Services			
Hospitalist / NP / PA			
Renal Fellows			
Intensivist			
Nursing Student			
Recreation / Milieu Therapist (BH units)			
Intern / Resident	х	х	х
Other			

