REVISED 8/18/2023

Exhibit #1

<u>STATE OF NEW YORK</u> PUBLIC HEALTH AND HEALTH PLANNING COUNCIL

COMMITTEE DAY

AGENDA

August 24, 2023

Public Health Committee - 10:15 a.m. - 12:15 p.m.

Establishment and Project Review Committee - convenes at 12:15 p.m.

Empire State Plaza, Concourse Level, Meeting Room 6, Albany

I. COMMITTEE ON ESTABLISHMENT AND PROJECT REVIEW

Peter Robinson, Chair

Acute Care Services- Construction

A. Applications for Construction of Health Care Facilities/Agencies

	<u>Number</u>	Applicant/Facility	
1.	231049 C	Montefiore Nyack (Rockland County)	
2.	231240 C	Lenox Hill Hospital (New York County)	
3.	231254 C	Rome Memorial Hospital, Inc (Oneida County)	
4.	231273 C	Flushing Hospital Medical Center (Queens County)	
Am	bulatory Surgery Cer	nters - Construction	Exhibit # 2

Number Applicant/Facility

1. 231274 C New Hyde Park Endoscopy (Nassau County)

	<u>Number</u>	Applicant/Facility					
1.	231066 C	Open Door Family Medical Center, Inc (Westchester County)					
В.	Applications for Es	tablishment and Construction of Health Care Faciliti	ies/Agencies				
Am	Ambulatory Surgery Centers - Establish/Construct Exh						
	<u>Number</u>	Applicant/Facility					
1.	231161 B	Queens Endovascular Center LLC (Queens County)					
2.	231233 E	Buffalo Surgery Center, LLC (Erie County)					
Dia	gnostic and Treatme	nt Centers - Establish/Construct	Exhibit # 5				
	<u>Number</u>	Applicant/Facility					
1.	221185 E	City Wide Health Facility Inc. (Kings County)					
2.	222153 B	CareFullMD Beacon Inc. (Dutchess County)					
3.	231113 E	WNY Medical Management (Erie County)					
4.	231208 B	Bronx Community Health Network, Inc. (Bronx County)					
5.	231218 B	Moses Health Center (Bronx County)					
6.	231223 B	JAY Health, Inc. (Queens County)					
7.	231265 B	GMZY Health Management (Orange County)					

Exhibit # 3

Diagnostic and Treatment Centers - Construction

Dialysis Services - Establish/Construct Exhibit # 6 Applicant/Facility Number 1. 211108 E Empress Dialysis, LLC d/b/a **Brooklyn Community Dialysis** (Kings County) 2. 211109 E Latsch Dialysis, LLC d/b/a Westchester Home Training (Westchester County) C. Application for Construction of Health Care Facilities/Agencies **Certified Home Health Agencies - Construction** Exhibit #7 Number Applicant/Facility 231104 C Health Quest Home Care, Inc. (Certified) 1. (Dutchess County) Applications for Establishment and Construction of Health Care Facilities/Agencies D. Exhibit #8 **Certified Home Health Agencies - Establish/Construct** Number Applicant/Facility Visiting Nurse Service of Ithaca & 1. 231234 E Tompkins County Inc (Tompkins County) Residential Health Care Facilities - Establish/Construct Exhibit #9 Number **Applicant/Facility** 1. 231044 E Sunset SNF Operations LLC d/b/a Sunset Lake Center for Rehabilitation and Nursing (Sullivan County)

Home Care Service Agency Licensures

Exhibit #10

Changes of Ownership

	_	
	<u>Number</u>	Applicant/Facility
1.	222102 E	NAE Edison, LLC d/b/a Edison Home Health Care/Concierge Living (Geographical Service Area: Allegany, Bronx, Cattaraugus, Chautauqua, Dutchess, Erie, Genesee, Kings, Monroe, Nassau, New York, Niagara, Orange, Orleans, Putnam, Queens, Richmond, Rockland, Suffolk, Sullivan, Ulster, Westchester and Wyoming Counties)

2. 222195 E Assistcare Home Health Services LLC d/b/a Preferred Home Care of New York/Preferred Gold (Geographical Service Area: Bronx, Dutchess, Kings, Nassau, New York, Orange, Queens, Richmond, Rockland, Suffolk, Sullivan, Ulster and Westchester Counties) 3. 222263 E Visiting Nurses Home Care (Geographical Service Area: Albany, Clinton, Columbia, Delaware, Essex, Franklin, Fulton, Greene, Hamilton, Montgomery, Otsego, Rensselaer, Saratoga, Schenectady, Schoharie, Warren and Washington Counties) 4. 231028 E Cirrus Manor Residential Center, LLC d/b/a Cirrus Manor Home Care (Geographical Service Area: Monroe County)

E. Certificates Exhibit # 11

Certificate of Dissolution

Applicant

Folts Home (Herkimer County)

Certificate of Amendment of the Certificate of Incorporation

Applicant

Faxton-St. Luke's Healthcare (Oneida County)

Long Island FQHC, Inc. (Nassau County)

St. Elizabeth Medical Center (Oneida County)

CON#231049 BFA Attachment A

Montefiore Nyack Hospital Statement of Financial Position (000) December 31, 2022

	12	2/31/2022	•	naudited 2/31/2021	Variance
Assets:					
Current assets:					
Cash and cash equivalents	\$	15,513	\$	3,428	\$ 12,085
Short term investment		-		12,133	(12,133)
Assets limited as to use, current portion		-		1	(1)
Receivables for patient care (net)		35,143		39,368	(4,225)
Other receivables		2,001		1,044	957
Other current assets		6,234		5,391	 843
Total current assets	\$	58,891	\$	61,365	\$ (2,474)
Assets limited as to use, net of current portion		288		413	(125)
Intangible assets		4,229		4,229	=
Right of use - operating lease		3,604		5,093	(1,489)
Property, buildings, and equipment (net)		107,429		108,945	(1,516)
Other noncurrent assets		37,398		34,065	 3,333
Total assets	\$	211,839	\$	214,110	\$ (2,271)

CON#231049 Attachment A (Continued)

Montefiore Nyack Hospital Statement of Financial Position (000) December 31, 2022

	12/31/2022			Unaudited 12/31/2021		Variance
Liabilities and net assets:						
Current liabilities:						
Accounts payable and accrued expenses	\$	59,362	\$	26,127	\$	(33,235)
Accrued salaries, wages and related benefits		23,116		24,842		1,726
Debt and capital lease obligations		20,448		25,561		5,113
Deferred revenue		727		1,286		559
Estimated liability for malpractice claims		2,000		2,000		-
Due to third-party payers		1,273		27,019		25,746
Operating lease		858		1,490		632
Due to related parties, current		4,711	_	5,067	_	356
Total current liabilities	\$	112,495	\$	113,392	\$	897
Accrued pension liability		4,858		3,189		(1,669)
Estimated liability for malpractice claims		33,400		30,900		(2,500)
Debt and capital lease obligations		1,292		1,146		(146)
Operating lease		2,746		3,604		858
Due to third-party payers		2,977		2,977		-
Deferred revenue		950		1,000		50
Other noncurrent liabilities		6,235		6,624		389
Due to related parties, non current		21,058				(21,058)
Total liabilities	\$	186,011	\$	162,832	\$	(23,179)
Net assets:						
Net assets without donor restriction		25,608		51,059		(25,450)
Net assets with donor restriction		219		219		-
Total net assets	\$	25,827	\$	51,278	\$	(25,451)
Total liabilities and net assets	\$	211,838	\$	214,110	\$	(2,272)

CON#231049 Attachment A (Continued)

Montefiore Nyack Hospital Statement of Operations (000) - Audit Format December 31, 2022

		Yea	r to	Date: Dec	cember 31, 20)22	12	2/31/2021
<u>Description</u>		Actual		Budget	Var \$	Var %	Р	rior Year
Revenue								
Inpatient	\$	162,877	\$	161,056	\$ 1,821	1.1%	\$	165,370
Outpatient		135,960		134,937	1,023	<u>0.8</u> %		109,243
Net Patient Service Revenue		298,837		295,993	2,844	1.0%		274,613
Other Revenue Sources		35,722		30,182	5,540	<u>18.4</u> %		43,586
Total Operating Revenue		334,559	_	326,175	8,384	<u>2.6</u> %		318,199
<u>Expenses</u>								
Salaries and Wages		125,758		130,912	5,154	3.9%		121,810
Employee Benefits		48,980		46,250	(2,730)	(5.9%)		46,381
Supplies and Other Costs		158,182		137,186	(20,996)	(<u>15.3</u> %)		134,659
Total Operating Expenses		332,920	_	314,348	(18,572)	(<u>5.9</u> %)		302,850
EBIDA Margin		1,639	_	11,827	(10,188)	(<u>86.1</u> %)	_	15,349
Depreciation		13,603		11,846	(1,757)	(14.8%)		11,819
Interest	_	1,785	_	1,107	(678)	(<u>61.2</u> %)		963
Operating Margin before corporate overhead	\$	(13,749)	\$	(1,126)	\$ (12,623)	<u>1,121.0</u> %	\$	2,567
Change in DB Pension Liability		(2,310)		_	(2,310)			206
Capital Transfer - Garage and Epic		(12,600)		(3,832)	(8,768)			26,727
Grant- FEMA Capital		2,180		-	2,180			-
Net asset transfer from Foundation		-		700	(700)			-
Net periodic pension credits (non-service related)		1,100		798	302			1,572
Net realized and changes in unrealized gains/losses on								
investments		(71)			(71)			(212)
Net Margin	\$	(25,450)	\$	(3,460)	\$ (21,990)		\$	30,860

Montefiore Medical Center

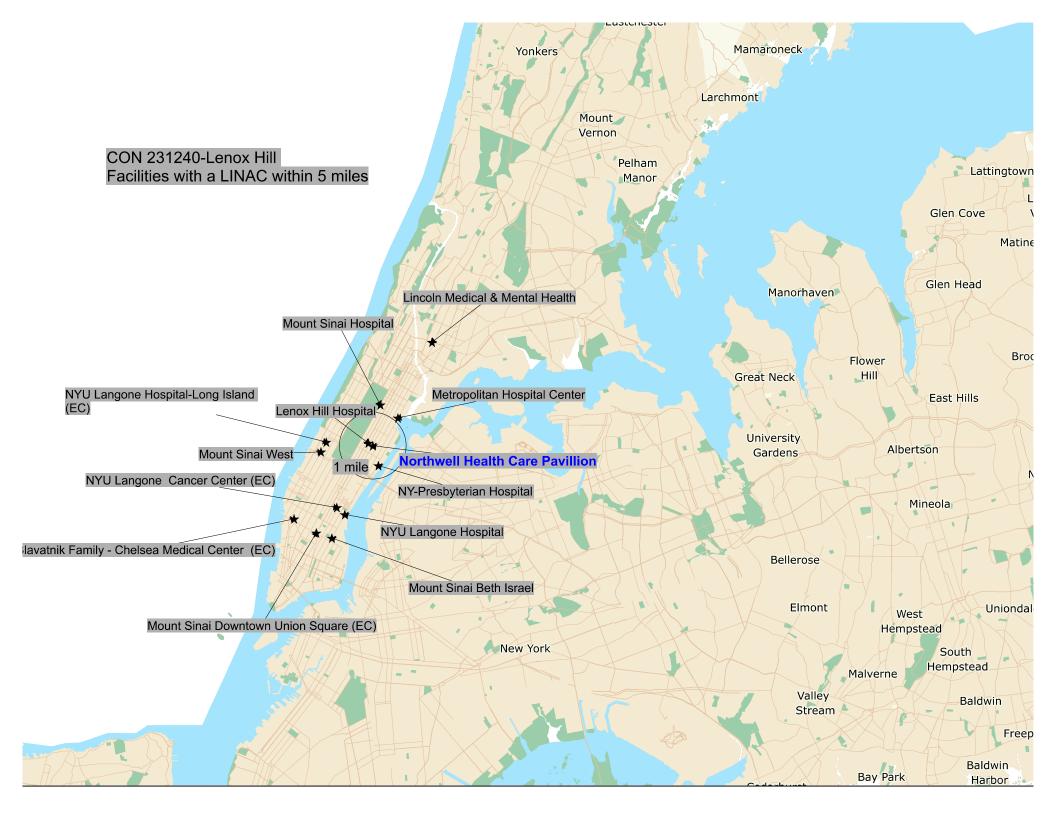
Consolidated Statements of Financial Position

		Unaudited ecember 31, 2022	D	Audited ecember 31, 2021
	(In Thousands)			
Assets		,		,
Current assets:				
Cash and cash equivalents	\$	108,042	\$	36,113
Marketable and other securities		1,237,274		1,761,269
Assets limited as to use, current portion		11,356		16,239
Receivables for patient care, net		276,890		290,931
Other receivables		84,569		40,056
Estimated insurance claims receivable, current portion		54,417		63,022
Other current assets		67,292		70,676
Due from members, current portion		240,200		201,739
Total current assets		2,080,040		2,480,045
Assets limited as to use, net of current portion		153,784		166,023
Property, buildings and equipment, net		1,177,779		1,228,779
Right-of-use assets – operating leases		333,489		361,140
Estimated insurance claims receivable, net of current portion		192,935		223,442
Other noncurrent assets		280,760		226,503
Due from members, net of current portion		417,124		349,720
Total assets	\$	4,635,911	\$	5,035,652
Liabilities and net (deficiency) assets Current liabilities:				
Accounts payable and accrued expenses	\$	329,602	\$	343,421
Accrued salaries, wages and related items		307,307		317,971
Self-insured professional and other insured liabilities, current portion		147,752		118,523
Estimated insurance claims liabilities, current portion		54,417		63,022
Estimated third-party payer liabilities, current portion		212,020		285,378
Long-term debt, current portion		14,143		13,910
Finance lease liabilities, current portion		17,491		16,475
Operating lease liabilities, current portion		37,811		36,620
Total current liabilities		1,120,543		1,195,320
Long-term debt, net of current portion		1,985,115		1,999,258
Finance lease liabilities, net of current portion		321,369		334,198
Operating lease liabilities, net of current portion		306,565		335,237
Noncurrent defined benefit pension and other postretirement health plan liabilities		186,682		217,449
Self-insured professional and other insured liabilities, net of current portion		245,302		186,508
Employee deferred compensation		78,537		90,576
Estimated insurance claims liabilities, net of current portion		192,935		223,442
Estimated third-party payer liabilities, net of current portion		255,292		255,296
Other noncurrent liabilities		23,891		25,491
Total liabilities		4,716,231		4,862,775
Commitments and contingencies				
Net (deficiency) assets:		(464 40=		<i>(.</i>
Without donor restrictions		(191,483)		61,155
With donor restrictions		111,163		111,722
Total net (deficiency) assets Total liabilities and net (deficiency) assets	•	(80,320)	•	172,877
Total liabilities and net (deficiency) assets	\$	4,635,911	\$	5,035,652

Montefiore Medical Center

Consolidated Statements of Operations

	Year Ended December 3 2022 2021		
	Unaudited	Audited	
	(In Tho	usands)	
Operating revenue			
Net patient service revenue	\$ 4,203,805	\$ 3,826,570	
Grants and contracts	189,769	214,563	
Other revenue	176,747	221,986	
Total operating revenue	4,570,321	4,263,119	
Operating expenses			
Salaries and wages	2,093,223	2,058,108	
Employee benefits	654,241	652,418	
Supplies and other expenses	1,636,633	1,586,049	
Depreciation and amortization	152,314	143,663	
Interest	99,521	100,041	
Total operating expenses	4,635,932	4,540,279	
Deficiency of operating revenue over operating expenses			
before other items	(65,611)	(277,160)	
Net realized and changes in net unrealized gains and losses			
on marketable and other securities	(69,479)	·	
Malpractice insurance program adjustments	(10,942)	144	
Net periodic pension and other postretirement benefit costs			
(non-service related)	(6,722)	(9,267)	
Other nonoperating gains and losses, net	(10,043)	(69,842)	
Deficiency of revenues over expenses	(162,797)	(313,661)	
Net assets released from restrictions used for purchases of			
property, buildings and equipment	_	1,359	
Change in defined benefit pension and other postretirement			
health plan liabilities to be recognized in future periods	38,531	21,495	
Transfer of CMO The Care Management Company, LLC to			
Montefiore Consolidated Ventures, Inc. (Note 1)	_	(18,200)	
Grants for the purchase of property, buildings and equipment	10,116	_	
Transfers to members, net	(138,488)	(125,067)	
Decrease in net assets without donor restrictions	\$ (252,638)	\$ (434,074)	



Northwell Health, Inc.

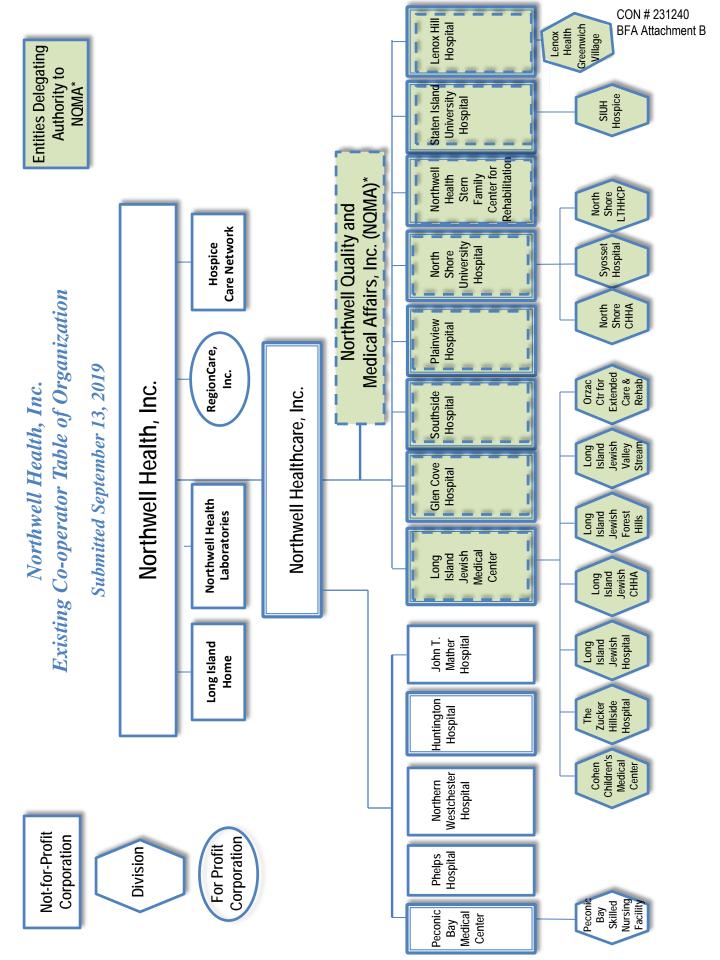
Consolidated Statements of Financial Position (In Thousands)

	Decem	ıber i	31
	 2022		2021
Assets			
Current assets:			
Cash and cash equivalents	\$ 762,894	\$	578,168
Short-term investments	3,348,441		4,376,827
Accounts receivable for services to patients, net	1,656,275		1,568,340
Accounts receivable for physician activities, net	368,443		309,853
Current portion of pledges receivable	55,140		54,323
Current portion of insurance claims receivable	33,009		43,435
Other current assets	 590,795		448,807
Total current assets	6,814,997		7,379,753
Long-term investments	3,412,416		3,833,609
Pledges receivable, net of current portion	114,285		127,099
Property, plant and equipment, net	6,759,273		6,246,810
Right-of-use assets – operating leases	1,130,293		1,000,823
Insurance claims receivable, net of current portion	119,689		116,149
Other assets	864,170		743,368
Total assets	\$ 19,215,123	\$	19,447,611
Liabilities and net assets			
Current liabilities:			
Short-term borrowings	\$ 408,021	\$	409,310
Accounts payable and accrued expenses	1,218,276		1,170,463
Accrued salaries and related benefits	1,567,301		1,403,304
Current portion of operating lease obligations	141,319		133,350
Current portion of finance lease obligations	7,020		6,415
Current portion of long-term debt	80,353		64,413
Current portion of insurance claims liability	33,009		43,435
Current portion of malpractice and other insurance liabilities	231,352		192,792
Current portion of Medicare advances	_		632,168
Current portion of estimated payables to third-party payers	324,871		330,229
Total current liabilities	 4,011,522		4,385,879
Accrued retirement benefits, net of current portion	502,114		648,799
Operating lease obligations, net of current portion	1,028,259		891,756
Finance lease obligations, net of current portion	289,730		244,551
Long-term debt, net of current portion	4,216,127		3,579,927
Insurance claims liability, net of current portion	119,689		116,149
Malpractice and other insurance liabilities, net of current portion	1,950,363		1,817,495
Medicare advances, net of current portion	_		3,622
	1,045,478		967,134
Other long-term liabilities Total liabilities	 13,163,282		12,655,312
Commitments and contingencies			
Net assets:	= 440 ×00		5.054.32
Without donor restrictions	5,143,692		5,871,294
With donor restrictions	 908,149		921,005
Total net assets	 6,051,841		6,792,299
Total liabilities and net assets	\$ 19,215,123	\$	19,447,611

Northwell Health, Inc.

Consolidated Statements of Operations (In Thousands)

	Year Ended December 31			mber 31
		2022		2021
Operating revenue:				
Net patient service revenue	\$	11,129,605	\$	10,523,685
Physician practice revenue		2,836,642		2,636,603
Total patient revenue		13,966,247		13,160,288
FEMA and CARES Act Provider Relief Fund revenue		164,579		61,150
Other operating revenue		1,376,667		1,269,797
Net assets released from restrictions used for operations		60,551		53,820
Total operating revenue		15,568,044		14,545,055
Operating expenses:				
Salaries		8,169,763		7,421,527
Employee benefits		1,721,825		1,630,779
Supplies and expenses		4,768,804		4,571,023
Depreciation and amortization		621,268		588,022
Interest		168,736		156,053
Total operating expenses		15,450,396		14,367,404
Excess of operating revenue over operating expenses		117,648		177,651
Non-operating gains and losses:				
Investment income		13,400		460,495
Change in net unrealized gains and losses and change in value of				
equity method investments		(1,051,628)		16,387
Non-operating net periodic benefit credit		51,278		33,152
Other non-operating gains and losses		(35,954)		163,441
Total non-operating gains and losses		(1,022,904)		673,475
(Deficiency) excess of revenue and gains and losses over expenses		(905,256)		851,126
Net assets released from restrictions for capital asset acquisitions		47,602		25,757
Pension and other postretirement liability adjustments		153,022		165,515
Other changes in net assets		(22,970)		(32,956)
(Decrease) increase in net assets without donor restrictions	\$	(727,602)	\$	1,009,442



DRAFT - For Discussion Purposes Only ROME MEMORIAL HOSPITAL, INC. AND AFFILIATES

d/b/a Rome Health - Rome Health Center and Affiliates

Consolidated Balance Sheets

Years ended December 31, 2022 and 2021

<u>Assets</u>		<u>2022</u>	<u>2021</u>
Current assets: Cash and cash equivalents Assets limited as to use Patient accounts receivable, net Inventories Prepaid expenses and other current assets Due from related entities, net	\$	1,006,078 4,632,083 10,598,562 2,628,494 5,340,980 188,184	7,745,915 12,029,499 10,467,636 2,606,191 3,391,286
Total current assets		24,394,381	36,240,527
Interest in net assets of Rome Hospital Foundation, Inc. Assets limited as to use, net of current portion Operating lease right-of-use asset Property and equipment, net Other long-term assets	_	8,267,750 1,785,672 1,067,068 38,498,767 2,950,393	4,455,649 3,500,000 - 26,208,594 3,174,437
Total assets	\$ _	76,964,031	73,579,207
<u>Liabilities and Net Assets</u> Current liabilities:			
Current portion of long-term obligations Accounts payable Accrued payroll and other liabilities Accrued compensated absences Current portion of operating lease liability Contract liability - Medicare accelerated payments Estimated third-party payor settlements and advances, net Due to related entities, net	_	113,515 17,111,916 5,736,434 2,565,627 224,247 - 3,137,350	113,515 9,695,691 6,720,882 2,506,311 - 4,533,146 2,904,748 381,910
Total current liabilities		28,889,089	26,856,203
Long-term obligations, net of current portion Due to related entities, net of current portion Operating lease liability, net of current portion Other liabilities	_	107,710 5,285,517 842,821 4,586,969	236,816 5,539,697 - 4,911,107
Total liabilities	_	39,712,106	37,543,823
Net assets: Without donor restrictions With donor restrictions Total net assets	_	28,833,758 8,418,167 37,251,925	32,270,716 3,764,668 36,035,384
Commitments, contingencies and uncertainties	-	31,431,743	J0,0JJ,J0 T
Total liabilities and net assets	\$_	76,964,031	73,579,207

DRAFT - For Discussion Purposes Only

ROME MEMORIAL HOSPITAL, INC. AND AFFILIATES d/b/a Rome Health - Rome Health Center and Affiliates

Consolidated Statements of Operations

Years ended December 31, 2022 and 2021

Patient service revenue, net Pandemic Relief Fund grants Other operating revenue and support \$98,634,653 & 94,427,696 & 4,080,643 & 4,001,494 & 7,576,132 Total revenue and other support without donor restrictions \$103,536,147 & 106,084,471 Expenses: Salaries and wages Employee benefits \$4,750,0032 & 42,667,833 & 7,702,842 & 7,	Decrees and other comment with out done marketistics.		2022	<u>2021</u>
Pandemic Relief Fund grants - 4,080,643 Other operating revenue and support 4,901,494 7,576,132 Total revenue and other support without donor restrictions Expenses: 3 103,536,147 106,084,471 Expenses: 47,560,032 42,667,833 Employee benefits 8,799,218 7,702,842 Supplies 15,491,468 13,601,623 Purchased services 34,453,672 26,969,034 Other operating expenses 6,212,523 5,511,995 Depreciation and amortization 2,729,229 2,851,917 Interest 155,682 173,326 New York State cash receipts assessment 579,318 646,422 Total expenses 115,981,142 100,124,992 Operating income (loss) (12,444,995) 5,959,479 Other income (loss): (12,444,995) 5,959,479 Other income (loss): (809,719) (30,209) Other income (loss), net (791,125) 8,451 Excess (deficiency) of revenue over expenses (13,236,120) 5,967,930	Revenue and other support without donor restrictions: Patient service revenue, net	\$	98.634.653	94.427.696
Other operating revenue and support 4,901,494 7,576,132 Total revenue and other support without donor restrictions 103,536,147 106,084,471 Expenses: Salaries and wages 47,560,032 42,667,833 Employee benefits 8,799,218 7,702,842 Supplies 15,491,468 13,601,623 Purchased services 34,453,672 26,969,034 Other operating expenses 6,212,523 5,511,995 Depreciation and amortization 2,729,229 2,851,917 Interest 155,682 173,326 New York State cash receipts assessment 579,318 646,422 Total expenses 115,981,142 100,124,992 Operating income (loss) (12,444,995) 5,959,479 Other income (loss): (809,719) (30,209) Other (14,778) 2,529 Total other income (loss), net (791,125) 8,451 Excess (deficiency) of revenue over expenses (13,236,120) 5,967,930 Change in interest in Rome Hospital Foundation, Inc. without donor restrictions (362,441) 453,231		Ψ	-	
Total revenue and other support without donor restrictions			4,901,494	
Expenses: Salaries and wages 47,560,032 42,667,833 Employee benefits 8,799,218 7,702,842 Supplies 15,491,468 13,601,623 Purchased services 34,453,672 26,969,034 Other operating expenses 6,212,523 5,511,995 Depreciation and amortization 2,729,229 2,851,917 Interest 155,682 173,326 New York State cash receipts assessment 579,318 646,422 Total expenses 115,981,142 100,124,992 Operating income (loss) (12,444,995) 5,959,479 Other income (loss): (809,719) (30,209) Other income, including realized gains and losses 33,372 36,131 Change in net unrealized gains and losses on assets limited as to use (809,719) (30,209) Other (14,778) 2,529 Total other income (loss), net (791,125) 8,451 Excess (deficiency) of revenue over expenses (13,236,120) 5,967,930 Change in interest in Rome Hospital Foundation, Inc. without donor restrictions (362,441) 453,231 <td></td> <td>-</td> <td>, ,</td> <td></td>		-	, ,	
Expenses: Salaries and wages 47,560,032 42,667,833 Employee benefits 8,799,218 7,702,842 Supplies 15,491,468 13,601,623 Purchased services 34,453,672 26,969,034 Other operating expenses 6,212,523 5,511,995 Depreciation and amortization 2,729,229 2,851,917 Interest 155,682 173,326 New York State cash receipts assessment 579,318 646,422 Total expenses 115,981,142 100,124,992 Operating income (loss) (12,444,995) 5,959,479 Other income (loss): (10,124,992) 100,124,992 Other income, including realized gains and losses 33,372 36,131 Change in net unrealized gains and losses on assets limited as to use (809,719) (30,209) Other (14,778) 2,529 Total other income (loss), net (791,125) 8,451 Excess (deficiency) of revenue over expenses (13,236,120) 5,967,930 Change in interest in Rome Hospital Foundation, Inc. without donor restrictions (362,441) 453,				
Salaries and wages 47,560,032 42,667,833 Employee benefits 8,799,218 7,702,842 Supplies 15,491,468 13,601,623 Purchased services 34,453,672 26,969,034 Other operating expenses 6,212,523 5,511,995 Depreciation and amortization 2,729,229 2,851,917 Interest 155,682 173,326 New York State cash receipts assessment 579,318 646,422 Total expenses 115,981,142 100,124,992 Operating income (loss) (12,444,995) 5,959,479 Other income (loss): Investment income, including realized gains and losses 33,372 36,131 Change in net unrealized gains and losses on assets limited as to use (809,719) (30,209) Other (14,778) 2,529 Total other income (loss), net (791,125) 8,451 Excess (deficiency) of revenue over expenses (13,236,120) 5,967,930 Change in interest in Rome Hospital Foundation, Inc. without donor restrictions (362,441) 453,231 Contributions and grants for purchases of property and equip	donor restrictions	_	103,536,147	106,084,471
Salaries and wages 47,560,032 42,667,833 Employee benefits 8,799,218 7,702,842 Supplies 15,491,468 13,601,623 Purchased services 34,453,672 26,969,034 Other operating expenses 6,212,523 5,511,995 Depreciation and amortization 2,729,229 2,851,917 Interest 155,682 173,326 New York State cash receipts assessment 579,318 646,422 Total expenses 115,981,142 100,124,992 Operating income (loss) (12,444,995) 5,959,479 Other income (loss): Investment income, including realized gains and losses 33,372 36,131 Change in net unrealized gains and losses on assets limited as to use (809,719) (30,209) Other (14,778) 2,529 Total other income (loss), net (791,125) 8,451 Excess (deficiency) of revenue over expenses (13,236,120) 5,967,930 Change in interest in Rome Hospital Foundation, Inc. without donor restrictions (362,441) 453,231 Contributions and grants for purchases of property and equip	_			
Employee benefits 8,799,218 7,702,842 Supplies 15,491,468 13,601,623 Purchased services 34,453,672 26,969,034 Other operating expenses 6,212,523 5,511,995 Depreciation and amortization 2,729,229 2,851,917 Interest 155,682 173,326 New York State cash receipts assessment 579,318 646,422 Total expenses 115,981,142 100,124,992 Operating income (loss) (12,444,995) 5,959,479 Other income (loss): Investment income, including realized gains and losses 33,372 36,131 Change in net unrealized gains and losses on assets limited as to use (809,719) (30,209) Other (14,778) 2,529 Total other income (loss), net (791,125) 8,451 Excess (deficiency) of revenue over expenses (13,236,120) 5,967,930 Change in interest in Rome Hospital Foundation, Inc. without donor restrictions (362,441) 453,231 Contributions and grants for purchases of property and equipment 10,161,603 882,866			47.560.022	10 ((7 022
Supplies 15,491,468 13,601,623 Purchased services 34,453,672 26,969,034 Other operating expenses 6,212,523 5,511,995 Depreciation and amortization 2,729,229 2,851,917 Interest 155,682 173,326 New York State cash receipts assessment 579,318 646,422 Total expenses 115,981,142 100,124,992 Operating income (loss) (12,444,995) 5,959,479 Other income (loss): 33,372 36,131 Change in net unrealized gains and losses on assets limited as to use (809,719) (30,209) Other (14,778) 2,529 Total other income (loss), net (791,125) 8,451 Excess (deficiency) of revenue over expenses (13,236,120) 5,967,930 Change in interest in Rome Hospital Foundation, Inc. without donor restrictions (362,441) 453,231 Contributions and grants for purchases of property and equipment 10,161,603 882,866				
Purchased services 34,453,672 26,969,034 Other operating expenses 6,212,523 5,511,995 Depreciation and amortization 2,729,229 2,851,917 Interest 155,682 173,326 New York State cash receipts assessment 579,318 646,422 Total expenses 115,981,142 100,124,992 Operating income (loss) (12,444,995) 5,959,479 Other income (loss): Investment income, including realized gains and losses 33,372 36,131 Change in net unrealized gains and losses on assets limited as to use (809,719) (30,209) Other (14,778) 2,529 Total other income (loss), net (791,125) 8,451 Excess (deficiency) of revenue over expenses (13,236,120) 5,967,930 Change in interest in Rome Hospital Foundation, Inc. without donor restrictions (362,441) 453,231 Contributions and grants for purchases of property and equipment 10,161,603 882,866				
Other operating expenses 6,212,523 5,511,995 Depreciation and amortization 2,729,229 2,851,917 Interest 155,682 173,326 New York State cash receipts assessment 579,318 646,422 Total expenses 115,981,142 100,124,992 Operating income (loss) (12,444,995) 5,959,479 Other income (loss): Investment income, including realized gains and losses 33,372 36,131 Change in net unrealized gains and losses on assets limited as to use (809,719) (30,209) Other (14,778) 2,529 Total other income (loss), net (791,125) 8,451 Excess (deficiency) of revenue over expenses (13,236,120) 5,967,930 Change in interest in Rome Hospital Foundation, Inc. without donor restrictions (362,441) 453,231 Contributions and grants for purchases of property and equipment 10,161,603 882,866				
Depreciation and amortization Interest Interest Income (loss) 2,729,229 2,851,917 New York State cash receipts assessment 155,682 173,326 New York State cash receipts assessment 579,318 646,422 Total expenses 115,981,142 100,124,992 Operating income (loss) (12,444,995) 5,959,479 Other income (loss): 33,372 36,131 Change in net unrealized gains and losses on assets limited as to use (809,719) (30,209) Other (14,778) 2,529 Total other income (loss), net (791,125) 8,451 Excess (deficiency) of revenue over expenses (13,236,120) 5,967,930 Change in interest in Rome Hospital Foundation, Inc. without donor restrictions (362,441) 453,231 Contributions and grants for purchases of property and equipment 10,161,603 882,866				
Interest New York State cash receipts assessment 155,682 579,318 173,326 646,422 Total expenses 115,981,142 100,124,992 Operating income (loss) (12,444,995) 5,959,479 Other income (loss): 33,372 36,131 Change in net unrealized gains and losses Change in net unrealized gains and losses on assets limited as to use (809,719) (30,209) Other (14,778) 2,529 Total other income (loss), net (791,125) 8,451 Excess (deficiency) of revenue over expenses (13,236,120) 5,967,930 Change in interest in Rome Hospital Foundation, Inc. without donor restrictions (362,441) 453,231 Contributions and grants for purchases of property and equipment 10,161,603 882,866				
New York State cash receipts assessment 579,318 646,422 Total expenses 115,981,142 100,124,992 Operating income (loss) (12,444,995) 5,959,479 Other income (loss): 33,372 36,131 Change in net unrealized gains and losses on assets limited as to use (809,719) (30,209) Other (14,778) 2,529 Total other income (loss), net (791,125) 8,451 Excess (deficiency) of revenue over expenses (13,236,120) 5,967,930 Change in interest in Rome Hospital Foundation, Inc. without donor restrictions (362,441) 453,231 Contributions and grants for purchases of property and equipment Increase (decrease) in net assets without 10,161,603 882,866	<u> </u>			
Total expenses 115,981,142 100,124,992 Operating income (loss) (12,444,995) 5,959,479 Other income (loss): Investment income, including realized gains and losses 33,372 36,131 Change in net unrealized gains and losses on assets limited (809,719) (30,209) Other (14,778) 2,529 Total other income (loss), net (791,125) 8,451 Excess (deficiency) of revenue over expenses (13,236,120) 5,967,930 Change in interest in Rome Hospital Foundation, Inc. without donor restrictions (362,441) 453,231 Contributions and grants for purchases of property and equipment 10,161,603 882,866 Increase (decrease) in net assets without				
Operating income (loss) Other income (loss): Investment income, including realized gains and losses Change in net unrealized gains and losses on assets limited as to use Other Other Total other income (loss), net Excess (deficiency) of revenue over expenses Change in interest in Rome Hospital Foundation, Inc. without donor restrictions Contributions and grants for purchases of property and equipment Increase (decrease) in net assets without	New York State cash receipts assessment	_	579,318	646,422
Other income (loss): Investment income, including realized gains and losses Change in net unrealized gains and losses on assets limited as to use Other (809,719) (14,778) (30,209) (14,778) (2,529) Total other income (loss), net (791,125) Excess (deficiency) of revenue over expenses (13,236,120) Change in interest in Rome Hospital Foundation, Inc. without donor restrictions (362,441) Contributions and grants for purchases of property and equipment Increase (decrease) in net assets without	Total expenses	_	115,981,142	100,124,992
Investment income, including realized gains and losses Change in net unrealized gains and losses on assets limited as to use Other Total other income (loss), net Excess (deficiency) of revenue over expenses Change in interest in Rome Hospital Foundation, Inc. without donor restrictions Contributions and grants for purchases of property and equipment Increase (decrease) in net assets without 33,372 36,131 (809,719) (30,209) (791,125) 8,451 (791,125) 5,967,930 (362,441) 453,231 10,161,603 882,866	Operating income (loss)	_	(12,444,995)	5,959,479
Investment income, including realized gains and losses Change in net unrealized gains and losses on assets limited as to use Other Total other income (loss), net Excess (deficiency) of revenue over expenses Change in interest in Rome Hospital Foundation, Inc. without donor restrictions Contributions and grants for purchases of property and equipment Increase (decrease) in net assets without 33,372 36,131 (809,719) (30,209) (791,125) 8,451 (791,125) 5,967,930 (362,441) 453,231 10,161,603 882,866	Other income (loss):			
Change in net unrealized gains and losses on assets limited as to use Other (809,719) (30,209) (14,778) 2,529 Total other income (loss), net (791,125) Excess (deficiency) of revenue over expenses (13,236,120) Change in interest in Rome Hospital Foundation, Inc. without donor restrictions (362,441) Contributions and grants for purchases of property and equipment Increase (decrease) in net assets without			33 372	36 131
as to use Other (809,719) (30,209) Other (14,778) 2,529 Total other income (loss), net (791,125) 8,451 Excess (deficiency) of revenue over expenses (13,236,120) 5,967,930 Change in interest in Rome Hospital Foundation, Inc. without donor restrictions (362,441) 453,231 Contributions and grants for purchases of property and equipment 10,161,603 882,866 Increase (decrease) in net assets without			33,372	50,151
Other Total other income (loss), net Excess (deficiency) of revenue over expenses Change in interest in Rome Hospital Foundation, Inc. without donor restrictions Contributions and grants for purchases of property and equipment Increase (decrease) in net assets without			(809 719)	(30, 209)
Total other income (loss), net Excess (deficiency) of revenue over expenses Change in interest in Rome Hospital Foundation, Inc. without donor restrictions Contributions and grants for purchases of property and equipment Increase (decrease) in net assets without				
Excess (deficiency) of revenue over expenses (13,236,120) 5,967,930 Change in interest in Rome Hospital Foundation, Inc. without donor restrictions (362,441) 453,231 Contributions and grants for purchases of property and equipment 10,161,603 882,866 Increase (decrease) in net assets without	ouici	-	(17,770)	2,327
Change in interest in Rome Hospital Foundation, Inc. without donor restrictions Contributions and grants for purchases of property and equipment Increase (decrease) in net assets without (362,441) 453,231 882,866	Total other income (loss), net	_	(791,125)	8,451
donor restrictions Contributions and grants for purchases of property and equipment (362,441) 10,161,603 453,231 882,866 Increase (decrease) in net assets without	Excess (deficiency) of revenue over expenses		(13,236,120)	5,967,930
donor restrictions Contributions and grants for purchases of property and equipment (362,441) 10,161,603 453,231 882,866 Increase (decrease) in net assets without	Change in interest in Rome Hespital Foundation. Inc. without			
Contributions and grants for purchases of property and equipment 10,161,603 882,866 Increase (decrease) in net assets without			(362 441)	152 221
Increase (decrease) in net assets without				
	Contitioning and grants for purchases of property and equipment	_	10,101,003	002,000
	Increase (decrease) in net assets without			
<u> </u>		\$	(3,436,958)	7,304,027

Flushing Hospital Medical Center Consolidated Balance Sheets December 31, 2022

(in thousands)		2022
Assets		
Current assets		
Cash and cash equivalents	\$	37,567
Patient accounts receivable		21,826
Supplies		5,791
Other current assets		29,247
Insurance receivable		2,413
Due from third-party payers		68,255
Total current assets		165,099
Property, buildings, and equipment, net		92,171
Right-of-use assets - operating leases		1,059
Other assets		50,267
Insurance receivable, less current portion		9,469
Due from third-party payers, less current portion		152
Total assets	\$	318,217
Current liabilities Current portion of long-term debt and finance lease obligations Operating lease liabilities Current portion of estimated insurance liabilities Accounts payable and accrued expenses Accrued salaries and related benefits Due to related parties, net	\$	3,334 522 6,203 41,183 18,383 48,449
Deferred revenue Due to third-party payers		3,557 80,264
Total current liabilities	-	201,895
Estimated insurance liabilities, less current portion		35,654
Operating lease liabilities, less current portion		537
Due to related parties, less current portion		125,285
Due to third-party payers, less current portion		4,717
Accrued salaries and related benefits		258
Long-term debt and finance lease obligations, less current portion		5,818
Total liabilities	-	
		374,164
Net deficit		,
Net deficit without donor restrictions		(55,947)
Total liabilities and net deficit	\$	318,217

Flushing Hospital Medical Center Consolidated Statements of Operations and Changes in Net Deficit Years Ended December 31, 2022

(in thousands)	2022
Revenues	
Net patient service revenue	\$ 263,605
Capitation revenue	716,230
Other revenue	29,942
Total revenues	1,009,777
Expenses	
Salaries and wages	151,364
Employee health and welfare benefits	59,280
Supplies and other	117,520
Depreciation and amortization	7,588
Cost related to capitation revenue	673,217
Interest expense, net	797
Total expenses	1,009,766
Gain from operations	11
Nonoperating gains	
Insurance proceeds for capital	12,700
Other losses, net	(4,589)
Excess of revenues over expenses	8,122
Decrease in net deficit without donor restrictions	8,122
Net deficit without donor restrictions	
Beginning of year	(64,069)
End of year	\$ (55,947)

FLUSHING HOSPITAL MEDICAL CENTER BALANCE SHEET - DRAFT AS OF MAY 31, 2023

DESCRIPTION	May 31, 2023	May 31, 2022	December 31, 2022
ASSETS			
CURRENT ASSETS			
CASH AND CASH EQUIVALENTS	11,870,746	29,070,384	36,537,035
ACCOUNTS RECEIVABLE-NET	20,882,505	21,768,731	21,825,698
INVENTORY	5,861,478	5,348,241	5,351,670
ACCOUNTS RECEIVABLE AND OTHER CURRENT ASSETS	12,317,462	8,326,615	911,526
A/R - GRANTS AND CONTRACTS	97,824	198,889	254,173
PREPAID EXPENSES	3,313,720	2,256,234	1,454,906
DEPOSITS	2,704,445	2,558,407	2,615,700
DUE FROM THIRD PARTY	68,295,225	1,758,172	66,639,459
TOTAL CURRENT ASSETS	125,343,406	71,285,674	135,590,166
PROPERTY, BUILDINGS, AND EQUIPMENT, NET	99,635,382	82,746,466	92,168,200
OTHER NON-CURRENT ASSETS	64,562,579	52,947,034	60,795,636
TOTAL ASSETS	\$ 289,541,367	\$ 206,979,174	\$ 288,554,002
LIABILITIES			
CURRENT LIABILITIES			
CURRENT PORTION OF LTD	3,765,536	4,683,466	3,855,328
CURRENT PORTION OF ESTIMATED INSURANCE LIABILITY	, ,	, ,	
	8,607,548	7,572,259 4,422,214	7,149,081
DUE TO THIRD-PARTY PAYORS ST ACCOUNTS PAYABLE AND ACCRUED EXPENSES	101,542,119	21,217,381	82,755,187 13,857,399
ACCRUED SALARIES AND RELATED BENEFITS ST	13,932,535	15,601,897	18,122,789
DEFERRED REVENUE	17,709,440		
TOTAL CURRENT LIABILITIES	1,112,829 146,670,007	1,077,591 54,574,807	3,557,117 129,296,901
TOTAL CORRENT LIABILITIES	140,070,007	34,374,607	129,290,901
LONG TERM LIABILITIES			
ESTIMATED INSURANCE LIABILITY, LT	37,416,842	35,695,293	35,654,081
ACCRUED PAYROLL & RELATED BENEFITS, LT	258,852	298,052	258,852
DUE TO/FROM RELATED PARTIES	165,517,050	166,710,109	167,685,672
LONG TERM DEBT, NET OF CURRENT	7,551,056	8,389,969	7,072,548
TOTAL L/T LIABILITIES	210,743,801	211,093,423	210,671,153
TOTAL LIABILITIES	357,413,808	265,668,230	339,968,055
FUND BALANCE			
UNRESTRICTED FUNDS BALANCE	(67,872,441)		(51,414,052)
TOTAL FUND BALANCE	(67,872,441)	(58,689,057)	(51,414,052)
TOTAL LIABILITIES & FUND BAL	\$ 289,541,367	\$ 206,979,174	\$ 288,554,002

FLUSHING HOSPITAL MEDICAL CENTER YTD COMPARATIVE STATEMENT OF REVENUE & EXPENSES - DRAFT FOR THE FIVE MONTHS ENDING MAY 31, 2023

		YTD	YTD	PRIOR YEAR	PRIOR YEAR
DESCRIPTION		ACTUAL BUDGET		YTD	12/31/2022
UNRESTRICTED REV/OTHR SUPPORT:					
NET PATIENT SERVICE REVENUE	\$	107,895,403 \$	85,458,038	\$ 85,012,751	\$ 263,604,782
CAPITATION	Ţ	271,054,781	270,801,779	246,783,345	715,728,798
HOSPITAL INCENTIVE REVENUE		120,510	321,042	254,585	856,512
INVESTMENT & INTEREST REVENUE		156,691	35,649	26,811	156,450
OTHER REVENUE AND GAINS		8,665,716	5,811,351	45,321,012	40,958,838
TOTAL UNRESTRICTED REV/OTHER SUPP		387,893,100	362,427,859	377,398,503	1,021,305,380
EXPENSES:		60 000 000	67.420.777	62.454.442	454 262 052
SALARIES AND WAGES		68,892,299	67,130,777	63,151,413	151,363,852
EMPLOYEE BENEFITS		26,623,497	28,899,529	25,227,182	59,280,187
COST RELATED TO CAPITATION REVENUE		255,949,043	255,643,280	236,888,090	673,217,153
SUPPLIES AND OTHER		45,663,299	52,292,711	43,958,798	109,155,429
INS EXP-MALPRACTICE DEPRECIATION & AMORTIZATION		3,460,438	3,356,862	3,302,535	6,464,327
INTEREST EXPENSE		3,541,506 297,154	3,801,880 317,084	2,987,987 288,982	7,584,836 797,054
INTEREST EXPENSE	-	297,134	317,064	200,902	797,034
TOTAL EXPENSES		404,427,237	411,442,121	375,804,986	1,007,862,837
GAIN/LOSS FROM OPERATIONS		(16,534,136)	(49,014,263)	1,593,517	13,442,543
OTHER NON-OPER INCOME (EXP):					
CONTRIBUTIONS		75,748	59,248	144	15,413
MILMIC REPAYMENT		-	-	-	(4,594,219)
TOTAL OTHER NON-OPER INC (EXP)		75,748	59,248	144	(4,578,806)
GAIN/LOSS AFTER NON OPER INCOME	_	(16,458,389)	(48,955,015)	1,593,660	8,863,737
CHANGES IN UNRESTRICTED NET ASSETS					
Grant for Capital Purposes		-	-	-	4,928
TOTAL CHGS UNRESTRICT NET ASSETS		-	-	-	4,928
CHANGE IN UNRESTRICTED NET ASSETS	\$	(16,458,389) \$	(48,955,015)	\$ 1,593,660	\$ 8,868,665

NHPE, LLC

Financial Statements December 31, 2022, and 2021

Balance sheet	As at December 31, 2022	As at December 31, 2021
(All amounts in United State Dollars, unless otherwise stated)	:	
ASSETS		
Current assets		
Cash and cash equivalents	1,086,002	277,581
Accounts receivable, net of allowances	1,573,231	1,707,483
Other current assets	,- · - ,- · · · · · · · · · · · · · · ·	, , ,
Total current assets	2,659,232	1,985,064
Property, plant and equipment, net	2,795,253	2,844,188
Other assets	381,368	392,411
Total assets	5,835,854	5,221,663
LIABILITIES AND STOCKHOLDERS' EQUITY		
Current liabilities		
Accounts payable	297,756	302,060
Other current liabilities	17,000	719,896
Total current liabilities	314,756	1,021,956
Long Term liabilities		
Long term borrowings	404,241	404,241
Long term accrued rent liability	412,468	408,504
Total Long-Term Liabilities	816,709	812,745
Total liabilities	1,131,465	1,834,701
Constitution to		
Stockholders' equity	-165,389	-7,405,898
Member Capital	-312,740	6,551,504
Accumulated equity (deficit)	5,182,518	4,241,356
Profit for the current period Total stockholders' equity	4,704,389	3,386,962
Total liabilities and stackholders' equity	-	
Total liabilities and stockholders' equity	5,835,854	5,221,663

NHPE, LLC Financial Statements

December 31, 2022, and 2021

Statement of Income	As at December 31, 2022	As at December 31, 2021_
(All amounts in United State Dollars, unless otherwise stated)	3	
Operating revenues	10,854,343	9,789,871
Cost of revenues	2,663,541	2,184,093
Gross profit	8,190,802	7,605,778
Costs and expenses		
Selling, general and administrative expenses	2,948,977	2,767,643
Depreciation and amortization	401,722	405,872
Interest expense	34,806	71,302
Taxes	-371,922	425,000
Total cost and expenses	3,013,584	3,669,817
Operating profit/(loss)	5,177,218	3,935,961
Other income (expenses)	5,300	262
Non-Taxable PPP		305,135
Net profit	5,182,518	4,241,356

6

11:03 AM 04/28/23 Accrual Basis

NHPE, LLC Balance Sheet As of March 31, 2023

NO.

CON 231274 BFA Attachment A (Cont.)

ASSETS Current Assets Checking/Savings Cash 111156 Chase Checking 9761 1,283,237.38 120007 Money Market(CD)-1414 381,368.39 Total Cash 1,664,605.77 Total Checking/Savings 1,664,605.77 Accounts Receivable Accounts Receivable, Net 1,971,297.71 **Total Accounts Receivable** 1,971,297.71 **Total Current Assets** 3,635,903.48 **Fixed Assets** Net Property and Equipment 2,735,286.37 **Total Fixed Assets** 2,735,286.37 **TOTAL ASSETS** 6,371,189.85 LIABILITIES & EQUITY Liabilities **Current Liabilities** Accounts Pavable -16,042.98 **Credit Cards** 11,311.35 Other Current Liabilities Accounts Payable & Accrued Expe 21,472.31 **Total Other Current Liabilities** 21,472.31 **Total Current Liabilities** 16,740.68 Long Term Liabilities 210165 Accrued Rent Expense 414,430.00 Long Term Debt, net of current 237,969.94 **Total Long Term Liabilities** 652,399.94 **Total Liabilities** 669,140.62 Equity -271,000,36 380000 Retained Earnings - Prio Members Equity 163,057.87 Marc E. Sher, M.D. Merajur Rahman, M.D. 54,408.62 2,794,864.61 Shri Bherav & Co., LLC 163,057.87 T. Cristina Sardinha M.D 3,175,388.97 **Total Members Equity** 2,797,660,62 **Net Income** 5,702,049,23 **Total Equity TOTAL LIABILITIES & EQUITY** 6,371,189.85

NHPE, LLC Profit & Loss

January through March 2023 Jan - Mar 23 CON 231274 BFA Attachment A (Cont.)

, ,	Jan - Mar 23
Ordinary Income/Expense	
Income	
40-Net Revenue	4,375,614
Total Income	4,375,614
Expense	
50-Cost of revenues	
670087 Drugs & Medications	21,614
670176 Medical Supplies	217,198
Contracted Labor	
660036 Contracted Labor-Anesthe	491,000
660037 Contracted Labor - Nurse	37,622
Total Contracted Labor	528,622
Total 50-Cost of revenues	767,434
60-Direct Operating Expense	
610010 Salary & Wages	322,499
660080 Marketting & Advertising	
670230 Marketing, Promotion, Adve	21
660080 Marketting & Advertising - Other	228
Total 660080 Marketting & Advertising	249
660100 Recruiting Costs	2,541
660130 Uniforms & Laundry	20,931
Office & Miscellaneous Expenses	
660090 Payroll Processing Fees	2,136
670090 Dues and Subscriptions	365
670180 Miscellaneous	50
670200 Office Supplies	4,255
Total Office & Miscellaneous Expenses	6,806
Payroll Taxes	
620230 FICA-M	4,505
620232 FICA-Disability	0
620235 FICA-O	19,261
620240 City/Other	639
620250 FUTA	1,842
620260 SUTA	11,153
Total Payroll Taxes	37,400
Postage & Printing	
670210 Postage/Courier	265
670220 Printing Costs	25
Total Postage & Printing	290
Repairs, Maintenance & Cleaning	
640050 Repairs & Maintenance	17,504
670137 Office Cleaning	6,987
670138 Medical Waste Disposal	1,701
670139 Computer Mainte & Softwa	10,551
Total Repairs, Maintenance & Cleaning	36,743

10:58 AM 04/28/23 Accrual Basis

NHPE, LLC Profit & Loss

January through 23 23

Total 60-Direct Operating Expense	427,459
70-Other Expenses	
630050 Rent Expense	114,494
630080 Telephone & Utilities	7,280
660050 Legal & Professional Fee	17,159
670030 Bank & Collection Fees	15,336
670140 Insurance Expense	
620100 Medical/Dental Insurance	9,269
620180 Workers Comp	1,932
620182 GL & Umbrella Insurance	3,080
Total 670140 Insurance Expense	14,281
670175 Medical Director Fees	18,750
Accounting & Consulting	
660010 Accounting/Audit Fees	16,250
660030 Consultant Costs	17 750
Total Accounting & Consulting	34,000
Billing and Admin Fees	
590084 Billing Fee - Anesthesia	18,837
660015 Billing Fees-Facility	19,110
Total Billing and Admin Fees	37,947
Licenses and Fees	
670150 Licenses, & Fees	3,011
Total Licenses and Fees	3,011
Travel & Entertainment	
650020 Meals and Entertainment	250
650060 Travel & Lodging	361
Total Travel & Entertainment	611
Total 70-Other Expenses	262,869
80 Interest,Dep,Tax&NonRecurri	
Depreciation & Amortization	
840010 Depreciation	100,431
Total Depreciation & Amortization	100,431
Interest Expense	2,727
Taxes	
870450 State Taxes	3,000
NY PTET	14,036
Total Taxes	17,036
Total 80 Interest, Dep, Tax&NonRecurri	120,194
Total Expense	1,577,956
Net Ordinary Income	2,797,658
Other Income/Expense	2 707 658
Net Income	2,797,658

CON 231274 BFA Attachment A (Cont.) J.P.Morgan

SHRI BHERAV & CO. LLC DR MEHTA 3 LAVENDERS COURT MANHASSET NY 11030-3923 Statement Period

April 01 - April 28, 2023

Account Number

837-15334

Investment Statement

Account Value with Accruals

ACCOUNT VALUE	\$2,771,386.10	\$2,774,501.12		
Managed	2,771,386.10	2,774,501.12		
Account Description	Previous Period	This Period		

See page 3 for footnotes and more detail.

Questions?

For Full Service Accounts, Call Private Client Advisor

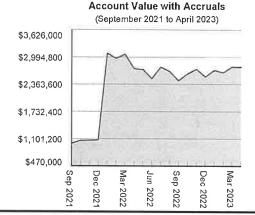
(, (516) 681 1589

Daniel Burns

Customer Service (888) 994 5626 Branch Address 1064 Old Country Road Plainview, NY, 11803

www.chase.com

More contact information on page 48



If you have any questions about your statement or concerns about your account, please call us at the toll free number provided above.

INVESTMENT AND INSURANCE PRODUCTS ARE: · NOT FDIC INSURED · NOT INSURED BY ANY FEDERAL GOVERNMENT AGENCY
· NOT A DEPOSIT OR OTHER OBLIGATION OF, OR GUARANTEED BY, JPMORGAN CHASE BANK, N.A. OR ANY OF ITS AFFILIATES
· SUBJECT TO INVESTMENT RISKS, INCLUDING POSSIBLE LOSS OF THE PRINCIPAL AMOUNT INVESTED

Page 1 of 58

Account is held at J.P. Morgan Securities LLC (JPMS), member Financial Industry Regulatory Authority (FINRA) and Securities Investor Protection Corporation (SIPC). This statement summary is provided for convenience purposes only. For information about your JPMS account(s), please refer to your official JPMS account statement(s), which follows this statement summary. Neither this statement summary nor your official JPMS account statement(s) should be used for tax reporting purposes.

STATEMENT SUMMARY MANAGED IMPORTANT INFORMATION



JPMorgan Chase Bank, N.A. P O Box 182051 Columbus, OH 43218 - 2051

00251734 DRE 802 210 11923 NNNNNNNNNN 1 000000000 69 0000 SHRI BHERAV & CO. LLC 2020 OCEAN AVE RONKONKOMA NY 11779-6536

April 01, 2023 through April 28, 2023

000000618693555

CUSTOMER SERVICE INFORMATION

Web site: www.Chase.com Service Center: 1-877-425-8100 Para Espanol: 1-888-622-4273 International Calls: 1-713-262-1679

We accept operator relay calls

Account Number:



CHECKING SUMMARY

Chase Business Complete Checking

	INSTANCES	AMOUNT		
Beginning Balance		\$606,531.71		
Electronic Withdrawals	1	-250,000.00		
Ending Balance	1	\$356,531.71		

Congratulations, we waived the \$15 Monthly Service Fee for this statement period, based on your qualifying activity.

How to Avoid the Monthly Service Fee (MSF)

If you meet any of the following qualifying activities for this Chase Business Complete CheckingSM account in a statement period, we will waive the \$15 MSF.

- Here's the business activity we used to determine if you qualified for the MSF waiver:

 \$2,000 Minimum Daily Ending Balance: Your lowest daily ending balance was \$356,531.71.

 \$2,000 Chase Payment Solutions **Activity** \$0.00 was deposited into this account.

 - \$2,000 Chase Ink® Business Card Activity: \$0.00 was your total Ink activity.

You can also avoid the MSF if you:

- Maintain a linked Chase Private Client CheckingSM account OR
- Meet Chase Military Banking requirements

For complete details on all requirements to avoid the MSF, please review the Additional Banking Services and Fees for Business Accounts at chase com/business/disclosures or visit a Chase branch.

ELECTRONIC WITHDRAWALS

Total E	Electronic Withdrawals	\$250,000,00
04/11	04/11 Online Transfer To Chk6608 Transaction#: 17060402407	\$250,000.00
DATE	DESCRIPTION	AMOUNT

DAILY ENDING BALANCE

DATE AMOUNT 04/11 \$356,531.71

Open Door Family Medical Center, Inc. and Affiliates

Consolidating Statement of Financial Position December 31, 2021

<u>Assets</u>	Open Door Family Medical Center, Inc.	Open Door undation, Inc.	en Door sing Corp.	Br	ridge Street	Total	E	liminations	Consolidated
Current assets Cash and cash equivalents Patient services receivable, net Contracts receivable Prepaid expenses and other current assets Due from affiliates Promises to give and contributions receivable, net	\$ 8,810,837 4,307,989 2,052,910 1,317,105 71,051 368,912	\$ 975,381 - - 5,656 - 48,125	\$ 203 - - - - -	\$	244,937 703,361 - 62,863 - -	\$ 10,031,358 5,011,350 2,052,910 1,385,624 71,051 417,037	\$	- - - - (71,051)	\$ 10,031,358 5,011,350 2,052,910 1,385,624 - 417,037
Total current assets	16,928,804	1,029,162	203		1,011,161	18,969,330		(71,051)	18,898,279
Investments Property and equipment, net Security deposits	109,595,317 30,012,941 21,885	 11,956,083 6,519 600	- - 28,121		- - -	121,551,400 30,019,460 50,606		- - -	121,551,400 30,019,460 50,606
Total assets	\$ 156,558,947	\$ 12,992,364	\$ 28,324	\$	1,011,161	\$ 170,590,796	\$	(71,051)	\$ 170,519,745
<u>Liabilities and Net Assets</u>									
Current liabilities Accounts payable and accrued expenses Accrued compensation and benefits Due to related party Due to affiliates Current maturities of capital lease obligation Current portion of long-term debt	\$ 2,097,273 5,118,460 328,713 - 83,910 463,500	\$ 104,609 - - 39,158 - -	\$ - - 31,893 - -	\$	55,208 - - - - -	\$ 2,257,090 5,118,460 328,713 71,051 83,910 463,500	\$	- - - (71,051) - -	\$ 2,257,090 5,118,460 328,713 - 83,910 463,500
Total current liabilities	8,091,856	143,767	31,893		55,208	8,322,724		(71,051)	8,251,673
Capital lease obligations, less current maturities Long-term debt, less current portion	65,959 2,935,500	- -	 <u>-</u>		<u>-</u>	65,959 2,935,500		<u>-</u>	65,959 2,935,500
Total liabilities	11,093,315	143,767	 31,893		55,208	11,324,183		(71,051)	11,253,132
Commitments and contingencies									
Net assets Without donor restrictions With donor restrictions	145,413,465 52,167	12,672,439 176,158	 (3,569)		955,953 -	159,038,288 228,325		-	159,038,288 228,325
Total net assets	145,465,632	12,848,597	(3,569)		955,953	 159,266,613			159,266,613
Total liabilities and net assets	\$ 156,558,947	\$ 12,992,364	\$ 28,324	\$	1,011,161	\$ 170,590,796	\$	(71,051)	\$ 170,519,745

Open Door Family Medical Center, Inc. and Affiliates

Consolidating Statement of Activities and Changes in Net Assets Year Ended December 31, 2021

	Open Door Family Medical Center, Inc.	Open Door Foundation, Inc.	Open Door Leasing Corp.	Bridge Street	Total	Eliminations	Consolidated
Revenue without donor restrictions Patient services revenue, net DHHS grants	\$ 41,077,554 10,044,124	\$ - -	\$ - -	\$ 2,026,104	\$ 43,103,658 10,044,124	\$ - -	\$ 43,103,658 10,044,124
Contract services 340B pharmacy revenue	5,606,626 1,315,045		- -		5,606,626 1,315,045	(1,000,000)	4,606,626 1,315,045
Contributions Donated goods and services Other	1,418,491 127,500 727,239	1,088,504 - -	- - 745,480	- - -	2,506,995 127,500 1,472,719	- - (740,755)	2,506,995 127,500 731,964
Investment return, net Net assets released from restrictions	2,306,788 66,642	1,131,284 162,749			3,438,072 229,391		3,438,072 229,391
Total revenue without donor restrictions	62,690,009	2,382,537	745,480	2,026,104	67,844,130	(1,740,755)	66,103,375
Expenses Salaries and benefits Other than personnel services Interest Depreciation and amortization	42,819,109 15,382,055 128,420 2,867,300	- 1,767,028 - 881	- 746,772 - -	1,291,281 587,446 - -	44,110,390 18,483,301 128,420 2,868,181	352,202 (2,092,957) - -	44,462,592 16,390,344 128,420 2,868,181
Total expenses	61,196,884	1,767,909	746,772	1,878,727	65,590,292	(1,740,755)	63,849,537
Operating income (loss)	1,493,125	614,628	(1,292)	147,377	2,253,838		2,253,838
Nonoperating activity Unrealized gain on investments	10,853,678	477,487			11,331,165		11,331,165
Total nonoperating activity	10,853,678	477,487			11,331,165		11,331,165
Change in net assets without donor restrictions	12,346,803	1,092,115	(1,292)	147,377	13,585,003		13,585,003
Change in net assets with donor restrictions Contributions for a specific purpose Net assets released from restrictions	48,750 (66,642)	162,749 (162,749)			211,499 (229,391)	<u> </u>	211,499 (229,391)
Change in net assets with donor restrictions	(17,892)				(17,892)		(17,892)
Change in net assets	12,328,911	1,092,115	(1,292)	147,377	13,567,111	-	13,567,111
Net assets, beginning	133,136,721	11,756,482	(2,277)	808,576	145,699,502		145,699,502
Net assets, end	\$ 145,465,632	\$ 12,848,597	\$ (3,569)	\$ 955,953	\$ 159,266,613	\$ -	\$ 159,266,613

OPEN DOOR FAMILY MEDICAL CENTER Balance Sheet December 31, 2022

	OPERATING
CURRENT ASSETS:	*
Cash and cash equivalents	\$11,191,877
Investments, Money Market	89,265
Accounts Receivable	5,545,914
Due from HITCH	223,244
Due from HCHEQ	129,637
Due from FSW	438,569
HITCH Advance	30,293
Contracts Receivable	2,019,818
Contribution Receivable	615,840
Pledge Receivables	
Grants Receivable	
Other Receivable	815,628
Prepaid Expenses	645,065
Total Current Assets	21,745,150
FIXED ASSETS:	
Property, Plant & Equipment	61,179,624
Less: Accumulated Depreciation	(32,966,863)
Total Fixed Assets	28,212,761
Total Fixed Assets	20,212,701
OTHER ASSETS:	
Security Deposits	21,885
Contribution FHACO	10,648
Executive Retirement Plan	64,500
Due from FSW, less current maturities	437,500
Investments, at market	95,865,899
Permanent Endowment	857,996
TOTAL ASSETS	147,216,339
CURRENT LIABILITIES:	
Accounts Payable	2,846,412
CIP	5,289
Deferred Rent	187,683
Accrued 401K Contribution	1,007,221
340B Manufacturer Liability	1,200
JPMC Loan - 2 Church	463,500
Capital Lease Obligations Due to Medicaid	83,910
	776
Deferred Revenue	9,722
Due to HITCH for CSP	
Accrued Compensation	4,074,430
Capital Campaign Pass-thru	(481,908)
Community Grant to Affiliate	(781,776)
Due to/from affiliate	(5,154)
Total Current Liabilities	7,411,305
LONG TERM LIABILITIES	
Tenant Security Deposits	6,000
Executive Retirement Plan	64,500
JPMC Loan - 2 Church	2,510,625
	2,510,025
Capital Lease Obligations, less current	
maturities TOTAL LIABILITIES	9,992,430
1017 LE LII IBILITILO	
Net Assets:	
Net Assets: Unrestricted	136,365,913
Net Assets: Unrestricted Restricted	857,996
Net Assets: Unrestricted	
Net Assets: Unrestricted Restricted	857,996

OPEN DOOR FAMILY MEDICAL CENTER, INC. - MONTHLY PERFORMANCE SUMMARY December 2022

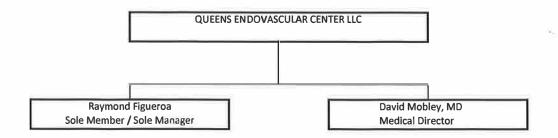
	YTD Actual	YTD December 2021	% Var
	2022		Yr to Yr
Net Patient Income	\$34,752,700	\$34,453,124	0.9%
340B Pharmacy Revenues	\$1,062,465	\$1,315,046	-19.2%
Meaningful Use/Medical Home/ACO Incentives	\$1,843,491	\$1,723,458	7.0%
Safety Net Funds	\$4,601,278	\$5,190,223	-11.3%
Phelps Contributions	\$1,187,831	\$1,203,391	-1.3%
Unrestricted Contributions	\$427,125	\$215,100	98.6%
Rental Income	\$279,489	\$263,202	6.2%
Provider Relief Funds/COVID Grants	\$427,039	\$0	0.0%
Federal American Rescue Plan	\$8,743,243	\$2,564,368	N.M.
Grant and Misc. Income	\$13,318,620	\$12,927,220	3.0%
Total Operating Income	\$66,643,281	\$59,855,133	11.3%
Operating Expense			
Salaries & Fringe	\$45,464,140	\$42,105,209	8.0%
Contracted Services	\$5,653,223	\$5,595,205	1.0%
Contracted Services - FSW	\$619,272	\$379,733	63.1%
Lab Contract	\$304,796	\$267,913	13.8%
Supplies	\$2,865,425	\$2,676,899	7.0%
340B Pharmaceuticals	\$583,887	\$662,866	-11.9%
Occupancy	\$1,437,560	\$1,475,011	-2.5%
Board Development	\$0	\$0	0.0%
Interest Expense	\$108,872	\$128,419	-15.2%
Other Costs	\$4,037,633	\$4,316,134	-6.5%
Total Operating Expense	\$61,074,808	\$57,607,389	6.0%
Net Gain (Loss) From Operations	\$5,568,473	\$2,247,744	
Depreciation	\$2,939,186	\$2,867,295	2.5%
Net Gain (Loss) after Depreciation	\$2,629,287	-\$619,551	

	ODEDATINO	FOUNDATION	LEADING	CONSOLIDATED	
CURRENT ASSETS:	OPERATING	FOUNDATION	LEASING	4/30/2023	12/31/2022
Cash and cash equivalents	\$14,210,390	\$1,057,714	\$87	\$15,268,191	\$12,289,112
Investments, Money Market	146,635	16,565	ψ0.	163,200	111,710
Accounts Receivable	3,206,648	,,,,,,		3,206,648	5,594,162
Due from HITCH	139,580			139,580	221,201
Due from HCHEQ	10			10	129637
Due from FSW	460,522			460,522	438,569
HITCH Advance	21,076			21,076	30,974
Contracts Receivable	1,490,507			1,490,507	1,878,361
Contribution Receivable	837,534			837,534	617,924
Pledge Receivables	474 000	1,010,000		1,010,000	1,058,183
Grants Receivable	171,288			171,288	117,607
Other Receivable	76,199 1,002,240	1 500	46 100	76,199	634,146 796,123
Prepaid Expenses Total Current Assets	21,762,629	1,522 2,085,801	46,100 46,187	1,049,862 23,894,617	23,917,709
	21,702,029	2,000,001	40,107	23,034,017	23,917,709
FIXED ASSETS: Property, Plant & Equipment	62,059,906	91,368		62,151,274	61,181,842
Less: Accumulated Depreciation	(33,853,891)	(86,588)		(33,940,479)	(33,050,207)
Total Fixed Assets	28,206,015	4,780	0	28,210,795	28,131,635
OTHER ASSETS:		•			
Right of Use Assets			7,421,077	7,421,077	7421077
Security Deposits	21,885	600	196,708	219,193	219,193
Contribution FHACO	6,642	000	190,700	6,642	10.648
Executive Retirement Plan	86,000			86,000	64,500
Due from FSW, less current maturities	437,500			437,500	437,500
Investments, at market	100,908,888	11,189,198		112,098,086	105,442,143
Permanent Endowment	911,582			911,582	857,966
TOTAL ASSETS	152,341,141	13,280,379	7,663,972	173,285,492	166,502,371
CURRENT LIABILITIES:					
Accounts Payable	3,260,548	59,648	29,383	3,349,579	2,646,016
CIP	5,289	,	,	5,289	5,289
Deferred Rent			46,100	46,100	107,311
Accrued 401K Contribution	390,234			390,234	1,007,221
340B Manufacturer Liability	1,200			1,200	1,200
JPMC Loan - 2 Church	463,500			463,500	463,500
Current portion of operating lease liabilities			638,240	638,240	638,240
Capital Lease Obligations	83,910			83,910	83,910
Due to Medicaid	561			561	776
Due to HITCH for CSP	0.700	00.005		0	341,662
Deferred Revenue	9,722	93,085		102,807	180,862
Accrued Compensation	2,234,491	491 000		2,234,491	4,332,059
Capital Campaign Pass-thru Community Grant to Affiliate	(481,908) (781,776)	481,908 781,776		0	0
Due to/from affiliate	(38,817)	38,817		0	0
Total Current Liabilities	5,146,954	1,455,234	713,723	7,315,911	9,808,046
LONG TERM LIABILITIES					
Tenant Security Deposits	6,000			6,000	6,000
Executive Retirement Plan	86,000			86,000	64,500
Operating lease liabilities, less current portion	80,000		7,074,032	7,074,032	7,074,032
JPMC Loan - 2 Church	2,317,500		7,074,002	2,317,500	2,472,000
Capital Lease Obligations, less current maturities	2,017,000			2,517,500	0
TOTAL LIABILITIES	7,556,454	1,455,234	7,787,755	16,799,443	19,424,578
Net Assets:					
Unrestricted	143,873,105	11,825,145	(123,783)	155,574,467	146,219,827
Restricted	911,582	,==0,0	(= 5,7 55)	911,582	857,966
Total Net Assets	144,784,687	11,825,145	(123,783)	156,486,049	147,077,793
TOTAL LIABILITIES & NET ASSETS	152,341,141	13,280,379	7,663,972	173,285,492	166,502,371
		•			

OPEN DOOR FAMILY MEDICAL CENTER, INC. - MONTHLY PERFORMANCE SUMMARY April 2023

	YTD Actual	YTD April	% Var
	2023	2022	Yr to Yr
Net Patient Income	\$12,208,725	\$11,170,913	9.3%
340B Pharmacy Revenues	\$172,824	\$364,114	-52.5%
Medical Home/ACO/Healthcare Worker Incentives	\$951,214	\$448,496	112.1%
Safety Net Funds	\$1,549,490	\$1,835,638	-15.6%
Phelps Contributions	\$436,739	\$384,652	13.5%
Unrestricted Contributions	\$154,288	\$100,976	52.8%
Rental Income	\$43,006	\$92,383	-53.4%
Federal American Rescue Plan	\$5,212,931	\$2,756,238	89.1%
Grant and Misc. Income	\$4,110,438	\$3,882,393	5.9%
Total Operating Income	\$24,839,655	\$21,035,803	18.1%
Operating Expense			
Salaries & Fringe	\$15,579,463	\$14,346,881	8.6%
Contracted Services	\$1,872,330	\$2,166,029	-13.6%
Contracted Services - FSW	\$204,581	\$192,442	6.3%
Lab Contract	\$99,601	\$90,373	10.2%
Supplies	\$1,049,939	\$872,126	20.4%
340B Pharmaceuticals	\$228,848	\$114,339	100.1%
Occupancy	\$530,065	\$462,815	14.5%
Interest Expense	\$32,597	\$37,849	-13.9%
Other Costs	\$1,680,410	\$1,441,243	16.6%
Total Operating Expense	\$21,277,834	\$19,724,097	7.9%
Net Gain (Loss) From Operations	\$3,561,821	\$1,311,706	
Depreciation	\$888,688	\$970,007	-8.4%
Net Gain (Loss) after Depreciation	\$2,673,133	\$341,699	





QUEENS ENDOVASCULAR CENTER LLC

ESTABLISH A SINGLE SPECIALTY AMBULATORY SURGERY CENTER

PRO FORMA BALANCE SHEET

Α	SS	F	۲S

, 1001		
Ca	sh	\$ 908,497
Le	asehold Improvements	\$ 2,879,806
Eq	uipment	\$ 377,420
TC	OTAL ASSETS	\$4,165,722
LIABILITI	ES AND MEMBERS EQUITY	
LIA	ABILITIES	
W	orking Capital Loan	\$0
Lo	ng Term Loan	\$0
La	ndlord Improvements	\$1,021,578
TC	OTAL LIABILITIES	\$1,021,578
М	EMBERS EQUITY	\$3,144,144
TC	OTAL LIABILITIES AND	
М	EMBERS EQUITY	\$4,165,722



BUFFALO SURGERY CENTER, LLC

ATTACHMENT #3 – PROPOSED BSC MEMBERSHIP INTERESTS

Members	% Interest
Existing Members	
Lisa Daye, MD	4%
Andrew Stoeckl, MD	4%
John Callahan, MD	4%
James Slough, MD*	0%
James Kelly, DO	4%
Bryan Butler, MD	4%
Matthew Cywinski, MD	4%
Mohammad Fayyaz, MD	4%
Alok Gupta, MD	4%
Joseph Leberer, MD	4%
Jehad Miqdadi, MD	4%
James Piscatelli, MD	4%
Jeffrey Visco, MD	4%
Timothy McGrath, MD	4%
Nicholas Violante, DO	4%
Kory Reed, MD	4%
David Pula, MD	4%
Ryan Wilkins, MD	4%
Daniel Leberer, MD	4%
Mark Falvo, MD	4%
New Members	
Adam Burzynski, MD	4%
Peter Gambacorta, DO	4%
Matthew Mann, MD	4%
David Miller, MD	4%
Michael Ostempowski, MD	4%
Matthew Zinno, MD	4%
TOTAL	100%

^{*}James Slough will be with drawing from Buffalo Surgery Center effective June 30^{th} , 2023.

BUFFALO SURGERY CENTER, LLC

Balance Sheets		
December 31,	2022	2021
Assets		
Current assets:		
Cash	\$ 2,236,596	\$ 1,162,982
Patient accounts receivable	2,074,210	1,538,461
Medical supplies	927,046	988,238
Prepaid expenses and other	 571,804	608,652
	 5,809,656	4,298,333
Property and equipment, net (Note 3)	2,894,355	2,850,829
Goodwill (Note 4)	632,963	632,963
Right of use asset - operating lease (Note 7)	 7,839,944	-
	\$ 17,176,918	\$ 7,782,125
Liabilities and Members' Equity		
Current liabilities:		
Current portion of long-term debt (Note 6)	\$ 165,262	\$ 62,970
Current portion of operating lease liability (Note 7)	761,480	-
Accounts payable and accrued expenses	3,274,634	1,876,171
Accrued payroll and benefits	 614,506	752,580
	 4,815,882	2,691,721
Long-term debt (Note 6)	219,316	124,081
Operating lease liability (Note 7)	7,078,464	-
Members' equity	 5,063,256	4,966,323
	\$ 17,176,918	\$ 7,782,125

See accompanying notes. 3

BUFFALO SURGERY CENTER, LLC

Statements of Income and Changes in Members' Equity

For the years ended December 31,	2022	2021
Revenue:		
Patient service revenue	\$ 26,157,343	\$ 25,078,481
Other revenue	279,535	135,279
Total revenue	26,436,878	25,213,760
Total revenue	20,430,670	23,213,700
Expenses:		
Salaries and wages	5,379,524	4,967,741
Employee benefits	813,262	782,587
Medical supplies	9,389,709	8,385,883
Professional fees	162,280	132,054
Office expense	52,563	39,082
Lease expense (Note 7)	1,052,042	1,066,542
Building maintenance	521,350	631,820
Utilities	240,917	164,871
Repairs and maintenance	127,982	73,528
Insurance	147,754	120,484
Dues and fees	149,423	123,846
Administrative services	889,200	888,000
Information systems	317,334	212,992
Depreciation	780,506	771,675
Interest	5,509	4,961
Other expenses	792,775	538,674
Total expenses	20,822,130	18,904,740
Net income	5,614,748	6,309,020
Net income	5,014,748	0,309,020
Members' equity - beginning	4,966,323	5,664,403
Member distributions	(5,517,815)	(7,007,100)
Members' equity - ending	\$ 5,063,256	\$ 4,966,323

See accompanying notes. 4

Pro Forma Balance Sheet (AS OF APPROVAL DATE)

Cash and Cash Equivalents Accounts Receivable (Net of Allowances)	\$ 727,371 515,000
TOTAL CURRENT ASSETS:	\$ 1,242,371
Property, Plant & Equipment Intangible Asset	3,100,000 77,656
TOTAL ASSETS	\$ 4,420,027
Long Term Loans Payable	 2,850,000
TOTAL LONG TERM LIABILITIES:	2,850,000
TOTAL LIABILITIES	\$ 2,850,000
SHAREHOLDERS' EQUITY	1,570,027
TOTAL LIABILITIES AND MEMBERS' EQUITY	\$ 4,420,027

CITY WIDE HEALTH FACILITY, INC. BALANCE SHEET DECEMBER 31, 2021

ASSETS

ASSETS	
Current assets:	
Cash	\$ 372,280
Accounts receivable	395,884
Prepaid expenses	47,325
Security deposit	45,000
Total current assets	860,489
Property and equipment	1,853,799
Less: Accumulated depreciation	(709,477)
Property and equipment – net (Note 3)	1,144,322
Total assets	2,004,811
LIABILITIES AND STOCKHOLDERS' EQUITY	
Liabilities	
Current liabilities:	
Accounts payable and accrued expense	461,482
Payroll taxes withheld and payable	16,827
Deferred payroll tax	13,616
Total current liabilities	491,925
Long-term liabilities:	
SBA loan	150,000
Total long-term liabilities	150,000
Total liabilities	641,925
Stockholders' equity:	
Common stock - no par value, 200 shares authorized	
issued and outstanding	5,000 719,258
Paid-in capital Retained earnings	638,628
Total stockholders' equity	1,362,886
Total liabilities and stockholders' equity	\$ 2,004,811

CITY WIDE HEALTH FACILITY, INC. STATEMENT OF INCOME AND RETAINED EARNINGS DECEMBER 31, 2021

Income	
Patient service revenue	\$ 3,881,575
PPP loan forgiveness	281,348
Total income	4,162,922
Operating expenses:	
Advertising and community awareness	486,132
Automobile expenses	136
Bank service charges	6,129
Billing	176,900
Data processing	49,483
Equipment rental	5,109
Equipment maintenance	79,189
Employee benefits	61,766
General liability insurance	9,118
Housekeeping and cleaning	64,850
Medical contracted services	754,441
Medical liability insurance	29,955
Medical supplies	70,275
Office expenses	16,139
Outside services	714,153
Patient transportation	60,495
Payroll taxes	53,094
Postage	4,413
Printing and reproduction	2,825
Professional fees	77,370
Rent	343,016
Repairs and maintenance	110,110
Salaries and wages	563,426
State revenue assessment	4,234
Telephone	130
Utilities	99,668
Total operating expenses	3,842,557
Net income before interest expense, depreciation, and income and franchise taxes	320,366
Depreciation expense	238,770
Income and franchise taxes	2,500
Net income	79,096
Retained earnings at beginning of year	559,532
Retained earnings at end of year	\$ 638,628

City Wide Health Facility, Inc. Balance Sheet

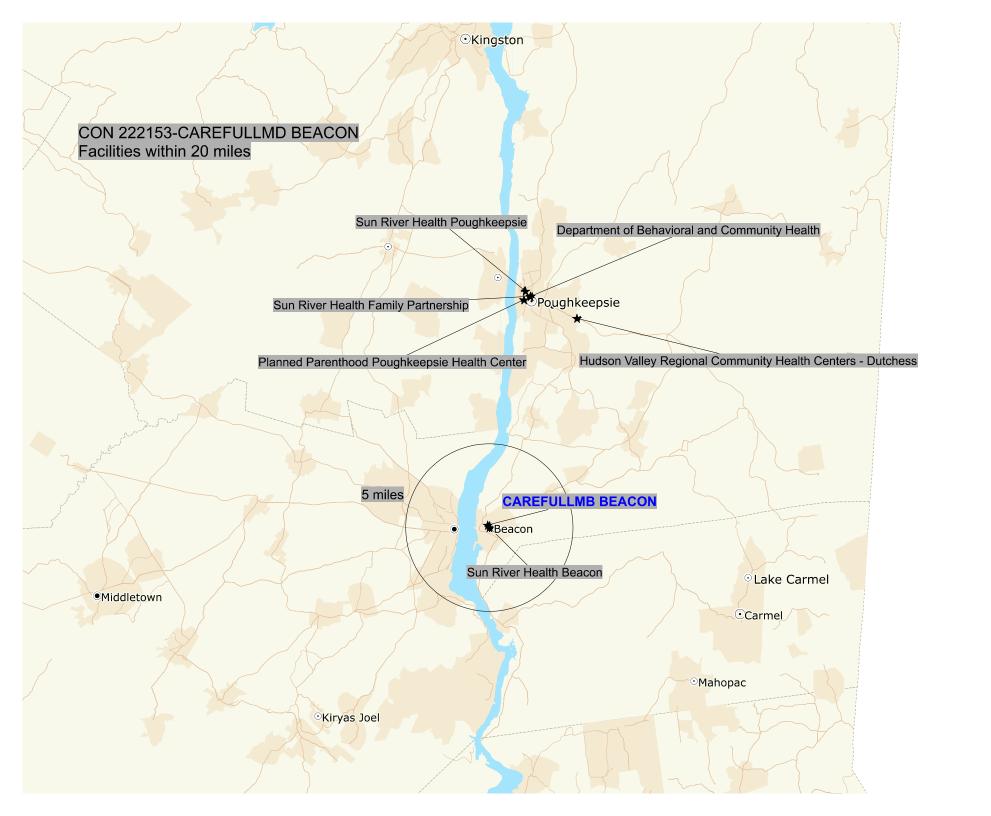
As of July 25, 2022

ASSETS		Jul 25, 22
BofA Mediclar For Management 171,537.27 For Management BofA Radiology 2,280.34 Total Checking/Savings Accounts Receivable -1,224.00 Total Accounts Receivable Total Accounts Receivable -1,224.00 Total Accounts Receivable Other Current Assets 1,224.00 Total Other Current Assets Accounts Receivable -0.05 Total Other Current Assets Total Current Assets 173,817.56 Total Current Assets Fixed Assets 601,220.00 Medical Equipment Medical Equipment Accum Depr. -1,501,100.78 Medical Equipment Medical Equipment - Accum Depr. -1,48,410.05 Medical Equipment Poly Poly Poly Poly Poly Poly Poly Poly	Current Assets	
Accounts Receivable -1,224.00 Total Accounts Receivable -1,224.00 Other Current Assets	BofA Medical	
"Accounts Receivable -1,224.00 Other Current Assets 1,224.00 Accounts Receivable 1,224.00 Other Receivable -0.05 Total Other Current Assets 1,223.95 Total Current Assets 173,817.56 Fixed Assets 601,220.00 Medical Equipment 1,463,131.46 Medical Equipment - Accum Depr. -1,501,100.78 Office Equipment - Accum Depr. -1,810,00.05 Office Equipment - Accum Depr. -1,810,00.05 Office Equipment - Accum Depr. -1,810,00.05 Start Up AA -25,173.00 Total Fixed Assets 563,900.68 TOTAL ASSETS 737,718.24 LIABILITIES & EQUITY Liabilities Current Liabilities -22,228.66 Total Credit Cards -22,228.66 Other Current Liabilities 13,615.51 Total Credit Cards 1,261.55 SBA Loan 149,900.00 Total Other Current Liabilities 141,286.85 Total Current Liabilities 141,286.85 Total Liabilities 1,500.00 </th <th>Total Checking/Savings</th> <th>173,817.61</th>	Total Checking/Savings	173,817.61
Other Current Assets		-1,224.00
Accounts Receivable Other Receivable Other Receivable -0.05 Total Other Current Assets 1,223.95 Total Current Assets 1,3817.56 Fixed Assets leasehold improvements Medical Equipment Medical Equipment 1,463,131.46 Medical Equipment - Accum Depr1,501,100.78 Office Equipment - Accum Depr1,501,100.78 Start Up AA -25,173.00 Total Fixed Assets 563,900.68 TOTAL ASSETS 737,718.24 LIABILITIES & EQUITY Liabilities Current Liabilities Current Liabilities Current Liabilities -1,20,228.66 Other Current Liabilities 14,900.00 Total Credit Cards 14,900.00 Total Other Current Liabilities 141,286.85 Total Liabilities 141,286.85 Total Liabilities 141,286.85 Total Liabilities 141,286.85 Equity Capital Stock 5,000.00 Paid-in Capital 1,200,333.33 Retained Earnings 8,73,238.01 Net Income 264,336.07 Total Equity 596,431.39	Total Accounts Receivable	-1,224.00
Total Current Assets 173,817.56 Fixed Assets 601,220.00 Medical Equipment 1,463,131.46 Medical Equipment - Accum Depr. -1,501,100.78 Office Equipment - May Geology 149,060.00 Office Equipment - Accum Depr. -148,410.05 Start Up 25,173.00 Start Up AA -25,173.00 Total Fixed Assets 563,900.68 TOTAL ASSETS 737,718.24 LIABILITIES & EQUITY Liabilities Current Liabilities -22,228.66 Total Credit Cards -22,228.66 Other Current Liabilities 13,615.51 Deferred Payroll Tax 13,615.51 SBA Loan 149,900.00 Total Other Current Liabilities 163,515.51 Total Current Liabilities 163,515.51 Total Liabilities 141,286.85 Equity Capital Stock 5,000.00 Paid-in Capital 1,200,333.33 Retained Earnings -873,238.01 Net Income 264,336.07 Total Equity 596,431.39	Accounts Receivable	· · · · · · · · · · · · · · · · · · ·
Fixed Assets leasehold improvements 601,220.00 Medical Equipment 1,463,131.46 Medical Equipment 149,060.05 Office Equipment 149,060.05 Office Equipment 149,060.05 Office Equipment 149,060.05 Office Equipment 25,173.00 Start Up 25,173.00 Start Up AA -25,173.00 Total Fixed Assets 563,900.68 TOTAL ASSETS 737,718.24 LIABILITIES & EQUITY Liabilities Current Liabilities Credit Cards -22,228.66 Other Current Liabilities Other Current Liabilities 13,615.51 SBA Loan 149,900.00 Total Other Current Liabilities 163,515.51 Total Current Liabilities 141,286.85 Total Liabilities 141,286.85 Equity Capital Stock 5,000.00 Paid-in Capital 1,200,333.33 Retained Earnings 6,73,238.01 Net Income 264,336.07 Total Equity 596,431.39 Total Equity 596,431	Total Other Current Assets	1,223.95
leasehold improvements 601,220.00 Medical Equipment 1,463,131.46 Medical Equipment -1,501,100.78 Offfice Equipment 149,060.05 Office Equipment - Accum Depr. -148.410.05 Start Up 25,173.00 Start Up AA -25,173.00 Total Fixed Assets 563,900.68 TOTAL ASSETS 737,718.24 LIABILITIES & EQUITY Liabilities Current Liabilities -22,228.66 Total Credit Cards -22,228.66 Other Current Liabilities 13,615.51 Deferred Payroll Tax 13,615.51 SBA Loan 149,900.00 Total Other Current Liabilities 163,515.51 Total Current Liabilities 141,286.85 Total Liabilities 141,286.85 Equity 5,000.00 Paid-in Capital 1,200,333.33 Retained Earnings -873,238.01 Net Income 264,336.07 Total Equity 596,431.39	Total Current Assets	173,817.56
TOTAL ASSETS 737,718.24 LIABILITIES & EQUITY Liabilities Current Liabilities Credit Cards -22,228.66 Total Credit Cards -22,228.66 Other Current Liabilities 13,615.51 SBA Loan 149,900.00 Total Other Current Liabilities 163,515.51 Total Current Liabilities 141,286.85 Total Liabilities 141,286.85 Equity Capital Stock 5,000.00 Paid-in Capital 1,200,333.33 Retained Earnings -873,238.01 Net Income 264,336.07 Total Equity 596,431.39	leasehold improvements Medical Equipment Medical Equipment - Accum Depr. Office Equipment Office Equipment - Accum Depr. Start Up	1,463,131.46 -1,501,100.78 149,060.05 -148,410.05 25,173.00
LIABILITIES & EQUITY Liabilities Current Liabilities Credit Cards company card -22,228.66 Total Credit Cards -22,228.66 Other Current Liabilities 13,615.51 Deferred Payroll Tax 13,615.51 SBA Loan 149,900.00 Total Other Current Liabilities 163,515.51 Total Current Liabilities 141,286.85 Total Liabilities 141,286.85 Equity Capital Stock 5,000.00 Paid-in Capital 1,200,333.33 Retained Earnings -873,238.01 Net Income 264,336.07 Total Equity 596,431.39	Total Fixed Assets	563,900.68
Liabilities Current Liabilities Credit Cards -22,228.66 Total Credit Cards -22,228.66 Other Current Liabilities 13,615.51 Deferred Payroll Tax 149,900.00 Total Other Current Liabilities 163,515.51 Total Current Liabilities 141,286.85 Total Liabilities 141,286.85 Equity Capital Stock 5,000.00 Paid-in Capital 1,200,333.33 Retained Earnings -873,238.01 Net Income 264,336.07 Total Equity 596,431.39	TOTAL ASSETS	737,718.24
Other Current Liabilities Deferred Payroll Tax 13,615.51 SBA Loan 149,900.00 Total Other Current Liabilities 163,515.51 Total Current Liabilities 141,286.85 Total Liabilities 141,286.85 Equity Capital Stock 5,000.00 Paid-in Capital 1,200,333.33 Retained Earnings -873,238.01 Net Income 264,336.07 Total Equity	Liabilities Current Liabilities Credit Cards	-22,228.66
Deferred Payroll Tax 13,615.51 SBA Loan 149,900.00 Total Other Current Liabilities 163,515.51 Total Current Liabilities 141,286.85 Total Liabilities 141,286.85 Equity Capital Stock 5,000.00 Paid-in Capital 1,200,333.33 Retained Earnings -873,238.01 Net Income 264,336.07 Total Equity 596,431.39	Total Credit Cards	-22,228.66
Total Current Liabilities 141,286.85 Total Liabilities 141,286.85 Equity Capital Stock 5,000.00 Paid-in Capital 1,200,333.33 Retained Earnings -873,238.01 Net Income 264,336.07 Total Equity 596,431.39	Deferred Payroll Tax	· · · · · · · · · · · · · · · · · · ·
Total Liabilities 141,286.85 Equity 5,000.00 Paid-in Capital 1,200,333.33 Retained Earnings -873,238.01 Net Income 264,336.07 Total Equity 596,431.39	Total Other Current Liabilities	163,515.51
Equity 5,000.00 Capital Stock 5,000.00 Paid-in Capital 1,200,333.33 Retained Earnings -873,238.01 Net Income 264,336.07 Total Equity 596,431.39	Total Current Liabilities	141,286.85
Capital Stock 5,000.00 Paid-in Capital 1,200,333.33 Retained Earnings -873,238.01 Net Income 264,336.07 Total Equity 596,431.39	Total Liabilities	141,286.85
	Capital Stock Paid-in Capital Retained Earnings	1,200,333.33 -873,238.01
TOTAL LIABILITIES & EQUITY 737,718.24	Total Equity	596,431.39
	TOTAL LIABILITIES & EQUITY	737,718.24

City Wide Health Facility, Inc. Profit & Loss

January 1, 2022 through July 25, 2022

	Jan 1 22 - Jul 25 22
Ordinary Income/Expense	
Income Fee Income	1,239,055.88
Total Income	1,239,055.88
Gross Profit	1,239,055.88
Expense Administrative (A) Administrative Payroll Bank Service Charges Contract Labor - Computer Maint Equipment Rental marketing Postage and Delivery Printing and Reproduction Professional Fees	25,528.50 1,245.56 10,046.00 1,303.57 102,551.76 360.60 239.53
Accounting	9,500.00
Billing Service	42,220.54
Consulting Legal Fees	81,000.00 10,340.81
Total Professional Fees	143,061.35
Telephone	1,483.94
Total Administrative (A)	285,820.81
Employee Health & Welfare (M) Health Insurance	13,737.39
Total Employee Health & Welfare (M)	13,737.39
Facility (B) Automobile Expense Gas and Electric Housekeeping Maintenance Security	1,221.57 31,255.89 15,851.56 45,849.05 803.90
Total Facility (B)	94,981.97
Facility Capital Costs (N) Liability Insurance Rent	419.89 87,023.34
Total Facility Capital Costs (N)	87,443.23
Medical (D) Medical Payroll Medical Supplies	250,537.70 8,920.67
Total Medical (D)	259,458.37
Other (L) Malpractice Insurance	13,033.16
Total Other (L)	13,033.16
Patient Transportation (C) payroll Payroll - Withholdings Taxes	8,075.00 40,980.42 170,189.46 1,000.00
Total Expense	974,719.81
Net Ordinary Income	264,336.07
Net Income	264,336.07



Pro Forma Balance Sheet

A٩	SS	Е٦	ΓS:

Cash	\$302,466
Moveable Equipment	293,290
Leasehold Improvements	<u>1,876,526</u>
TOTAL ASSETS	\$2,472,282

LIABILITIES:

Bank Loan	<u>\$1,952,834</u>
TOTAL LIABILITIES	\$1,952,834

NET ASSETS \$519,448

CON 231113 BFA Attachment B

	Partnership	Percentage
Partner Name	Interest	Ownership
Before Ownership Change		
Pratibha Bansal, M.D.	16.67%	16.67%
William Capicotto, M.D.	16.67%	16.67%
Cameron Huckell, M.D.	16.67%	16.67%
Frank Mascaro, M.D.	16.67%	16.67%
Joseph Serghany, M.D	16.66%	16.66%
Romanth Waghmarae, M.D.	16.66%	16.66%
	100.00%	100.00%
After Ownership Change		
Nitin Bansal, M.D.	16.67%	16.67%
William Capicotto, M.D.	16.67%	16.67%
Cameron Huckell, M.D.	16.67%	16.67%
Frank Mascaro, M.D.	16.67%	16.67%
Joseph Serghany, M.D	16.66%	16.66%
Romanth Waghmarae, M.D.	16.66%	16.66%
	100.00%	100.00%

CON 231113 BFA Attachment C

Balance Sheets December 31, 2022 and 2021

	_	2022	-	2021
Assets				
Current Assets				
Cash	\$	656,861	\$	599,547
Accounts receivable, net		2,213,146		2,782,437
Other current assets	_	2,000	-	100,000
Total current assets		2,872,007		3,481,984
Equipment and Leasehold Improvements, net		3,990,816		3,523,736
Right-of-Use Assets - Operating Leases		2,395,767		0
Other Assets	_	15,192	_	20,104
Total assets	\$_	9,273,782	\$	7,025,824
Liabilities and Member	ers' I	Equity		
Current Liabilities				
Accounts payable	\$	769,809	\$	2,199,042
Accrued expenses		81,780		88,533
Line of credit		227,412		0
Current portion of long-term debt		672,359		453,557
Current portion of operating lease liabilities		395,521		0
Current portion of finance lease liabilities	_	101,455	-	82,045
Total current liabilities		2,248,336		2,823,177
Long-Term Liabilities				
Operating lease liabilities, less current portion		2,023,722		0
Finance lease liabilities, less current portion		184,882		260,962
Long-term debt, less current portion	_	3,255,662	-	2,986,850
Total liabilities	_	7,712,602	-	6,070,989
Members' Equity	_	1,561,180	_	954,835
Total liabilities and members' equity	\$_	9,273,782	\$	7,025,824

Statements of Income and Members' Equity for the years ended December 31, 2022 and 2021

		2022		2021
Revenue				
Patient fees, including recovery of previously				
estimated uncollectible patient fees amounting to				
\$844,477 and \$1,360,883, respectively.	\$	7,998,919	\$	8,432,872
,	"	, ,		, ,
Operating Expenses				
Medical supplies and expenses		3,589,875		2,993,252
Wages		2,343,042		2,125,883
Rent		715,177		668,930
Depreciation		509,078		504,265
Professional fees		377,354		224,774
Employee benefits		321,489		275,157
Payroll taxes		288,613		228,293
Janitorial and linen services		204,444		178,019
Office supplies and expenses		193,385		193,572
Utilities		156,888		144,146
Repairs, maintenance and				
equipment service contracts		126,553		106,696
Insurance		98,859		75,011
Medical records		73,194		77,886
Payroll service fees		43,039		25,362
Licenses and fees		21,918		14,197
Travel and entertainment		4,785		9,141
Dues and subscriptions		0		3,480
Other miscellaneous expenses		22,634		9,878
•		· · · · · · · · · · · · · · · · · · ·	_	
Total operating expenses		9,090,327		7,857,942
Operating income (loss)		(1,091,408)		574,930
Other Income (Expense)				
Rental income		15,450		15,000
Paycheck Protection Program loan forgiveness		0		199,700
Provider Relief Fund		1,455,593		0
Interest expense, net		(183,290)		(175,228)
Total other income		1,287,753		39,472
Net income		196,345		614,402
Members' Equity (Deficit), beginning of year		954,835		(2,601,383)
Contributions from Members		410,000		2,941,816
		<u> </u>	_	
Members' Equity, end of year	\$	1,561,180	\$ <u></u>	954,835

Balance Sheet

As of June 30, 2023

	TOTAL
ASSETS	
Current Assets	
Bank Accounts	
1000 M&T Bank	315,795.61
1005 M&T Savings	396.62
1100 Evans Bank Checking Account	415,298.97
Total Bank Accounts	\$731,491.20
Accounts Receivable	
1200 Accounts Receivable	3,712,791.65
1250 Allowance for Contractual Adjustments	-1,481,735.23
Total Accounts Receivable	\$2,231,056.42
Other Current Assets	
1650 PrePaid Expenses	0.00
Total Other Current Assets	\$0.00
Total Current Assets	\$2,962,547.62
Fixed Assets	
1500 3112 Construction	0.00
1501 3112 Architect's Fee	0.00
1502 3112 Construction Contractor	0.00
Total 1500 3112 Construction	0.00
1510 Furniture and Equipment	160,686.16
1520 Medical Equipment	3,099,653.42
1530 Leasehold Improvements	2,973,435.98
1535 Construct In Progress-3112 Sher	0.00
1540 IT Equipment 3112 Construction	0.00
1590 Accumulated Depreciation	-1,929,883.63
Total Fixed Assets	\$4,303,891.93
Other Assets	
1600 Security Deposits Asset	15,191.88
1610 Payroll Security Deposit	0.00
Total Other Assets	\$15,191.88
TOTAL ASSETS	\$7,281,631.43

WNY Medical Management, LLC CON 231113 BFA Attachment D-Cont.

Balance Sheet

As of June 30, 2023

	TOTAL
LIABILITIES AND EQUITY	
Liabilities	
Current Liabilities	
Accounts Payable	
2000 Accounts Payable	1,382,016.63
Total Accounts Payable	\$1,382,016.63
Credit Cards	
2120 Cardmember-Elan Credit Card	869.30
2122 VISA	0.00
Total Credit Cards	\$869.30
Other Current Liabilities	
1265 Payroll Advances	-2,000.00
1266 Client/Employee Medical Insurance	32,306.58
1267 Client/Employee IRA Contributions	44,747.86
2025 WNY Medical Management EVANSLOC #8933	191,585.02
2050 Payroll Liabilities	81,580.00
2055 Pre Paid Employee Loan	200.00
Total 2050 Payroll Liabilities	81,780.00
2060 Accrued Interest	0.00
2150 Bank Overdraft	0.00
2190 Current Portion LTD	672,359.00
2399 Current Portion LTD - Contra	-672,359.00
2610 Zimmer Lease	-1,092.46
2611 Dext Capital Lease	19,002.59
2796 Current Portion Member Loans- Contra	0.00
2797 Current Portion Member Loans	0.00
2798 Current Portion Capital Leases - Contra	-101,455.00
2799 Current Portion Capital Leases	101,455.00
2801 Deferred Financing Costs	-27,799.08
2803 Accum Amortization - DFC	7,279.00
2804 Right of Use Asset - Operating Lease	-2,395,767.00
2805 Current Portion Lease Liability - Operating Lease	395,521.00
2806 Non-current Lease Liability - Operating Lease	2,023,722.00
Total Other Current Liabilities	\$369,285.51
Total Current Liabilities	\$1,752,171.44

CON 231113 BFA Attachment D-Cont.

Balance Sheet

As of June 30, 2023

	TOTAL
Long-Term Liabilities	
2110 Evans LOAN # 8958	0.00
2115 PPP Loan	0.00
2123 M&T Loan	0.00
2125 Stryker Mako Loan	918,124.00
2300 Term Loan	0.00
2400 Member Loan	0.00
2401 Serghany Loan Payable	0.00
2402 Mascaro Loan Payable	0.00
2403 Huckell Loan Payable	0.00
2404 Capicotto Loan Payable	0.00
2405 Waghmarae Loan Payable	0.00
2410 Bansal Loan #1	0.00
2412 Bansal Loan #3	0.00
Total 2400 Member Loan	0.00
2510 Capicotto Loan	0.00
2520 Huckell Loan	0.00
2530 Mascaro Loan	0.00
2540 Serghany Loan	0.00
2550 Waghmarae Loan	0.00
2600 CIT Lease	26,181.86
2605 US Bank Lease	15,482.54
2615 Surgical One Lease	0.00
2620 Mizuho Orthopedic Systems	0.00
2625 Mizuho Lease #2	0.00
2650 Highland Capital A	86,268.41
2651 Highland Capital B	21,177.61
2700 Marlin Capital Solution A #0150	71,841.10
2710 Marlin Capital Solution B #0183	51,609.33
2800 ECIDA Loan	966,325.88
2810 ECIDA Loan #2	195,619.79
2900 Evans Bank LTD #8917	1,513,176.31
2950 ConMed Linavatec Loan	0.00
Total Long-Term Liabilities	\$3,865,806.83
otal Liabilities	\$5,617,978.27

CON 231113 BFA Attachment D-Cont.

Balance Sheet As of June 30, 2023

	TOTAL
Equity	
3000 Member Contributions	0.00
3010 Member Contributions - Bansal	900,000.00
3011 Member Contributions - Capicott	850,171.00
3012 Member Contributions - Huckell	899,671.00
3013 Member Contributions - Mascaro	840,001.00
3014 Member Contributions - Serghany	840,001.00
3015 Member Contributions - Waghamar	900,000.00
Total 3000 Member Contributions	5,229,844.00
30000 Opening Balance Equity	0.00
3016 Distributions	0.00
3020 Retained Earnings	-3,689,250.43
Net Income	123,059.59
Total Equity	\$1,663,653.16
TOTAL LIABILITIES AND EQUITY	\$7,281,631.43

Profit and Loss

January - June, 2023

	TOTAL
Income	
4002 Patient Revenue	5,186,257.78
4011 Anesthesia Income	50,830.42
4370 Fee for Service Income	
4380 Sales	22,910.00
Total 4370 Fee for Service Income	22,910.00
Total Income	\$5,259,998.20
GROSS PROFIT	\$5,259,998.20
Expenses	
6000 Advertising and Promotion	293.63
6005 Payor/Patient Refunds	-155.41
6006 Reimbursement Expense	2,690.12
6010 Office Equipment	746.57
6026 Late Charge Fees	2,445.24
6042 Medical Records and Supplies	17.25
6070 Employee Benefits- 401K	65,464.39
6077 Employee Health Insurance	143,047.56
Total 6070 Employee Benefits- 401K	208,511.95
6080 Insurance Expense	8,065.24
6081 Malpractice Insurance	1,581.00
6082 Property Insurance	10,263.34
Total 6080 Insurance Expense	19,909.58
6083 Interest Expense	88.29
6021 Finance Charges	214.02
6022 Sales Tax	2,491.97
Total 6021 Finance Charges	2,705.99
6085 Marlin Interest Expense	6,087.06
6086 Highland Capital Interest Exp.	991.71
6087 CIT Interest Expense	889.03
6088 Evans Interest	11,770.76
6094 ECIDA Interest	32,066.34
6097 US Bank Interest	167.58
Total 6083 Interest Expense	54,766.76
6090 Janitorial and Linen Services	92,213.14
6091 Cleaning and Waste Mgt	13,483.27
Total 6090 Janitorial and Linen Services	105,696.41
6095 Licenses and Fees	10,394.91
6110 Meals and Entertainment	6,849.32

Profit and Loss

January - June, 2023

	TOTAL
6112 Medical Supplies	486,202.18
6113 Medical Anesthesia Services	340,958.22
6114 Implants	1,551,755.94
6115 Medical Professional Services	16,922.00
Total 6112 Medical Supplies	2,395,838.34
6117 Moving and Store Exp	1,125.00
6122 Office Supplies and Expenses	27,382.87
6020 Bank Service Charges	5,000.02
6025 Computer and Internet Expenses	20,415.47
Total 6122 Office Supplies and Expenses	52,798.36
6135 Payroll Taxes	123,110.04
6137 Federal Unemployment Tax	2,639.33
6138 NYS Employment Tax	30,841.51
Total 6135 Payroll Taxes	156,590.88
6155 Professional Fees	218,790.21
6156 Payroll Expenses	39,135.94
6165 Rent Expense - 700 Michigan	101,402.28
6166 Rent Expense-3112 Sheridan Dr	242,861.01
6170 Repairs and Maintenance	127,407.48
6190 Travel Expense	95.49
6195 Utilities-700 Michigan	4,254.07
6196 Utilities-3112 Sheridan Dr	92,826.99
6200 Wages	1,204,088.43
6250 Dues and Subscriptions	9,586.97
6252 EMR	35,933.83
Total 6250 Dues and Subscriptions	45,520.80
6770 Small Medical Equipment	40,032.82
6810 Telephone Expense	4,142.26
6985 Other Miscellaneous	23,159.71
Uncategorized Expense	0.00
Total Expenses	\$5,162,236.40
NET OPERATING INCOME	\$97,761.80
Other Income	
7200 Interest Income	0.04
9000 Other Income	25,297.75
Total Other Income	\$25,297.79
NET OTHER INCOME	\$25,297.79
NET INCOME	\$123,059.59



Bronx Community Health Network, Inc.

Statements of Financial Position December 31, 2021

<u>Assets</u>

	 2021
Current assets Cash Grants receivable - DHHS Other grants receivable Prepaid expenses and other current assets	\$ 1,363,006 2,254,574 144,755 47,996
	3,810,331
Noncurrent assets Security deposits Property and equipment, net	106,015 74,753
	 180,768
Total assets	\$ 3,991,099
<u>Liabilities and Net Assets</u>	
Current liabilities Accounts payable and accrued expenses	\$ 2,332,664
Noncurrent assets Deferred rent	86,937
Total liabilities	2,419,601
Commitments and contingencies	
Net assets without donor restrictions	1,571,498
Total liabilities and net assets	\$ 3,991,099

BFA Attachment A (cont'd)

Bronx Community Health Network, Inc. CON 231208

Statements of Activities and Changes in Net Assets Years Ended December 31, 2021

	2021	
Revenue without donor restrictions DHHS grants Other grants Donated space Other	\$	13,554,003 522,338 106,828 13,818
Total revenue without donor restrictions		14,196,987
Expenses Program services General and administrative		10,723,426 2,953,482
Total expenses		13,676,908
Change in net assets		520,079
Net assets, beginning		1,051,419
Net assets, end	\$	1,571,498

BRONX COMMUNITY HEALTH NETWORK, INC.

Balance Sheet As of Date: 12/31/2022 Rounding: Dollars

Current Year

	Current Year
Assets	
Current Assets	
Petty Cash	750
Operating Account	3,521,869
Special Account/ Fund Raising	116,424
Security Deposit	2,960
Prepaid Rent - Security Deposit	55,000
Prepaid Insurance	21,310
Prepaid Expenses	24,050
Prepaid Expense - Escrow Account	50,000
Misc Accounts Receivable	570
MMC Sec 330 Grants & Cont Receivable	41,235
Acacia/Promesa Sec330 Grants & Cont Rec	0
MMC Dental Grant Receivable	11,735
MSHP - Grant & Cont Receivable	27,769
Admin. Grant Receivable	175,125
RWhite Grant Receivable	74,870
Med. Capacity Grant Receivable	19,743
Behavioral Health Grant Rcvble	15,848
ECT Grant Rec (H8E)	0
PCHP Grant Receivable	32,449
ARPA Grant Rec (H8F)	641,381
ARPA Capital Grant Rec.	0
MMC NAP - SBHC Mott Haven Grnt	0
MMC NAP - SBHC Taft Grnt Rcvbl	8,540
MMC NAP - CHFP Grant Recvble.	12,274
MMC NAP - WBFP Grant Recvble.	31,420
MSHP NAP - Stevenson Grant Recvb.	19,682
MMC Via Verde Grant Recvble	51,911
IDS Grant Receivable	16,135
NAP - Clinton Receivable	24,691
Outreach & Enroll. Grant Recvb	12,083
Behavioral Health Integration	7,276
2014 Expand. Services Grnt Rec	23,998
Healthy Start Initiative Grant	112,776
2015 Expand Ser Grant Recvb	18,847
Substance Abuse Grant Recvb.	37,981
PHS Buprenorphine Treat	60,617

SUD-MH Grants Receivable	8,684
IBHS Grants Receivable	13,355
Hypertension Control	6,975
Misc. Grants Receivables	0
Current Assets	5,300,332
Fixed Assets	
Motor Vehicle - BCHN Van	148,546
Fixed Assets	148,546
Assets	5,448,878
Liabilities & Net Assets	
Liabilities	
Current Liabilities	
Accounts Payable	84,277
Accounts Payable #2	0
Monthly Liab - 2015 Exp. Serv.	18,847
Mnthly Accrd Liab Sub Abuse	37,483
Accrued Expenses ARRA/IDS Accrued Liability	1,863,340
Monthly Accrd, Liab. NAP 2012	40,826 39,660
Monthly Accrued Liabiltiy O&E	11,883
Mthly Accruded Elability Ode	7,276
Mthly Liab. 2014 Expnd Ser	24,086
Monthly Accrued Liability Stev/VV	57,726
Monthly Accrd Liability PHS Bupr	83,440
Monthly Accrd Liab - SUD MH	9,183
Monthly Accrd Liab Healthy Start	45,404
Monthly Accrued Liability IBHS	13,355
Monthly Accr Liability ECT (H8E)	0
Monthly Accrd Liability PCHP	17,170
Monthly Accrd Liab HYPER CON	6,509
Monthly Accrd Liab. ARPA (H8F)	639,890
Accumulated Depreciation - Mobile Van	96,075
Deferred Rent Liability	155,249
Current Liabilities	3,251,678
Liabilities	3,251,678
Net Assets	
Retained Earnings	2,197,200
Net Assets	2,197,200
Liabilities & Net Assets	5,448,878

BRONX COMMUNITY HEALTH NETWORK, INC.

Statement of Revenue and Expense Current Period: 1/1/2022 - 12/31/2022 Year-to-Date: 1/1/2022 - 12/31/2022

	Current Year Current Period
Revenue	
DHHS Grants (SEC 330, Ryan White, ECT & ARPA)	13,656,837
Other Grants (Healthy Start Initiative & PHS)	255,571
Other (Affinity Legacy \$1M, NY Comm. Trust \$125K & Interest)	1,140,184
Revenue	15,052,591
Expenses	
Program (Rent, Utilities & Property Taxes, 3763 WPR - \$309,080)	13,364,011
General & Administrative	1,062,877
Expenses	14,426,888
Excess or (Deficiency) of	
Revenue Over Expenses	625,703

BRONX COMM	UNITY HEALTH NETWORK, II	NC.	
Balance Sheet			
	As of Date: 3/31/2023		
Rounding: Dollars			
	Current Year		
Assets	.,		
Current Assets			
Petty Cash	750		
Operating Account	1,720,085		
Special Account/ Fund Raising	116,861		
Security Deposit	2,960		
Prepaid Rent - Security Deposit	55,000		
Prepaid Insurance	10,814		
Prepaid Expenses	14,050		
Prepaid Expense - Escrow Account (3763 WPR) Misc Accounts Receivable	50,000		
MMC Sec 330 Grants & Cont Receivable	570 48,421		
MMC Dental Grant Receivable	35,817		
MSHP - Grant & Cont Receivable	55,539		
Admin. Grant Receivable	412,149		
RWhite Grant Receivable	63,617		
Med. Capacity Grant Receivable	39,337		
Behavioral Health Grant Rcvble	27,569		
PCHP Grant Receivable	112,845		
ARPA Grant Rec (H8F)	576,717		
ARPA Capital Grant Rec.	0		
MMC NAP - SBHC Mott Haven Grnt	3,332		
MMC NAP - SBHC Taft Grnt Rcvbl	17,081		
MMC NAP - CHFP Grant Recvble.	24,546		
MMC NAP - WBFP Grant Recvble.	43,268		
MSHP NAP - Stevenson Grant Recvb.	35,483		
MMC Via Verde Grant Recvble	74,667		
IDS Grant Receivable	25,770		
NAP - Clinton Receivable Outreach & Enroll. Grant Recvb	39,908		
Behavioral Health Integration	18,615 10,916		
2014 Expand. Services Grnt Rec	44,679		
Healthy Start Initiative Grant	112,776		
2015 Expand Ser Grant Recvb	30,790		
Substance Abuse Grant Recvb.	51,685		
PHS Buprenorphine Treat	121,168		
SUD-MH Grants Receivable	17,313		
IBHS Grants Receivable	93,161		
Hypertension Control	14,637		
Misc. Grants Receivables	0		
Current Assets	4,122,895		
	, ,		
Fixed Assets	· · · · · ·		
Motor Vehicle - BCHN Van	37,616		
\$148,546 less Accum. Depr. \$110,930	27.010		
Fixed Assets	37,616		
Assets	4,160,511		
Liabilities & Net Assets	 		
Liabilities			
Current Liabilities			
Accounts Payable	162,444		
Monthly Liab - 2015 Exp. Serv.	30,790		
Mnthly Accrd Liab Sub Abuse	51,187		
Accrued Expenses	544,479		
ARRA/IDS Accrued Liability	65,678		
Monthly Accrd, Liab. NAP 2012	75,653		

18.275	
96,283	
81,808	
17,812	
45,404	
93,161	
87,307	
13,770	
568,619	
2,008,353	
164,123	
2,172,476	
l l	
1,988,035	
1,988,035	
4,160,511	
	81,808 17,812 45,404 93,161 87,307 13,770 568,619 2,008,353 164,123 2,172,476

BRONX COMMUNI	TY HEALTH NETWORK, INC.		
Statement of Revenue and Expense Current Period: 1/1/2023 - 3/31/2023			
			Year-to-Date: 1/1/2023 - 3/31/2023 Rounding: Dollars
Rounding. Do	iai s		
	Current Year		
	Current Period		
Revenue			
Miscellaneous Income	7,074		
MMC Grant Revenue	81,301		
Dental Grant Revenue HSHC Grant Revenue	47,553 104,190		
Admin Grant Revenue	652,723		
Ryan White Grant Revenue	63,619		
Med. Capacity Grant Revenue	63,632		
Behavior Health Grant ARRA - IDS Promesa Grant Revn	40,607 40,809		
ARRA - NAP-Clinton Grant Reven	74,209		
ECT Grant Rev (H8E)	0		
PCHP Grant Revenue	112,845		
ARPA Grant Revenue (H8F)	979,232		
ARPA Capital Grant Revenue MMC NAP - SBHC Mott Haven Grnt	0 14,898		
MMC NAP - SBHC Taft Grnt Rev.	36,062		
MMC NAP - CHFP Grnt Revenue	34,140		
MMC NAP - WBFP Grnt Rev.	55,647		
O&E Grant Revenue	30,698		
Behavioral Health Integration 2014 Expanded Serv. Grnt Rev	17,317 80,184		
2015 Exp. Service Grnt. Rev.	49,480		
Substance Abuse Grant Rev.	77,693		
Expanding Access to Buprenorphine Treatment PHS	46,754		
SUD-MH Grant Revenue IBHS Grant Revenue	30,062 112,274		
Hypertension Control Rev.	21,004		
Misc. Federal Grants	31,320		
NAP Stevenson Grant Rev.	61,255		
NAP Via Verde	71,288		
Revenue	3,037,870		
Expenses			
Salaries-Administration	5,716		
FICA (SS & Medicare)	437		
Health Insurance Unemployment Insurance	2,427 216		
Workers Compensation	572		
Disability Insurance/PFL	1,289		
Computer Service	750		
Computer Software Annual Fee	8,682		
Database Services Taxi,Bus,Train	1,224 2,698		
Travel - Breakfast Exp.	30		
Conference Reg. Fees	14,060		
Travel - Dinner Exp.	136		
Travel - Lodging Exp. Travel - Lunch Exp.	2,781		
Meeting Expense Internal	824		
Meeting Expense External	684		
Parking & Tolls	1,200		
Airfare Contractual Personnel - Mgmt.	1,780 21,481		
Contractual Personnel - Mgmt. Contractual Personnel - Strategic Planning	131,330		
General Liability Insurance	6,488		
Bank Service fees	1,217		
Payroll Fees	14,437		

Office Supplies Expense	7,594	
Postage and Shipping Expense	228	
Printing Services	0	
Misc. Rental Expense	457	
Other OTPS	1,702	
Membership Dues Network	476	
Deferred Rent Expense - 3763 WPR	4,437	
Occupancy Expense/Rent - 3763 WPR	89,100	
Consulting Fees	69,859	
Legal Fees	48,468	
Other Service Contracts - SEC 330	879,142	
Service Contr Exp. Clinton & IDS	115,018	
Service Contr Exp. NAP(Mott/Taft/CHFP/WBFP)	140,747	
Service Contr Exp O & E	30,194	
Service Contr Exp BHI	17,317	
Service Contr Exp 2014	80,184	
Service Contr Exp Stevenson/VV	132,543	
Service Contr Exp Sub Abuse	77,693	
Service Cont Exp 2015 Exp	49,480	
Service Contr Exp PHS Bupre.	35,993	
Service Contr Exp SUD-MH	26,995	
Service Contr Exp IBHS	112,274	
Service Contr Exp ECT (H8E)	0	
Service Contr Exp PCHP	102,586	
Service Contr Hypertension Contrl	19,684	
Service Contr Exp ARPA (H8F)	969,752	
Other Fundraising Expenses	0	
Repair & Maintenance - Building	2,795	
Shredding Services	663	
Utility Expense - 3763 WPR	6,000	
Property Taxes - 3763 WPR	15,666	
Telephone Expense	3,569	
Cable/Satellite TV Service	628	
Depreciation Expense - Mobile Van	7,427	
Expenses	3,269,300	
Excess or (Deficiency) of		
Revenue Over Expenses	(231,430)	
	(=31,100)	
Note: Deficit is due to a delay in funding to cover expens		
inote. Denote is due to a delay in funding to cover expens	es for the Zioth St Project.	

ORGANIZATIONAL CHART

BRONX COMMUNITY HEALTH NETWORK, INC. (existing not-for-profit corporation)

Article 28 Diagnostic & Treatment Center Operations

BFA Attachment E CON 231208

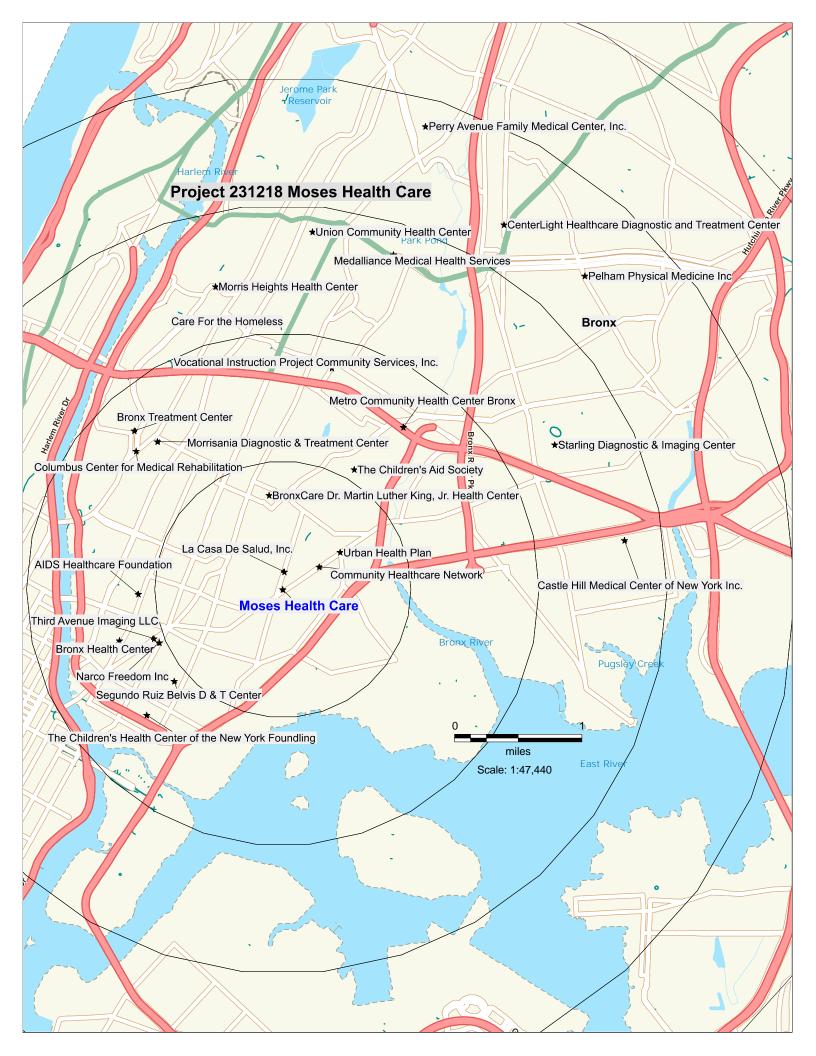
BRONX COMMUNITY HEALTH NETWORK, INC.

ESTABLISH AND CONSTRUCT A DIAGNOSTIC AND TREATMENT CENTER

PRO FORMA BALANCE SHEET AS OF DAY 1 OF OPERATIONS

ASSETS

Cash	\$3,522,619
Grants receivable	\$1,516,510
Prepaid expenses and other current assets	\$269,744
New Leasehold Improvements	\$7,628,597
Total Current Assets	\$12,937,470
Fixed Assets - Motor Vehicle - BCHN Van	\$383,540
TOTAL ASSETS	\$13,321,010
LIABILITIES	
Current Liabilities	\$3,251,676
TOTAL LIABILITIES	\$3,251,676
NET ASSETS	<u>\$10,069,334</u>
TOTAL LIABILITIES AND NET ASSETS	\$13,321,010



Pro Forma Balance Sheet

ASSE	тС٠
ASSE	IO.

Cash \$341,564

Moveable Equipment 231,451

Leasehold Improvements 1,621,949

TOTAL ASSETS \$2,194,964

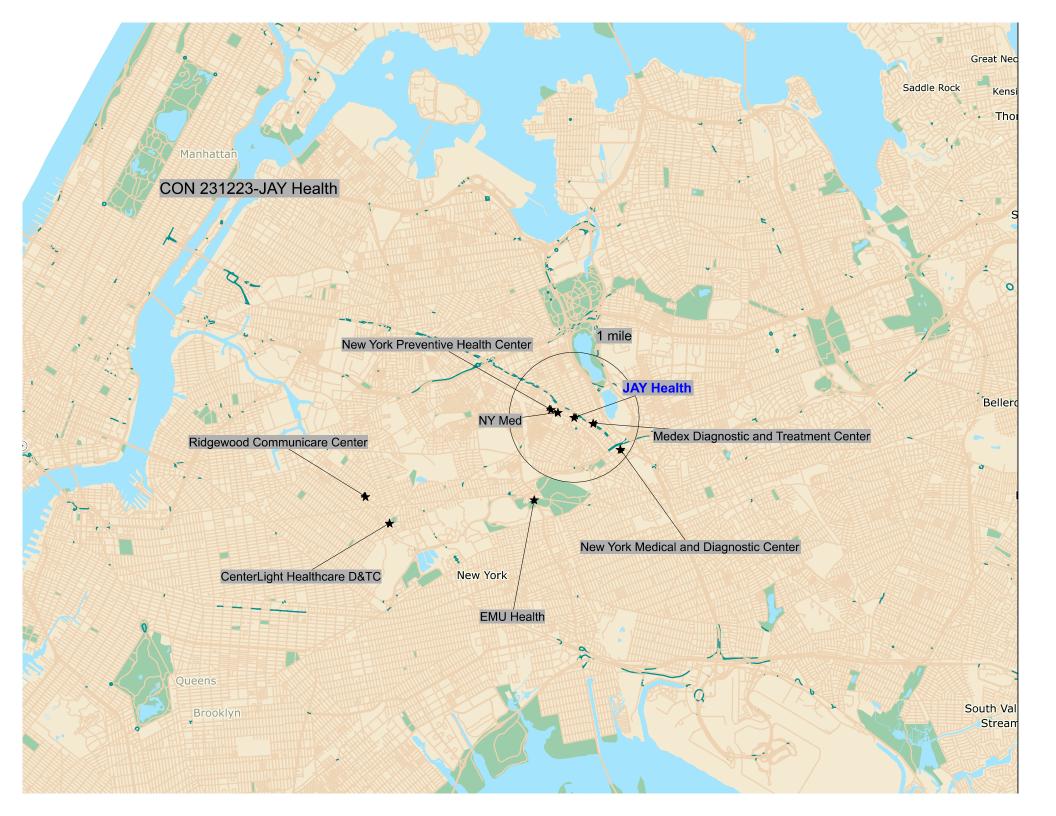
LIABILITIES:

 Bank Loan
 \$1,668,060

 Working Capital Loan
 170,782

 TOTAL LIABILITIES
 \$1,838,842

NET WORTH \$356,122



JAY HEALTH

ORGANIZATIONAL CHART

JAY Health, Inc.

- Moshe Mann Secretary; Board Member
- Jonah Weiss Chairman; Board Member
- Rabbi Simcha Feuerman, DHL, LCSW-R, Board Member
 - Moshe Schwartz Chief Executive Officer

BFA Attachment B CON 231223

JAY HEALTH

ESTABLISH AND CONSTRUCT AN ARTICLE 28 D&TC

PRO FORMA BALANCE SHEET

ASSETS

 Cash
 \$1,492,893

 Fixed Asset
 \$941,599

TOTAL ASSETS \$2,434,492

LIABILITIES AND MEMBER EQUITY

LIABILITIES

 Working Capital Loan
 \$746,446

 Capital Loan
 \$442,439

TOTAL LIABILITIES \$1,188,885

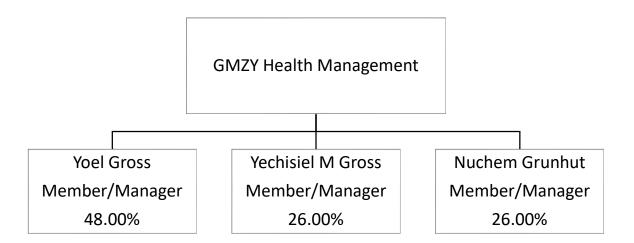
NET EQUITY \$1,245,607

TOTAL LIABILITIES AND

NET EQUITY \$2,434,492



Organizational Chart



GMZY Health Management, LLC Pro Forma Balance Sheet

ASSETS

Cash	\$ 278,300.24
Leasehold Improvements	\$ -
Momveable/Fixed Equipment	\$ -
Total Assets	\$ 278,300.24
LIABILITIES & MEMBERS EQUITY	
Long Term Debt	\$ -
Short Term Debt	\$ -
Total Liabilities	\$ -
Members Equity	\$ 278,300.24
Total Liabilities and Members Equity	\$ 278,300.24

DAVITA INC. CONSOLIDATED BALANCE SHEETS (dollars and shares in thousands, except per share data)

	December 31, 2022		De	ecember 31, 2021
ASSETS				
Cash and cash equivalents	\$	244,086	\$	461,900
Restricted cash and equivalents		94,903		93,060
Short-term investments		77,693		22,310
Accounts receivable		2,132,070		1,957,583
Inventories		109,122		107,428
Other receivables		413,976		427,321
Prepaid and other current assets		78,839		72,517
Income tax receivable		4,603		25,604
Total current assets		3,155,292		3,167,723
Property and equipment, net of accumulated depreciation		3,256,397		3,479,972
Operating lease right-of-use assets		2,666,242		2,824,787
Intangible assets, net of accumulated amortization		182,687		177,693
Equity method and other investments		231,108		238,881
Long-term investments		44,329		49,514
Other long-term assets		315,587		136,677
Goodwill		7,076,610		7,046,241
	\$	16,928,252	\$	17,121,488
LIABILITIES AND EQUITY	<u> </u>			
Accounts payable	\$	479,780	\$	402,049
Other liabilities	Ψ	802,469	Ψ	709,345
Accrued compensation and benefits		692,654		659,960
Current portion of operating lease liabilities		395,401		394,357
Current portion of long-term debt		231,404		179,030
Income tax payable		18,039		53,792
Total current liabilities		2,619,747		2,398,533
Long-term operating lease liabilities		2,503,068		2,672,713
Long-term debt		8,692,617		8,729,150
Other long-term liabilities		105,233		119,158
Deferred income taxes		782,787		830,954
Total liabilities		14,703,452		14,750,508
Commitments and contingencies		1 240 000		1 424 022
Noncontrolling interests subject to put provisions		1,348,908		1,434,832
Equity:				
Preferred stock (\$0.001 par value, 5,000 shares authorized; none issued)				
Common stock (\$0.001 par value, 450,000 shares authorized; 90,411 and 97,289 shares issued and outstanding at December 31, 2022, and 2021, respectively)		90		97
Additional paid-in capital		606,935		540,321
Retained earnings		174,487		354,337
Accumulated other comprehensive loss		(69,186)		(139,247)
Total DaVita Inc. shareholders' equity		712,326		755,508
Noncontrolling interests not subject to put provisions		163,566		180,640
Total equity		875,892		936,148
	\$	16,928,252	\$	17,121,488
	<u>*</u>	,	_	,*,

DAVITA INC. CONSOLIDATED STATEMENTS OF INCOME (dollars and shares in thousands, except per share data)

		Year ended December 31					
		2022		2021		2020	
Dialysis patient service revenues	\$	11,176,464	\$	11,213,515	\$	11,026,251	
Other revenues		433,430		405,282		524,353	
Total revenues		11,609,894		11,618,797		11,550,604	
Operating expenses:							
Patient care costs		8,209,553		7,972,414		7,988,613	
General and administrative		1,355,197		1,195,335		1,247,584	
Depreciation and amortization		732,602		680,615		630,435	
Equity investment income, net		(26,520)		(26,937)		(26,916)	
Loss on changes in ownership interest, net		<u> </u>		<u> </u>		16,252	
Total operating expenses		10,270,832		9,821,427		9,855,968	
Operating income		1,339,062		1,797,370		1,694,636	
Debt expense		(357,019)		(285,254)		(304,111)	
Debt prepayment, refinancing and redemption charges		_		_		(89,022)	
Other (loss) income, net		(15,765)		6,378		16,759	
Income from continuing operations before income taxes		966,278		1,518,494		1,318,262	
Income tax expense		198,087		306,732		313,932	
Net income from continuing operations		768,191		1,211,762		1,004,330	
Net income (loss) from discontinued operations, net of tax		13,452		_		(9,653)	
Net income		781,643		1,211,762		994,677	
Less: Net income attributable to noncontrolling interests		(221,243)		(233,312)		(221,035)	
Net income attributable to DaVita Inc.	\$	560,400	\$	978,450	\$	773,642	
Earnings per share attributable to DaVita Inc.:							
Basic net income from continuing operations	\$	5.88	\$	9.30	\$	6.54	
Basic net income	\$	6.03	\$	9.30	\$	6.46	
Diluted net income from continuing operations	\$	5.71	\$	8.90	\$	6.39	
Diluted net income	\$	5.85	\$	8.90	\$	6.31	
Weighted average shares for earnings per share:							
Basic shares		92,992		105,230		119,797	
			_		_		
Diluted shares	<u> </u>	95,834	_	109,948	-	122,623	
Amounts attributable to DaVita Inc.:							
Net income from continuing operations	\$	546,948	\$	978,450	\$	783,295	
Net income (loss) from discontinued operations		13,452				(9,653)	
Net income attributable to DaVita Inc.	\$	560,400	\$	978,450	\$	773,642	

CON # 211108 BFA Attachment B (Cont.)

DAVITA INC. CONSOLIDATED STATEMENTS OF COMPREHENSIVE INCOME (dollars in thousands)

	Year ended December 31,				
	2022		2021		2020
Net income	\$ 781,643	\$	1,211,762	\$	994,677
Other comprehensive income, net of tax:					
Unrealized gains (losses) on interest rate cap agreements:					
Unrealized gains (losses)	108,669		7,155		(16,346)
Reclassification of net realized (gains) losses into net income	(8,806)		4,133		5,313
Unrealized losses on foreign currency translation	(29,802)		(84,381)		(7,623)
Other comprehensive income (loss)	 70,061		(73,093)		(18,656)
Total comprehensive income	 851,704		1,138,669		976,021
Less: Comprehensive income attributable to noncontrolling interests	(221,243)		(233,312)		(221,035)
Comprehensive income attributable to DaVita Inc.	\$ 630,461	\$	905,357	\$	754,986

EMPRESS DIALYSIS, LLC d/b/a Brooklyn Community Dialysis

PRO FORMA BALANCE SHEET

ASSETS

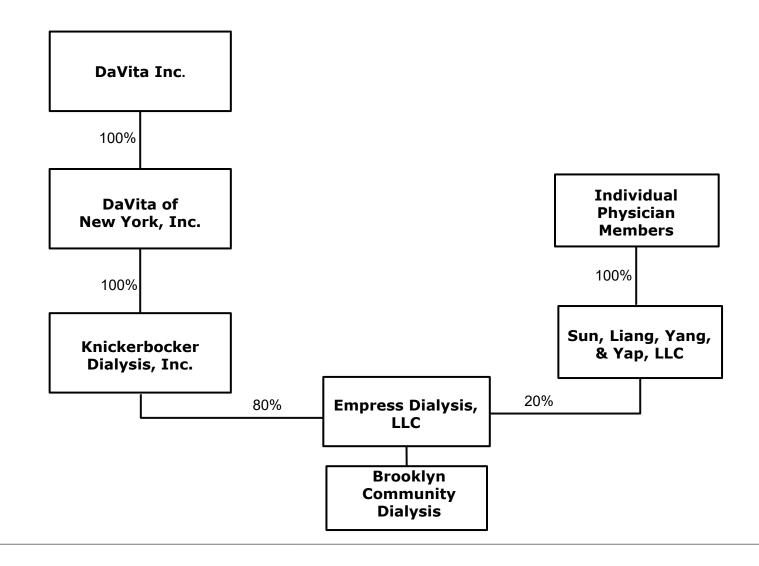
TOTAL ASSETS	\$5,813,000
Development Fee	\$151,860
Start-up Working Capital	\$1,776,205
Start-up Capital Expenditures	\$3,884,935

LIABILITIES AND MEMBERS' EQUITY

TOTAL LIABILITIES AND MEMBERS' EQUITY	\$5,813,000
Members' Equity	\$1,743,000
Liabilities	\$4,070,000







Pro Forma Balance Sheet

ASSETS:

Start up Capital Expenditures	\$1,179,573
Development Fee	70,627
Start up Working Capital	1,042,800
TOTAL ASSETS	\$2,293,000

LIABILITIES \$1,384,000

NET ASSETS \$909,000

DAVITA INC. CONSOLIDATED BALANCE SHEETS (dollars and shares in thousands, except per share data)

	D	ecember 31, 2022	D	ecember 31, 2021
ASSETS				
Cash and cash equivalents	\$	244,086	\$	461,900
Restricted cash and equivalents		94,903		93,060
Short-term investments		77,693		22,310
Accounts receivable		2,132,070		1,957,583
Inventories		109,122		107,428
Other receivables		413,976		427,321
Prepaid and other current assets		78,839		72,517
Income tax receivable		4,603		25,604
Total current assets		3,155,292		3,167,723
Property and equipment, net of accumulated depreciation		3,256,397		3,479,972
Operating lease right-of-use assets		2,666,242		2,824,787
Intangible assets, net of accumulated amortization		182,687		177,693
Equity method and other investments		231,108		238,881
Long-term investments		44,329		49,514
Other long-term assets		315,587		136,677
Goodwill		7,076,610		7,046,241
	\$	16,928,252	\$	17,121,488
LIABILITIES AND EQUITY	_			
Accounts payable	\$	479,780	\$	402,049
Other liabilities		802,469		709,345
Accrued compensation and benefits		692,654		659,960
Current portion of operating lease liabilities		395,401		394,357
Current portion of long-term debt		231,404		179,030
Income tax payable		18,039		53,792
Total current liabilities		2,619,747		2,398,533
Long-term operating lease liabilities		2,503,068		2,672,713
Long-term debt		8,692,617		8,729,150
Other long-term liabilities		105,233		119,158
Deferred income taxes		782,787		830,954
Total liabilities		14,703,452		14,750,508
Commitments and contingencies				, ,
Noncontrolling interests subject to put provisions		1,348,908		1,434,832
Equity:				
Preferred stock (\$0.001 par value, 5,000 shares authorized; none issued)				
Common stock (\$0.001 par value, 450,000 shares authorized; 90,411 and 97,289 shares issued and outstanding at December 31, 2022, and 2021, respectively)		90		97
Additional paid-in capital		606,935		540,321
Retained earnings		174,487		354,337
Accumulated other comprehensive loss		(69,186)		(139,247)
Total DaVita Inc. shareholders' equity		712,326		755,508
Noncontrolling interests not subject to put provisions		163,566		180,640
Total equity		875,892		936,148
	\$	16,928,252	\$	17,121,488
	Ψ	10,720,232	Ψ	17,121,700

DAVITA INC. CONSOLIDATED STATEMENTS OF INCOME (dollars and shares in thousands, except per share data)

		2022		2021		2020	
Dialysis patient service revenues	\$	11,176,464	\$	11,213,515	\$	11,026,251	
Other revenues		433,430		405,282		524,353	
Total revenues		11,609,894		11,618,797		11,550,604	
Operating expenses:							
Patient care costs		8,209,553		7,972,414		7,988,613	
General and administrative		1,355,197		1,195,335		1,247,584	
Depreciation and amortization		732,602		680,615		630,435	
Equity investment income, net		(26,520)		(26,937)		(26,916)	
Loss on changes in ownership interest, net						16,252	
Total operating expenses		10,270,832		9,821,427		9,855,968	
Operating income		1,339,062		1,797,370		1,694,636	
Debt expense		(357,019)		(285,254)		(304,111)	
Debt prepayment, refinancing and redemption charges		_		_		(89,022)	
Other (loss) income, net		(15,765)		6,378		16,759	
Income from continuing operations before income taxes		966,278		1,518,494		1,318,262	
Income tax expense		198,087		306,732		313,932	
Net income from continuing operations		768,191		1,211,762		1,004,330	
Net income (loss) from discontinued operations, net of tax		13,452				(9,653)	
Net income		781,643		1,211,762		994,677	
Less: Net income attributable to noncontrolling interests		(221,243)		(233,312)		(221,035)	
Net income attributable to DaVita Inc.	\$	560,400	\$	978,450	\$	773,642	
Earnings per share attributable to DaVita Inc.:							
Basic net income from continuing operations	\$	5.88	\$	9.30	\$	6.54	
Basic net income	\$	6.03	\$	9.30	\$	6.46	
Diluted net income from continuing operations	\$	5.71	\$	8.90	\$	6.39	
Diluted net income	\$	5.85	\$	8.90	\$	6.31	
Weighted average shares for earnings per share:							
Basic shares		92,992		105,230		119,797	
	<u> </u>		_		_		
Diluted shares	<u> </u>	95,834	_	109,948	_	122,623	
Amounts attributable to DaVita Inc.:							
Net income from continuing operations	\$	546,948	\$	978,450	\$	783,295	
Net income (loss) from discontinued operations		13,452				(9,653)	
Net income attributable to DaVita Inc.	\$	560,400	\$	978,450	\$	773,642	

DAVITA INC. CONSOLIDATED STATEMENTS OF COMPREHENSIVE INCOME (dollars in thousands)

	Year ended December 31,				
	2022 2021		2022 2021 2020		2020
Net income	\$	781,643	\$ 1,211,762	\$	994,677
Other comprehensive income, net of tax:					
Unrealized gains (losses) on interest rate cap agreements:					
Unrealized gains (losses)		108,669	7,155		(16,346)
Reclassification of net realized (gains) losses into net income		(8,806)	4,133		5,313
Unrealized losses on foreign currency translation	-	(29,802)	(84,381)		(7,623)
Other comprehensive income (loss)		70,061	(73,093)	::	(18,656)
Total comprehensive income		851,704	1,138,669		976,021
Less: Comprehensive income attributable to noncontrolling interests		(221,243)	(233,312)	<i>i</i>	(221,035)
Comprehensive income attributable to DaVita Inc.	\$	630,461	\$ 905,357	\$	754,986

Nuvance Health and Subsidiaries

Consolidated Balance Sheets (In Thousands)

		September 30			
*		2022		2021	
Assets					
Current assets:					
Cash and cash equivalents	\$	174,049	\$	209,582	
Restricted cash		32		23	
Investments, current portion		4,236		7,087	
Assets limited as to use, current portion		-		6,057	
Patient accounts receivable, net		281,658		254,205	
Pledges receivable, current portion		17,181		6,692	
Inventories		56,879		48,569	
Estimated insurance claims recovery receivables, current portion		257		320	
Prepaid expenses and other	0-	96,786		70,678	
Total current assets		631,078		603,213	
Investments	let.	392,614		570,747	
Assets limited as to use:					
Assets under bond indentures		58,606		57,789	
Funds restricted by donors		178,692		189,982	
Board designated funds		70,720		80,640	
Beneficial interests in trusts held by others and					
charitable remainder trusts		21,133		26,774	
Investments held by Nuvance Insurance Company, Ltd.		115,599		135,859	
Total assets limited as to use		444,750		491,044	
Estimated insurance claims recovery receivables, less current portion		963		1,432	
Operating lease right of use assets		230,457		286,226	
Finance lease right of use assets		101,464		295	
Other assets		98,088		111,636	
Property, plant, and equipment, net		1,632,399		1,663,555	
Pledges receivable, less current portion		48,011		53,137	
Total assets	\$	3,579,824	\$	3,781,285	

		September 30			
		2022	2022		
Liabilities and net assets					
Current liabilities:					
Accounts payable and other accrued expenses	\$	166,966	\$	157,565	
Payroll-related accruals		138,690		140,440	
Due to third-party payors		99,047		204,021	
Interest payable		8,652		8,860	
Estimated insurance claims liabilities, current portion		257		320	
Operating lease liabilities, current portion		21,517		23,452	
Finance lease liabilities, current portion		5,494		306	
Long-term debt, current portion		19,311		18,855	
Total current liabilities	-	459,934		553,819	
Malpractice and other insurance liabilities		154,521		144,167	
Estimated insurance claims liabilities, less current portion		963		1,432	
Operating lease liabilities, less current portion		220,085		273,707	
Finance lease liabilities, less current portion		110,572		191	
Accrued pension liabilities and other		54,898		155,397	
Long-term debt, less current portion		852,629		880,198	
Total liabilities		1,853,602		2,008,911	
Net assets:					
Net assets without donor restrictions		1,474,637		1,514,412	
Net assets without donor restrictions-attributable to		1,171,007		1,511,112	
non-controlling interest in joint venture		814		758	
Net assets with donor restrictions		250,771		257,204	
Total net assets		1,726,222		1,772,374	
Total liabilities and net assets	\$	3,579,824	\$	3,781,285	

Nuvance Health and Subsidiaries


Consolidated Statements of Operations and Changes in Net Assets (In Thousands)

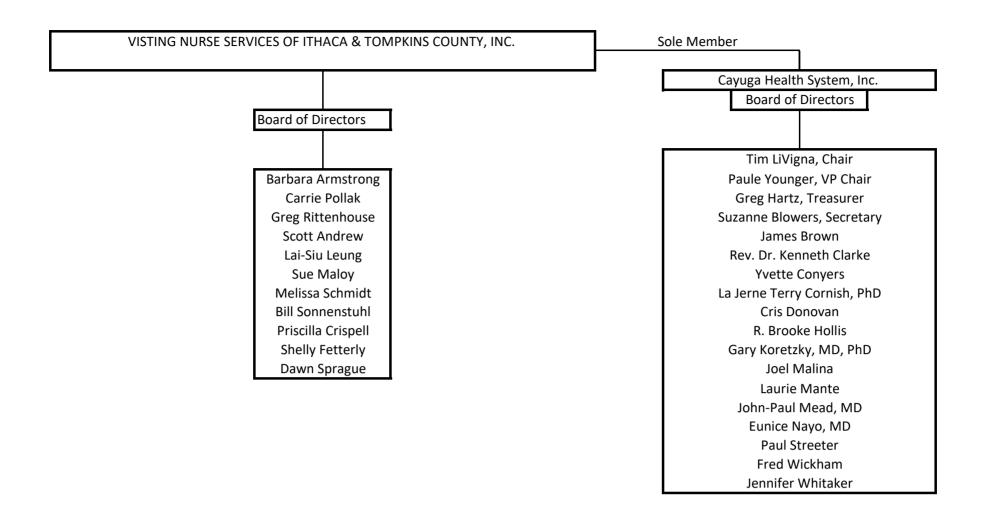
	Y	ear Ended S 2022	Sep	tember 30 2021
Operating revenues:				
Net patient service revenue	\$	2,463,078	\$	2,395,081
Net assets released from restriction		5,694		4,475
Other operating revenues		111,912		107,834
		2,580,684		2,507,390
Operating expenses:				
Salaries, benefits and fees		1,595,567		1,532,806
Supplies and other		829,915		784,232
Insurance		38,321		29,607
Depreciation and amortization		151,693		131,046
Interest		26,969		23,604
		2,642,465		2,501,295
(Loss) income from operations		(61,781)		6,095
Nonoperating gains and (losses):				
Contributions		5,344		5,508
Investment income, net		32,360		37,630
Change in unrealized gains and losses on investments, net		(131,895)		52,561
Non-operating net periodic benefit income		11,426		10,436
Operating expenses of fundraising foundations		(6,135)		(5,920)
Net research operations		(2,540)		(1,250)
		(91,440)		98,965
(Deficiency) excess of revenues over expenses, before net gain attributable to non-controlling interest in joint venture Less: net gain attributable to non-controlling		(153,221)		105,060
interest in joint venture		(56)		(15)
(Deficiency) excess of revenues over expenses		(153,277)		105,045

HUDSON VALLEY CERTIFIED HOME HEALTH AGENCY

STATEMENT OF INCOME Twelve Months Ended December 31, 2022 and 2021

	12/31/2022	12/31/2021
OPERATING INCOME		
Home Care Revenue	\$ 969,846	\$ 1,105,739
TOTAL OPERATING INCOME	969,846	1,105,739
OPERATING EXPENSES		
NON-REVENUE SUPPORT SERVICES Salaries and Benefits		
Salaries	824,998	876,873
Benefits	184,536	235,543
Total Salaries and Benefits	1,009,534	1,112,416
Fees		***
Therapy Services	33,006	27,757
Aide Services	7,413	30,373
Total Fees	40,419	58,130
Consulting Fees		2,465
Medical supplies	23,992	7,225
Office Supplies	3,098	2,446
Purchase/Contracted Services	65,686	49,185
Utilities	7,757	7,984
Telephone	8,461	9,202
Dues and subscriptions	-	9,500
Travel	41,988	36,038
Other Expenses	2,050	2,483
Assessment Fees	4,151	3,542
Total Other Expenses	157,183	130,070
Total Other Expenses	107,100	100,070
TOTAL EXPENSES	1,207,136	1,300,616
NET INCOME (LOSS)	(237,290)	(194,877)





Pro-Forma Balance Sheet VISITING NURSE SERVICE OF ITHACA AND TOMPKINS COUNTY CHHA

Assets

DESCRIPTION	Date of Opening
CURRENT ASSETS	pin e
Cash - on Hand or in Bank	\$195,569
Short Term Investments	\$1,026,000
Premiums Receivable - Net	\$229,016
Prepaid Expenses	\$10,870
Accounts Receivable, Net of Allowance	\$0
Total Current Assets	\$1,461,455
Other Assets	
Total Other Assets	\$0
Property and Equipment	
Land	
Building & Building Improvements - Net	\$255,929
Construction in Progress	
Furniture & Equipment - Net	
Construction in Progress	
Due from Third Party and Private Payors	\$443,800
Total Other Assets	\$699,729
Total Assets	\$2,161,184

Liabilities and Net Worth

DESCRIPTION	Date of Opening
	E TREETER
CURRENT LIABILITIES	W. P. STOTING
Accounts Payable	\$260,912
Accrued Payroll & Releated Liabilities	\$174,132
Total Current Liabilities	\$435,044
Non-Current Liabilities	
Notes and Loans Payable	\$0
Amounts Due to Affiliates	\$28,115
Total Non-Current Liabilities	\$28,115
Total Liabilities	\$463,159
NET ASSETS	
Capital	\$1,698,025
Total Net Worth	\$1,698,025
Total Liabilities and Net Worth	\$2,161,184

VISITING NURSE SERVICE OF ITHACA AND TOMPKINS COUNTY, INC. AND COMMUNITY HEALTH & HOME CARE, INC. CONSOLIDATING STATEMENT OF FINANCIAL POSITION December 31, 2021

ASSETS

	Visiting Nurse Service of Ithaca and Tompkins County, Inc.	Heal	mmunity th & Home are, Inc.
CURRENT ASSETS:	ф. 100 0.1 	Φ.	1.50.000
Cash and cash equivalents	\$ 422,947	\$	150,089
Investments	1,075,309		
Accounts receivable, net of allowance	220.055		50 (52
of \$17,230 and \$1,036, respectively Contract assets	339,855		59,652
Prepaid expenses	310,981		-
Due from affiliated entity	10,870		109,883
Total Current Assets	2 150 062	-	
	2,159,962		319,624
LAND, BUILDING, FURNITURE & EQUIPMENT, net	349,529		
TOTAL ASSETS	\$ 2,509,491	\$	319,624
LIABIITIES AND NET ASSE	ETS		
CURRENT LIABILITIES:			
Accounts payable	\$ 206,568	\$	5,198
Accrued payroll and related expenses	156,148		26,518
Due to Medicaid and Medicare	70		(#3)
Long-term debt, current portion	13,651		-ma
Due to affiliated entity	109,883		367
TOTAL CURRENT LIABILITIES	486,320		31,716
Long-term Debt:			
Notes payable, net of current portion	28,088		—
Total Long-term Debt	28,088		1 5 8
TOTAL LIABILITIES	514,408		31,716
NET ASSETS:			
Without donor restrictions			
Unrestricted	1,784,749		287,908
Board designated: building	71,531		
Board designated: equipment	138,803		(*)
TOTAL NET ASSETS	1,995,083		287,908
TOTAL LIABILITIES AND NET ASSETS	\$ 2,509,491	\$	319,624

VISITING NURSE SERVICE OF ITHACA AND TOMPKINS COUNTY, INC. AND COMMUNITY HEALTH & HOME CARE, INC. CONSOLIDATING STATEMENT OF ACTIVITIES For the year ended December 31, 2021

	Visiting Nurse	
	Service of	
	Ithaca and	Community
	Tompkins	Health & Home
	County, Inc.	Care, Inc.
NET ASSETS WITHOUT DONOR RESTRICTIONS:		
SUPPORT AND REVENUE:		
Revenue from contracts with customers, net		
of allowances	\$ 3,935,351	\$ 783,503
Consulting revenue	37,300	1-
Grant income	34,664	
TOTAL SUPPORT AND REVENUE	4,007,315	783,503
Expenses:		
Clinical services	2,738,637	743,889
Administrative services	1,500,341	28,676
TOTAL EXPENSES	4,238,978	772,565
Change in Net Assets without Donor		
RESTRICTIONS FROM OPERATIONS	(231,663)	10,938
Other Revenues:		
Interest income	166	=
Dividend income	17,253	<u>~</u>
Realized gain on investments	34,922	-
Unrealized gain on investments	45,592	-
Other income	41,684	
PPP loan forgiveness income	1,161,598	÷
TOTAL OTHER REVENUES	1,301,215	=
Change in Net Assets without Donor		
RESTRICTIONS	1,069,552	10,938
Change in Net Assets	1,069,552	10,938
NET Assets, beginning of year	925,531	276,970
NET Assets, end of year	\$ 1,995,083	\$ 287,908

CAYUGA HEALTH SYSTEM, INC.

CONSOLIDATED BALANCE SHEET DECEMBER 31, 2022

ASSETS	
CURRENT ASSETS: Cash and cash equivalents Custodial accounts Short-term investments Patient accounts receivable, net Inventories Prepaids and other current assets	\$ 8,556,890 117,033 77,711 37,646,334 12,877,998 16,589,078
Total current assets	75,865,044
INVESTMENTS	101,856,048
PROPERTY, PLANT AND EQUIPMENT, net	130,642,448
BENEFICIAL INTEREST IN CHARITABLE REMAINDER TRUST	1,168,775
OPERATING LEASE RIGHT OF USE ASSET	19,645,109
BENEFICIAL INTEREST IN NET ASSETS OF FOUNDATION	9,051,814
OTHER ASSETS, net of current portion	 24,060,063
Total assets	\$ 362,289,301
LIABILITIES AND NET ASSETS	
CURRENT LIABILITIES: Current portion of long-term borrowings Current portion of operating lease liability Accounts payable Current portion of accrued payroll, taxes and other expenses Custodial accounts CARES funding advances Current portion of accrued postretirement cost Current portion of due to third-party payors	\$ 1,553,341 2,741,633 21,025,540 27,395,710 117,033 1,472,072 512,322 12,774,102
Total current liabilities	 67,591,753
OTHER LIABILITIES Long-term borrowings, net of current portion Operating lease liability, net of current portion Other accrued liabilities Accrued pension cost Accrued postretirement cost, net of current portion Due to third-party payors, net of current portion	 20,659,618 17,096,566 29,300 8,049,750 8,982,903 15,818,899
Total other liabilities	 70,637,036
Total liabilities	 138,228,789
NET ASSETS: Without donor restrictions With donor restrictions	 215,265,151 8,795,361
Total net assets	 224,060,512
Total liabilities and net assets	\$ 362,289,301

CAYUGA HEALTH SYSTEM, INC.

CONSOLIDATED STATEMENT OF OPERATIONS AND CHANGES IN NET ASSETS FOR THE YEAR ENDED DECEMBER 31, 2022

OPERATING REVENUE: Patient service revenue Other operating Revenue Grant revenue - Provider Relief Fund Net assets released from restrictions used for operations	\$ 338,244,037 28,925,680 12,411,263 1,629,010
Total operating revenue	 381,209,990
OPERATING EXPENSES: Salaries and wages Employee benefits Supplies and other expenses Professions services - CMA Professional expenses Contracted services Fixed expenses Other direct expenses Depreciation Interest	135,513,593 47,417,448 66,266,496 37,501,326 31,155,693 32,841,885 11,913,164 7,938,799 14,291,477 655,138
Total operating expenses	 385,495,019
Net loss from operations	(4,285,029)
INTEREST AND DIVIDEND INCOME, net of external and direct fees	3,935,547
OTHER INCOME	16,307
UNREALIZED LOSS ON INVESTMENTS, net	(20,579,756)
REALIZED LOSS ON INVESTMENTS, net	 (594,617)
DEFICIENCY OF REVENUE OVER EXPENSES	 (21,507,548)



Two Empire State Plaza
Fifth Floor, Albany, NY 12223-1251
www.ltcombudsman.ny.gov

Claudette Royal State Ombudsman 1-855-582-6769

To: Public Health and Health Planning Council

Re: 231044 Sunset SNF Operations LLC d/b/a Sunset Lake Center for Rehabilitation

and Nursing

Date: August 4, 2023

Long Term Care Ombudsman Program Review:

The Office of the State Long Term Care Ombudsman has received and reviewed the application for change in ownership submitted by Sunset SNF Operations LLC d/b/a Sunset Lake Center for Rehabilitation and Nursing. The Office reviewed the two facilities currently operated by the proposed owners. There is a regular and consistent Ombudsman presence in both facilities. Based on the Office's review of any programmatic interactions and complaints received for these facilities, the Office has no objection to the approval of this application.

Claudette Royal

Claudette Koyst

New York State Ombudsman



Sunset SNF Operations LLC Doing Business As Sunset Lake Center for Rehabilitation and Nursing

Pro Forma Balance Sheet (AS OF APPROVAL DATE)

	<u>Op</u>	erating Co.
ASSETS:		
Cash and Cash Equivalents	\$	2,729,449
Total Current Assets	\$	2,729,449
TOTAL ASSETS	<u>\$</u>	2,729,449
LIABILITIES:		
Current Liabilities		
Long-Term Liabilities	\$	-
TOTAL LIABILITIES	\$	
Members' Equity	<u></u> \$	2,729,449
TOTAL LIABILITIES AND MEMBERS' EQUITY	\$	2,729,449

Financial Summary

Sullivan County Adult Care Center

FISCAL PERIOD ENDED	12/31/2021	12/31/2020	12/31/19
ASSETS - CURRENT	\$7,376,671	\$4,223,122	\$5,903,355
ASSETS - FIXED AND OTHER	\$15,927,761	\$10,280,987	\$4,669,839
LIABILITIES - CURRENT	\$18,211,458	\$11,730,273	\$9,054,656
LIABILITIES - LONG-TERM	<u>\$40,157,374</u>	\$33,249,644	<u>\$23,269,305</u>
EQUITY	-\$35,064,400	-\$30,475,808	-\$21,750,767
INCOME	# 40,000,070	Ф0 204 7 00	#0.000.000
INCOME	\$10,036,379	\$8,304,766	\$9,903,623
EXPENSE	\$17,541,436	\$20,548,864 \$43,344,000	\$18,920,719 \$0,017,000
NET INCOME	-\$7,505,057	-\$12,244,098	-\$9,017,096
NUMBER OF BEDS	146	146	146
PERCENT OF OCCUPANCY (DAYS)	58.09%	66.43%	80.76%
PERCENT OCCUPANCY (DAYS):			
MEDICAID	85.00%	83.10%	81.40%
MEDICARE	7.50%	10.00%	8.00%
PRIVATE/OTHER	7.50%	6.90%	10.60%

Sullivan County Adult Care Center (An Enterprise Fund of the County of Sullivan, New York)

Statements of Net Position

	December 31,	
	2021	2020
ASSETS		
Current Assets		
Cash and cash equivalents	\$ 2,165,391	\$ 1,101,603
Restricted cash - project capital fund	-	203,112
Funds held in trust for patients	290,136	194,065
Patient accounts receivable, net	1,581,264	1,500,597
Inter-governmental transfer receivable	467,792	881,651
Due from third party payors	2,754,808	224,275
Inventory	64,943	71,466
Prepaid expenses and other	52,337	46,353
Total Current Assets	7,376,671	4,223,122
Capital assets, net	306,584	339,782
Total Assets	7,683,255	4,562,904
DEFERRED OUTFLOWS OF RESOURCES	15,621,177	9,941,205
Total Assets and Deferred Outflows of Resources	\$ 23,304,432	\$ 14,504,109
Current Liabilities	Ф 404 CO4	\$ 363.069
Accounts payable and accrued expenses	\$ 484,694	
Accrued compensation and vacation	293,437	578,979
Due to third party payors	89,233	105,233
Retirement incentives and other pension obligations, current portion	-	132,300
Due to County	17,053,958	10,356,627
Funds held in trust for patients	290,136	194,065
Total Current Liabilities	18,211,458	11,730,273
Non-current Liabilities		
Retirement incentives and other pension obligations, net of current portion	-	435,912
Net pension liability	24,646	6,776,067
Other post employment benefit liability	28,917,102	22,999,843
Total Liabilities	47,153,206	41,942,095
DEFERRED INFLOWS OF RESOURCES	11,215,626	3,037,822
Total Liabilities and Deferred Inflows of Resources	58,368,832	44,979,917
NET POSITION (DEFICIT)		
Investments in capital assets	306,584	339,782
Restricted for grants	-	203,112
Unrestricted	(35,370,984)	(31,018,702)
Total Net Position (Deficit)	(35,064,400)	(30,475,808)
Total Liabilities, Deferred Inflows of Resources and Net Position (Deficit)	\$ 23,304,432	<u>\$ 14,504,109</u>

Sullivan County Adult Care Center (An Enterprise Fund of the County of Sullivan, New York)

Statements of Revenues and Expenses and Changes in Net Position (Deficit)

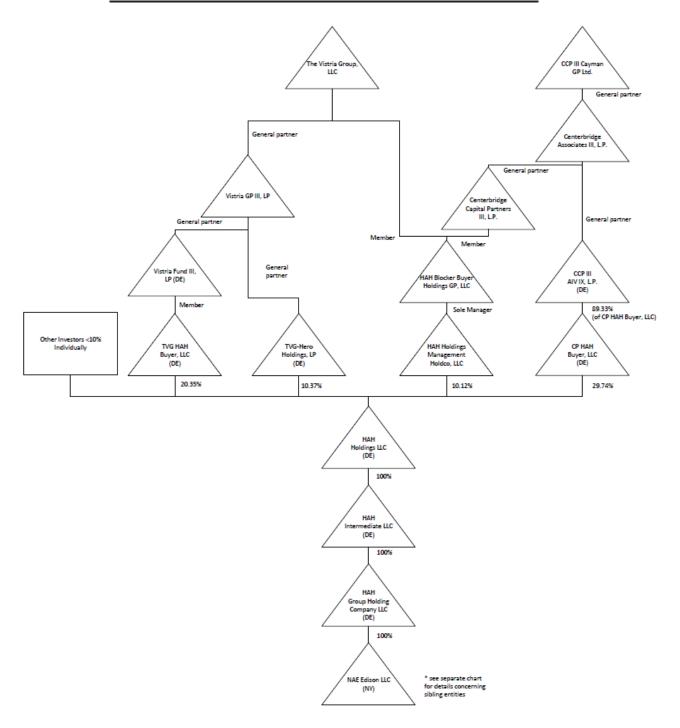
	Year Ended December 31,		
	2021	2020	
OPERATING REVENUES			
Net patient service revenues			
Skilled nursing facility	\$ 9,870,950	\$ 8,100,885	
Adult day care		17,129	
Total Net Patient Service Revenues	9,870,950	8,118,014	
Other operating revenues	165,429	186,752	
Total Operating Revenues	10,036,379	<u>8,304,766</u>	
OPERATING EXPENSES			
Professional care of residents	5,434,424	6,428,347	
General services	4,204,880	4,555,840	
Administrative services	1,759,707	1,693,817	
Employee benefits	5,640,073	7,017,635	
New York State cash assessment	421,170	457,259	
Depreciation	61,866	371,841	
Interest expense	19,316	24,125	
Total Operating Expenses	17,541,436	20,548,864	
Loss from Operations	(7,505,057)	(12,244,098)	
NON-OPERATING REVENUES (EXPENSES)			
Inter-governmental transfers	2,285,023	4,111,021	
Provider Relief Funds - CARES Act	631,184	754,166	
Interest income	258	1,286	
Loss on disposal of capital assets	-	(5,025)	
Total Non-Operating Revenues (Expenses)	2,916,465	4,861,448	
Transfer of capital assets		(1,342,391)	
Change in Net Position (Deficit)	(4,588,592)	(8,725,041)	
NET POSITION (DEFICIT)			
Beginning of year	(30,475,808)	(21,750,767)	
End of year	\$ (35,064,400)	\$ (30,475,808)	

<u>Operator</u>	Name of the facility	<u>Date</u>	<u>Beds</u>	County	Esther Klein
Kingston NH Holding, LLC	Ten Broeck Center for Rehab & Nursing	1-Oct-18	258	Ulster	27.50%
East End Health Care, Inc.	Westhampton Care Center	1-Jan-18	180	Suffolk	3%

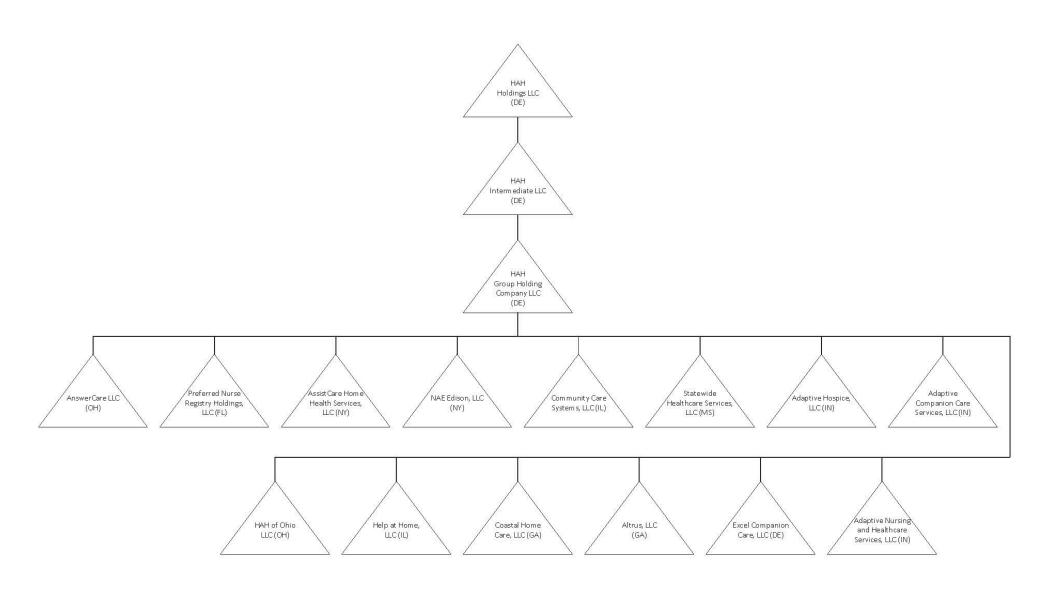
CON 231044 BFA Attachment D

Kingston NH Holding, LLC En Broeck Center for Rehab & Nursing 258 Ulster 12/31/2021 12/31/2020 12/31/2019 Current Assets \$11,329,790 \$11,710,161 \$7,646,295 Fixed Assets \$4,571,896 \$3,521,819 \$3,185,840
Current Assets \$11,329,790 \$11,710,161 \$7,646,295
Fixed Assets \$4,571,896 \$3,521,819 \$3,185,840
Total Assets \$15,901,686 \$15,231,980 \$10,832,135
Current Liabilities \$5,809,394 \$8,878,776 \$5,799,419
Long Term Liabilities \$2,705,585 \$886,477 \$2,665,938
Total Liabilities \$8,514,979 \$9,765,253 \$8,465,357
Net Assets \$7,386,707 \$5,466,727 \$2,366,778
Working Capital Position \$5,520,396 \$2,831,385 \$1,846,876
Revenue \$33,495,564 \$31,912,648 \$29,026,726
Expenses \$30,695,064 \$27,981,149 \$27,986,634
Net Income \$2,800,500 \$3,931,499 \$1,040,092
<u>180</u> <u>12/31/2021</u> <u>12/31/2020</u> <u>12/31/2019</u>
East End Health Care, Inc. Westhampton Care Center Suffolk
Current Assets \$10,391,362 \$12,132,745 \$5,472,356
Fixed Assets \$1,910,926 \$1,419,998 \$1,338,837
Total Assets \$12,302,288 \$13,552,743 \$6,811,193
Current Liabilities \$7,714,795 \$8,716,647 \$6,527,535
Long Term Liabilities \$120,705 \$2,479,535 \$39,802
Total Liabilities \$7,835,500 \$11,196,182 \$6,567,337
Net Assets \$4,466,788 \$2,356,561 \$243,856
Working Capital Position \$2,676,567 \$3,416,098 -\$1,055,179
Revenue \$35,589,890 \$29,896,638 \$28,965,090
Expenses \$27,216,690 \$26,583,933 \$28,345,889
Net Income \$8,373,200 \$3,312,705 \$619,201

PROPOSED POST-CLOSING ORGANIZATIONAL CHART¹



¹ **Note**: The previously submitted proposed organizational chart included an error. HAH Blocker Buyer Holdings GP, LLC was inadvertently included as the GP of TVG-Hero Holdings, LP. Instead, Vistria GP III, LP is the GP of TVG-Hero Holdings, LP. In addition, and as discussed herein, HAH Holdings Management Holdco, LLC now owns a greater than 10% interest in the Licensed Entity, and has been included in this revised organizational chart.



EXEMPT FROM FOIL DISCLOSURE PURSUANT TO POL § 87(2)

Attachment B - Health Facility Interests CON: 222102

<u>Name</u>	<u>Affiliation</u>	<u>State</u>
Patrick Conway	Optum-United Group	Massachusetts
Patrick Conway	Blue Cross Blue Shield of North Carolina	North Carolina
Jeremy Gelber	GoHealth	Illinois
Jeremy Gelber	GoHealth	North Carolina
Jeremy Gelber	GoHealth	Utah
Jeremy Gelber	Sevita Health	50 States
Christopher Hocevar	Help at Home	50 States
Christopher Hocevar	Sevita	Massachusetts
Christopher Hocevar	Cigna Healthcare of Arizona, Inc.	Arizona
Christopher Hocevar	Cigna National Health Insurance Company	Alaska
Christopher Hocevar	Cigna National Health Insurance Company	Alabama
Christopher Hocevar	Cigna National Health Insurance Company	Arkansas
Christopher Hocevar	Cigna National Health Insurance Company	Arizona
Christopher Hocevar	Cigna National Health Insurance Company	California
Christopher Hocevar	Cigna National Health Insurance Company	Colorado
Christopher Hocevar	Cigna National Health Insurance Company	Connecticut
Christopher Hocevar	Cigna National Health Insurance Company	Washington DC
Christopher Hocevar	Cigna National Health Insurance Company	Delaware
Christopher Hocevar	Cigna National Health Insurance Company	Florida
Christopher Hocevar	Cigna National Health Insurance Company	Georgia
Christopher Hocevar	Cigna National Health Insurance Company	Hawaii
Christopher Hocevar	Cigna National Health Insurance Company	lowa
Christopher Hocevar	Cigna National Health Insurance Company	Idaho
Christopher Hocevar	Cigna National Health Insurance Company	Illinois
Christopher Hocevar	Cigna National Health Insurance Company	Kansas
Christopher Hocevar	Cigna National Health Insurance Company	Kentucky
Christopher Hocevar	Cigna National Health Insurance Company	Louisiana
Christopher Hocevar	Cigna National Health Insurance Company	Massachusetts
Christopher Hocevar	Cigna National Health Insurance Company	Maryland
Christopher Hocevar	Cigna National Health Insurance Company	Maine
Christopher Hocevar	Cigna National Health Insurance Company	Michigan
Christopher Hocevar	Cigna National Health Insurance Company	Minnesota
Christopher Hocevar	Cigna National Health Insurance Company	Missouri
Christopher Hocevar	Cigna National Health Insurance Company	Mississippi
Christopher Hocevar	Cigna National Health Insurance Company	Montana
Christopher Hocevar	Cigna National Health Insurance Company	North Carolina
Christopher Hocevar	Cigna National Health Insurance Company	North Dakota
Christopher Hocevar	Cigna National Health Insurance Company	Nebraska
Christopher Hocevar	Cigna National Health Insurance Company	New Hampshire
Christopher Hocevar	Cigna National Health Insurance Company	New Jersey
Christopher Hocevar	Cigna National Health Insurance Company	New Mexico
Christopher Hocevar	Cigna National Health Insurance Company	Nevada
Christopher Hocevar	Cigna National Health Insurance Company	Ohio
Christopher Hocevar	Cigna National Health Insurance Company	Oklahoma
Christopher Hocevar	Cigna National Health Insurance Company	Oregon

Christopher Hocevar	Cigna National Health Insurance Company	Pennsylvania
Christopher Hocevar	Cigna National Health Insurance Company	Puerto Rico
Christopher Hocevar	Cigna National Health Insurance Company	Rhode Island
Christopher Hocevar	Cigna National Health Insurance Company	South Carolina
Christopher Hocevar	Cigna National Health Insurance Company	South Dakota
Christopher Hocevar	Cigna National Health Insurance Company	Tennessee
Christopher Hocevar	Cigna National Health Insurance Company	Texas
Christopher Hocevar	Cigna National Health Insurance Company	Utah
Christopher Hocevar	Cigna National Health Insurance Company	Virginia
Christopher Hocevar	Cigna National Health Insurance Company	Vermont
Christopher Hocevar	Cigna National Health Insurance Company	Washington
Christopher Hocevar	Cigna National Health Insurance Company	Wisconsin
Christopher Hocevar	Cigna National Health Insurance Company	West Virginia
Christopher Hocevar	Cigna National Health Insurance Company	Wyoming
Harreld Kirkpatrick	Aviation West Charters, LLC	Arizona
Harreld Kirkpatrick	Aviation West Charters, LLC	Colorado
Harreld Kirkpatrick	Aviation West Charters, LLC	Florida
Harreld Kirkpatrick	Aviation West Charters, LLC	Nevada
Harreld Kirkpatrick	Aviation West Charters, LLC	North Carolina
Harreld Kirkpatrick	SHC Services, Inc. ("SHC")	Maine
Harreld Kirkpatrick	SHC Services, Inc. ("SHC")	Illinois
Harreld Kirkpatrick	SHC Services, Inc. ("SHC")	Massachusetts
Harreld Kirkpatrick	SHC Services, Inc. ("SHC")	Minnesota
Harreld Kirkpatrick	SHC Services, Inc. ("SHC")	District of Columbia
Harreld Kirkpatrick	SHC Services, Inc. ("SHC")	Florida
Harreld Kirkpatrick	SHC Services, Inc. ("SHC")	Washington
Harreld Kirkpatrick	SHC Services, Inc. ("SHC")	New Jersey
Harreld Kirkpatrick	SHC Services, Inc. ("SHC")	California
Harreld Kirkpatrick	SHC Services, Inc. ("SHC")	Maryland
Harreld Kirkpatrick	SHC Services, Inc. ("SHC")	New Jersey
Harreld Kirkpatrick	SHC Services, Inc. ("SHC")	Utah
Ryan Kitchell	Indiana University Health	Indiana
Ryan Kitchell	Indiana University Health Arnett Hospital	Indiana
Ryan Kitchell	Indiana University Health Ball Memorial Hospital	Indiana
Ryan Kitchell	Indiana University Health Blackford Hospital	Indiana
Ryan Kitchell	Indiana University Health Frankfort Inc	Indiana
Ryan Kitchell	Indiana University Health North Hospital	Indiana
Ryan Kitchell	Indiana University Health Paoli Hospital	Indiana
Ryan Kitchell	IU Health Bloomington Hospital	Indiana
Ryan Kitchell	IU Health Jay	Indiana
Ryan Kitchell	IU Health West Hospital	Indiana
Ryan Kitchell	Indiana University Health Home Care	Indiana
Ryan Kitchell	Indiana University Health Hospice	Indiana
	Indiana University Health Inc. d/b/a IU Health	
Ryan Kitchell	Advanced Therapies Pharmacy	Indiana
,	Indiana University Health, Inc d/b/a Indiana	
Ryan Kitchell	University Health Morgan Pharmacy	Indiana
Ryan Kitchell	University Health Morgan Pharmacy	Indiana

	Indiana University Health Inc. dba Clean Annea	
Dona Kitaball	Indiana University Health, Inc. dba Sleep Apnea	Lordinos
Ryan Kitchell	Education Center at Indiana University Health West	Indiana
Dona Kitaball	Indiana University Health, Inc. dba University Hospital	lia dia a
Ryan Kitchell	Inpatient Pharmacy IU Health Ball Memorial Hospital, Inc dba IU Health	Indiana
Dona Kitaball	• •	lia dia a
Ryan Kitchell	Yorktown Pharmacy	Indiana
	IU Health Ball Memorial Physicians Inc. dba Ball State	
Ryan Kitchell	Healthcenter Pharmacy	Indiana
Ryan Kitchell	Cancer Treatment Centers of America	Georgia
Ryan Kitchell	Cancer Treatment Centers of America	Illinois
Ryan Kitchell	Cancer Treatment Centers of America	Arizona
Ryan Kitchell	Cancer Treatment Centers of American Outpatient	Illinois
Ryan Kitchell	Cancer Treatment Centers of American Outpatient	Illinois
Ryan Kitchell	Cancer Treatment Centers of American Outpatient	Arizona
Ryan Kitchell	Cancer Treatment Centers of American Outpatient	Arizona
Ryan Kitchell	Cancer Treatment Centers of American Outpatient	Arizona
Naishadh Lalwani	Help at Home	50 States
Naishadh Lalwani	Bellwether Behavioral Health	New Jersey
Naishadh Lalwani	Bellwether Behavioral Health	Florida
Naishadh Lalwani	Bellwether Behavioral Health	Delaware
Naishadh Lalwani	Bellwether Behavioral Health	Virginia
Naishadh Lalwani	Bellwether Behavioral Health	California
Naishadh Lalwani	Bellwether Behavioral Health	Florida
Naishadh Lalwani	Bellwether Behavioral Health	Illinois
Naishadh Lalwani	Bellwether Behavioral Health	Massachusetts
Naishadh Lalwani	Bellwether Behavioral Health	Minnesota
Naishadh Lalwani	Bellwether Behavioral Health	Missouri
Naishadh Lalwani	Bellwether Behavioral Health	Tennessee
Naishadh Lalwani	Bellwether Behavioral Health	Texas
Naishadh Lalwani	Bellwether Behavioral Health	Virginia
Naishadh Lalwani	Bellwether Behavioral Health	Wisconson
Naishadh Lalwani	Healthpro Heritage	Maryland
Naishadh Lalwani	Pentec Health Inc.	Alabama
Naishadh Lalwani	Pentec Health Inc.	Arkansas
Naishadh Lalwani	Pentec Health Inc.	Arizona
Naishadh Lalwani	Pentec Health Inc.	Arkansas
Naishadh Lalwani	Pentec Health Inc.	California
Naishadh Lalwani	Pentec Health Inc.	Colorado
Naishadh Lalwani	Pentec Health Inc.	Delaware
Naishadh Lalwani	Pentec Health Inc.	District of Columbia
Naishadh Lalwani	Pentec Health Inc.	Florida
Naishadh Lalwani	Pentec Health Inc.	Georgia
Naishadh Lalwani	Pentec Health Inc.	•
		Hawaii
Naishadh Lalwani	Pentec Health Inc.	Idaho
Naishadh Lalwani	Pentec Health Inc.	Illinois
Naishadh Lalwani	Pentec Health Inc.	Indiana
Naishadh Lalwani	Pentec Health Inc.	lowa

Naishadh Lalwani	Danton Hoolkh Inc	Vanage
Naishadh Lalwani	Pentec Health Inc.	Kansas
Naishadh Lalwani	Pentec Health Inc.	Kentucky
Naishadh Lalwani	Pentec Health Inc.	Louisiana
Naishadh Lalwani	Pentec Health Inc.	Maine
Naishadh Lalwani	Pentec Health Inc.	MD
Naishadh Lalwani	Pentec Health Inc.	Massachusetts
Naishadh Lalwani	Pentec Health Inc.	Michigan
Naishadh Lalwani	Pentec Health Inc.	Minnesota
Naishadh Lalwani	Pentec Health Inc.	Mississippi
Naishadh Lalwani	Pentec Health Inc.	Missouri
Naishadh Lalwani	Pentec Health Inc.	Montana
Naishadh Lalwani	Pentec Health Inc.	Nebraska
Naishadh Lalwani	Pentec Health Inc.	Nevada
Naishadh Lalwani	Pentec Health Inc.	Nebraska
Naishadh Lalwani	Pentec Health Inc.	New Jersey
Naishadh Lalwani	Pentec Health Inc.	New Hampshire
Naishadh Lalwani	Pentec Health Inc.	New York
Naishadh Lalwani	Pentec Health Inc.	North Carolina
Naishadh Lalwani	Pentec Health Inc.	North Dakota
Naishadh Lalwani	Pentec Health Inc.	Ohio
Naishadh Lalwani	Pentec Health Inc.	Oklahoma
Naishadh Lalwani	Pentec Health Inc.	Oregon
Naishadh Lalwani	Pentec Health Inc.	Pennsylvania
Naishadh Lalwani	Pentec Health Inc.	Rhode Island
Naishadh Lalwani	Pentec Health Inc.	South Carolina
Naishadh Lalwani	Pentec Health Inc.	South Dakota
Naishadh Lalwani	Pentec Health Inc.	Tennessee
Naishadh Lalwani	Pentec Health Inc.	Texas
Naishadh Lalwani	Pentec Health Inc.	Utah
Naishadh Lalwani	Pentec Health Inc.	Vermont
Naishadh Lalwani	Pentec Health Inc.	Virginia
Naishadh Lalwani	Pentec Health Inc.	Washington
Naishadh Lalwani	Pentec Health Inc.	West Virginia
Naishadh Lalwani	Pentec Health Inc.	Wisconsin
Naishadh Lalwani	Pentec Health Inc.	Wyoming
Naishadh Lalwani	Pentec Health Inc.	Wyoming
Naishadh Lalwani	Caring Brands	Florida
Ryan McGroarty	Bravo Health Mid-Atlantic, Inc.	Maryland
Ryan McGroarty	Bravo Health Pennsylvania, Inc.	District of Columbia
Ryan McGroarty	Cigna Healthcare of Arizona, Inc.	Pennsylvania
Ryan McGroarty	CIGNA National Health Insurance Company	Arizona
Ryan McGroarty	CIGNA Worldwide Insurance Company	Delaware
Ryan McGroarty	Healthspring Life & Health Insurance Company	Delaware
Ryan McGroarty	Healthspring Life & Health Insurance Company	Texas
Ryan McGroarty	Healthspring Life & Health Insurance Company	New Jersey
Ryan McGroarty	Healthspring Life & Health Insurance Company	Missouri
Ryan McGroarty	Healthspring Life & Health Insurance Company	Nevada
,		

Ryan McGroarty	Healthspring Life & Health Insurance Company	Minnesota
Ryan McGroarty	Healthspring Life & Health Insurance Company	Indiana
Ryan McGroarty	Healthspring Life & Health Insurance Company	South Dakota
Ryan McGroarty	Healthspring Life & Health Insurance Company	Utah
Ryan McGroarty	Healthspring Life & Health Insurance Company	Wyoming
Ryan McGroarty	Healthspring Life & Health Insurance Company	Georgia
Ryan McGroarty	Healthspring Life & Health Insurance Company	Illinois
Ryan McGroarty	Healthspring Life & Health Insurance Company	Maryland
Ryan McGroarty	Healthspring Life & Health Insurance Company	Mississippi
Ryan McGroarty	Healthspring Life & Health Insurance Company	Pennsylvania
Ryan McGroarty	Healthspring Life & Health Insurance Company	West Virginia
Ryan McGroarty	Healthspring Life & Health Insurance Company	District of Columbia
Ryan McGroarty	Healthspring Management, Inc.	New Hampshire
Ryan McGroarty	Healthspring of Alabama, Inc.	Texas
Ryan McGroarty	Healthspring of Florida, Inc.	Albany
Ryan McGroarty	Healthspring of Tennessee, Inc.	Florida
Ryan McGroarty	Home Physicians Management, LLC d/b/a Alegis Care	Tennessee
Ryan McGroarty	Home Physicians Management, LLC d/b/a Alegis Care	Delaware
Ryan McGroarty	Home Physicians Management, LLC d/b/a Alegis Care	District of Columbia
Ryan McGroarty	Home Physicians Management, LLC d/b/a Alegis Care	Florida
Ryan McGroarty	Home Physicians Management, LLC d/b/a Alegis Care	Georgia
Ryan McGroarty	Home Physicians Management, LLC d/b/a Alegis Care	Illinois
Ryan McGroarty	Home Physicians Management, LLC d/b/a Alegis Care	Louisiana
Dues McCossita	Home Physicians Managers to LLC 1/L/2 Alact C	Manuland
Ryan McGroarty	Home Physicians Management, LLC d/b/a Alegis Care	iviaryiand
Duan McCroart	Home Physicians Management 11 C d/h/s Maris Cours	Mississippi
Ryan McGroarty	Home Physicians Management, LLC d/b/a Alegis Care	iviississippi
D. a. McCaranta	Hansa Dhusisiana Managanant H. Callla /a Masia Cana	Nalawaa
Ryan McGroarty	Home Physicians Management, LLC d/b/a Alegis Care	New Jersey
Duan McCroarty	Hama Physicians Managament, H.C.d/h/a Alagis Cara	Donnaylyania
Ryan McGroarty	Home Physicians Management, LLC d/b/a Alegis Care	Pennsylvania
Ryan McGroarty	Home Physicians Management, LLC d/b/a Alegis Care	Tennessee
Tryan Ivicordal ty	Thome Physicians ividinagement, LLC u/b/a Alegis Care	Tellilessee
Ryan McGroarty	Home Physicians Management, LLC d/b/a Alegis Care	Texas
Try arr ivicor our ty	Trome i frysicians management, EEC a/ b/ a Alegis Care	I CAUS
Ryan McGroarty	Home Physicians Management, LLC d/b/a Alegis Care	Utah
, an incoroarcy	The state of the s	5 (31)
Ryan McGroarty	Home Physicians Management, LLC d/b/a Alegis Care	Virginia
Eric Mollman	Pentec Health Inc.	Arkansas
	. S. 1550 Fredrick mior	

Eric Mollman	Pentec Health Inc.	Arizona
Eric Mollman	Pentec Health Inc.	Arizona
Eric Mollman	Pentec Health Inc.	California
Eric Mollman	Pentec Health Inc.	Colorado
Eric Mollman	Pentec Health Inc.	Connecticut
Eric Mollman	Pentec Health Inc.	Delaware
Eric Mollman	Pentec Health Inc.	District of Columbia
Eric Mollman	Pentec Health Inc.	Florida
Eric Mollman	Pentec Health Inc.	Georgia
Eric Mollman	Pentec Health Inc.	Hawaii
Eric Mollman	Pentec Health Inc.	Idaho
Eric Mollman	Pentec Health Inc.	Illinois
Eric Mollman	Pentec Health Inc.	Indiana
Eric Mollman	Pentec Health Inc.	lowa
Eric Mollman	Pentec Health Inc.	Kansas
Eric Mollman	Pentec Health Inc.	Kentucky
Eric Mollman	Pentec Health Inc.	Louisiana
Eric Mollman	Pentec Health Inc.	Maine
Eric Mollman	Pentec Health Inc.	Maryland
Eric Mollman	Pentec Health Inc.	Massachusetts
Eric Mollman	Pentec Health Inc.	Michigan
Eric Mollman	Pentec Health Inc.	Minnesota
Eric Mollman	Pentec Health Inc.	Mississippi
Eric Mollman	Pentec Health Inc.	Missouri
Eric Mollman	Pentec Health Inc.	Montana
Eric Mollman	Pentec Health Inc.	Nebraska
Eric Mollman	Pentec Health Inc.	Nevada
Eric Mollman	Pentec Health Inc.	New Mexico
Eric Mollman	Pentec Health Inc.	New Jersey
Eric Mollman	Pentec Health Inc.	New Hampshire
Eric Mollman	Pentec Health Inc.	New York
Eric Mollman	Pentec Health Inc.	North Carolina
Eric Mollman	Pentec Health Inc.	North Dakota
Eric Mollman	Pentec Health Inc.	Ohio
Eric Mollman	Pentec Health Inc.	Oklahoma
Eric Mollman	Pentec Health Inc.	Oregon
Eric Mollman	Pentec Health Inc.	Pennsylvania
Eric Mollman	Pentec Health Inc.	Rhode Island
Eric Mollman	Pentec Health Inc.	South Carolina
Eric Mollman	Pentec Health Inc.	South Dakota
Eric Mollman	Pentec Health Inc.	Tennessee
Eric Mollman	Pentec Health Inc.	Texas
Eric Mollman	Pentec Health Inc.	Utah
Eric Mollman	Pentec Health Inc.	Vermont
Eric Mollman	Pentec Health Inc.	Virginia
Eric Mollman	Pentec Health Inc.	Washington
Eric Mollman	Pentec Health Inc.	West Virginia

Eric Mollman	Pentec Health Inc.	Wisconsin
Eric Mollman	Pentec Health Inc.	Wyoming
	Pinnacle Treatment Centers – Aegis Treatment	
Eric Mollman	Centers	California
	Pinnacle Treatment Centers – Aegis Treatment	
Eric Mollman	Centers	California
	Pinnacle Treatment Centers – Aegis Treatment	
Eric Mollman	Centers	California
	Pinnacle Treatment Centers – Aegis Treatment	
Eric Mollman	Centers	California
	Pinnacle Treatment Centers – Aegis Treatment	
Eric Mollman	Centers	California
Frie Mellmann	Pinnacle Treatment Centers – Aegis Treatment	California
Eric Mollman	Centers	California
	Pinnacle Treatment Centers – Aegis Treatment	
Eric Mollman	Centers	California
	Pinnacle Treatment Centers – Aegis Treatment	
Eric Mollman	Centers	California
	Pinnacle Treatment Centers – Aegis Treatment	
Eric Mollman	Centers	California
	Pinnacle Treatment Centers – Aegis Treatment	
Eric Mollman	Centers	California
	Pinnacle Treatment Centers – Aegis Treatment	
Eric Mollman	Centers	California
	Pinnacle Treatment Centers – Aegis Treatment	
Eric Mollman	Centers	California
	Pinnacle Treatment Centers – Aegis Treatment	
Eric Mollman	Centers	California
	Pinnacle Treatment Centers – Aegis Treatment	
Eric Mollman	Centers	California
	Pinnacle Treatment Centers – Aegis Treatment	
Eric Mollman	Centers	California
	Pinnacle Treatment Centers – Aegis Treatment	
Eric Mollman	Centers	California
	Pinnacle Treatment Centers – Aegis Treatment	
Eric Mollman	Centers	California
	Pinnacle Treatment Centers – Aegis Treatment	
Eric Mollman	Centers	California
	Pinnacle Treatment Centers – Aegis Treatment	
Eric Mollman	Centers	California
Evia Mallusaus	Pinnacle Treatment Centers – Aegis Treatment	California
Eric Mollman	Centers Dinnacle Treatment Centers Aggis Treatment	California
Enia Maller	Pinnacle Treatment Centers – Aegis Treatment	Californi
Eric Mollman	Centers Dinnado Trastment Centers Aggis Trastment	California
Fui a N A a Hara	Pinnacle Treatment Centers – Aegis Treatment	California
Eric Mollman	Centers Dinnacle Treatment Centers Aggis Treatment	California
Evia NA allua - :-	Pinnacle Treatment Centers – Aegis Treatment	California
Eric Mollman	Centers	California

	Pinnacle Treatment Centers – Aegis Treatment	
Eric Mollman	Centers	California
	Pinnacle Treatment Centers – Aegis Treatment	
Eric Mollman	Centers	California
	Pinnacle Treatment Centers – Aegis Treatment	
Eric Mollman	Centers	California
Eric Wollman	Pinnacle Treatment Centers – Aegis Treatment	Camorina
Eric Mollman	Centers	California
	Pinnacle Treatment Centers – Aegis Treatment	
Eric Mollman	Centers	California
Eric Wollman	Pinnacle Treatment Centers – Aegis Treatment	Camerina
Eric Mollman	Centers	California
Zilo Wominan	Pinnacle Treatment Centers – Aegis Treatment	- Camerina
Eric Mollman	Centers	California
	Pinnacle Treatment Centers – Aegis Treatment	
Eric Mollman	Centers	California
	Pinnacle Treatment Centers – Aegis Treatment	
Eric Mollman	Centers	California
	Pinnacle Treatment Centers – Aegis Treatment	eamerina .
Eric Mollman	Centers	California
	Pinnacle Treatment Centers – Aegis Treatment	
Eric Mollman	Centers	California
	Pinnacle Treatment Centers – Aegis Treatment	
Eric Mollman	Centers	California
	Pinnacle Treatment Centers – Aegis Treatment	
Eric Mollman	Centers	California
	Pinnacle Treatment Centers – Aegis Treatment	
Eric Mollman	Centers	California
	Pinnacle Treatment Centers – Aegis Treatment	
Eric Mollman	Centers	California
	Pinnacle Treatment Centers – Aegis Treatment	
Eric Mollman	Centers	California
	Pinnacle Treatment Centers – Aegis Treatment	
Eric Mollman	Centers	California
	Pinnacle Treatment Centers – Aegis Treatment	
Eric Mollman	Centers	Georgia
	Pinnacle Treatment Centers – Aegis Treatment	
Eric Mollman	Centers	Georgia
	Pinnacle Treatment Centers – HealthQwest Frontiers,	
Eric Mollman	LLC	Georgia
	Pinnacle Treatment Centers – HealthQwest Frontiers,	
Eric Mollman	LLC	Georgia
	Pinnacle Treatment Centers – HealthQwest Frontiers,	
Eric Mollman	LLC	Georgia
5	Pinnacle Treatment Centers –	
Eric Mollman	HealthQwest LLC	Indiana

	Pinnacle Treatment Centers –	
Eric Mollman	HealthQwest LLC	Indiana
Eric Mollman	Pinnacle Treatment Centers – Recovery Works	Indiana
Eric Mollman	Pinnacle Treatment Centers – Recovery Works	Indiana
Eric Mollman	Pinnacle Treatment Centers – Recovery Works	Indiana
Eric Mollman	Pinnacle Treatment Centers – Recovery Works	Kentucky
Eric Mollman	Pinnacle Treatment Centers – Recovery Works	Kentucky
Eric Mollman	Pinnacle Treatment Centers – Recovery Works	Kentucky
Eric Mollman	Pinnacle Treatment Centers – Recovery Works	Kentucky
Eric Mollman	Pinnacle Treatment Centers – Recovery Works	Kentucky
Eric Mollman	Pinnacle Treatment Centers – Recovery Works Pinnacle Treatment Centers – Recovery Works	Kentucky
		, , , , , , , , , , , , , , , , , , ,
Eric Mollman	Pinnacle Treatment Centers – Recovery Works	Kentucky
Eric Mollman	Pinnacle Treatment Centers – Recovery Works	Kentucky
Eric Mollman	Pinnacle Treatment Centers – Recovery Works	Kentucky
Eric Mollman	Pinnacle Treatment Centers – Recovery Works	Kentucky
Eric Mollman	Pinnacle Treatment Centers – Recovery Works	Kentucky
Eric Mollman	Pinnacle Treatment Centers – Recovery Works	Kentucky
Eric Mollman	Pinnacle Treatment Centers – Recovery Works	Ohio
Eric Mollman	Pinnacle Treatment Centers – Recovery Works	Ohio
Eric Mollman	Pinnacle Treatment Centers – Recovery Works	Kentucky
Eric Mollman	Pinnacle Treatment Centers – Recovery Works	Kentucky
	Pinnacle Treatment Centers – Daviess Treatment	
Eric Mollman	Services	Kentucky
Eric Mollman	Pinnacle Treatment Centers – Georgetown Medical	Kentucky
Eric Mollman	Pinnacle Treatment Centers – NKY Med Clinic LLC	Kentucky
Eric Mollman	Pinnacle Treatment Centers – Simpson Treatment –	New Jersey
Eric Mollman	Pinnacle Treatment Centers – Western KY Medical	New Jersey
	Pinnacle Treatment Centers – Delaware Valley	
Eric Mollman	Medical	New Jersey
Eric Mollman	Pinnacle Treatment Centers – Hamilton Treatment	New Jersey
	Pinnacle Treatment Centers – Lacey Treatment	
Eric Mollman	Services	New Jersey
Eric Mollman	Pinnacle Treatment Centers – Middletown Medical	New Jersey
Frie Mallacea	Disposale Treatment Content Content Madical Comisses	Nov. Iorgan
Eric Mollman	Pinnacle Treatment Centers –Ocean Medical Services	New Jersey
Eric Mollman	Pinnacle Treatment Centers – Ocean Monmouth Care	New Jersey
Eric Mollman	Pinnacle Treatment Centers – Stateline Medical	New Jersey
Eric Mollman	Pinnacle Treatment Centers – Suboxone Services	New Jersey
Eric Mollman	Pinnacle Treatment Centers – Suboxone Services	New Jersey
Eric Mollman	Pinnacle Treatment Centers – Suboxone Services Pinnacle Treatment Centers – Suboxone Services	New Jersey
Eric Mollman	Pinnacle Treatment Centers – Suboxone Services Pinnacle Treatment Centers – Suboxone Services	· · · · · · · · · · · · · · · · · · ·
		New Jersey
Eric Mollman	Pinnacle Treatment Centers – Suboxone Services Pinnacle Treatment Centers – Vineland Treatment	Ohio
Eric Mollman	Services	Ohio
LITE IVIOIIIIIdii) SET VICES	Onio

	Pinnacle Treatment Centers – Akron Treatment	
Eric Mollman	Services	Ohio
	Pinnacle Treatment Centers – Athens Treatment	
Eric Mollman	Services	Ohio
	Pinnacle Treatment Centers – Brilliant Treatment	
Eric Mollman	Services	Ohio
	Pinnacle Treatment Centers – Covedale Treatment	
Eric Mollman	Services	Ohio
	Pinnacle Treatment Centers – Dayton Treatment	
Eric Mollman	Services	Ohio
	Pinnacle Treatment Centers – Elyria Treatment	
Eric Mollman	Services	Ohio
	Pinnacle Treatment Centers – Findlay Treatment	
Eric Mollman	Services	Ohio
	Pinnacle Treatment Centers – Hamilton Treatment	
Eric Mollman	Services	Ohio
	Pinnacle Treatment Centers – Marion Treatment	
Eric Mollman	Services	Ohio
	Pinnacle Treatment Centers – Milford Treatment	
Eric Mollman	Services Pinnacle Treatment Centers – Painsville Treatment	Ohio
Fuis NAsiliassas		Oh:
Eric Mollman	Services	Ohio
	Pinnacle Treatment Centers – Sandusky Treatment	
Eric Mollman	Services	Ohio
	Pinnacle Treatment Centers – Solon Treatment	
Eric Mollman	Services	Ohio
	Pinnacle Treatment Centers – Toledo Treatment	
Eric Mollman	Services	Ohio
Eric Mollman	Pinnacle Treatment Centers – Alliance Medical	Pennsylvania
Eric Mollman	Pinnacle Treatment Centers – Alliance Medical	Pennsylvania
	Pinnacle Treatment Centers – Alliance Medical	
Eric Mollman	Services	Pennsylvania
Fuir NA allusa u	Pinnacle Treatment Centers – Alliance Medical	Danie a decaria
Eric Mollman	Services	Pennsylvania
	Pinnacle Treatment Centers – Hanover Treatment	
Eric Mollman	Services	Pennsylvania
	Pinnacle Treatment Centers – Hazleton Treatment	
Eric Mollman	Services	Pennsylvania
Eric Mollman	Pinnacle Treatment Centers – Miners Medical	Pennsylvania
Eric Mollman	Pinnacle Treatment Centers – Mount Pocono Medical	Pennsylvania
Life Wollingto		T Cimisyivama
Eric Mollman	Pinnacle Treatment Centers – Northeast Family Healthcare	Donnsylvania
Eric Moliman	nealtricare	Pennsylvania
Eric Mollman	Pinnacle Treatment Centers – State College Medical	Pennsylvania
	Pinnacle Treatment Centers – Summit Treatment	
Eric Mollman	Services	Virginia

	Dinnado Trootment Contena Cula Trootment	
Frie Mellmer	Pinnacle Treatment Centers – Culpeper Treatment	Virginia
	Services	Virginia
	Services	Vii-i-
Eric Mollman	Pinnacle Treatment Centers – FCCR	Virginia
Eric Mollman	Pinnacle Treatment Centers – FCCR	Virginia
ETIC IVIOIIITIAII		Virginia
Eric Mollman	Pinnacle Treatment Centers – Leesburg Treatment Services	Virginia
		Virginia
	Services Pinnacle Treatment Centers – Martinsville Treatment	
Eric Mollman	Services	Virginia
	Pinnacle Treatment Centers – Leesburg Treatment	Virginia
	Services	Virginia
Life ivioliliali	Pinnacle Treatment Centers – Leesburg Treatment	virginia
Eric Mollman	Services	Virginia
	Pinnacle Treatment Centers – Pinnacle Treatment	viigiilia
Eric Mollman	Services of Roanoke, LC	Virginia
	Pinnacle Treatment Centers – Pinnacle Treatment	
Eric Mollman	Services of Roanoke, LC	Virginia
Timothy O'Rourke	Ascension Complete - Centene	Alabama
Timothy O'Rourke	Ascension Complete - Centene	Florida
Timothy O'Rourke	Ascension Complete - Centene	Illinois
Timothy O'Rourke	Ascension Complete - Centene	Indiana
Timothy O'Rourke	Ascension Complete - Centene	Kansas
Timothy O'Rourke	Ascension Complete - Centene	Michigan
Timothy O'Rourke	Ascension Complete - Centene	Hawaii
Timothy O'Rourke	Ascension Complete - Centene	Maryland
Timothy O'Rourke	Ascension Complete - Centene	Maine
David Schuppan	Professional Health Care Network	Arizona
David Schuppan	Professional Health Care Network	New Mexico
David Schuppan	HomeFree Pharmacy Services	Colorado
David Schuppan	HomeFree Pharmacy Services	Louisiana
David Schuppan	HomeFree Pharmacy Services	Missouri
David Schuppan	HomeFree Pharmacy Services	North Carolina
David Schuppan	HomeFree Pharmacy Services	Pennsylvania
David Schuppan	HomeFree Pharmacy Services	New Jersey
David Schuppan	HomeFree Pharmacy Services	Vermont
David Schuppan	HomeFree Pharmacy Services	Rhode Island
David Schuppan	HomeFree Pharmacy Services	Maryland
David Schuppan	HomeFree Pharmacy Services	Delaware
David Schuppan	Mission Healthcare – Healthy Living at Home	Arizona
David Schuppan	Mission Healthcare – Healthy Living at Home	California
David Schuppan	Mission Healthcare – Healthy Living at Home	California
David Schuppan	Mission Healthcare – Healthy Living at Home	California
David Schuppan	Mission Healthcare – Healthy Living at Home	California
David Schuppan	Mission Healthcare – Healthy Living at Home	California
David Schuppan	Mission Healthcare – Healthy Living at Home	California

David Schuppan	Mission Healthcare – Healthy Living at Home	California
David Schuppan	Mission Healthcare – Healthy Living at Home	California
David Schuppan	Mission Healthcare – Healthy Living at Home	California
David Schuppan	Mission Healthcare – Healthy Living at Home	NV
David Schuppan	Mission Healthcare – Healthy Living at Home	OR
David Schuppan	Mission Healthcare – Healthy Living at Home	OR
David Schuppan	Mission Healthcare – Healthy Living at Home	OR
David Schuppan	Mission Healthcare – Healthy Living at Home	WA
• • • • • • • • • • • • • • • • • • • •	Mission Healthcare – Moniker Hospice	California
David Schuppan David Schuppan	Mission Healthcare – Moniker Hospice	California
David Schuppan	Mission Healthcare – Moniker Hospice	California
David Schuppan	Mission Healthcare – Moniker Hospice	California
David Schuppan	Mission Healthcare – Moniker Hospice	California
David Schuppan	Mission Healthcare – Moniker Hospice	California
David Schuppan	Mission Healthcare – Moniker Hospice	California
David Schuppan	Mission Healthcare – Moniker Hospice	California
David Schuppan	Mission Healthcare – Moniker Hospice	UT
David Schuppan	Mission Healthcare – Mission Home Health	California
· '	Mission Healthcare – Mission Home Health	California
David Schuppan	Mission Healthcare – Mission Home Health	California
David Schuppan	Mission Healthcare – Mission Home Health	California
David Schuppan David Schuppan	Mission Healthcare – Mission Home Health	California
David Schuppan	Mission Healthcare – Mission Home Health	California
David Schuppan	Mission Healthcare – Mission Home Health	California
David Schuppan	Mission Healthcare – Mission Home Health	California
David Schuppan	Mission Healthcare – Corporate Headquarters	California
David Schuppan	Mission Healthcare – Advanced Healthcare Services	California
David Schuppan	Mission Healthcare – Hands of Hope	Idaho
David Schuppan	Mission Healthcare – Hands of Hope	Idaho
David Schuppan	Mission Healthcare – Tender Care Hospice	Idaho
David Schuppan	Mission Healthcare – Tender Care	Idaho
David Schuppan	Mission Healthcare – OneCare Home Health	Idaho
David Schuppan	Mission Healthcare – Sun Tree Hospice	Idaho
David Schuppan	Mission Healthcare – Sun Tree Home Health	Idaho
David Schuppan	Rock Dental Brands	Arkansas
David Schuppan	Rock Dental Brands	Tennessee
David Schuppan	Rock Dental Brands	Missouri
David Schuppan	Agape Care	South Carolina
David Schuppan	Agape Care	Georgia
David Schuppan	St. Croix Hospice	Illinois
David Schuppan	St. Croix Hospice	lowa
David Schuppan		Kansas
	St. Croix Hospice	Missouri
David Schuppan	St. Croix Hospice	Minnesota
David Schuppan	St. Croix Hospice	
David Schuppan	St. Croix Hospice	Missouri
David Schuppan	St. Croix Hospice	New Hampshire
David Schuppan	St. Croix Hospice	South Dakota

David Cahunnan	Ct. Craix Haspisa	Wisconsin
David Schuppan	St. Croix Hospice	
David Schuppan	Restorix Health	Arkansas
David Schuppan	Restorix Health	Kansas
David Schuppan	Restorix Health	Missouri
David Schuppan	Restorix Health	Oklahoma
David Schuppan	Restorix Health	Texas
David Schuppan	PurFoods	Iowa
David Schuppan	QualDerm Partners	Delaware
David Schuppan	QualDerm Partners	Georgia
David Schuppan	QualDerm Partners	New Jersey
David Schuppan	QualDerm Partners	North Carolina
David Schuppan	QualDerm Partners	Ohio
David Schuppan	QualDerm Partners	Pennsylvania
David Schuppan	QualDerm Partners	South Carolina
David Schuppan	QualDerm Partners	Tennessee
David Schuppan	QualDerm Partners	Virginia
David Schuppan	US Renal Care	Alabama
David Schuppan	US Renal Care	Arkansas
David Schuppan	US Renal Care	Arizona
David Schuppan	US Renal Care	California
David Schuppan	US Renal Care	Colorado
David Schuppan	US Renal Care	Connecticut
David Schuppan	US Renal Care	Delaware
David Schuppan	US Renal Care	Florida
David Schuppan	US Renal Care	Georgia
David Schuppan	US Renal Care	Idaho
David Schuppan	US Renal Care	Indiana
David Schuppan	Homecare Holdings, LLC	Florida
David Schuppan	Homecare Holdings, LLC	Florida
David Schuppan	Homecare Holdings, LLC	Florida
David Schuppan	Homecare Holdings, LLC	Florida
David Schuppan	Homecare Holdings, LLC	Florida
David Schuppan	Homecare Holdings, LLC	Florida
David Schuppan	Homecare Holdings, LLC	Florida
David Schuppan	Homecare Holdings, LLC	Florida
David Schuppan	Homecare Holdings, LLC	Florida
David Schuppan	Homecare Holdings, LLC	Florida
David Schuppan	Homecare Holdings, LLC	Florida
David Schuppan	Homecare Holdings, LLC	Florida
David Schuppan	Homecare Holdings, LLC	Florida
• • • • • • • • • • • • • • • • • • • •	-	
David Schuppan	Homecare Holdings, LLC	Florida
David Schuppan	Homecare Holdings, LLC	Florida
David Schuppan	Homecare Holdings, LLC	Florida
David Schuppan	Homecare Holdings, LLC	Florida
David Schuppan	Options Health Home	Florida
David Schuppan	At Home Healthcare	Texas
David Schuppan	At Home Healthcare	Texas

David Schuppan	At Home Healthcare	Texas
David Schuppan	At Home Healthcare	Texas
David Schuppan	At Home Healthcare	Texas
David Schuppan	At Home Healthcare	Texas
David Schuppan	At Home Healthcare	Texas
David Schuppan	At Home Healthcare	Texas
David Schuppan	At Home Healthcare	Texas
David Schuppan	At Home Healthcare	Texas
David Schuppan	At Home Healthcare	Texas
David Schuppan	At Home Healthcare	Texas
Help at Home Affiliations	Statewide Healthcare Services, LLC dba Help at Home	Alabama
Help at Home Affiliations	Statewide Healthcare Services, LLC dba Help at Home	Alabama
Help at Home Affiliations	Altrus, LLC dba Help at Home	Georgia
Help at Home Affiliations	Coastal Home Care, LLC dba Help at Home	Illinois
Help at Home Affiliations	Help at Home, LLC	Indiana
Help at Home Affiliations	Adaptive Nursing and Healthcare Services, LLC	Indiana
Help at Home Affiliations	Help at Home, LLC dba Help at Home Skilled Care	Indiana
Help at Home Affiliations	Help at Home, LLC dba Help at Home Skilled Care	Indiana
Help at Home Affiliations	Adaptive Hospice, LLC	Indiana
Help at Home Affiliations	Help at Home, LLC	Indiana
Help at Home Affiliations	Statewide Healthcare Services, LLC dba Help at Home	Minnesota
Help at Home Affiliations	Excel Companion Care, LLC dba Help at Home	Pennsylvania

CON 222102 OALTC Attachment C

Change of Ownership
NAE EDISON, LLC d/b/a EDISON HOME HEALTH CARE/CONCIERGE LIVING
Character and Competence Staff Report
Project# 222102

Attachment C - Workforce Review

1. What is the current availability of professional/paraprofessional workers to staff your program? Who are the competing employers? How do you propose to successfully compete? Include training, recruitment, and transportation strategies. How do you coordinate with the Department of Labor or any other local workforce initiatives?

Edison Response:

NAE Edison LLC (DBA Edison Home Health Care, or "Edison") has a strong track record of hiring and retaining home health aides and personal care aides (together, "HHAs") to sufficiently staff its programs to meet the needs of its patient caseload and provide high quality care. NY CHOW - DOH RFAI About LHCSA Staffing Edison's operations are concentrated in the 5 boroughs of New York City which are dense geographies with numerous home care and health care providers, as well as other competing employers. When hiring HHAs and administrative staff, Edison is often competing against providers of personal care services, other health care organizations, such as hospitals and health care facilities, and employers in other industries with similar pay. Despite these competing employers within the same market, Edison has had success identifying, recruiting and retaining HHAs who, in addition to seeking competitive compensation and benefits, are often attracted to inhome care due to the rewarding impact associated with the work and the flexibility that the hourly, patientcentric work offers. To attract and retain employees, Edison offers competitive base wages and strong benefit programs, including major medical and MEC offerings, supplemental benefit options (e.g., dental, vision, dependent care, pharmacy benefits, flex cards which can be used for, among other benefits, transit costs, etc.), paid time off, paid sick and safe leave, paid holidays, paid new hire orientation, and 14 hours of paid annual inservice training (2 paid hours above state requirements). Administrative employees also have access to retirement programs. Edison expects to make retirement programs available to HHAs before the end of 2023. Edison also offers hybrid in-person / virtual in-service training options to ensure ease of access for its staff. Edison has eight (8) strategically located office locations within its service areas across the state of New York. Within the five boroughs, these offices are located in close proximity to public transportation to support ease of access for its employees. Edison also makes a concerted effort to optimize patient staffing based on each HHA's preferred geography to both reduce commute time and align patients with HHAs from similar neighborhoods. Edison uses a number of methods to identify potential hires, including a dedicated field recruiting team, job postings on third party hiring sites (e.g., Indeed), long-term relationships with HHA training schools, community outreach and job fairs, HHA focused community initiatives and investments (e.g., annual fundraiser to provide back-to-school supplies to HHAs and local schools), and word of mouth referrals. Edison has built an optimized, digital application process to facilitate seamless applications and expedite its ability to onboard potential new hires. Through its effective and sustained recruiting, hiring and retention efforts, Edison has been able to maintain sufficient staffing of patient cases, minimize missed and cancelled visits, and sustain its commitment to providing high-quality care to its patients.

CON 222102 OALTC Attachment C(cont.)

Change of Ownership NAE EDISON, LLC d/b/a EDISON HOME HEALTH CARE/CONCIERGE LIVING Character and Competence Staff Report Project# 222102

2. What impact will the initiation/expansion of your program have on the workforce or other health care providers in the community? How will you minimize any adverse impact?

Edison Response:

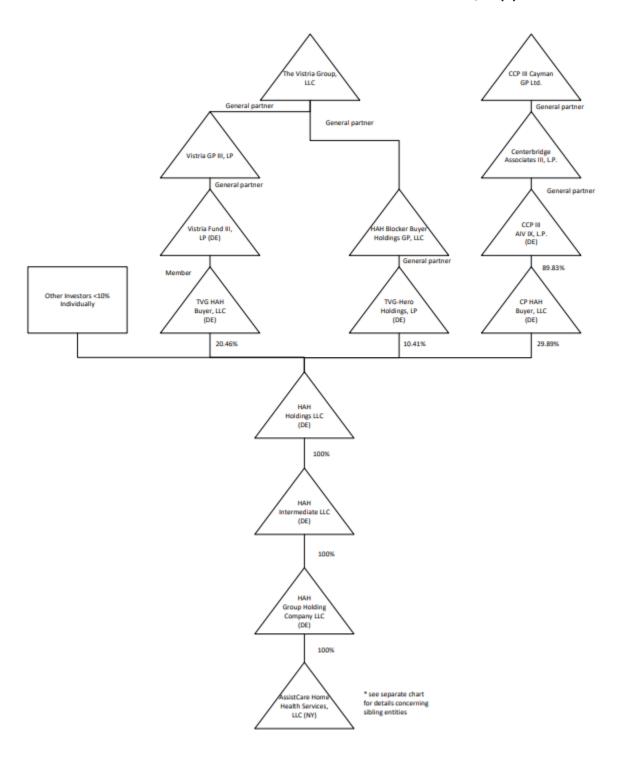
There is no expectation of adverse impact to the workforce of Edison due to the change of ownership to Help at Home. Help at Home is the largest national provider of high-quality, personal home care services in the US and offers competitive wages, robust benefits and training, and opportunities for HHA career advancement. Help at Home has established itself as a leader in effectively recruiting and retaining employees, and has a track-record of making significant investments in workforce-focused initiatives as set forth in greater detail in the response to Question 3 below.

3. What measures will you adopt to promote retention of specific categories of your workforce?

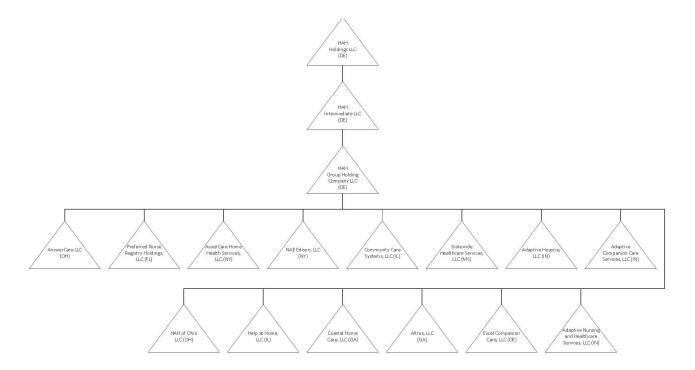
Edison Response:

Help at Home will seek to leverage its market-leading expertise in hiring and retaining HHA workforces to build on the existing, proven recruiting and retention practices of Edison. Help at Home has made significant investments in tools and programs to support its workforce, including initiatives such as reward and recognition programs, enriched benefit offerings, including access to retirement plans and an Employee Assistance Program, monthly employee satisfaction surveys, formalized new hire outreach at key post-hire milestones (first shift, 1 week post-hire, 2 weeks post-hire), deployment of a robust application tool and onboarding model to transform the HHA candidate hiring experience, and a Community Foundation which is a 503(c)(3) not-for-profit organization established to provide financial support to those in need within Help at Home's workforce. As soon as it is able, Help at Home expects to evaluate the viability of deploying its suite of recruiting and retention programs to support the workforces of Edison.

<u>Attachment A – Post Organizational Chart – Page 1</u> EXEMPT FROM FOIL DISCLOSURE PURSUANT TO POL § 87(2)



Attachment A - Post Organizational Chart - Page 2



¹ **Note**: The previously submitted proposed organizational chart included an error. HAH Blocker Buyer Holdings GP, LLC was inadvertently included as the GP of TVG-Hero Holdings, LP. Instead, Vistria GP III, LP is the GP of TVG-Hero Holdings, LP. In addition, and as discussed herein, HAH Holdings Management Holdco, LLC now owns a greater than 10% interest in the Licensed Entity and has been included in this revised organizational chart.

Attachment B - Health Facility Interests CON: 222195

Patrick Conway Bite Cross Blue Shield of North Carolina North Carolina Jeremy Gelber GoHealth Jeremy Gelber GoHealth Jeremy Gelber GoHealth Jeremy Gelber Jeremy Gelber GoHealth Jeremy Gelber Jeremy Gelber GoHealth Jeremy Gelber Jeremy Gelber Jeremy Gelber Sevita Health So States Christopher Hocevar Christopher Hocevar Christopher Hocevar Cigna Healthcare of Arizona, Inc. Christopher Hocevar Cigna National Health Insurance Company Alaska Christopher Hocevar Cigna National Health Insurance Company Arizona Christopher Hocevar Cigna National Health Insurance Company Colorado Christopher Hocevar Cigna National Health Insurance Company Maryland Christopher Hocevar Cigna National Health Insurance Company Michigan Christophe	Name	Affiliation	State
Patrick Conway Blue Cross Blue Shield of North Carolina Jeremy Gelber GoHealth Jeremy Gelber Sovita Health Jeremy Gelber Sovita Health Jeremy Gelber Sovita Health So States Christopher Hocevar Sevita Christopher Hocevar Cigna Health Carolina Least Insurance Company Alaska Christopher Hocevar Cigna National Health Insurance Company Alabama Christopher Hocevar Cigna National Health Insurance Company Arkansas Christopher Hocevar Cigna National Health Insurance Company Arkansas Christopher Hocevar Cigna National Health Insurance Company Arkansas Christopher Hocevar Cigna National Health Insurance Company Colorado Christopher Hocevar Cigna National Health Insurance Company Colorado Christopher Hocevar Cigna National Health Insurance Company Colorado Christopher Hocevar Cigna National Health Insurance Company Connecticut Christopher Hocevar Cigna National Health Insurance Company Delaware Christopher Hocevar Cigna National Health Insurance Company Connecticut Christopher Hocevar Cigna National Health Insurance Company Delaware Christopher Hocevar Cigna National Health Insurance Company Georgia Christopher Hocevar Cigna National Health Insurance Company Hawaii Christopher Hocevar Cigna National Health Insurance Company Idaho Christopher Hocevar Cigna National Health Insurance Company Massachusetts Christopher Hocevar Cigna National Health Insurance Company Massachusetts Christopher Hocevar Cigna National Health Insurance Company Missouri Christopher Hocevar Cigna National Health Insurance Company Missouri Christopher Hoce			·
Jeremy Gelber GoHealth Illinois Jeremy Gelber GoHealth North Carolina Jeremy Gelber GoHealth Utah Jeremy Gelber GoHealth Utah Jeremy Gelber Sevita Health So States Christopher Hocevar Help at Home So States Christopher Hocevar Help at Home So States Christopher Hocevar Cigna Healthcare of Arizona, Inc. Arizona Arizona Christopher Hocevar Cigna Haticoral Health Insurance Company Alaska Christopher Hocevar Cigna National Health Insurance Company Alashama Arizona Christopher Hocevar Cigna National Health Insurance Company Arkansas Christopher Hocevar Cigna National Health Insurance Company Arizona Christopher Hocevar Cigna National Health Insurance Company Arizona Christopher Hocevar Cigna National Health Insurance Company Colorado Christopher Hocevar Cigna National Health Insurance Company Colorado Christopher Hocevar Cigna National Health Insurance Company Connecticut Christopher Hocevar Cigna National Health Insurance Company Connecticut Christopher Hocevar Cigna National Health Insurance Company Delaware Christopher Hocevar Cigna National Health Insurance Company Delaware Christopher Hocevar Cigna National Health Insurance Company Georgia Christopher Hocevar Cigna National Health Insurance Company Georgia Christopher Hocevar Cigna National Health Insurance Company Illinois Christopher Hocevar Cigna National Health Insurance Company Maryland Christopher Hocevar Cigna National Health Insurance Company Maryland Christopher Hocevar Cigna National Health Insurance Company Minnesota Christopher	•		
Jeremy Gelber GoHealth Utah Utah Jeremy Gelber GoHealth Utah Utah Jeremy Gelber GoHealth Utah Utah Utah Jeremy Gelber Sevita Health So States So States Christopher Hocevar Help at Home So States Massachusetts Christopher Hocevar Sevita Massachusetts Christopher Hocevar Cigna Healthcare of Arizona, Inc. Arizona Arizona Christopher Hocevar Cigna National Health Insurance Company Alaska Christopher Hocevar Cigna National Health Insurance Company Arkansas Christopher Hocevar Cigna National Health Insurance Company Arkansas Christopher Hocevar Cigna National Health Insurance Company Arizona Christopher Hocevar Cigna National Health Insurance Company Colorado Christopher Hocevar Cigna National Health Insurance Company Colorado Christopher Hocevar Cigna National Health Insurance Company Colorado Christopher Hocevar Cigna National Health Insurance Company Connecticut Christopher Hocevar Cigna National Health Insurance Company Connecticut Christopher Hocevar Cigna National Health Insurance Company Delaware Christopher Hocevar Cigna National Health Insurance Company Florida Christopher Hocevar Cigna National Health Insurance Company Georgia Christopher Hocevar Cigna National Health Insurance Company Georgia Christopher Hocevar Cigna National Health Insurance Company Idaho Christopher Hocevar Cigna National Health Insurance Company Massachusetts Christopher Hocevar Cigna National Health Insurance Company Massachusetts Christopher Hocevar Cigna National Health Insurance Company Massachusetts Christopher Hocevar Cigna National Health Insurance Company Missional Christopher Hocev	·		
Jeremy Gelber	•		
Jeremy Gelber	•		
Christopher Hocevar Sevita Massachusetts Christopher Hocevar Cigna Healthcare of Arizona, Inc. Christopher Hocevar Cigna National Health Insurance Company Alaska Christopher Hocevar Cigna National Health Insurance Company Alaska Christopher Hocevar Cigna National Health Insurance Company Arkansas Christopher Hocevar Cigna National Health Insurance Company Arkansas Christopher Hocevar Cigna National Health Insurance Company Arizona Christopher Hocevar Cigna National Health Insurance Company Arizona Christopher Hocevar Cigna National Health Insurance Company Colorado Christopher Hocevar Cigna National Health Insurance Company Colorado Christopher Hocevar Cigna National Health Insurance Company Connecticut Christopher Hocevar Cigna National Health Insurance Company Connecticut Christopher Hocevar Cigna National Health Insurance Company Delaware Christopher Hocevar Cigna National Health Insurance Company Florida Christopher Hocevar Cigna National Health Insurance Company Georgia Christopher Hocevar Cigna National Health Insurance Company Hawaii Christopher Hocevar Cigna National Health Insurance Company Hawaii Christopher Hocevar Cigna National Health Insurance Company Ilowa Christopher Hocevar Cigna National Health Insurance Company Ilowa Christopher Hocevar Cigna National Health Insurance Company Ilowa Christopher Hocevar Cigna National Health Insurance Company Illinois Christopher Hocevar Cigna National Health Insurance Company Kansas Christopher Hocevar Cigna National Health Insurance Company Massachusetts Christopher Hocevar Cigna National Health Insurance Company Massachusetts Christopher Hocevar Cigna National Health Insurance Company Missachusetts Christopher Hocevar Cigna National Health Insurance Company Massachusetts Christopher Hocevar Cigna National Health Insurance Company Michigan Christopher Hoce	•		
Christopher Hocevar Cigna National Health Insurance Company Alaska Christopher Hocevar Cigna National Health Insurance Company Alaska Christopher Hocevar Cigna National Health Insurance Company Arkansas Christopher Hocevar Cigna National Health Insurance Company Arizona Christopher Hocevar Cigna National Health Insurance Company Colorado Christopher Hocevar Cigna National Health Insurance Company Connecticut Christopher Hocevar Cigna National Health Insurance Company Connecticut Christopher Hocevar Cigna National Health Insurance Company Washington DC Christopher Hocevar Cigna National Health Insurance Company Delaware Christopher Hocevar Cigna National Health Insurance Company Florida Christopher Hocevar Cigna National Health Insurance Company Florida Christopher Hocevar Cigna National Health Insurance Company Georgia Christopher Hocevar Cigna National Health Insurance Company Hawaii Christopher Hocevar Cigna National Health Insurance Company Iowa Christopher Hocevar Cigna National Health Insurance Company Mansachusetts Christopher Hocevar Cigna National Health Insurance Company Kentucky Christopher Hocevar Cigna National Health Insurance Company Massachusetts Christopher Hocevar Cigna National Health Insurance Company Massachusetts Christopher Hocevar Cigna National Health Insurance Company Michigan Christopher Hocevar Cigna National Health Insuran	·		
Christopher Hocevar Cigna National Health Insurance Company Alaska Christopher Hocevar Cigna National Health Insurance Company Alaska Christopher Hocevar Cigna National Health Insurance Company Alaska Christopher Hocevar Cigna National Health Insurance Company Arkansas Christopher Hocevar Cigna National Health Insurance Company Arkansas Christopher Hocevar Cigna National Health Insurance Company California Christopher Hocevar Cigna National Health Insurance Company Colorado Christopher Hocevar Cigna National Health Insurance Company Connecticut Christopher Hocevar Cigna National Health Insurance Company Connecticut Christopher Hocevar Cigna National Health Insurance Company Washington DC Christopher Hocevar Cigna National Health Insurance Company Delaware Christopher Hocevar Cigna National Health Insurance Company Florida Christopher Hocevar Cigna National Health Insurance Company Georgia Christopher Hocevar Cigna National Health Insurance Company Hawaii Christopher Hocevar Cigna National Health Insurance Company Idaho Christopher Hocevar Cigna National Health Insurance Company Massachusetts Christopher Hocevar Cigna National Health Insurance Company Kansas Christopher Hocevar Cigna National Health Insurance Company Massachusetts Christopher Hocevar Cigna National Health Insurance Company Michigan Christopher Hocevar Cigna National	-		
Christopher Hocevar Cigna National Health Insurance Company Alabama Christopher Hocevar Cigna National Health Insurance Company Arkansas Christopher Hocevar Cigna National Health Insurance Company Arkansas Christopher Hocevar Cigna National Health Insurance Company Arizona Christopher Hocevar Cigna National Health Insurance Company Christopher Hocevar Cigna National Health Insurance Company Colorado Christopher Hocevar Cigna National Health Insurance Company Connecticut Christopher Hocevar Cigna National Health Insurance Company Ilmio Christopher Hocevar Cigna National Health Insurance Company Ilmio Christopher Hocevar Cigna National Health Insurance Company Ilmiois Christopher Hocevar Cigna National Health Insurance Company Ilmiois Christopher Hocevar Cigna National Health Insurance Company Kansas Christopher Hocevar Cigna National Health Insurance Company Maryland Christopher Hocevar Cigna National Health Insurance Company Maryland Christopher Hocevar Cigna National Health Insurance Company Maine Christopher Hocevar Cigna National Health Insurance Company Minesota Christopher Hocevar Cigna National Health Insurance	•		
Christopher Hocevar Cigna National Health Insurance Company Arkansas Christopher Hocevar Cigna National Health Insurance Company Arizona Christopher Hocevar Cigna National Health Insurance Company Arizona Christopher Hocevar Cigna National Health Insurance Company Christopher Hocevar Cigna National Health Insurance Company Colorado Christopher Hocevar Cigna National Health Insurance Company Connecticut Christopher Hocevar Cigna National Health Insurance Company Connecticut Christopher Hocevar Cigna National Health Insurance Company Delaware Christopher Hocevar Cigna National Health Insurance Company Florida Christopher Hocevar Cigna National Health Insurance Company Georgia Christopher Hocevar Cigna National Health Insurance Company Georgia Christopher Hocevar Cigna National Health Insurance Company Iowa Christopher Hocevar Cigna National Health Insurance Company Iowa Christopher Hocevar Cigna National Health Insurance Company Idaho Christopher Hocevar Cigna National Health Insurance Company Illinois Christopher Hocevar Cigna National Health Insurance Company Kansas Christopher Hocevar Cigna National Health Insurance Company Kansas Christopher Hocevar Cigna National Health Insurance Company Kansas Christopher Hocevar Cigna National Health Insurance Company Kentucky Christopher Hocevar Cigna National Health Insurance Company Christopher Hocevar Cigna National Health Insurance Company Massachusetts Christopher Hocevar Cigna National Health Insurance Company Maryland Christopher Hocevar Cigna National Health Insurance Company Maryland Christopher Hocevar Cigna National Health Insurance Company Minnesota Christopher Hocevar Cigna National Health Insurance Company Morth Ca	·		
Christopher Hocevar Cigna National Health Insurance Company Arkansas Christopher Hocevar Cigna National Health Insurance Company Arizona Christopher Hocevar Cigna National Health Insurance Company California Christopher Hocevar Cigna National Health Insurance Company Colorado Christopher Hocevar Cigna National Health Insurance Company Connecticut Christopher Hocevar Cigna National Health Insurance Company Washington DC Christopher Hocevar Cigna National Health Insurance Company Delaware Christopher Hocevar Cigna National Health Insurance Company Florida Christopher Hocevar Cigna National Health Insurance Company Georgia Christopher Hocevar Cigna National Health Insurance Company Hawaii Christopher Hocevar Cigna National Health Insurance Company Iowa Christopher Hocevar Cigna National Health Insurance Company Idaho Christopher Hocevar Cigna National Health Insurance Company Illinois Christopher Hocevar Cigna National Health Insurance Company Illinois Christopher Hocevar Cigna National Health Insurance Company Kansas Christopher Hocevar Cigna National Health Insurance Company Kentucky Christopher Hocevar Cigna National Health Insurance Company Kentucky Christopher Hocevar Cigna National Health Insurance Company Massachusetts Christopher Hocevar Cigna National Health Insurance Company Massachusetts Christopher Hocevar Cigna National Health Insurance Company Massachusetts Christopher Hocevar Cigna National Health Insurance Company Maryland Christopher Hocevar Cigna National Health Insurance Company Minnesota Christopher Hocevar Cigna National Health Insurance Company Minnesota Christopher Hocevar Cigna National Health Insurance Company Minnesota Christopher Hocevar Cigna National Health Insurance Company Missouri Christopher Hocevar Cigna National Health Insurance Company Missouri Christopher Hocevar Cigna National Health Insurance Company Missouri Christopher Hocevar Cigna National Health Insurance Company Montana Christopher Hocevar Cigna National Health Insurance Company Montana Christopher Hocevar Cigna Nationa	-		
Christopher Hocevar Cigna National Health Insurance Company California Christopher Hocevar Cigna National Health Insurance Company Colorado Christopher Hocevar Cigna National Health Insurance Company Connecticut Christopher Hocevar Cigna National Health Insurance Company Connecticut Christopher Hocevar Cigna National Health Insurance Company Washington DC Christopher Hocevar Cigna National Health Insurance Company Delaware Christopher Hocevar Cigna National Health Insurance Company Delaware Christopher Hocevar Cigna National Health Insurance Company Florida Christopher Hocevar Cigna National Health Insurance Company Georgia Christopher Hocevar Cigna National Health Insurance Company Hawaii Christopher Hocevar Cigna National Health Insurance Company Idaho Christopher Hocevar Cigna National Health Insurance Company Illinois Christopher Hocevar Cigna National Health Insurance Company Kansas Christopher Hocevar Cigna National Health Insurance Company Kansas Christopher Hocevar Cigna National Health Insurance Company Kansas Christopher Hocevar Cigna National Health Insurance Company Louisiana Christopher Hocevar Cigna National Health Insurance Company Massachusetts Christopher Hocevar Cigna National Health Insurance Company Massachusetts Christopher Hocevar Cigna National Health Insurance Company Missouri Christopher Hocevar Cigna National Health Insurance Company Montana Christopher Hocevar Cigna National Health Insurance Company Montana Christopher Hocevar Cigna National H	-		
Christopher Hocevar Cigna National Health Insurance Company Colorado Christopher Hocevar Cigna National Health Insurance Company Colorado Christopher Hocevar Cigna National Health Insurance Company Connecticut Christopher Hocevar Cigna National Health Insurance Company Connecticut Christopher Hocevar Cigna National Health Insurance Company Illinois Christopher Hocevar Cigna National Health Insurance Company Illinois Christopher Hocevar Cigna National Health Insurance Company Illinois Christopher Hocevar Cigna National Health Insurance Company Kansas Christopher Hocevar Cigna National Health Insurance Company Kansas Christopher Hocevar Cigna National Health Insurance Company Christopher Hocevar Cigna National Health Insurance Company Christopher Hocevar Cigna National Health Insurance Company Massachusetts Christopher Hocevar Cigna National Health Insurance Company Maryland Christopher Hocevar Cigna National Health Insurance Company Maine Christopher Hocevar Cigna National Health Insurance Company Michigan Christopher Hocevar Cigna National Health Insurance Company Mississippi Christopher Hocevar Cigna National Health Insurance Company Montana Christopher Hocevar Cigna National Health Insurance Company Montana Christopher Hocevar Cigna National Health Insurance Company North Carolina Christopher Hocevar Cigna National Health Insurance Company North Carolina Christopher Hocevar Cigna National Health Insurance Company North Dakota	·		
Christopher Hocevar Cigna National Health Insurance Company Connecticut Christopher Hocevar Cigna National Health Insurance Company Washington DC Christopher Hocevar Cigna National Health Insurance Company Washington DC Christopher Hocevar Cigna National Health Insurance Company Delaware Christopher Hocevar Cigna National Health Insurance Company Florida Christopher Hocevar Cigna National Health Insurance Company Georgia Christopher Hocevar Cigna National Health Insurance Company Hawaii Christopher Hocevar Cigna National Health Insurance Company Hawaii Christopher Hocevar Cigna National Health Insurance Company Idaho Christopher Hocevar Cigna National Health Insurance Company Idaho Christopher Hocevar Cigna National Health Insurance Company Illinois Christopher Hocevar Cigna National Health Insurance Company Kansas Christopher Hocevar Cigna National Health Insurance Company Kentucky Christopher Hocevar Cigna National Health Insurance Company Louisiana Christopher Hocevar Cigna National Health Insurance Company Massachusetts Christopher Hocevar Cigna National Health Insurance Company Maryland Christopher Hocevar Cigna National Health Insurance Company Maryland Christopher Hocevar Cigna National Health Insurance Company Michigan Christopher Hocevar Cigna National Health Insurance Company Michigan Christopher Hocevar Cigna National Health Insurance Company Minnesota Christopher Hocevar Cigna National Health Insurance Company Missouri Christopher Hocevar Cigna National Health Insurance Company Missouri Christopher Hocevar Cigna National Health Insurance Company Missouri Christopher Hocevar Cigna National Health Insurance Company Mississippi Christopher Hocevar Cigna National Health Insurance Company Montana Christopher Hocevar Cigna National Health Insurance Company North Carolina Christopher Hocevar Cigna National	·		
Christopher Hocevar Cigna National Health Insurance Company Christopher Hocevar Cigna National Health Insurance Company Christopher Hocevar Cigna National Health Insurance Company Delaware Christopher Hocevar Cigna National Health Insurance Company Florida Christopher Hocevar Cigna National Health Insurance Company Georgia Christopher Hocevar Cigna National Health Insurance Company Christopher Hocevar Cigna National Health Insurance Company Hawaii Christopher Hocevar Cigna National Health Insurance Company Idaho Christopher Hocevar Cigna National Health Insurance Company Idaho Christopher Hocevar Cigna National Health Insurance Company Illinois Christopher Hocevar Cigna National Health Insurance Company Kansas Christopher Hocevar Cigna National Health Insurance Company Kentucky Christopher Hocevar Cigna National Health Insurance Company Christopher Hocevar Cigna National Health Insurance Company Massachusetts Christopher Hocevar Cigna National Health Insurance Company Maryland Christopher Hocevar Cigna National Health Insurance Company Maine Christopher Hocevar Cigna National Health Insurance Company Michigan Christopher Hocevar Cigna National Health Insurance Company Michigan Christopher Hocevar Cigna National Health Insurance Company Minnesota Christopher Hocevar Cigna National Health Insurance Company Missouri Christopher Hocevar Cigna National Health Insurance Company Montana Christopher Hocevar Cigna National Health Insurance Company North Carolina Christopher Hocevar Cigna National Health Insurance Company North Dakota Christopher Hocevar Cigna National Health Insurance Company North Dakota			
Christopher Hocevar Cigna National Health Insurance Company Delaware Christopher Hocevar Cigna National Health Insurance Company Florida Christopher Hocevar Cigna National Health Insurance Company Florida Christopher Hocevar Cigna National Health Insurance Company Georgia Christopher Hocevar Cigna National Health Insurance Company Hawaii Christopher Hocevar Cigna National Health Insurance Company Iowa Christopher Hocevar Cigna National Health Insurance Company Idaho Christopher Hocevar Cigna National Health Insurance Company Illinois Christopher Hocevar Cigna National Health Insurance Company Kansas Christopher Hocevar Cigna National Health Insurance Company Kentucky Christopher Hocevar Cigna National Health Insurance Company Kentucky Christopher Hocevar Cigna National Health Insurance Company Louisiana Christopher Hocevar Cigna National Health Insurance Company Massachusetts Christopher Hocevar Cigna National Health Insurance Company Maryland Christopher Hocevar Cigna National Health Insurance Company Maine Christopher Hocevar Cigna National Health Insurance Company Maine Christopher Hocevar Cigna National Health Insurance Company Michigan Christopher Hocevar Cigna National Health Insurance Company Michigan Christopher Hocevar Cigna National Health Insurance Company Missouri Christopher Hocevar Cigna National Health Insurance Company Missouri Christopher Hocevar Cigna National Health Insurance Company Missouri Christopher Hocevar Cigna National Health Insurance Company Montana Christopher Hocevar Cigna National Health Insurance Company North Carolina Christopher Hocevar Cigna National Health Insurance Company North Dakota			
Christopher Hocevar Cigna National Health Insurance Company Delaware Christopher Hocevar Cigna National Health Insurance Company Florida Christopher Hocevar Cigna National Health Insurance Company Georgia Christopher Hocevar Cigna National Health Insurance Company Hawaii Christopher Hocevar Cigna National Health Insurance Company Iowa Christopher Hocevar Cigna National Health Insurance Company Idaho Christopher Hocevar Cigna National Health Insurance Company Illinois Christopher Hocevar Cigna National Health Insurance Company Kansas Christopher Hocevar Cigna National Health Insurance Company Kentucky Christopher Hocevar Cigna National Health Insurance Company Kentucky Christopher Hocevar Cigna National Health Insurance Company Louisiana Christopher Hocevar Cigna National Health Insurance Company Massachusetts Christopher Hocevar Cigna National Health Insurance Company Maryland Christopher Hocevar Cigna National Health Insurance Company Maine Christopher Hocevar Cigna National Health Insurance Company Michigan Christopher Hocevar Cigna National Health Insurance Company Minnesota Christopher Hocevar Cigna National Health Insurance Company Minnesota Christopher Hocevar Cigna National Health Insurance Company Missouri Christopher Hocevar Cigna National Health Insurance Company Montana Christopher Hocevar Cigna National Health Insurance Company Montana Christopher Hocevar Cigna National Health Insurance Company North Carolina Christopher Hocevar Cigna National Health Insurance Company North Dakota Christopher Hocevar Cigna National Health Insurance Company North Dakota Christopher Hocevar Cigna National Health Insurance Company North Dakota	·		
Christopher Hocevar Cigna National Health Insurance Company Georgia Christopher Hocevar Cigna National Health Insurance Company Georgia Christopher Hocevar Cigna National Health Insurance Company Hawaii Christopher Hocevar Cigna National Health Insurance Company Iowa Christopher Hocevar Cigna National Health Insurance Company Idaho Christopher Hocevar Cigna National Health Insurance Company Illinois Christopher Hocevar Cigna National Health Insurance Company Kansas Christopher Hocevar Cigna National Health Insurance Company Kentucky Christopher Hocevar Cigna National Health Insurance Company Louisiana Christopher Hocevar Cigna National Health Insurance Company Massachusetts Christopher Hocevar Cigna National Health Insurance Company Maryland Christopher Hocevar Cigna National Health Insurance Company Maine Christopher Hocevar Cigna National Health Insurance Company Michigan Christopher Hocevar Cigna National Health Insurance Company Michigan Christopher Hocevar Cigna National Health Insurance Company Missouri Christopher Hocevar Cigna National Health Insurance Company Missouri Christopher Hocevar Cigna National Health Insurance Company Missouri Christopher Hocevar Cigna National Health Insurance Company Montana Christopher Hocevar Cigna National Health Insurance Company Montana Christopher Hocevar Cigna National Health Insurance Company North Carolina Christopher Hocevar Cigna National Health Insurance Company North Dakota Christopher Hocevar Cigna National Health Insurance Company North Dakota Christopher Hocevar Cigna National Health Insurance Company North Dakota	-		
Christopher Hocevar Cigna National Health Insurance Company Hawaii Christopher Hocevar Cigna National Health Insurance Company Iowa Christopher Hocevar Cigna National Health Insurance Company Idaho Christopher Hocevar Cigna National Health Insurance Company Illinois Christopher Hocevar Cigna National Health Insurance Company Illinois Christopher Hocevar Cigna National Health Insurance Company Kansas Christopher Hocevar Cigna National Health Insurance Company Kentucky Christopher Hocevar Cigna National Health Insurance Company Louisiana Christopher Hocevar Cigna National Health Insurance Company Massachusetts Christopher Hocevar Cigna National Health Insurance Company Maryland Christopher Hocevar Cigna National Health Insurance Company Maine Christopher Hocevar Cigna National Health Insurance Company Michigan Christopher Hocevar Cigna National Health Insurance Company Minnesota Christopher Hocevar Cigna National Health Insurance Company Missouri Christopher Hocevar Cigna National Health Insurance Company Missouri Christopher Hocevar Cigna National Health Insurance Company Missouri Christopher Hocevar Cigna National Health Insurance Company Montana Christopher Hocevar Cigna National Health Insurance Company North Carolina Christopher Hocevar Cigna National Health Insurance Company North Carolina Christopher Hocevar Cigna National Health Insurance Company North Dakota Christopher Hocevar Cigna National Health Insurance Company North Dakota	•		
Christopher Hocevar Cigna National Health Insurance Company Iowa Christopher Hocevar Cigna National Health Insurance Company Iowa Christopher Hocevar Cigna National Health Insurance Company Idaho Christopher Hocevar Cigna National Health Insurance Company Illinois Christopher Hocevar Cigna National Health Insurance Company Kansas Christopher Hocevar Cigna National Health Insurance Company Kentucky Christopher Hocevar Cigna National Health Insurance Company Louisiana Christopher Hocevar Cigna National Health Insurance Company Massachusetts Christopher Hocevar Cigna National Health Insurance Company Maryland Christopher Hocevar Cigna National Health Insurance Company Maine Christopher Hocevar Cigna National Health Insurance Company Michigan Christopher Hocevar Cigna National Health Insurance Company Minnesota Christopher Hocevar Cigna National Health Insurance Company Missouri Christopher Hocevar Cigna National Health Insurance Company Missouri Christopher Hocevar Cigna National Health Insurance Company Mississippi Christopher Hocevar Cigna National Health Insurance Company Montana Christopher Hocevar Cigna National Health Insurance Company North Carolina Christopher Hocevar Cigna National Health Insurance Company North Carolina Christopher Hocevar Cigna National Health Insurance Company North Dakota Christopher Hocevar Cigna National Health Insurance Company North Dakota	· · · · · · · · · · · · · · · · · · ·		
Christopher Hocevar Cigna National Health Insurance Company Idaho Christopher Hocevar Cigna National Health Insurance Company Idaho Christopher Hocevar Cigna National Health Insurance Company Illinois Christopher Hocevar Cigna National Health Insurance Company Kansas Christopher Hocevar Cigna National Health Insurance Company Kentucky Christopher Hocevar Cigna National Health Insurance Company Louisiana Christopher Hocevar Cigna National Health Insurance Company Massachusetts Christopher Hocevar Cigna National Health Insurance Company Maryland Christopher Hocevar Cigna National Health Insurance Company Maine Christopher Hocevar Cigna National Health Insurance Company Michigan Christopher Hocevar Cigna National Health Insurance Company Minnesota Christopher Hocevar Cigna National Health Insurance Company Missouri Christopher Hocevar Cigna National Health Insurance Company Missouri Christopher Hocevar Cigna National Health Insurance Company Mossissippi Christopher Hocevar Cigna National Health Insurance Company Montana Christopher Hocevar Cigna National Health Insurance Company North Carolina Christopher Hocevar Cigna National Health Insurance Company North Dakota Christopher Hocevar Cigna National Health Insurance Company North Dakota Christopher Hocevar Cigna National Health Insurance Company North Dakota	·		
Christopher Hocevar Cigna National Health Insurance Company Ildaho Christopher Hocevar Cigna National Health Insurance Company Illinois Christopher Hocevar Cigna National Health Insurance Company Kansas Christopher Hocevar Cigna National Health Insurance Company Kentucky Christopher Hocevar Cigna National Health Insurance Company Louisiana Christopher Hocevar Cigna National Health Insurance Company Massachusetts Christopher Hocevar Cigna National Health Insurance Company Maryland Christopher Hocevar Cigna National Health Insurance Company Maine Christopher Hocevar Cigna National Health Insurance Company Michigan Christopher Hocevar Cigna National Health Insurance Company Minnesota Christopher Hocevar Cigna National Health Insurance Company Missouri Christopher Hocevar Cigna National Health Insurance Company Mississippi Christopher Hocevar Cigna National Health Insurance Company Montana Christopher Hocevar Cigna National Health Insurance Company Montana Christopher Hocevar Cigna National Health Insurance Company North Carolina Christopher Hocevar Cigna National Health Insurance Company North Dakota Christopher Hocevar Cigna National Health Insurance Company North Dakota Christopher Hocevar Cigna National Health Insurance Company North Dakota			
Christopher Hocevar Cigna National Health Insurance Company Kansas Christopher Hocevar Cigna National Health Insurance Company Kentucky Christopher Hocevar Cigna National Health Insurance Company Louisiana Christopher Hocevar Cigna National Health Insurance Company Louisiana Christopher Hocevar Cigna National Health Insurance Company Massachusetts Christopher Hocevar Cigna National Health Insurance Company Maine Christopher Hocevar Cigna National Health Insurance Company Michigan Christopher Hocevar Cigna National Health Insurance Company Michigan Christopher Hocevar Cigna National Health Insurance Company Missouri Christopher Hocevar Cigna National Health Insurance Company Missouri Christopher Hocevar Cigna National Health Insurance Company Mississippi Christopher Hocevar Cigna National Health Insurance Company Montana Christopher Hocevar Cigna National Health Insurance Company North Carolina Christopher Hocevar Cigna National Health Insurance Company North Dakota Christopher Hocevar Cigna National Health Insurance Company North Dakota Christopher Hocevar Cigna National Health Insurance Company North Dakota Christopher Hocevar Cigna National Health Insurance Company North Dakota	-		
Christopher Hocevar Cigna National Health Insurance Company Kentucky Christopher Hocevar Cigna National Health Insurance Company Louisiana Christopher Hocevar Cigna National Health Insurance Company Louisiana Christopher Hocevar Cigna National Health Insurance Company Massachusetts Christopher Hocevar Cigna National Health Insurance Company Maryland Christopher Hocevar Cigna National Health Insurance Company Maine Christopher Hocevar Cigna National Health Insurance Company Michigan Christopher Hocevar Cigna National Health Insurance Company Minnesota Christopher Hocevar Cigna National Health Insurance Company Missouri Christopher Hocevar Cigna National Health Insurance Company Mississisppi Christopher Hocevar Cigna National Health Insurance Company Montana Christopher Hocevar Cigna National Health Insurance Company North Carolina Christopher Hocevar Cigna National Health Insurance Company North Dakota Christopher Hocevar Cigna National Health Insurance Company North Dakota Christopher Hocevar Cigna National Health Insurance Company North Dakota Christopher Hocevar Cigna National Health Insurance Company North Dakota	·		
Christopher Hocevar Cigna National Health Insurance Company Louisiana Christopher Hocevar Cigna National Health Insurance Company Louisiana Christopher Hocevar Cigna National Health Insurance Company Massachusetts Christopher Hocevar Cigna National Health Insurance Company Maryland Christopher Hocevar Cigna National Health Insurance Company Maine Christopher Hocevar Cigna National Health Insurance Company Michigan Christopher Hocevar Cigna National Health Insurance Company Minnesota Christopher Hocevar Cigna National Health Insurance Company Missouri Christopher Hocevar Cigna National Health Insurance Company Mississippi Christopher Hocevar Cigna National Health Insurance Company Montana Christopher Hocevar Cigna National Health Insurance Company North Carolina Christopher Hocevar Cigna National Health Insurance Company North Dakota Christopher Hocevar Cigna National Health Insurance Company North Dakota Christopher Hocevar Cigna National Health Insurance Company North Dakota Christopher Hocevar Cigna National Health Insurance Company North Dakota	-		
Christopher Hocevar Cigna National Health Insurance Company Louisiana Christopher Hocevar Cigna National Health Insurance Company Massachusetts Christopher Hocevar Cigna National Health Insurance Company Maryland Christopher Hocevar Cigna National Health Insurance Company Michigan Christopher Hocevar Cigna National Health Insurance Company Michigan Christopher Hocevar Cigna National Health Insurance Company Minnesota Christopher Hocevar Cigna National Health Insurance Company Missouri Christopher Hocevar Cigna National Health Insurance Company Mississippi Christopher Hocevar Cigna National Health Insurance Company Montana Christopher Hocevar Cigna National Health Insurance Company North Carolina Christopher Hocevar Cigna National Health Insurance Company North Dakota Christopher Hocevar Cigna National Health Insurance Company North Dakota Christopher Hocevar Cigna National Health Insurance Company North Dakota Christopher Hocevar Cigna National Health Insurance Company North Dakota			
Christopher Hocevar Cigna National Health Insurance Company Massachusetts Christopher Hocevar Cigna National Health Insurance Company Maryland Christopher Hocevar Cigna National Health Insurance Company Maine Christopher Hocevar Cigna National Health Insurance Company Michigan Christopher Hocevar Cigna National Health Insurance Company Minnesota Christopher Hocevar Cigna National Health Insurance Company Missouri Christopher Hocevar Cigna National Health Insurance Company Mississippi Christopher Hocevar Cigna National Health Insurance Company Montana Christopher Hocevar Cigna National Health Insurance Company North Carolina Christopher Hocevar Cigna National Health Insurance Company North Dakota Christopher Hocevar Cigna National Health Insurance Company North Dakota Christopher Hocevar Cigna National Health Insurance Company Nebraska	•		· ·
Christopher Hocevar Cigna National Health Insurance Company Maryland Christopher Hocevar Cigna National Health Insurance Company Maine Christopher Hocevar Cigna National Health Insurance Company Michigan Christopher Hocevar Cigna National Health Insurance Company Minnesota Christopher Hocevar Cigna National Health Insurance Company Missouri Christopher Hocevar Cigna National Health Insurance Company Mississippi Christopher Hocevar Cigna National Health Insurance Company Montana Christopher Hocevar Cigna National Health Insurance Company North Carolina Christopher Hocevar Cigna National Health Insurance Company North Dakota Christopher Hocevar Cigna National Health Insurance Company Nebraska	-		
Christopher Hocevar Cigna National Health Insurance Company Michigan Christopher Hocevar Cigna National Health Insurance Company Michigan Christopher Hocevar Cigna National Health Insurance Company Minnesota Christopher Hocevar Cigna National Health Insurance Company Missouri Christopher Hocevar Cigna National Health Insurance Company Mississippi Christopher Hocevar Cigna National Health Insurance Company Montana Christopher Hocevar Cigna National Health Insurance Company North Carolina Christopher Hocevar Cigna National Health Insurance Company North Dakota Christopher Hocevar Cigna National Health Insurance Company Nebraska	·		
Christopher Hocevar Cigna National Health Insurance Company Michigan Christopher Hocevar Cigna National Health Insurance Company Minnesota Christopher Hocevar Cigna National Health Insurance Company Missouri Christopher Hocevar Cigna National Health Insurance Company Mississippi Christopher Hocevar Cigna National Health Insurance Company Montana Christopher Hocevar Cigna National Health Insurance Company North Carolina Christopher Hocevar Cigna National Health Insurance Company North Dakota Christopher Hocevar Cigna National Health Insurance Company Nebraska			
Christopher Hocevar Cigna National Health Insurance Company Minnesota Christopher Hocevar Cigna National Health Insurance Company Missouri Christopher Hocevar Cigna National Health Insurance Company Mississippi Christopher Hocevar Cigna National Health Insurance Company Montana Christopher Hocevar Cigna National Health Insurance Company North Carolina Christopher Hocevar Cigna National Health Insurance Company North Dakota Christopher Hocevar Cigna National Health Insurance Company Nebraska			Maine
Christopher Hocevar Cigna National Health Insurance Company Missouri Christopher Hocevar Cigna National Health Insurance Company Mississippi Christopher Hocevar Cigna National Health Insurance Company Montana Christopher Hocevar Cigna National Health Insurance Company North Carolina Christopher Hocevar Cigna National Health Insurance Company North Dakota Christopher Hocevar Cigna National Health Insurance Company Nebraska	Christopher Hocevar	Cigna National Health Insurance Company	Michigan
Christopher Hocevar Cigna National Health Insurance Company Mississippi Christopher Hocevar Cigna National Health Insurance Company Montana Christopher Hocevar Cigna National Health Insurance Company North Carolina Christopher Hocevar Cigna National Health Insurance Company North Dakota Christopher Hocevar Cigna National Health Insurance Company Nebraska	Christopher Hocevar	Cigna National Health Insurance Company	Minnesota
Christopher Hocevar Cigna National Health Insurance Company Montana Christopher Hocevar Cigna National Health Insurance Company North Carolina Christopher Hocevar Cigna National Health Insurance Company North Dakota Christopher Hocevar Cigna National Health Insurance Company Nebraska	Christopher Hocevar	Cigna National Health Insurance Company	Missouri
Christopher Hocevar Cigna National Health Insurance Company North Carolina Christopher Hocevar Cigna National Health Insurance Company North Dakota Christopher Hocevar Cigna National Health Insurance Company Nebraska	Christopher Hocevar	Cigna National Health Insurance Company	Mississippi
Christopher Hocevar Cigna National Health Insurance Company North Dakota Christopher Hocevar Cigna National Health Insurance Company Nebraska	Christopher Hocevar	Cigna National Health Insurance Company	Montana
Christopher Hocevar Cigna National Health Insurance Company Nebraska	Christopher Hocevar	Cigna National Health Insurance Company	North Carolina
	Christopher Hocevar	Cigna National Health Insurance Company	North Dakota
Christopher Hocevar Cigna National Health Insurance Company New Hampshire	Christopher Hocevar	Cigna National Health Insurance Company	Nebraska
one to the first trade that the trade that the trade the trade that the trade tha	Christopher Hocevar	Cigna National Health Insurance Company	New Hampshire
Christopher Hocevar Cigna National Health Insurance Company New Jersey	Christopher Hocevar	Cigna National Health Insurance Company	New Jersey
Christopher Hocevar Cigna National Health Insurance Company New Mexico	Christopher Hocevar	Cigna National Health Insurance Company	New Mexico
Christopher Hocevar Cigna National Health Insurance Company Nevada	Christopher Hocevar	Cigna National Health Insurance Company	Nevada
Christopher Hocevar Cigna National Health Insurance Company Ohio	Christopher Hocevar		Ohio
Christopher Hocevar Cigna National Health Insurance Company Oklahoma	Christopher Hocevar	Cigna National Health Insurance Company	Oklahoma
Christopher Hocevar Cigna National Health Insurance Company Oregon	Christopher Hocevar	Cigna National Health Insurance Company	Oregon

Christopher Hocevar Cigna National Health Insurance Company Puerto Rico Christopher Hocevar Cigna National Health Insurance Company Rhode Island Christopher Hocevar Cigna National Health Insurance Company South Carolina Christopher Hocevar Cigna National Health Insurance Company South Dakota Christopher Hocevar Cigna National Health Insurance Company Tennessee Christopher Hocevar Cigna National Health Insurance Company Texas Christopher Hocevar Cigna National Health Insurance Company Utah Christopher Hocevar Cigna National Health Insurance Company Virginia Christopher Hocevar Cigna National Health Insurance Company Vermont Christopher Hocevar Cigna National Health Insurance Company Washington Christopher Hocevar Cigna National Health Insurance Company Washington Christopher Hocevar Cigna National Health Insurance Company Wisconsin	
Christopher Hocevar Cigna National Health Insurance Company South Carolina Christopher Hocevar Cigna National Health Insurance Company South Carolina Christopher Hocevar Cigna National Health Insurance Company Tennessee Christopher Hocevar Cigna National Health Insurance Company Texas Christopher Hocevar Cigna National Health Insurance Company Utah Christopher Hocevar Cigna National Health Insurance Company Virginia Christopher Hocevar Cigna National Health Insurance Company Vermont Christopher Hocevar Cigna National Health Insurance Company Wermont Christopher Hocevar Cigna National Health Insurance Company Washington Christopher Hocevar Cigna National Health Insurance Company Wisconsin	
Christopher Hocevar Cigna National Health Insurance Company South Carolina Christopher Hocevar Cigna National Health Insurance Company South Dakota Christopher Hocevar Cigna National Health Insurance Company Tennessee Christopher Hocevar Cigna National Health Insurance Company Texas Christopher Hocevar Cigna National Health Insurance Company Utah Christopher Hocevar Cigna National Health Insurance Company Virginia Christopher Hocevar Cigna National Health Insurance Company Vermont Christopher Hocevar Cigna National Health Insurance Company Washington Christopher Hocevar Cigna National Health Insurance Company Wisconsin	
Christopher Hocevar Cigna National Health Insurance Company South Dakota Christopher Hocevar Cigna National Health Insurance Company Tennessee Christopher Hocevar Cigna National Health Insurance Company Texas Christopher Hocevar Cigna National Health Insurance Company Utah Christopher Hocevar Cigna National Health Insurance Company Virginia Christopher Hocevar Cigna National Health Insurance Company Vermont Christopher Hocevar Cigna National Health Insurance Company Washington Christopher Hocevar Cigna National Health Insurance Company Wisconsin	
Christopher Hocevar Cigna National Health Insurance Company Tennessee Christopher Hocevar Cigna National Health Insurance Company Texas Christopher Hocevar Cigna National Health Insurance Company Utah Christopher Hocevar Cigna National Health Insurance Company Virginia Christopher Hocevar Cigna National Health Insurance Company Vermont Christopher Hocevar Cigna National Health Insurance Company Washington Christopher Hocevar Cigna National Health Insurance Company Wisconsin	
Christopher Hocevar Cigna National Health Insurance Company Texas Christopher Hocevar Cigna National Health Insurance Company Utah Christopher Hocevar Cigna National Health Insurance Company Virginia Christopher Hocevar Cigna National Health Insurance Company Vermont Christopher Hocevar Cigna National Health Insurance Company Washington Christopher Hocevar Cigna National Health Insurance Company Wisconsin	
Christopher Hocevar Cigna National Health Insurance Company Utah Christopher Hocevar Cigna National Health Insurance Company Virginia Christopher Hocevar Cigna National Health Insurance Company Vermont Christopher Hocevar Cigna National Health Insurance Company Washington Christopher Hocevar Cigna National Health Insurance Company Wisconsin	
Christopher HocevarCigna National Health Insurance CompanyVirginiaChristopher HocevarCigna National Health Insurance CompanyVermontChristopher HocevarCigna National Health Insurance CompanyWashingtonChristopher HocevarCigna National Health Insurance CompanyWisconsin	
Christopher Hocevar Cigna National Health Insurance Company Vermont Christopher Hocevar Cigna National Health Insurance Company Washington Christopher Hocevar Cigna National Health Insurance Company Wisconsin	
Christopher Hocevar Cigna National Health Insurance Company Washington Christopher Hocevar Cigna National Health Insurance Company Wisconsin	
Christopher Hocevar Cigna National Health Insurance Company Wisconsin	
Christopher Hocevar Cigna National Health Insurance Company West Virginia	
Christopher Hocevar Cigna National Health Insurance Company Wyoming	
Harreld Kirkpatrick Aviation West Charters, LLC Arizona	
Harreld Kirkpatrick Aviation West Charters, LLC Colorado	
Harreld Kirkpatrick Aviation West Charters, LLC Florida	
Harreld Kirkpatrick Aviation West Charters, LLC Nevada	
Harreld Kirkpatrick Aviation West Charters, LLC North Carolina	
Harreld Kirkpatrick SHC Services, Inc. ("SHC") Maine	
Harreld Kirkpatrick SHC Services, Inc. ("SHC") Illinois	
Harreld Kirkpatrick SHC Services, Inc. ("SHC") Massachusetts	
Harreld Kirkpatrick SHC Services, Inc. ("SHC") Minnesota	
Harreld Kirkpatrick SHC Services, Inc. ("SHC") District of Colum	bia
Harreld Kirkpatrick SHC Services, Inc. ("SHC") Florida	
Harreld Kirkpatrick SHC Services, Inc. ("SHC") Washington	
Harreld Kirkpatrick SHC Services, Inc. ("SHC") New Jersey	
Harreld Kirkpatrick SHC Services, Inc. ("SHC") California	
Harreld Kirkpatrick SHC Services, Inc. ("SHC") Maryland	
Harreld Kirkpatrick SHC Services, Inc. ("SHC") New Jersey	
Harreld Kirkpatrick SHC Services, Inc. ("SHC") Utah	
Ryan Kitchell Indiana University Health Indiana	
Ryan Kitchell Indiana University Health Arnett Hospital Indiana	
Ryan Kitchell Indiana University Health Ball Memorial Hospital Indiana	
Ryan Kitchell Indiana University Health Blackford Hospital Indiana	
Ryan Kitchell Indiana University Health Frankfort Inc Indiana	
Ryan Kitchell Indiana University Health North Hospital Indiana	
Ryan Kitchell Indiana University Health Paoli Hospital Indiana	
Ryan Kitchell IU Health Bloomington Hospital Indiana	
Ryan Kitchell IU Health Jay Indiana	
Ryan Kitchell IU Health West Hospital Indiana	
Ryan Kitchell Indiana University Health Home Care Indiana	
Ryan Kitchell Indiana University Health Hospice Indiana	
Indiana University Health Inc. d/b/a IU Health	
Ryan Kitchell Advanced Therapies Pharmacy Indiana	
Indiana University Health, Inc d/b/a Indiana	
Ryan Kitchell University Health Morgan Pharmacy Indiana	

	Indiana University Health, Inc. dba Sleep Apnea	
Ryan Kitchell	Education Center at Indiana University Health West	Indiana
rtyuri kiterien	Indiana University Health, Inc. dba University Hospital	marana
Ryan Kitchell	Inpatient Pharmacy	Indiana
,	IU Health Ball Memorial Hospital, Inc dba IU Health	
Ryan Kitchell	Yorktown Pharmacy	Indiana
7	IU Health Ball Memorial Physicians Inc. dba Ball State	
Ryan Kitchell	Healthcenter Pharmacy	Indiana
Ryan Kitchell	Cancer Treatment Centers of America	Georgia
Ryan Kitchell	Cancer Treatment Centers of America	Illinois
Ryan Kitchell	Cancer Treatment Centers of America	Arizona
Ryan Kitchell	Cancer Treatment Centers of American Outpatient	Illinois
Ryan Kitchell	Cancer Treatment Centers of American Outpatient	Illinois
Ryan Kitchell	Cancer Treatment Centers of American Outpatient	Arizona
Ryan Kitchell	Cancer Treatment Centers of American Outpatient	Arizona
Ryan Kitchell	Cancer Treatment Centers of American Outpatient	Arizona
Naishadh Lalwani	Help at Home	50 States
Naishadh Lalwani	Bellwether Behavioral Health	New Jersey
Naishadh Lalwani	Bellwether Behavioral Health	Florida
Naishadh Lalwani	Bellwether Behavioral Health	Delaware
Naishadh Lalwani	Bellwether Behavioral Health	Virginia
Naishadh Lalwani	Bellwether Behavioral Health	California
Naishadh Lalwani	Bellwether Behavioral Health	Florida
Naishadh Lalwani	Bellwether Behavioral Health	Illinois
Naishadh Lalwani	Bellwether Behavioral Health	Massachusetts
Naishadh Lalwani	Bellwether Behavioral Health	Minnesota
Naishadh Lalwani	Bellwether Behavioral Health	Missouri
Naishadh Lalwani	Bellwether Behavioral Health	Tennessee
Naishadh Lalwani	Bellwether Behavioral Health	Texas
Naishadh Lalwani	Bellwether Behavioral Health	Virginia
Naishadh Lalwani	Bellwether Behavioral Health	Wisconson
Naishadh Lalwani	Healthpro Heritage	Maryland
Naishadh Lalwani	Pentec Health Inc.	Alabama
Naishadh Lalwani	Pentec Health Inc.	Arkansas
Naishadh Lalwani	Pentec Health Inc.	Arizona
Naishadh Lalwani	Pentec Health Inc.	Arkansas
Naishadh Lalwani	Pentec Health Inc.	California
Naishadh Lalwani	Pentec Health Inc.	Colorado
Naishadh Lalwani	Pentec Health Inc.	Delaware
Naishadh Lalwani	Pentec Health Inc.	District of Columbia
Naishadh Lalwani	Pentec Health Inc.	Florida
Naishadh Lalwani	Pentec Health Inc.	Georgia
Naishadh Lalwani	Pentec Health Inc.	Hawaii
Naishadh Lalwani	Pentec Health Inc.	Idaho
Naishadh Lalwani	Pentec Health Inc.	Illinois
Naishadh Lalwani	Pentec Health Inc.	Indiana
Naishadh Lalwani	Pentec Health Inc.	lowa

Naishadh Lalwani	Pentec Health Inc.	Kansas
Naishadh Lalwani	Pentec Health Inc.	Kentucky
Naishadh Lalwani	Pentec Health Inc.	Louisiana
Naishadh Lalwani	Pentec Health Inc.	Maine
Naishadh Lalwani	Pentec Health Inc.	MD
Naishadh Lalwani	Pentec Health Inc.	Massachusetts
Naishadh Lalwani	Pentec Health Inc.	Michigan
Naishadh Lalwani	Pentec Health Inc.	Minnesota
Naishadh Lalwani	Pentec Health Inc.	Mississippi
Naishadh Lalwani	Pentec Health Inc.	Missouri
Naishadh Lalwani	Pentec Health Inc.	Montana
Naishadh Lalwani	Pentec Health Inc.	Nebraska
Naishadh Lalwani	Pentec Health Inc.	Nevada
Naishadh Lalwani	Pentec Health Inc.	Nebraska
Naishadh Lalwani	Pentec Health Inc.	New Jersey
Naishadh Lalwani	Pentec Health Inc.	New Hampshire
Naishadh Lalwani	Pentec Health Inc.	New York
Naishadh Lalwani	Pentec Health Inc.	North Carolina
Naishadh Lalwani	Pentec Health Inc.	North Dakota
Naishadh Lalwani	Pentec Health Inc.	Ohio
Naishadh Lalwani	Pentec Health Inc.	Oklahoma
Naishadh Lalwani	Pentec Health Inc.	Oregon
Naishadh Lalwani	Pentec Health Inc.	Pennsylvania
Naishadh Lalwani	Pentec Health Inc.	Rhode Island
Naishadh Lalwani	Pentec Health Inc.	South Carolina
Naishadh Lalwani	Pentec Health Inc.	South Dakota
Naishadh Lalwani	Pentec Health Inc.	Tennessee
Naishadh Lalwani	Pentec Health Inc.	Texas
Naishadh Lalwani	Pentec Health Inc.	Utah
Naishadh Lalwani	Pentec Health Inc.	Vermont
Naishadh Lalwani	Pentec Health Inc.	Virginia
Naishadh Lalwani	Pentec Health Inc.	Washington
Naishadh Lalwani	Pentec Health Inc.	West Virginia
Naishadh Lalwani	Pentec Health Inc.	Wisconsin
Naishadh Lalwani	Pentec Health Inc.	Wyoming
Naishadh Lalwani	Pentec Health Inc.	Wyoming
Naishadh Lalwani	Caring Brands	Florida
Ryan McGroarty	Bravo Health Mid-Atlantic, Inc.	Maryland
Ryan McGroarty	Bravo Health Pennsylvania, Inc.	District of Columbia
Ryan McGroarty	Cigna Healthcare of Arizona, Inc.	Pennsylvania
Ryan McGroarty	CIGNA National Health Insurance Company	Arizona
Ryan McGroarty	CIGNA Worldwide Insurance Company	Delaware
Ryan McGroarty	Healthspring Life & Health Insurance Company	Delaware
Ryan McGroarty	Healthspring Life & Health Insurance Company	Texas
Ryan McGroarty	Healthspring Life & Health Insurance Company	New Jersey
Ryan McGroarty	Healthspring Life & Health Insurance Company	Missouri
Ryan McGroarty	Healthspring Life & Health Insurance Company	Nevada
,		

Ryan McGroarty	Healthspring Life & Health Insurance Company	Minnesota
Ryan McGroarty	Healthspring Life & Health Insurance Company	Indiana
Ryan McGroarty	Healthspring Life & Health Insurance Company	South Dakota
Ryan McGroarty	Healthspring Life & Health Insurance Company	Utah
Ryan McGroarty	Healthspring Life & Health Insurance Company	Wyoming
Ryan McGroarty	Healthspring Life & Health Insurance Company	Georgia
Ryan McGroarty	Healthspring Life & Health Insurance Company	Illinois
Ryan McGroarty	Healthspring Life & Health Insurance Company	Maryland
Ryan McGroarty	Healthspring Life & Health Insurance Company	Mississippi
Ryan McGroarty	Healthspring Life & Health Insurance Company	Pennsylvania
Ryan McGroarty	Healthspring Life & Health Insurance Company	West Virginia
Ryan McGroarty	Healthspring Life & Health Insurance Company	District of Columbia
Ryan McGroarty	Healthspring Management, Inc.	New Hampshire
Ryan McGroarty	Healthspring of Alabama, Inc.	Texas
Ryan McGroarty	Healthspring of Florida, Inc.	Albany
Ryan McGroarty	Healthspring of Tennessee, Inc.	Florida
Ryan McGroarty	Home Physicians Management, LLC d/b/a Alegis Care	Tennessee
,	, , , , ,	
Ryan McGroarty	Home Physicians Management, LLC d/b/a Alegis Care	Delaware
Ryan McGroarty	Home Physicians Management, LLC d/b/a Alegis Care	District of Columbia
,	,	
Ryan McGroarty	Home Physicians Management, LLC d/b/a Alegis Care	Florida
Ryan McGroarty	Home Physicians Management, LLC d/b/a Alegis Care	Georgia
Ryan McGroarty	Home Physicians Management, LLC d/b/a Alegis Care	Illinois
Ryan McGroarty	Home Physicians Management, LLC d/b/a Alegis Care	Louisiana
Ryan McGroarty	Home Physicians Management, LLC d/b/a Alegis Care	Maryland
Ryan McGroarty	Home Physicians Management, LLC d/b/a Alegis Care	Mississippi
Ryan McGroarty	Home Physicians Management, LLC d/b/a Alegis Care	New Jersey
Ryan McGroarty	Home Physicians Management, LLC d/b/a Alegis Care	Pennsylvania
Duran Ma Cua aut	Harry Dhysicians Managers at 11 C 1/L/L Al. 1 C	T
Ryan McGroarty	Home Physicians Management, LLC d/b/a Alegis Care	Tennessee
Pyan McGraarty	Homo Dhyeicians Managament II C d/h/a Alasis Cara	Toyas
Ryan McGroarty	Home Physicians Management, LLC d/b/a Alegis Care	Texas
Ryan McGroarty	Home Physicians Management, LLC d/b/a Alegis Care	Utah
Tryan Micordarty	Thome i hysicians management, LLC u/b/a Alegis Care	Otail
Ryan McGroarty	Home Physicians Management, LLC d/b/a Alegis Care	Virginia
Eric Mollman	Pentec Health Inc.	Arkansas
Life Monitian	i entec ricatul inc.	Ai Kaiisas

Eric Mollman	Pentec Health Inc.	Arizona
Eric Mollman	Pentec Health Inc.	Arizona
Eric Mollman	Pentec Health Inc.	California
Eric Mollman	Pentec Health Inc.	Colorado
Eric Mollman	Pentec Health Inc.	Connecticut
Eric Mollman	Pentec Health Inc.	Delaware
Eric Mollman	Pentec Health Inc.	District of Columbia
Eric Mollman	Pentec Health Inc.	Florida
Eric Mollman	Pentec Health Inc.	
Eric Mollman	Pentec Health Inc.	Georgia Hawaii
Eric Mollman	Pentec Health Inc.	Idaho
Eric Mollman	Pentec Health Inc.	Illinois
Eric Mollman	Pentec Health Inc.	Indiana
Eric Mollman	Pentec Health Inc.	lowa
Eric Mollman	Pentec Health Inc.	Kansas
Eric Mollman	Pentec Health Inc.	Kentucky
Eric Mollman	Pentec Health Inc.	Louisiana
Eric Mollman	Pentec Health Inc.	Maine
Eric Mollman	Pentec Health Inc.	Maryland
Eric Mollman	Pentec Health Inc.	Massachusetts
Eric Mollman	Pentec Health Inc.	Michigan
Eric Mollman	Pentec Health Inc.	Minnesota
Eric Mollman	Pentec Health Inc.	Mississippi
Eric Mollman	Pentec Health Inc.	Missouri
Eric Mollman	Pentec Health Inc.	Montana
Eric Mollman	Pentec Health Inc.	Nebraska
Eric Mollman	Pentec Health Inc.	Nevada
Eric Mollman	Pentec Health Inc.	New Mexico
Eric Mollman	Pentec Health Inc.	New Jersey
Eric Mollman	Pentec Health Inc.	New Hampshire
Eric Mollman	Pentec Health Inc.	New York
Eric Mollman	Pentec Health Inc.	North Carolina
Eric Mollman	Pentec Health Inc.	North Dakota
Eric Mollman	Pentec Health Inc.	Ohio
Eric Mollman	Pentec Health Inc.	Oklahoma
Eric Mollman	Pentec Health Inc.	Oregon
Eric Mollman	Pentec Health Inc.	Pennsylvania
Eric Mollman	Pentec Health Inc.	Rhode Island
Eric Mollman	Pentec Health Inc.	South Carolina
Eric Mollman	Pentec Health Inc.	South Dakota
Eric Mollman	Pentec Health Inc.	Tennessee
Eric Mollman	Pentec Health Inc.	Texas
Eric Mollman	Pentec Health Inc.	Utah
Eric Mollman	Pentec Health Inc.	Vermont
Eric Mollman	Pentec Health Inc.	Virginia
Eric Mollman	Pentec Health Inc.	Washington
Eric Mollman	Pentec Health Inc.	West Virginia
LITE IVIOIIIIIaii	rentec ricattii fiic.	INCST AII BIIIIG

Eric Mollman	Pentec Health Inc.	Wisconsin
Eric Mollman	Pentec Health Inc.	Wyoming
	Pinnacle Treatment Centers – Aegis Treatment	
Eric Mollman	Centers	California
	Pinnacle Treatment Centers – Aegis Treatment	
Eric Mollman	Centers	California
	Pinnacle Treatment Centers – Aegis Treatment	
Eric Mollman	Centers	California
	Pinnacle Treatment Centers – Aegis Treatment	
Eric Mollman	Centers	California
	Pinnacle Treatment Centers – Aegis Treatment	
Eric Mollman	Centers	California
	Pinnacle Treatment Centers – Aegis Treatment	0.115
Eric Mollman	Centers	California
	Pinnacle Treatment Centers – Aegis Treatment	
Eric Mollman	Centers	California
	Pinnacle Treatment Centers – Aegis Treatment	
Eric Mollman	Centers	California
	Pinnacle Treatment Centers – Aegis Treatment	
Eric Mollman	Centers	California
	Pinnacle Treatment Centers – Aegis Treatment	
Eric Mollman	Centers	California
	Pinnacle Treatment Centers – Aegis Treatment	
Eric Mollman	Centers	California
	Pinnacle Treatment Centers – Aegis Treatment	
Eric Mollman	Centers	California
	Pinnacle Treatment Centers – Aegis Treatment	
Eric Mollman	Centers	California
	Pinnacle Treatment Centers – Aegis Treatment	
Eric Mollman	Centers	California
	Pinnacle Treatment Centers – Aegis Treatment	
Eric Mollman	Centers	California
	Pinnacle Treatment Centers – Aegis Treatment	
Eric Mollman	Centers	California
	Pinnacle Treatment Centers – Aegis Treatment	
Eric Mollman	Centers	California
	Pinnacle Treatment Centers – Aegis Treatment	
Eric Mollman	Centers	California
	Pinnacle Treatment Centers – Aegis Treatment	0.115
Eric Mollman	Centers	California
Fuir Malling	Pinnacle Treatment Centers – Aegis Treatment	California
Eric Mollman	Centers Dinnado Trootmont Contors Aggis Trootmont	California
Fui a N A a Hara	Pinnacle Treatment Centers – Aegis Treatment	C-1:f:-
Eric Mollman	Centers Dinnado Trastment Centers Aggis Trastment	California
Eula NAall	Pinnacle Treatment Centers – Aegis Treatment	Californal a
Eric Mollman	Centers Dinnacle Treatment Centers Aggis Treatment	California
Frie Melloses	Pinnacle Treatment Centers – Aegis Treatment	California
Eric Mollman	Centers	California

	Pinnacle Treatment Centers – Aegis Treatment	
Eric Mollman	Centers	California
	Pinnacle Treatment Centers – Aegis Treatment	
Eric Mollman	Centers	California
	Pinnacle Treatment Centers – Aegis Treatment	
Eric Mollman	Centers	California
Life Moniman	Pinnacle Treatment Centers – Aegis Treatment	Camornia
Eric Mollman	Centers	California
Life Wiellinan	Pinnacle Treatment Centers – Aegis Treatment	Cumorina
Eric Mollman	Centers	California
Effic Mollifian		California
Fuia Mallusaus	Pinnacle Treatment Centers – Aegis Treatment	California
Eric Mollman	Centers Diagonal Treatment Contage April Treatment	California
Eda Marillana	Pinnacle Treatment Centers – Aegis Treatment	California
Eric Mollman	Centers	California
5 · • • · ·	Pinnacle Treatment Centers – Aegis Treatment	0 115
Eric Mollman	Centers	California
	Pinnacle Treatment Centers – Aegis Treatment	
Eric Mollman	Centers	California
	Pinnacle Treatment Centers – Aegis Treatment	
Eric Mollman	Centers	California
	Pinnacle Treatment Centers – Aegis Treatment	
Eric Mollman	Centers	California
	Pinnacle Treatment Centers – Aegis Treatment	
Eric Mollman	Centers	California
	Pinnacle Treatment Centers – Aegis Treatment	
Eric Mollman	Centers	California
	Pinnacle Treatment Centers – Aegis Treatment	
Eric Mollman	Centers	California
	Pinnacle Treatment Centers – Aegis Treatment	
Eric Mollman	Centers	California
	Pinnacle Treatment Centers – Aegis Treatment	
Eric Mollman	Centers	California
	Pinnacle Treatment Centers – Aegis Treatment	
Eric Mollman	Centers	California
	Pinnacle Treatment Centers – Aegis Treatment	
Eric Mollman	Centers	Georgia
	Pinnacle Treatment Centers – Aegis Treatment	
Eric Mollman	Centers	Georgia
	Pinnacle Treatment Centers – HealthQwest Frontiers,	
Eric Mollman	LLC	Georgia
	Pinnacle Treatment Centers – HealthQwest Frontiers,	
Eric Mollman	LLC	Georgia
	Pinnacle Treatment Centers – HealthQwest Frontiers,	
Eric Mollman	LLC	Georgia
	Pinnacle Treatment Centers –	Ĭ
Eric Mollman	HealthQwest LLC	Indiana

	Pinnacle Treatment Centers –	
Eric Mollman	HealthQwest LLC	Indiana
Eric Mollman	Pinnacle Treatment Centers – Recovery Works	Indiana
Eric Mollman	Pinnacle Treatment Centers – Recovery Works	Indiana
Eric Mollman	Pinnacle Treatment Centers – Recovery Works	Indiana
Eric Mollman		
	Pinnacle Treatment Centers – Recovery Works	Kentucky
Eric Mollman	Pinnacle Treatment Centers – Recovery Works	Kentucky
Eric Mollman	Pinnacle Treatment Centers – Recovery Works	Kentucky
Eric Mollman	Pinnacle Treatment Centers – Recovery Works	Kentucky
Eric Mollman	Pinnacle Treatment Centers – Recovery Works	Kentucky
Eric Mollman	Pinnacle Treatment Centers – Recovery Works	Kentucky
Eric Mollman	Pinnacle Treatment Centers – Recovery Works	Kentucky
Eric Mollman	Pinnacle Treatment Centers – Recovery Works	Kentucky
Eric Mollman	Pinnacle Treatment Centers – Recovery Works	Kentucky
Eric Mollman	Pinnacle Treatment Centers – Recovery Works	Kentucky
Eric Mollman	Pinnacle Treatment Centers – Recovery Works	Kentucky
Eric Mollman	Pinnacle Treatment Centers – Recovery Works	Kentucky
Eric Mollman	Pinnacle Treatment Centers – Recovery Works	Ohio
Eric Mollman	Pinnacle Treatment Centers – Recovery Works	Ohio
Eric Mollman	Pinnacle Treatment Centers – Recovery Works	Kentucky
Eric Mollman	Pinnacle Treatment Centers – Recovery Works	Kentucky
	Pinnacle Treatment Centers – Daviess Treatment	
Eric Mollman	Services	Kentucky
Eric Mollman	Pinnacle Treatment Centers – Georgetown Medical	Kentucky
Eric Mollman	Pinnacle Treatment Centers – NKY Med Clinic LLC	Kentucky
Eric Mollman	Pinnacle Treatment Centers – Simpson Treatment –	New Jersey
Eric Mollman	Pinnacle Treatment Centers – Western KY Medical	New Jersey
	Pinnacle Treatment Centers – Delaware Valley	,
Eric Mollman	Medical	New Jersey
Eric Mollman	Pinnacle Treatment Centers – Hamilton Treatment	New Jersey
	Pinnacle Treatment Centers – Lacey Treatment	
Eric Mollman	Services	New Jersey
Eric Mollman	Pinnacle Treatment Centers – Middletown Medical	New Jersey
Eric Mollman	Pinnacle Treatment Centers –Ocean Medical Services	New Jersey
Eric Mollman	Pinnacle Treatment Centers – Ocean Monmouth Care	New Jersey
Eric Mollman	Pinnacle Treatment Centers – Stateline Medical	New Jersey
Eric Mollman	Pinnacle Treatment Centers – Suboxone Services	New Jersey
Eric Mollman	Pinnacle Treatment Centers – Suboxone Services	New Jersey
Eric Mollman	Pinnacle Treatment Centers – Suboxone Services	New Jersey
Eric Mollman	Pinnacle Treatment Centers – Suboxone Services	New Jersey
Eric Mollman	Pinnacle Treatment Centers – Suboxone Services	Ohio
	Pinnacle Treatment Centers – Vineland Treatment	55
Eric Mollman	Services	Ohio

	Pinnacle Treatment Centers – Akron Treatment	
Eric Mollman	Services	Ohio
Life Wollingto	Pinnacle Treatment Centers – Athens Treatment	- Chile
Eric Mollman	Services	Ohio
	Pinnacle Treatment Centers – Brilliant Treatment	00
Eric Mollman	Services	Ohio
Lite Wiominan	Pinnacle Treatment Centers – Covedale Treatment	Cine
Eric Mollman	Services	Ohio
	Pinnacle Treatment Centers – Dayton Treatment	
Eric Mollman	Services	Ohio
	Pinnacle Treatment Centers – Elyria Treatment	
Eric Mollman	Services	Ohio
Life Wollington	Pinnacle Treatment Centers – Findlay Treatment	
Eric Mollman	Services	Ohio
Life Wolling	Pinnacle Treatment Centers – Hamilton Treatment	
Eric Mollman	Services	Ohio
2110 1110 11111011	Pinnacle Treatment Centers – Marion Treatment	
Eric Mollman	Services	Ohio
	Pinnacle Treatment Centers – Milford Treatment	
Eric Mollman	Services	Ohio
	Pinnacle Treatment Centers – Painsville Treatment	
Eric Mollman	Services	Ohio
	Pinnacle Treatment Centers – Sandusky Treatment	
Eric Mollman	Services	Ohio
	Pinnacle Treatment Centers – Solon Treatment	
Eric Mollman	Services	Ohio
	Pinnacle Treatment Centers – Toledo Treatment	
Eric Mollman	Services	Ohio
Eric Mollman	Pinnacle Treatment Centers – Alliance Medical	Pennsylvania
Eric Mollman	Pinnacle Treatment Centers – Alliance Medical	Pennsylvania
	Pinnacle Treatment Centers – Alliance Medical	,
Eric Mollman	Services	Pennsylvania
	Pinnacle Treatment Centers – Alliance Medical	
Eric Mollman	Services	Pennsylvania
	Pinnacle Treatment Centers – Hanover Treatment	
Eric Mollman	Services	Pennsylvania
	Pinnacle Treatment Centers – Hazleton Treatment	
Eric Mollman	Services	Pennsylvania
Eric Mollman	Pinnacle Treatment Centers – Miners Medical	Pennsylvania
Life Wollman	I militare redutifient centers withiers weather	T CHIISYIVAIIIA
Eric Mollman	Pinnacle Treatment Centers – Mount Pocono Medical	Pennsylvania
	Pinnacle Treatment Centers – Northeast Family	
Eric Mollman	Healthcare	Pennsylvania
Eric Mollman	Pinnacle Treatment Centers – State College Medical	Pennsylvania
2.70 1410/1111011		- Cilibyivania
Fuir Mallan	Pinnacle Treatment Centers – Summit Treatment	Vincinia.
Eric Mollman	Services	Virginia

	Diamenta Tuestan ant Contant College Tuestan ant	
	Pinnacle Treatment Centers – Culpeper Treatment	l.,,
Eric Mollman	Services	Virginia
	Services	
Eric Mollman	Pinnacle Treatment Centers – FCCR	Virginia
Eric Mollman	Pinnacle Treatment Centers – FCCR	Virginia
	Pinnacle Treatment Centers – Leesburg Treatment	
Eric Mollman	Services	Virginia
	Services	
	Pinnacle Treatment Centers – Martinsville Treatment	
Eric Mollman	Services	Virginia
	Pinnacle Treatment Centers – Leesburg Treatment	
Eric Mollman	Services	Virginia
	Pinnacle Treatment Centers – Leesburg Treatment	
Eric Mollman	Services	Virginia
Enia NA allusa u	Pinnacle Treatment Centers – Pinnacle Treatment	\(\(\):!!
Eric Mollman	Services of Roanoke, LC	Virginia
	Pinnacle Treatment Centers – Pinnacle Treatment	
Eric Mollman	Services of Roanoke, LC	Virginia
Timothy O'Rourke	Ascension Complete - Centene	Alabama
Timothy O'Rourke	Ascension Complete - Centene	Florida
Timothy O'Rourke	Ascension Complete - Centene	Illinois
Timothy O'Rourke	Ascension Complete - Centene	Indiana
Timothy O'Rourke	Ascension Complete - Centene	Kansas
Timothy O'Rourke	Ascension Complete - Centene	Michigan
Timothy O'Rourke	Ascension Complete - Centene	Hawaii
Timothy O'Rourke	Ascension Complete - Centene	Maryland
Timothy O'Rourke	Ascension Complete - Centene	Maine
David Schuppan	Professional Health Care Network	Arizona
David Schuppan	Professional Health Care Network	New Mexico
David Schuppan	HomeFree Pharmacy Services	Colorado
David Schuppan	HomeFree Pharmacy Services	Louisiana
David Schuppan	HomeFree Pharmacy Services	Missouri
David Schuppan	HomeFree Pharmacy Services	North Carolina
David Schuppan	HomeFree Pharmacy Services	Pennsylvania
David Schuppan	HomeFree Pharmacy Services	New Jersey
David Schuppan	HomeFree Pharmacy Services	Vermont
David Schuppan	HomeFree Pharmacy Services	Rhode Island
David Schuppan	HomeFree Pharmacy Services	Maryland
David Schuppan	HomeFree Pharmacy Services	Delaware
David Schuppan	Mission Healthcare – Healthy Living at Home	Arizona
David Schuppan	Mission Healthcare – Healthy Living at Home	California
David Schuppan	Mission Healthcare – Healthy Living at Home	California
David Schuppan	Mission Healthcare – Healthy Living at Home	California
David Schuppan	Mission Healthcare – Healthy Living at Home	California
David Schuppan	Mission Healthcare – Healthy Living at Home	California
David Schuppan	Mission Healthcare – Healthy Living at Home	California

David Schuppan	Mission Healthcare – Healthy Living at Home	California
David Schuppan	Mission Healthcare – Healthy Living at Home	California
David Schuppan	Mission Healthcare – Healthy Living at Home	California
David Schuppan	Mission Healthcare – Healthy Living at Home	NV
David Schuppan	Mission Healthcare – Healthy Living at Home	OR
David Schuppan	Mission Healthcare – Healthy Living at Home	OR
David Schuppan	Mission Healthcare – Healthy Living at Home	OR
David Schuppan	Mission Healthcare – Healthy Living at Home	WA
• • • • • • • • • • • • • • • • • • • •	Mission Healthcare – Moniker Hospice	California
David Schuppan David Schuppan	Mission Healthcare – Moniker Hospice	California
David Schuppan	Mission Healthcare – Moniker Hospice	California
David Schuppan	Mission Healthcare – Moniker Hospice	California
David Schuppan	Mission Healthcare – Moniker Hospice	California
David Schuppan	Mission Healthcare – Moniker Hospice	California
David Schuppan	Mission Healthcare – Moniker Hospice	California
David Schuppan	Mission Healthcare – Moniker Hospice	California
David Schuppan	Mission Healthcare – Moniker Hospice	UT
David Schuppan	Mission Healthcare – Mission Home Health	California
· '	Mission Healthcare – Mission Home Health	California
David Schuppan	Mission Healthcare – Mission Home Health	California
David Schuppan	Mission Healthcare – Mission Home Health	California
David Schuppan David Schuppan	Mission Healthcare – Mission Home Health	California
David Schuppan	Mission Healthcare – Mission Home Health	California
David Schuppan	Mission Healthcare – Mission Home Health	California
David Schuppan	Mission Healthcare – Mission Home Health	California
David Schuppan	Mission Healthcare – Corporate Headquarters	California
David Schuppan	Mission Healthcare – Advanced Healthcare Services	California
David Schuppan	Mission Healthcare – Hands of Hope	Idaho
David Schuppan	Mission Healthcare – Hands of Hope	Idaho
David Schuppan	Mission Healthcare – Tender Care Hospice	Idaho
David Schuppan	Mission Healthcare – Tender Care	Idaho
David Schuppan	Mission Healthcare – OneCare Home Health	Idaho
David Schuppan	Mission Healthcare – Sun Tree Hospice	Idaho
David Schuppan	Mission Healthcare – Sun Tree Home Health	Idaho
David Schuppan	Rock Dental Brands	Arkansas
David Schuppan	Rock Dental Brands	Tennessee
David Schuppan	Rock Dental Brands	Missouri
David Schuppan	Agape Care	South Carolina
David Schuppan	Agape Care	Georgia
David Schuppan	St. Croix Hospice	Illinois
David Schuppan	St. Croix Hospice	lowa
David Schuppan		Kansas
	St. Croix Hospice	Missouri
David Schuppan	St. Croix Hospice	Minnesota
David Schuppan	St. Croix Hospice	
David Schuppan	St. Croix Hospice	Missouri
David Schuppan	St. Croix Hospice	New Hampshire
David Schuppan	St. Croix Hospice	South Dakota

David Schuppan	St. Croix Hospice	Wisconsin
David Schuppan	Restorix Health	Arkansas
David Schuppan	Restorix Health	Kansas
David Schuppan	Restorix Health	Missouri
David Schuppan	Restorix Health	Oklahoma
David Schuppan	Restorix Health	Texas
David Schuppan	PurFoods	lowa
David Schuppan	QualDerm Partners	Delaware
David Schuppan	QualDerm Partners	Georgia
David Schuppan	QualDerm Partners	New Jersey
David Schuppan	QualDerm Partners	North Carolina
David Schuppan	QualDerm Partners	Ohio
David Schuppan	QualDerm Partners	Pennsylvania
David Schuppan	QualDerm Partners	South Carolina
David Schuppan	QualDerm Partners	Tennessee
David Schuppan	QualDerm Partners	Virginia
David Schuppan	US Renal Care	Alabama
David Schuppan	US Renal Care	Arkansas
David Schuppan	US Renal Care	Arizona
David Schuppan	US Renal Care	California
David Schuppan	US Renal Care	Colorado
David Schuppan	US Renal Care	Connecticut
David Schuppan	US Renal Care	Delaware
David Schuppan	US Renal Care	Florida
David Schuppan	US Renal Care	Georgia
David Schuppan	US Renal Care	Idaho
David Schuppan	US Renal Care	Indiana
David Schuppan	Homecare Holdings, LLC	Florida
David Schuppan	Homecare Holdings, LLC	Florida
David Schuppan	Homecare Holdings, LLC	Florida
David Schuppan	Homecare Holdings, LLC	Florida
David Schuppan	Homecare Holdings, LLC	Florida
David Schuppan	Homecare Holdings, LLC	Florida
David Schuppan	Homecare Holdings, LLC	Florida
David Schuppan	Homecare Holdings, LLC	Florida
David Schuppan	Homecare Holdings, LLC	Florida
David Schuppan	Homecare Holdings, LLC	Florida
David Schuppan	Homecare Holdings, LLC	Florida
David Schuppan	Homecare Holdings, LLC	Florida
David Schuppan	Homecare Holdings, LLC	Florida
David Schuppan	Homecare Holdings, LLC	Florida
David Schuppan	Homecare Holdings, LLC	Florida
David Schuppan	Homecare Holdings, LLC	Florida
David Schuppan	Homecare Holdings, LLC	Florida
David Schuppan	Options Health Home	Florida
David Schuppan	At Home Healthcare	Texas
David Schuppan	At Home Healthcare	Texas

David Schuppan	At Home Healthcare	Texas
David Schuppan	At Home Healthcare	Texas
David Schuppan	At Home Healthcare	Texas
David Schuppan	At Home Healthcare	Texas
David Schuppan	At Home Healthcare	Texas
David Schuppan	At Home Healthcare	Texas
David Schuppan	At Home Healthcare	Texas
David Schuppan	At Home Healthcare	Texas
David Schuppan	At Home Healthcare	Texas
David Schuppan	At Home Healthcare	Texas
Help at Home Affiliations	Statewide Healthcare Services, LLC dba Help at Home	Alabama
Help at Home Affiliations	Statewide Healthcare Services, LLC dba Help at Home	Alabama
Help at Home Affiliations	Altrus, LLC dba Help at Home	Georgia
Help at Home Affiliations	Coastal Home Care, LLC dba Help at Home	Illinois
Help at Home Affiliations	Help at Home, LLC	Indiana
Help at Home Affiliations	Adaptive Nursing and Healthcare Services, LLC	Indiana
Help at Home Affiliations	Help at Home, LLC dba Help at Home Skilled Care	Indiana
Help at Home Affiliations	Help at Home, LLC dba Help at Home Skilled Care	Indiana
Help at Home Affiliations	Adaptive Hospice, LLC	Indiana
Help at Home Affiliations	Help at Home, LLC	Indiana
Help at Home Affiliations	Statewide Healthcare Services, LLC dba Help at Home	Minnesota
Help at Home Affiliations	Excel Companion Care, LLC dba Help at Home	Pennsylvania

Attachment C – Workforce Review

1. What is the current availability of professional/paraprofessional workers to staff your program? Who are the competing employers? How do you propose to successfully compete? Include training, recruitment, and transportation strategies. How do you coordinate with the Department of Labor or any other local workforce initiatives?

Preferred Response:

Assistcare Home Health Services, LLC (DBA Preferred Home Care of New York, or "Preferred") has a strong track record of hiring and retaining home health aides and personal care aides (together, "HHAs") to sufficiently staff its programs to meet the needs of its patient caseload and provide high quality care. Preferred's operations are concentrated in the 5 boroughs of New York City which are dense geographies with numerous home care and health care providers, as well as other competing employers. When hiring HHAs and administrative staff, Preferred is often competing against providers of personal care services, other health care organizations, such as hospitals and health care facilities, and employers in other industries with similar pay. Despite these competing employers within the same market, Preferred has had success identifying, recruiting and retaining HHAs who, in addition to seeking competitive compensation and benefits, are often attracted to in-home care due to the rewarding impact associated with the role and the flexibility that the hourly, patient-centric work offers. To attract and retain employees, Preferred offers competitive wages and strong benefit coverage options, including major medical and MEC offerings, supplemental benefit options (e.g., dental, vision, critical illness, accident, flex cards, which can be used for commuter benefits, FSA eligible expenses, certain personal goods, and dependent care, among other benefits, etc.), employee wellness programs, paid time off, paid sick and safe leave, paid new hire orientation, and paid in-service training. Preferred also offers same day pay as an option to its employees. Administrative employees have access to retirement programs. Preferred expects to make retirement programs available to HHAs before the end of 2023. To reduce the upfront burden of becoming a certified HHA, Preferred extends support to new hires in a number of ways including HHA certification training, coverage of costs associated with medical exams required for certification, and a sign-on bonus for hired HHAs who achieve minimum hours and retention milestones post-hire. Preferred also offers virtual in-service training to ensure ease of access for its staff. Preferred has eight (8) strategically located office locations within its service areas across the state of New York. Within the five boroughs, these offices are located in close proximity to public transportation to support ease of access for its employees. Preferred also makes a concerted effort to optimize patient staffing based on each HHA's preferred geography to both reduce commute time and align patients with HHAs from similar neighborhoods. Preferred uses a number of methods to identify potential hires, including a dedicated field recruiting team, job postings on third-party hiring sites (e.g., Indeed), long-term relationships with HHA training schools, community outreach and job fairs, local, city and state workforce initiatives (e.g., NYC Department of Small Business Services Workforce1 Career Centers), and word of mouth referrals. Preferred has built an optimized, digital application process and onboarding platform to facilitate seamless applications, expedite its ability to onboard potential new hires, and manage the full life cycle of the process from candidate lead to hire. Through its effective and sustained recruiting, hiring and retention efforts, Preferred has been able to maintain sufficient staffing of patient cases, minimize missed and cancelled visits, and sustain its commitment to providing high-quality care to its patients.

2. What impact will the initiation/expansion of your program have on the workforce or other health care providers in the community? How will you minimize any adverse impact?

Preferred Response:

There is no expectation of adverse impact to the workforce of Preferred due to the change of ownership to Help at Home. Help at Home is the largest national provider of high-quality, personal home care services in the US and offers competitive wages, robust benefits and training, and opportunities for HHA career advancement. Help at Home has established itself as a leader in effectively recruiting and

retaining employees and has a track-record of making significant investments in workforce-focused initiatives as set forth in greater detail in the response to Question 3 below.

3. What measures will you adopt to promote retention of specific categories of your workforce?

Preferred Response:

Help at Home will seek to leverage its market-leading expertise in hiring and retaining HHA workforces to build on the existing, proven recruiting and retention practices of Preferred. Help at Home has made significant investments in tools and programs to support its workforce, including initiatives such as reward and recognition programs, enriched benefit offerings, including access to retirement plans and an Employee Assistance Program, monthly employee satisfaction surveys, formalized new hire outreach at key post-hire milestones (first shift, 1 week post-hire, 2 weeks post-hire), deployment of a robust application tool and onboarding model to transform the HHA candidate hiring experience, and a Community Foundation which is a 503(c)(3) not-for-profit organization established to provide financial support to those in need within Help at Home's workforce. As soon as it is able, Help at Home expects to evaluate the viability of deploying its suite of recruiting and retention programs to support the workforces of Preferred.