STATE OF NEW YORK PUBLIC HEALTH AND HEALTH PLANNING COUNCIL

COMMITTEE DAY

<u>AGENDA</u>

March 28, 2024 10:15 a.m.

Empire State Plaza, Concourse Level, Meeting Room 6, Albany

I. COMMITTEE ON ESTABLISHMENT AND PROJECT REVIEW

Peter Robinson, Chair

A. Applications for Construction of Health Care Facilities/Agencies

Acute Care Services- Construction

Exhibit #1

	<u>Number</u>	Applicant/Facility
1.	232182 C	White Plains Hospital Center (Westchester County)
2.	241042 C	St. James Hospital (Steuben County)

Residential Health Care Facilities – Construction

Exhibit #2

	<u>Number</u>	Applicant/Facility
1.	231323 C	St. Mary's Hospital for Children (Queens County)

B. <u>Applications for Establishment and Construction of Health Care</u> Facilities/Agencies

Home Care Service Agency Licensures

Exhibit #3

Changes of Ownership

	<u>Number</u>	Applicant/Facility
1.	222105 E	Alliance For Health, Inc. (Geographical Service Area: Bronx, Kings, New York, Queens, Westchester, and Richmond Counties)

2.	222106 E	AccentCare Of New York, Inc. (Geographical Service Area: Bronx, Dutchess, Nassa Putnam, Rockland, Suffolk, Ulster and Westchester	•			
3.	222108 E	All Metro Home Care Services of New York, Inc. d/b/a All Metro Health Care (Geographical Service Area: Nassau, Queens, and Su	uffolk Counties)			
4.	222111 E	Allen Health Care Services d/b/a Elara Caring (Geographical Service Area: Dutchess, Nassau, Orange, Putnam, Queens, Rockland, Suffolk, Sullivan, Ulster, and Westchester Counties)				
5.	231047 E	SIAL Acquisition d/b/a The Veranda Assisted Living (Geographical Service Area: Kings, New York, Queens and Richmond Counties)				
6.	231232 E	Jewish Senior Life LHCSA, Inc., d/b/a Jewish Home Licensed Home Care (Geographical Service Area: Monroe, Livingston, On Wayne Counties)				
7.	7. 231300 E Community Health And Home Care, Inc. (Geographical Service Area: Broome, Cayuga, Cortland, Schuyler, Tioga, and Tompkins Counties)					
Am	abulatory Surgery Ce	nters - Establish/Construct	Exhibit # 4			
	<u>Number</u>	Applicant/Facility				
1.	232143 E	Saratoga-Schenectady Endoscopy Center, LLC (Saratoga County)				
2.	232173 E	Long Island Center for Digestive Health, LLC (Nassau County)				
3.	232243 E	Advanced Surgery Center (Rockland County)				
Dia	gnostic and Treatme	nt Centers – Establish/Construct	Exhibit # 5			
	<u>Number</u>	Applicant/Facility				
1.	1. 232201 B FJ Community Family Corp. d/b/a FJ Community Health Center (Queens County)					
Mic	Midwifery Birthing Center - Establish/Construct Exhibit # 6					

Number Applicant/Facility

1. 232163 B BSD Birthing Center of Rockland (Rockland County)

II. <u>ADJOURNMENT</u>

Agenda items may be called in an order that differs from above

White Plains Hospital Center and Subsidiaries

Consolidated Statements of Financial Position

		Decer 2022	nber 3	1 2021
		(In	Thousa	nds)
Assets				
Current assets:				
Cash and cash equivalents	\$	93,549	\$	38,435
Marketable and other securities		143,543		223,427
Receivables for patient care, net		125,253		97,772
Other receivables		6,636		4,345
Estimated insurance claims receivable, current portion		18,751		19,957
Other current assets		24,333		22,937
Total current assets		412,065		406,873
Assets limited as to use		33,443		33,735
Property, buildings and equipment, net		812,134		805,995
Right-of-use assets – operating leases		93,204		39,287
Estimated insurance claims receivable, net of current portion		69,727		68,999
Intangible assets		49,532		43,552
Other noncurrent assets		4,122		3,644
Total assets	\$	1,474,227	\$	1,402,085
Liabilities and net assets				
Current liabilities:	ф	100 000	ф	76.022
Accounts payable and accrued expenses	\$	109,809	\$	76,023
Accrued salaries, wages and related items		82,410		81,339
Estimated liability for malpractice claims, current portion		21,905		23,210
Estimated third-party payer liabilities, current portion		2,645		52,237
Deferred revenue		1 220		83
Long-term debt, current portion Lines of credit		1,238		6,622 25,000
		24,000 955		23,000 941
Finance lease liabilities, current portion Operating lease liabilities, current portion		7,995		7,700
Due to related parties, current portion		37,744		15,029
Total current liabilities		288,701		288,184
I are to me dille and of animals and an		2.006		4.210
Long-term debt, net of current portion Finance lease liabilities, net of current portion		2,996 5,458		4,219 6,427
Operating lease liabilities, net of current portion		87,268		33,012
Accrued pension liability		11,338		8,934
Estimated liability for malpractice claims, net of current portion		75,484		76,242
Estimated third-party payer liabilities, net of current portion		1,530		4,326
Due to related parties, net of current portion		270,277		273,078
Other noncurrent liabilities		26,519		27,955
Total liabilities		769,571		722,377
Commitments and contingencies				
Net assets:				
Net assets without donor restrictions:				
White Plains Hospital Center		682,268		656,163
Noncontrolling interest				3,035
Total net assets without donor restrictions		682,268		659,198
Net assets with donor restrictions	_	22,388		20,510
Total net assets		704,656		679,708
Total liabilities and net assets	\$	1,474,227	\$	1,402,085

See accompanying notes.

White Plains Hospital Center and Subsidiaries

Consolidated Statements of Operations

	Year Ended December 31			
		2022		2021
		(In Tho	เรลเ	nds)
Operating revenue				
Net patient service revenue	\$	1,071,158	\$	891,689
Other revenue		26,297		45,251
Total operating revenue		1,097,455		936,940
Operating expenses				
Salaries and wages		503,617		445,397
Employee benefits		98,842		88,299
Supplies and other expenses		376,875		305,958
Depreciation and amortization		58,208		48,240
Interest		9,346		5,997
Total operating expenses		1,046,888		893,891
Excess of operating revenue over operating expenses				
before other items		50,567		43,049

Continued on next page.

White Plains Hospital Center and Subsidiaries

Consolidated Statements of Operations (continued)

	Year Ended December 31 2022 2021				
		(In Thousands)			
Excess of operating revenue over operating expenses before other items (from previous page)	\$	50,567 \$	43,049		
Other items					
Net realized and changes in net unrealized gains and losses on marketable and other securities		(25,118)	2,178		
Net periodic pension benefit credits (non-service related)		1,164	686		
Excess of revenues over expenses before noncontrolling interest		26,613	45,913		
Income attributable to noncontrolling interests		(348)	(425)		
Excess of revenues over expenses		26,265	45,488		
Change in defined benefit pension plan liability to be					
recognized in future periods		(3,568)	11,651		
Insurance reimbursement for capital acquisitions		2,551	_		
FEMA funding for capital acquisitions		4,910	201		
Net assets released from restrictions used for purchases of					
property, buildings and equipment		3,649	6,214		
Transfer of net assets		(7,702)	(5,329)		
Change in net assets without donor restrictions	\$	26,105 \$	58,225		

See accompanying notes.

Consolidated Statement of Financial Position (000)

	11	/30/2023	Audited 2/31/2022	Variance
Assets:				
Current assets:				
Cash and cash equivalents	\$	61,895	\$ 93,549	\$ (31,654)
Investments and marketable securities	·	165,417	143,543	21,874
Receivables for patient care (net)		107,487	107,641	(154)
Receivables for professional services (net)		24,399	17,611	6,788
Estimated insurance recoveries		18,751	18,751	-
Other receivables		5,965	6,637	(672)
Other current assets		24,298	23,568	730
Total current assets		408,212	 411,300	(3,088)
Assets limited as to use		41,357	33,443	7,914
Intangible assets		49,532	49,532	-
Estimated insurance recoveries		69,727	69,727	-
Property, buildings, and equipment (net)		810,031	812,134	(2,103)
Right-of-use assets - operating leases		93,204	93,204	-
Other noncurrent assets		3,817	 4,122	(305)
Total assets	\$	1,475,879	\$ 1,473,461	\$ 2,418



CON#232182 Attachment B

Consolidated Statement of Financial Position (000)

	Audited				
	11/30/2023	12/31/2022	Variance		
Liabilites and net assets:					
Current liabilities:					
Accounts payable and accrued expenses *	\$ 78,465	\$ 112,199	\$ 33,735		
Accrued salaries, wages and related benefits	93,012	82,791	(10,221)		
Long-term debt, current portion	1,289	1,238	(52)		
Finance lease liabilities, current portion	893	956	63		
Line of credit	-	24,000	24,000		
Professional insured liabilities, current portion	3,155	3,155	-		
Estimated liability for malpractice claims	18,751	18,751	-		
Due to third-party payers	13,767	2,645	(11,122)		
Operating lease liabilities, current portion	7,995	7,995	-		
Due to related parties, net	24,862	34,204	9,342		
Total current liabilities	242,187	287,933	45,746		
Accrued pension liability	10,443	11,338	895		
Professional insured liabilities, net of current portion	3,428	5,757	2,330		
Estimated liability for malpractice claims	69,727	69,727	-		
Long-term debt, net of current portion	1,812	2,996	1,184		
Finance lease liabilities, net of current portion	4,662	5,458	796		
Operating lease liabilities, net of current portion	87,268	87,268	-		
Due to third-party payers	1,530	1,530	-		
Due to related parties	256,868	264,744	7,876		
Employee deferred compensation	18,882	15,918	(2,964)		
Other noncurrent liabilities	16,614	16,134	(480)		
Total liabilities	713,420	768,803	55,382		
Net assets:					
Net assets without donor restriction	737,682	682,270	55,412		
Net assets with donor restriction	24,777	22,389	2,388		
Total net assets	762,459	704,659	57,800		
Total liabilities and net assets	\$ 1,475,879	\$ 1,473,461	\$ 2,418		

CON#232182 Attachment B (Cont)



^{*} Capital liabilities at November 30, 2023 and December 31, 2022 were \$0.6M and \$6.3M respectively.

Consolidated Statement of Operations -Audit Format (000)

	Fa	or the Mont	th: 11/30/202	?3	11/30/2022		Year to date:	11/30/2023			11/30/2022	
<u>Description</u>	Actual	Budget	Var \$	Var %	Prior Year	Actual	Budget	Var \$	Var %	Prior Year	Var \$	Var %
Innationt	¢ 44.000	¢ 40 017	¢ 2102	7.8%	¢ 20.241	\$ 447,884	¢ 442.070	¢ E01E	1.1%	\$ 399,395	¢ 40.400	12.1%
Inpatient Outpatient	\$ 44,099 44,467	\$ 40,917 42,339	\$ 3,182 2,128	7.8% 5.0%	\$ 38,361 40,237	\$ 447,884 467,631	\$ 442,870 447,687	\$ 5,015 19,944	4.5%	\$ 399,395 396,867	\$ 48,489 70,764	17.8%
Oupalien	88,566		5,310	6.4%	78,598	915,515	890,557		2.8%	796,261		15.0%
D () 10)		83,256	•					24,959		-	119,254	
Professional Services	22,072	18,072	4,000	<u>22.1</u> %	16,097	215,687	190,500	25,187	13.2%	172,852	42,835	24.8%
Net Patient Service Revenue	110,638	101,328	9,309	9.2%	94,696	1,131,202	1,081,057	50,146	4.6%	969,114	162,089	16.7%
Other Revenue Sources	5,546	1,682	3,864	<u>229.7</u> %	3,080	26,091	16,100	9,990	<u>62.1</u> %		5,646	<u>27.6</u> %
Total Operating Revenue	116,184	103,010	13,173	12.8%	97,776	1,157,293	1,097,157	60,136	<u>5.5</u> %	989,558	167,735	<u>17.0</u> %
Expenses												
Salaries and Wages	52,337	46,280	(6,057)	(13.1%)	43,647	545,083	505,541	(39,542)	(7.8%)	456,206	(88,877)	(19.5%)
Employee Benefits	10,111	9,499	(611)	(6.4%)	9,467	112,619	108,710	(3,909)	(3.6%)	91,865	(20,754)	(22.6%)
Supplies and Other Costs	36,598	34,065	(2,533)	(7.4%)	34,030	380,852	364,601	(16,251)	(4.5%)	335,726	(45,125)	(13.4%)
Depreciation	4,862	5,112	249	4.9%	4,766	54,983	56,231	1,248	2.2%	53,903	(1,080)	(2.0%)
Interest	727	729	2	0.3%	760	8,229	8,187	(42)	(0.5%)	8,591	362	4.2%
Operating Expenses	104,635	95,686	(8,949)	(9.4%)	92,670	1,101,766	1,043,269	(58,496)	(5.6%)	946,290	(155,476)	(16.4%)
Operating Margin	<u>\$ 11,549</u>	<i>\$ 7,325</i>	<u>\$ 4,224</u>	<u>57.7</u> %	<u>\$ 5,106</u>	<u>\$ 55,527</u>	<u>\$ 53,887</u>	<u>\$ 1,640</u>	<u>3.0</u> %	<i>\$ 43,268</i>	<u>\$ 12,259</u>	<u>28.3</u> %
Realized Gains and Losses	(73)	-	(73)		(337)	(1,279)	-	(1,279)		(504)	(774)	
Change in DB Pension Liability	81	-	81		97	895	-	895		1,067	(172)	
Released from Restriction for Capital	17	-	17		483	1,797	-	1,797		3,289	(1,492)	
Income attributable to noncontrolling interests	-	-	-		-	-	-	-		(348)	348	
FEMA Funding for Capital	-	-	-		-	-	-	-		4,910	(4,910)	
Insurance Reimbursement Capital Contribution		-	-		262	1,502	-	1,502		2,065	23,098	
Change in FMV of Investments	7,526		7,526		6,150	6,376		-		(21,596)	-	
Net Margin	<u>\$ 19,101</u>	\$ 7,325	<u>\$ 11,776</u>		<u>\$ 11,761</u>	\$ 64,818	<i>\$ 53,887</i>	<i>\$ 4,555</i>		<i>\$ 32,151</i>	\$ 28,356	
EBIDA Margin	14.8%	12.8%				10.3%	10.8%			10.7%		
Operating Margin %	9.9%	7.1%				4.8%				4.4%		
Net Margin %	16.4%	7.1%				5.6%				3.2%		





Health Equity Impact Assessment

Part 1 - Project Details

CON Number: 232182

Facility Name: White Plains Hospital Center

Project Type: Full Review

Part 2 – Health Equity Impact Summary

The Independent Entity evaluated data from several sources to understand the health equity impacts of the proposed project. Most engaged stakeholders (92%) indicated full support of the new building. At White Plains Hospital Center (WPH), 60% of all emergency room discharges are patients with Medicare or Medicaid as the primary payer. Discharge data also supports that Hispanic and non-White patients have a higher percentage of emergency department visits and higher readmission rates. The project will expand access to emergency services and therefore will positively impact several medically underserved groups. WPH will also construct three more operating rooms, ADA compliant public entrances, and private rooms and waiting areas. Potential negative impacts to the community were identified as language and communication barriers, architectural concerns for the elderly and disabled, inadequate parking and increased traffic. WPH submitted a detailed mitigation plan to address these concerns.

Part 3 – Impact Assessment					
When answering questions in Part 3, the reviewer should be guided by the tenet, "Have my responses been reasonable considering the potential health consequences for a proposed project?"	No or small impact may occur	Moderate to large impact may occur			
Will the proposed project result in an adverse change in health outcomes experienced by the potentially impacted medically underserved group(s)?	\boxtimes				
2. Will the proposed project result in a reduction of use of services and health care by the potentially impacted medically underserved group(s)?	\boxtimes				
3. Will the proposed project result in a reduction of access to quality services and health care?	\boxtimes				
4. Will the proposed project result in an increase in health disparities or negative health consequences experienced by the potentially impacted medically underserved group(s)?	\boxtimes				
5. Will the proposed project increase systemic barriers to equitable access to services and health care (e.g., architectural barriers, indigent care, transportation, language barriers, etc.)?		×			
6. Will the proposed project adversely affect the perceived health status, quality of life, access to programs/services, etc. of potentially impacted medically underserved groups?	\boxtimes				
7. Will the proposed project impede the achievement of the highest level of health for the potentially impacted medically underserved group(s)?	\boxtimes				

Revised October 2023 Page 1 of 5

Key insights from community engagement and a summary of how the applicant plans to mitigate any negative health equity impacts to medically underserved groups.

Based on community engagement, moderate to large negative health equity impacts may occur due to this proposed project. The applicant has developed a mitigation plan to address these impacts to medically underserved groups in the service area.

Since patient capacity will increase as a result of the project, concerns were raised about physically accessing entrances, difficulty parking, traffic congestion, and the risk for falls amongst the elderly and disabled. WPH has planned to build a replacement parking lot and garage that will be large and close to the hospital entrance. For individuals with disabilities, entrances will be ADA compliant, and the number of handicap parking spaces will increase. WPH will also consider free parking, enhanced signage, valet services, and assistance for public transportation to address traffic congestion.

Other stakeholder concerns were communication and language barriers. WPH currently provides several language assistance services at no cost, employs bilingual staff, conducts inperson and video interpretation and translation, and internal staff education. WPH plans to address language needs by updating the phone system, website, call center, and screens, and will develop appropriate signs and uniform symbols. Furthermore, the Independent Entity identified patient costs as a barrier for affected groups. They recommended that WPH inform patients of estimated costs for services and translate financial information in other languages.

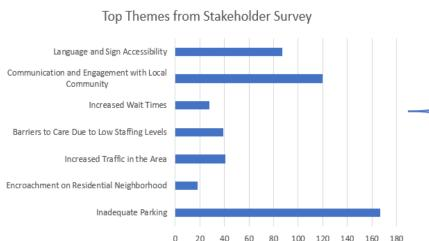
To further engage with community members and stakeholders, WPH plans to host listening sessions and conduct outreach by phone, email, and meetings, among other methods.

Table depicting the impact of the project on each medically underserved group.

rable depicting the impact of	the project on each medically underserved group.
Underserved Group	Impact of Project on Demographic
Low-income, people who are eligible for or receive public health benefits, people who do not have third-party health coverage or have inadequate third-party health coverage, others who are unable to obtain health care	60% of all discharges were from patients with Medicare or Medicaid as the primary payer therefore expanding capacity and services will benefit this group.
Racial and ethnic minorities, immigrants	 Individuals who identify as Hispanic or a race other than White have higher percent of ED visits, so expanding access to the ED will positively impact this demographic. Lack of language access and accessibility could negatively impact health outcomes for this group. WPH currently offers several language assistance services, employment of bilingual staff, and translated written materials, however, the readmission rate is higher for Spanish speakers. WPH currently monitors readmission rates, evaluating the language preferences of patients in addition to race and ethnicity to identify potential gaps in health literacy and improve care to reduce disparities.

	WPH has developed and launched internal education, which includes implicit bias to all employees. The program will be expanded to include new elements on systemic racism and psychological safety training to ensure effective communication with patients and families.
LGBTQ, Women	WPH currently has internal education regarding sexual orientation and gender identity (SOGI) training for all staff, cultural humility training (for medical directors and the ethics committee), awareness training of implicit bias, inclusive leadership, cultural competency, and ad hoc gender affirming care training.
Older adults, people with disabilities	 The project intends to create improved public entrances which would be handicap accessible. Access for patients with disabilities is facilitated through several auxiliary aides, such as hearing amplifiers, magnifying glasses, large button phones, vital documents in braille, and communication boards. One of the current parking garages with a pedestrian bridge connecting to the main entrance of the hospital will be taken down to accommodate the proposed constructions. Due to this, people with disabilities may experience additional impact including delays in accessing care and a risk for falls.

343 stakeholders were engaged, including public health experts, community members, current or former patients, employees, and community leaders. 92% of respondents support the project.

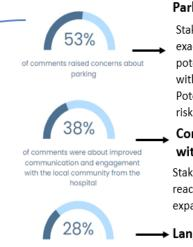


- "Please ensure there is adequate parking provided so folks using the space ... do not end up
 monopolizing parking in the residential neighborhood that surrounds the hospital"
- "Clear communication with the community is key"

In their words...

- "It would be very good if the new hospital had doctors and nurses who can help patients in different languages."
- "...we have seen a tremendous increase in traffic in our Highlands neighborhood. The proposed
 addition to White Plains Hospital with all of the additional employees, patients, visitors and EMS
 would dramatically increase traffic in our neighborhood and other surrounding neighborhoods. My
 husband and I feel that White Plains Hospital is large enough and we cannot support this proposal."
- "...Is this addition going to be a positive addition to what has been described by many as a broken US health care system which is not providing health, care or a viable system upon which people can depend. Will it provide more care providers and services, or will it just mean more administrators to protect revenue streams? Buildings do not provide health care; humans do."

But stakeholders have concerns about the proposed expansion:



Parking

Stakeholders are concerned that the project will exacerbate an already problematic parking situation, potentially increasing the distance for patients and those with disabilities/limited mobility to access the hospital. Potentially causing delays in accessing care and increasing risk for falls.

Communication and Engagement with Local Community

Stakeholders want to see the hospital continue to reach out to the local community, involving them in the expansion process.

→ Language Access

Traffic

Appropriate translation and language access services could help improve patient experience and outcomes.

13%

of comments raised concerns about increased traffic in the area

of comments raised concerns about

language access

Many stakeholders that live or work in the area raised concerns about how the expansion may affect local traffic, especially during peak times.



of comments expressed concern about access to care

Access to Care

By increasing space and services, patient volume will increase which would increase wait times causing delays in care; which may further exacerbate health disparities.

Part 4 – Conclusion

Olutomisin Akanbi

☑ Approval is recommended based on the information and analysis presented in the Health Equity Impact Assessment and the applicant's mitigation plan, which demonstrates the proposed project will not result in any significant adverse health equity impacts.
☐ Approval is not recommended based on the information and analysis presented in the Health Equity Impact Assessment, which demonstrates that the proposed project may result in one or more potentially large or significant adverse health equity impacts.
Lead DOH Office: Health Equity Impact Assessment Unit, Office of Health Equity and Human Rights
Date: 02/01/2024
Full Name of Reviewer: Cindy Olvina
Health Equity Impact Assessment Unit Director:

ST. JAMES HOSPITAL, INC. AND AFFILIATES

CONSOLIDATED STATEMENT OF FINANCIAL POSITION JUNE 30, 2023

		2023
ASSETS		
CURRENT ASSETS Cash and cash equivalents Patient accounts receivable, net Contract assets Grants and other receivables Current portion of third-party payor receivables, net Inventories Prepaid expenses and other current assets	\$	6,785,335 5,956,385 72,475 2,150,495 2,406,481 1,127,733 243,121
Total current assets		18,742,025
Loan receivable Property and equipment, net Asset available for sale Other receivables Assets limited as to use Other assets		5,441,600 60,656,033 500,000 940,794 713,020 7,696,736
Total assets	<u>\$</u>	94,690,208
LIABILITIES AND NET ASSETS		
CURRENT LIABILITIES: Current portion of long-term debt Accounts payable Accrued expenses Other current liabilities	\$	625,069 7,420,898 1,982,668 1,277,229
Total current liabilities		11,305,864
Long-term debt, net of debt issuance costs and current portion Estimated third-party payor settlements Other liabilities	_	14,904,813 833,770 7,786,269
Total liabilities		34,830,716
NET ASSETS: Without donor restrictions With donor restrictions		59,077,580 781,912
Total net assets		59,859,492
Total liabilities and net assets	\$	94,690,208

ST. JAMES HOSPITAL, INC. AND AFFILIATES

CONSOLIDATED STATEMENT OF FINANCIAL OPERATIONS AND CHANGES IN NET ASSETS FOR THE YEAR ENDED JUNE 30, 2023

	<u>2023</u>
NET ASSETS WITHOUT DONOR RESTRICTIONS:	
OPERATING REVENUES, GAINS AND OTHER SUPPORT: Patient service revenue Grant revenue Other operating revenue Net assets released from restrictions	\$ 46,250,137 4,287,916 896,515 90,772
Total revenue	51,525,340
EXPENSES: Salaries Benefits Professional and contracted services Supplies and other Insurance Depreciation and amortization	19,454,542 3,964,565 17,697,122 11,923,784 414,830 6,561,186
Total expenses	60,016,029
Loss from operations	(8,490,689)
NONOPERATING REVENUES: Investment income, net Other nonoperating revenue (loss) Deficiency of revenues over expenses	134,392 (480,071) (8,836,368)
OTHER ACTIVITY WITHOUT DONOR RESTRICTIONS: Transfers from URMC	336,907
Change in net assets without donor restrictions	(8,499,461)
NET ASSETS WITH DONOR RESTRICTIONS: Contributions Net assets released from restrictions	61,466 (90,772)
Change in net assets with donor restrictions	(29,306)
CHANGE IN NET ASSETS	(8,528,767)
NET ASSETS - beginning of year, as previously stated	69,799,282
PRIOR PERIOD ADJUSTMENT	(1,411,023)
NET ASSETS - beginning of year, as restated	68,388,259
NET ASSETS - end of year	\$ 59,859,492

Office of Health Equity and Human Rights Health Equity Impact Assessment Unit



Health Equity Impact Assessment

Part 1 – Project Details

CON Number: 241042

Facility Name: St. James Hospital

Project Type: Full Review

Part 2 – Health Equity Impact Summary

A summary statement or paragraph that succinctly demonstrates the anticipated health equity impacts of the proposed project (200 words or less).

The Applicant's service area includes portions of Allegany and Steuben counties. Notably, Allegany County is one of the poorest counties in New York. Due to the limited availability of medical services in the area, many patients must travel to Rochester or Buffalo, an up to 2-hour commute, to receive treatment. Long distance travel creates barriers for many medically underserved groups, such as those who are low-income, aging, and/or who live with disabilities, due to the costs and time involved in travel, limitations in vehicle ownership, and inability to travel independently. Allegany and Steuben counties also include an Amish community for whom the impact of long-distance travel is compounded.

The independent entity was able to engage with multiple stakeholders for input on the project, including the Allegany and Steuben County health departments. Interviewed stakeholders strongly support the project, which is expected to not only improve availability and access to services but improve the quality of life for patients and their loved ones. Since there are significant disparities in the availability of ICU beds between wealthier urban and lower income rural communities in the Unites States, which impact mortality rates, increasing ICU beds may also reduce mortality rates for the service area. Finally, the proposed project will increase opportunities for staffing which will improve the "career pipeline" for hospital staff.

Part 3 – Impact Assessment		
When answering questions in Part 3, the reviewer should be guided by the tenet, "Have my responses been reasonable considering the potential health consequences for a proposed project?"	No or small impact may occur	Moderate to large impact may occur
Will the proposed project result in an adverse change in health outcomes experienced by the potentially impacted medically underserved group(s)?	\boxtimes	
2. Will the proposed project result in a reduction of use of services and health care by the potentially impacted medically underserved group(s)?	\boxtimes	
3. Will the proposed project result in a reduction of access to quality services and health care?	\boxtimes	
4. Will the proposed project result in an increase in health disparities or negative health consequences experienced by the potentially impacted medically underserved group(s)?		
5. Will the proposed project increase systemic barriers to equitable access to services and health care (e.g., architectural barriers, indigent care, transportation, language barriers, etc.)?	\boxtimes	
6. Will the proposed project adversely affect the perceived health status, quality of life, access to programs/services, etc. of potentially impacted medically underserved groups?	\boxtimes	
7. Will the proposed project impede the achievement of the highest level of health for the potentially impacted medically underserved group(s)?	\boxtimes	

Key insights from community engagement and a summary of how the applicant plans to mitigate any negative health equity impacts to the medically underserved groups identified (200 words or less).

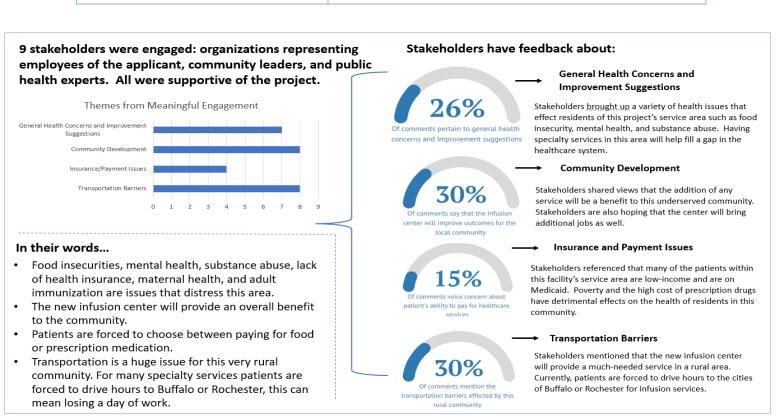
The following themes were identified during the meaningful engagement portion of the Health Equity Impact Assessment: general health concerns, improvement suggestions, community development, insurance and payment issues, and transportation barriers.

The Applicant plans to establish a community advisory board to continue engagement with stakeholders. The Applicant additionally plans to advocate with their community stakeholders, like local officials and community support agencies, to address transportation and post-discharge care challenges for medically underserved groups. The independent entity recommended improved care coordination, which includes support for utilizing transportation services, home visitation by community health workers post-discharge, and telehealth. The Applicant has agreed to consider and implement these suggestions.

Table depicting the impact of the project on each medically underserved group.

Underserved Group	Impact of Project on Demographic			
Low-income, persons living in rural area, people who are eligible	 Low-income persons in rural areas are less likely to have vehicles and it can be difficult to access 			
for or receive public health benefits, people who do not have	reliable transportation which creates a barrier to receiving care. A local ICU and rehab services will			

third-party health coverage or have inadequate third-party health coverage, other people who are unable to obtain health care	 reduce distance to care for patients within the service area. Travel times for family and visitors is also reduced by providing these services locally, which should improve the quality of life for patients and has been shown to improve patient safety. St. James Hospital accepts Medicaid insurance.
Older adults, people with disabilities	 The same transportation issues listed above for low-income persons living in rural areas are applicable and magnified for people with disabilities and older adults. Older adults and people with disabilities are also likely to have a greater need for rehabilitation services and are exposed to increased risks that lead to ICU stays.
Amish	Transportation and financial issues may be exacerbated for this population due to cultural factors. Improving access to services, via the establishment of care options locally, could reduce barriers for this group.



Part 4 - Conclusion

Approval is recommended based on the information and analysis presented in the Health Equity Impact Assessment and the applicant's mitigation plan, which demonstrates the proposed project will not result in any significant adverse health equity impacts.
☐ Approval is not recommended based on the information and analysis presented in the Health Equity Impact Assessment, which demonstrates that the proposed project may result in one or more potentially large or significant adverse health equity impacts.
Lead DOH Office: Health Equity Impact Assessment, Office of Health Equity and Human Rights

Date:

03/12/2024

Full Name of Reviewer:

Aleina Campbell

Health Equity Impact Assessment Unit Director:

Olutomisin Akanbi

MEMO

TO: CON Project File **RE:** CON Project # 241042

DATE: 03/04/24

Service Location: 411 Canisteo Street, Hornell, NY 14843

Description: Convert 2 Medical/Surgical beds to Intensive Care beds and certify a 4-bed Swing Bed Program with no change in total bed count

Project Capital Cost. \$40,264.00

Community Need: Both the lack of ICU and transition beds in Steuben County (and most surrounding counties) indicate a need for this type of service for both patients and families

Projected Changes to Community Access: This will allow patients (and families) in need of "Step-Up" care and skilled nursing care to stay in place at St. James, which is a service that has been lacking in the area for some time.

Given the above findings, staff recommend approval of the application to convert the beds to the new designations ("Step Up" and skilled nursing swing beds)

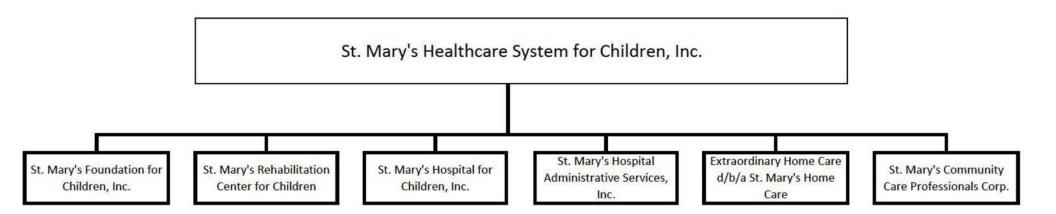
Recommendation: Approval *Contingencies*: None

Conditions: None

Comments: None



Organizational Chart



St. Mary's Healthcare System for Children, Inc.

CONSOLIDATED BALANCE SHEETS

December 31,

	2022	2021
ASSETS		1. 1925 <u> </u>
Current assets		
Cash and cash equivalents	\$ 19,421,362	\$ 30,188,282
Investments	52,282,139	35,596,587
Accounts receivable	15,778,475	15,291,778
Contributions receivable - net	43,525	137,562
Other receivables	931,773	649,392
Prepaid expenses and other assets	713,983	612,190
Assets whose use is limited - cash and cash equivalents	1,712,694	1,723,901
Total current assets	90,883,951	84,199,692
Non-current assets		
Fixed assets, net	89,129,005	93,898,456
Right-of-use asset	2,984,646	2
Assets whose use is limited - cash and cash equivalents, net	18,000,000	19,000,000
Total assets	\$ 200,997,602	\$ 197,098,148
LIABILITIES AND NET ASSETS		
Current liabilities		
Accounts payable and accrued expenses	\$ 20,731,549	\$ 22,195,726
Current portion of mortgage payable	3,480,000	3,430,000
Current portion of construction loan payable	250,029	234,562
Current portion of lease liability	1,560,870	
Accrued interest payable	140,017	147,312
Deferred contribution	1,000,000	1,000,000
Refundable advances	13,978,845	12,267,521
Total current liabilities	41,141,310	39,275,121
Long-term liabilities		
Mortgage payable, net	61,492,275	64,928,289
Construction loan payable, net	4,072,921	4,322,950
Lease liability, net	1,952,082	ā
Estimated amount due to third-party payors	26,111,974	26,200,007
Deferred contribution	18,000,000	19,000,000
Other long-term liabilities	290,000	539,603
Total liabilities	153,060,562	154,265,970
Net assets		
Without donor restrictions	47,040,229	41,853,443
With donor restrictions	896,811	978,735
Total net assets	47,937,040	42,832,178
Total liabilities and net assets	\$ 200,997,602	\$ 197,098,148

St. Mary's Healthcare System for Children, Inc.

CONSOLIDATED STATEMENTS OF OPERATIONS AND CHANGES IN NET ASSETS

Years ended December 31,

	2022			2021		
	Without Donor	With Donor		Without Donor	With Donor	
	Restrictions	Restrictions	Total	Restrictions	Restrictions	Total
Operating revenues						
Inpatient, facility-based and community program revenues		•			•	
Inpatient services	\$ 93,043,116	\$ -	\$ 93,043,116	\$ 90,988,493	\$ -	\$ 90,988,493
Facility-based services	13,760,542	-	13,760,542	9,079,700	-	9,079,700
Community programs	44,282,316		44,282,316	43,064,328		43,064,328
Total inpatient, facility-based and community program revenues	151,085,974	-	151,085,974	143,132,521	-	143,132,521
Contributions	1,328,382	2,338,754	3,667,136	1,236,499	2,065,915	3,302,414
Other revenue	4,650,052	-	4,650,052	2,634,167	-	2,634,167
Special events revenue	155,820	-	155,820	32,223	-	32,223
Special events contributions	884,840	-	884,840	490,203	-	490,203
Net assets released from restrictions for operations - pediatric						
health care	2,420,678	(2,420,678)		1,784,686	(1,784,686)	
Total operating revenues	160,525,746	(81,924)	160,443,822	149,310,299	281,229	149,591,528
Operating expenses						
Salaries and benefits	107,818,966	-	107,818,966	102,520,409	-	102,520,409
Fees and purchased services	19,238,152	-	19,238,152	17,661,138	-	17,661,138
Supplies and materials	5,769,723	-	5,769,723	5,471,971	-	5,471,971
Other direct expenses	3,340,085	-	3,340,085	2,962,932	-	2,962,932
Insurance and other expenses	2,223,879	-	2,223,879	1,850,426	-	1,850,426
Rent expense	2,304,786	-	2,304,786	1,751,455	-	1,751,455
Depreciation and amortization	6,605,513	-	6,605,513	6,791,618	-	6,791,618
New York State cash assessment fee	6,684,934	-	6,684,934	6,261,481	-	6,261,481
Interest	1,711,913		1,711,913	1,827,013		1,827,013
Total operating expenses	155,697,951		155,697,951	147,098,443		147,098,443
Operating income	4,827,795	(81,924)	4,745,871	2,211,856	281,229	2,493,085
Nonoperating revenues, expenses, gains and losses						
Contributions	-	41,856	41,856	-	-	-
Investment income/(loss) - net	135,961	-	135,961	(125,253)	-	(125,253)
Miscellaneous income	181,174		181,174	52,925		52,925
Total nonoperating revenues, expenses, gains and losses	317,135	41,856	358,991	(72,328)		(72,328)
Excess revenues over expenses, and nonoperating revenues, expenses, gains and losses	5,144,930	(40,068)	5,104,862	2,139,528	281,229	2,420,757
Net assets released from restrictions - capital acquisitions (Note 6)	41,856	(41,856)				
CHANGE IN NET ASSETS	5,186,786	(81,924)	5,104,862	2,139,528	281,229	2,420,757
Net assets - beginning of year	41,853,443	978,735	42,832,178	39,713,915	697,506	40,411,421
Net assets - end of year	\$ 47,040,229	\$ 896,811	\$ 47,937,040	\$ 41,853,443	\$ 978,735	\$ 42,832,178

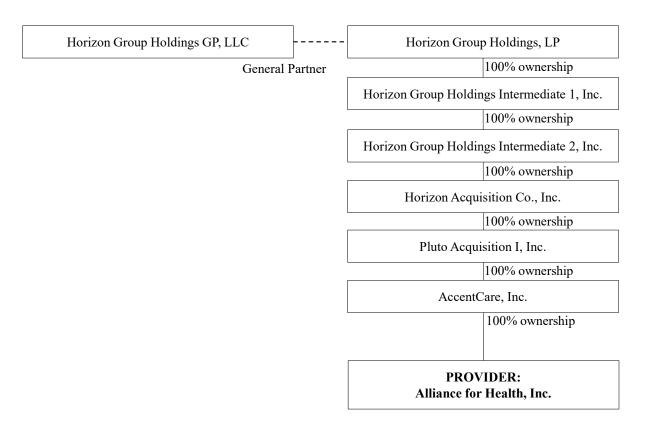
St. Mary's Healthcare System for Children, Inc Consolidated Balance Sheet As of November 30, 2023 vs. December 31, 2022

	Year To Date	Year Ending	Φ \/avianaa	0/ \/avianaa
	11/30/2023	12/31/2022	\$ Variance	% Variance
Assets	Current Year Balance	Prior Year	Difference	
Current Assets				
Cash and Cash Equivalents	22,407,102.99	19,703,703.89	2,703,399.10	13.72%
Accounts Receivable, Net	13,293,664.29	15,778,475.00	(2,484,810.71)	-15.75%
Contributions Receivable	312,084.23	43,525.00	268,559.23	617.02%
Short Term Investments	76,378,908.60	71,172,990.00	5,205,918.60	7.31%
Other Receivables	202,259.60	876,504.00	(674,244.40)	-76.92%
Prepaid Expenses and Other Assets	1,017,101.80	842,539.00	174,562.80	20.72%
Total Current Assets	113,611,121.51	108,417,736.89	5,193,384.62	4.79%
Limited Use Assets				
Deferred Mortgage Payable	419,340.08	430,352.00	(11,011.92)	-2.56%
Total Limited Use Assets	419,340.08	430,352.00	(11,011.92)	-2.56%
Long-term Assets				
Property & Equipment	87,652,422.75	89,986,730.72	(2,334,307.97)	-2.59%
Right-of-Use Asset, net	2,127,851.00	2,984,646.00	(856,795.00)	-28.71%
Total Long-term Assets	89,780,273.75	92,971,376.72	(3,191,102.97)	-3.43%
Total Assets	203,810,735.34	201,819,465.61	1,991,269.73	0.99%
Liabilities and Net Assets		· · ·	· ·	
Liabilities				
Short-term Liabilities				
Accounts Payable	20,955,799.51	20,835,704.00	120,095.51	0.58%
Deferred Revenue	30,004,755.41	32,978,845.00	(2,974,089.59)	-9.02%
Estimated Third-Party Liabilities	25,822,855.28	26,111,973.61	(289,118.33)	-1.11%
Total Short-term Liabilities	76,783,410.20	79,926,522.61	(3,143,112.41)	-3.93%
Long Term Liabilities				
Mortgage Payable	62,640,000.00	65,830,000.00	(3,190,000.00)	-4.85%
Mortgage Payable - New Unit	4,095,008.00	4,322,950.00	(227,942.00)	-5.27%
Lease Liability	2,475,380.88	3,512,953.00	(1,037,572.12)	-29.54%
Other Long-term Liabilities	290,000.00	290,000.00	0.00	0.00%
Total Long Term Liabilities	69,500,388.88	73,955,903.00	(4,455,514.12)	-6.02%
Total Liabilities	146,283,799.08	153,882,425.61	(7,598,626.53)	-4.94%
Net Assets	57,526,936.26	47,937,040.00	9,589,896.26	20.01%
Total Liabilities and Net Assets	203,810,735.34	201,819,465.61	1,991,269.73	0.99%

St. Mary's Healthcare System for Children, Inc Consolidated Statement of Activities - Actual vs Budget For the Period Ending November 30, 2023

		Month Ending	I		01/01/2023 Throu 11/30/2023	ıgh
	Actual		Budget minus actual	Actual		Budget minus actual
Operating Revenue						
Inpatient Revenue	7,949,059.27	7,528,041.00	421,018.27	87,458,921.15	83,807,122.00	3,651,799.15
Facility-Based Revenue	1,579,030.37	1,634,222.00	(55,191.63)	17,959,404.27	17,127,271.00	832,133.27
Community Revenue	3,655,601.66	3,993,296.00	(337,694.34)	41,388,565.53	41,978,666.00	(590,100.47)
Grant Revenues	55,305.00	54,500.00	805.00	819,293.08	599,500.00	219,793.08
Revenue - Other	305,674.29	55,226.00	250,448.29	2,917,299.07	615,754.00	2,301,545.07
Contributions - Unrestricted	262,771.30	263,176.00	(404.70)	1,223,911.90	1,340,576.00	(116,664.10)
Contributions In Kind	0.00	0.00	0.00	1,917.79	0.00	1,917.79
Total Operating Revenue	13,807,441.89	13,528,461.00	278,980.89	151,769,312.79	145,468,889.00	6,300,423.79
Expenditures						
Personnel						
Salary and Wages	6,632,271.70	, ,	119,828.30	74,164,604.37	73,379,669.00	(784,935.37)
PR Benefits	2,423,190.03	2,128,485.00	(294,705.03)	24,798,935.63	23,332,301.00	(1,466,634.63)
PR Taxes	519,494.36	540,811.00	21,316.64	5,814,866.60	5,931,963.00	117,096.40
Purchased & Service Contracts	1,713,968.21	1,530,165.00	(183,803.21)	17,728,449.43	16,519,374.00	(1,209,075.43)
Professional Fees	45,861.29	79,570.00	33,708.71	753,100.69	878,480.00	125,379.31
Leases, Rentals & Insurance	352,345.25	356,968.00	4,622.75	3,556,413.10	3,929,738.00	373,324.90
Other Direct Expenses	204,387.91	252,142.00	47,754.09	2,769,180.60	2,852,981.00	83,800.40
Supplies and Materials	509,588.49	463,574.00	(46,014.49)	5,256,499.42	5,160,146.00	(96,353.42)
Interest Expense	158,236.21	158,687.00	450.79	1,810,221.23	1,799,826.00	(10,395.23)
Bad Debt	81,759.00	,	833.00	914,797.00	915,630.00	833.00
NYS Assessment Expense	793,998.00	663,175.00	(130,823.00)	6,658,611.00	6,380,324.00	(278,287.00)
Depreciation	505,250.00	505,565.00	315.00	5,627,476.00	5,627,791.00	315.00
Total Expenditures	13,940,350.45	13,513,834.00	(426,516.45)	149,853,155.07	146,708,223.00	(3,144,932.07)
Operating Surplus/(Deficit)	(132,908.56)	14,627.00	(147,535.56)	1,916,157.72	(1,239,334.00)	3,155,491.72
Restricted Contributions	(63,346.09)	175,340.00	(238,686.09)	3,101,207.11	2,753,723.00	347,484.11
Development	(62,148.00)	(81,232.00)	19,084.00	(633,387.00)	(749,953.00)	116,566.00
Investment Income:						
Realized Gain/(Loss)	(28,577.31)		(28,577.31)	115,298.04		115,298.04
Unrealized Gain/(Loss)	3,311,579.12		3,311,579.12	3,754,037.48		3,754,037.48
Interest/Dividends	132,959.54		132,959.54	1,555,162.78		1,555,162.78
Fees	(7,190.96)		(7,190.96)	(218,578.72)		(218,578.72)
Net Income (loss)	3,150,367.74	108,735.00	3,041,632.74	9,589,897.41	764,436.00	8,825,461.41

Alliance for Health, Inc. Organizational Chart New Control Structure



WORKFORCE QUESTIONS - Alliance for Health, Inc.

What is the current availability of professional/paraprofessional workers to staff your program?

As this application relates only to a change in an indirect controlling entity, there are no staffing considerations applicable here. There will be no changes to the Provider's day to day operations, policies or procedures, officers or directors, or managing employee because of this change in controlling entity. The Provider has over 3,000 staff available to continue to provide services.

Who are the competing employers?

As this application relates only to a change in an indirect controlling entity, discussion of competing employers is not applicable here. The provider is operational already and there will be no changes to the Provider's day to day operations, policies or procedures, officers or directors, or managing employee because of this change in controlling entity.

How do you propose to successfully compete? Include training, recruitment, and transportation strategies.

There is no competition strategy necessary here. This application relates only to a change in an indirect controlling entity. There will be no changes to the Provider's day to day operations, policies or procedures, officers or directors, or managing employee because of this change in controlling entity.

How do you coordinate with the Department of Labor or any other local workforce initiatives?

There is no coordination needed related to this licensure application. This application relates only to a change in an indirect controlling entity. There will be no changes to the Provider's day to day operations, policies or procedures, officers or directors, or managing employee because of this change in controlling entity.

What impact will the initiation/expansion of your program have on the workforce or other health care providers in the community?

There is no initiation or expansion of the program contemplated here, so there is no impact to address. This application relates only to a change in an indirect controlling entity. There will be no changes to the Provider's day to day operations, policies or procedures, officers or directors, or managing employee because of this change in controlling entity.

How will you minimize any adverse impact?

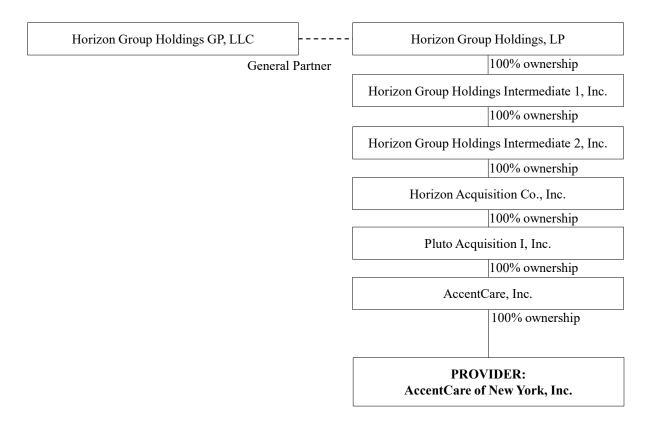
There is no change of services contemplated here, so there is no adverse impact to address. This application relates only to a change in an indirect controlling entity. There will be no changes to the Provider's day to day operations, policies or procedures, officers or directors, or managing employee because of this change in controlling entity.

What measures will you adopt to promote retention of specific categories of your workforce?

There are no specific retention measures needed here. This application relates only to a change in an indirect controlling entity. There will be no changes to the Provider's day to day operations, policies or procedures, officers or directors, or managing employee because of this change in controlling entity.

AccentCare of New York, Inc. Organizational Chart

New Control Structure



AccentCare of New York, Inc. Workforce Questions

What is the current availability of professional/paraprofessional workers to staff your program?

As this application relates only to a change in an indirect controlling entity, there are no staffing considerations applicable here. There will be no changes to the Provider's day to day operations, policies or procedures, officers or directors, or managing employee because of this change in controlling entity. The Provider has over 3,000 staff available to continue to provide services.

Who are the competing employers?

As this application relates only to a change in an indirect controlling entity, discussion of competing employers is not applicable here. The provider is operational already and there will be no changes to the Provider's day to day operations, policies or procedures, officers or directors, or managing employee because of this change in controlling entity.

How do you propose to successfully compete? Include training, recruitment, and transportation strategies.

There is no competition strategy necessary here. This application relates only to a change in an indirect controlling entity. There will be no changes to the Provider's day to day operations, policies or procedures, officers or directors, or managing employee because of this change in controlling entity.

How do you coordinate with the Department of Labor or any other local workforce initiatives?

There is no coordination needed related to this licensure application. This application relates only to a change in an indirect controlling entity. There will be no changes to the Provider's day to day operations, policies or procedures, officers or directors, or managing employee because of this change in controlling entity.

What impact will the initiation/expansion of your program have on the workforce or other health care providers in the community?

There is no initiation or expansion of the program contemplated here, so there is no impact to address. This application relates only to a change in an indirect controlling entity. There will be no changes to the Provider's day to day operations, policies or procedures, officers or directors, or managing employee because of this change in controlling entity.

How will you minimize any adverse impact?

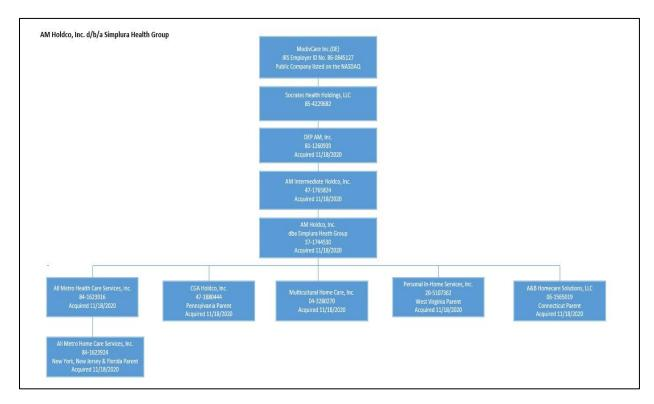
There is no change of services contemplated here, so there is no adverse impact to address. This application relates only to a change in an indirect controlling entity. There will be no changes to the Provider's day to day operations, policies or procedures, officers or directors, or managing employee because of this change in controlling entity.

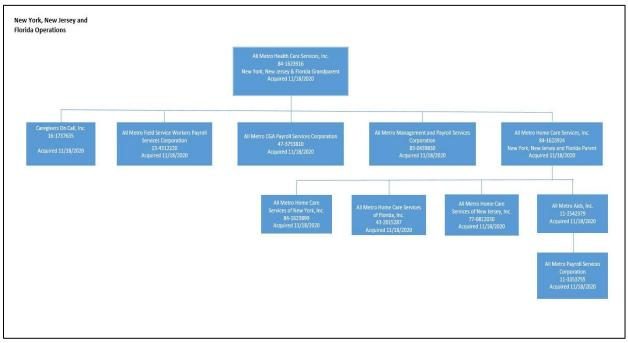
What measures will you adopt to promote retention of specific categories of your workforce?

There are no specific retention measures needed here. This application relates only to a change in an indirect controlling entity. There will be no changes to the Provider's day to day operations, policies or procedures, officers or directors, or managing employee because of this change in controlling entity.

CON# 222108 OALTC Attachment A

ATTACHMENT A ORGANIZATIONAL CHART





ATTACHMENT B - WORKFORCE QUESTIONS

What is the current availability of professional/paraprofessional workers to staff your program? Who are the competing employers? How do you propose to successfully complete? Include training, recruitment, and transportation strategies. How do you coordinate with the Department of Labor or any other local workforce initiatives?

All Metro Home Care Services of New York, Inc. ("All Metro") has 12 branches throughout New York State with approximately 5,000 professional and paraprofessional workers. The majority of All Metro's workers are paraprofessionals.

Competing employers are LHCSAs in our services areas which include the following counties: Albany, Allegany, Broome, Bronx, Cayuga, Cattaraugus, Chautauqua, Chemung, Chenango, Clinton, Columbia, Cortland, Delaware, Dutchess, Erie, Essex, Franklin, Fulton, Genesee, Greene, Hamilton, Herkimer, Jefferson, Kings, Lewis, Livingston, Madison, Monroe, Montgomery, Nassau, New York, Niagara, Oneida, Onondaga, Ontario, Orange, Orleans, Oswego, Otsego, Putnam, Queens, Rensselaer, Richmond, Rockland, Saratoga, Schenectady, Schoharie, Schuyler, Seneca, Steuben, St. Lawrence, Suffolk, Thompkins, Tioga, Warren, Washington, Wayne, Westchester, Wyoming, and Yates.

All Metro has been successfully competing for labor through training programs (PCA and HHA), recruitment campaigns through the internet, Facebook, job boards, etc. All Metro also utilizes Uber and cab companies to provide workers with transportation to their patients.

All Metro attends local job fairs and other events sponsored by local unemployment offices and the Department of Labor.

What impact will the initiation/expansion of your program have on the workforce or other health care providers? How will you minimize any adverse impact?

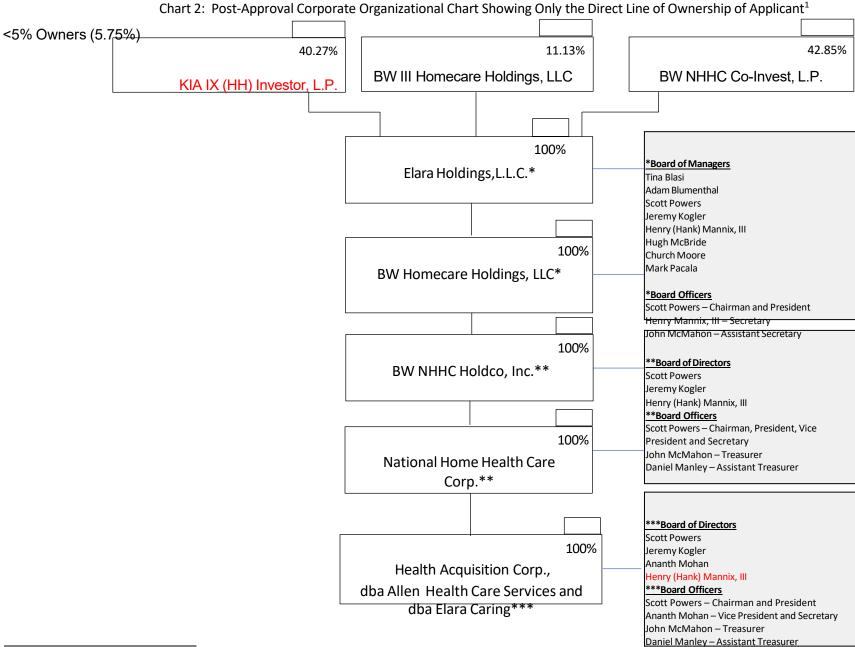
All Metro has been a licensed home care services agency since 1980 and has served thousands of patients over the past 43 years. Its presence in the communities has been and will continue to be a benefit to patients and families it has had the privilege of serving, allowing them to stay in their homes and active in their community.

Given that All Metro is a long-standing existing LHCSA, it does not anticipate negatively impacting other health care providers.

What measures will you adopt to promote retention of specific categories of your workforce?

All Metro is continuously assessing and evaluating retention of its workers to ensure great continuity of care and to ensure that workforce members are afforded the tools and conditions of employment to be successful. Some of the strategies employed over the last several years include free cell phones and cellular plans, a 401k plan with a 6% company match, affordable health care insurance, paid time off, and holiday pay. Also, as an 1199 SEIU employer in its downstate offices (Lynbrook, Mount Vernon, NYC, Port Jefferson, and Babylon), All Metro offers union benefit packages which include generous PTO, holiday pay, comprehensive affordable health insurance, a pension fund and free training.

Allen Health Care Services/Elara Caring – Organizational Chart



¹ For a complete listing of all affiliates and subsidiaries of Applicant, please see Chart 4 titled Post-Approval Corporate Organizational Chart Including All Affiliates and Subsidiaries.

Name	Affiliation From	Affiliation To	Facility Name	Type of Facility
Scott Powers	5/15/2018	Ongoing	Jordan Home Health Care, LLC	Home Health Agency
Scott Powers	11/5/2015	Ongoing	New England Home Care, Inc	Home Health Agency
Scott Powers	11/1/2016	Ongoing	America at Home Healthcare and Nursing Services, LTD	Home Health Agency
Scott Powers	11/1/2016		First Care Healthcare, Inc.	Home Health Agency
Scott Powers	11/1/2016		Home Health of Illinois, LLC	Home Health Agency
Scott Powers	11/1/2016		Hospice of Illinois, LLC	Hospice
Scott Powers	11/1/2016		Great Lakes Caring Hospice C IL, LLC	Hospice
Scott Powers	11/1/2016		SeniorCare Services, LLC	Home Services
Scott Powers	11/1/2016		Shemanske, Inc.	Agency Home Services
Scott Powers	7/7/2018	Ongoing	GLC Home Health NIN, LLC	Agency Home Health Agency
Scott Powers		Onneine	A.C. & Associates, Inc.	Home Health Agency
Scott Powers	11/1/2016		Community Home Health Network of	Home Health Agency
Scott Powers	11/1/2016	Ongoing	Indiana, LLC Day By Day Hospice, Inc.	Hospice
Scott Powers	11/1/2016			
	11/1/2016	Ongoing	Great Lakes Caring Hospice C IN LLC	Hospice Personal Service
Scott Powers	11/1/2016	Ongoing	Irish Home Care, Inc.	Agency
Scott Powers	11/1/2016	Ongoing	Heart of America Hospice Kansas, LLC	Hospice Home Health
Scott Powers	5/15/2018	Ongoing	Bradbury Home Health, Inc.	Agency Home Health
Scott Powers	5/15/2018	Ongoing	Central Louisiana Health Services Inc.	Agency Home Health
Scott Powers	5/15/2018	Ongoing	Excel Home Health Services, Inc.	Agency Home Health
Scott Powers	5/15/2018	Ongoing	Health Care Visions III, Inc.	Agency
Scott Powers	5/15/2018	Ongoing	Louisiana Home Healthcare Partners, LLC	Home Health Agency
Scott Powers	5/15/2018	Ongoing	Louisiana Home Healthcare Partners, LLC	Home Health Agency
Scott Powers	5/15/2018	Ongoing	Louisiana Home Healthcare Partners,	Home Health Agency
Scott Powers	5/15/2018	Ongoing	Louisiana Home Healthcare Partners,	Home Health Agency
Scott Powers		Ongoing	Medistar Home Health of Baton Rouge,	ноте неакт Agency
Scott Powers	5/15/2018		LLC Medistar Home Health of Marksville, LLC	Home Health
	5/15/2018		Modistar Hama Haalth of Marries 110	Agency Home Health
Scott Powers	5/15/2018		Medistar Home Health of Monroe, LLC	Agency Home Health
Scott Powers	5/15/2018	Ongoing	PrimeCare Network, LLC	Agency Home Health
Scott Powers	5/15/2018	Ongoing	PrimeCare Network of Monroe, LLC	Agency Home Health
Scott Powers	5/15/2018	Ongoing	SimCor, L.L.C.	Agency Home Health
Scott Powers	5/15/2018	Ongoing	Thompson Health Services, Inc.	Agency
Scott Powers	5/15/2018	Ongoing	First Choice Hospice, Inc	Hospice
Scott Powers	5/15/2018	Ongoing	Louisiana Home Healthcare Partners, LLC	Home and Community Based
Scott Powers	11/1/2016	Ongoing	America at Home Healthcare and	Services Home Health Agency
Scott Powers			Nursing Services, LTD Medical Resources Home Health Corp	Home Health Agency
Scott Powers	11/5/2015	Ongoing	Seacoast Angels Hospice, LLC	Hospice
Scott Powers	11/1/2016		GLC Home Health SWMI, LLC	ноте неакт
Jedet i Jweis	7/7/2018	Origoning	GLC HOTTIE HEALTH SWIVII, LLC	Agency

Scott Powers	11/1/2016	Ongoing	LLC	Agency
Scott Powers	11/1/2016	Ongoing	Great Lakes Home Health Services, Inc.	Home Health Agency
Scott Powers	11/1/2016	Ongoing	Nurturing Home Care, Inc.	Home Health Agency
Scott Powers	11/1/2016	Ongoing	Great Lakes Caring Hospice NW MI, LLC	Hospice
Scott Powers	11/1/2016	Ongoing	Great Lakes Caring Hospice E MI, LLC	Hospice
Scott Powers	11/1/2016	Ongoing	OP Hospice LLC	Hospice
Scott Powers	11/1/2016	Ongoing	Great Lakes Home Health Services, Inc.	Hospice
Scott Powers	11/1/2016	Ongoing	Great Lakes Senior Care LLC	Personal Care Services
Scott Powers	11/1/2016	Ongoing	Seacoast Angels, Inc.	Agency
Scott Powers	5/15/2018	Ongoing	Pyramid Home Health, Inc.	Home Health Agency
Scott Powers	5/15/2018	Ongoing	Pyramid Home Healthcare, Inc.	Home Health Agency
Scott Powers	5/15/2018	Ongoing	Pyramid Home Health Services-Jefferson City, Inc.	Home Health Agency
Scott Powers	5/15/2018	Ongoing	Tri-County Home Health, Inc.	Home Health Agency
Scott Powers	11/1/2016	Ongoing	Grace Hospice, LLC	Hospice
Scott Powers	5/15/2018	Ongoing	Tri-County Hospice Services, Inc.	Hospice
Scott Powers	5/15/2018	Ongoing	Pyramid Homemaker Services, Inc.	Personal Care Services
Scott Powers	5/15/2018	Ongoing	Tri-County Group XV, Inc.	Personal Care Services
Scott Powers	11/5/2015	Ongoing	Accredited Health Services, Inc.	Health Care Service Firm
Scott Powers	11/1/2016	Ongoing	Great Lakes Home Health Ohio 1, LLC	Agency
Scott Powers	11/1/2016	Ongoing	Great Lakes Home Health Ohio 2, LLC	Agency
Scott Powers	11/1/2016	Ongoing	OP Hospice - Ohio LLC	Hospice
Scott Powers	5/15/2018	Ongoing	Healthcare Innovations In-Home Services of Hugo, LLC	Home Health Agency
Scott Powers	5/15/2018	Ongoing	Healthcare Innovations In-Home Services V, LLC	Home Health Agency
Scott Powers	5/15/2018	Ongoing	Healthcare Innovations In-Home Services of Oklahoma City, LLC	Home Health Agency
Scott Powers	5/15/2018	Ongoing	Healthcare Innovations In-Home Services of Purcell, LLC	Home Health Agency
Scott Powers	5/15/2018	Ongoing	Homecare Clinicians, LLC	Home Health Agency
Scott Powers	5/15/2018	Ongoing	Homecare Clinicians, LLC	Home Health Agency
Scott Powers	5/15/2018		Ross Home Health of Chickasha, LLC	Home Health Agency
Scott Powers	5/15/2018	Ongoing	Ross Home Health of Enid, LLC	Home Health Agency
Scott Powers	5/15/2018	Ongoing	Indian Territory Home Health and Hospice I, LLC	Home Health Agency
Scott Powers	5/15/2018	Ongoing	Indian Territory Home Health and Hospice II, LLC	Home Health Agency
Scott Powers	5/15/2018		Indian Territory Home Health and Hospice III, LLC	Home Health Agency
Scott Powers	5/15/2018		Girdner's Professional Home Hospice, Inc.	Hospice
Scott Powers	5/15/2018		Professional Home Hospice of	Hospice
Scott Powers	5/15/2018	o :	Muskogee, Inc. Ross Hospice of Enid, LLC	Hospice
Scott Powers	5/15/2018	Ongoing	Indian Territory Home Health and Hospice I, LLC	Hospice
Scott Powers	5/15/2018		Indian Territory Home Health and Hospice II, LLC	Hospice
Scott Powers	5/15/2018		Indian Territory Home Health and Hospice III, LLC	Hospice
Scott Powers	5/15/2018	Ongoing	Healthcare Innovations Private Services, Inc.	Home Care Agency
Scott Powers	5/15/2018	Ongoing	Healthcare Innovations Private Services, Inc.	Home Care Agency

Scott Powers \$/15/2018 Ongoing BMR Home Health, LLC Agency Scott Powers \$/15/2018 Ongoing Brady Health Care Services, Inc. Pagency Scott Powers \$/15/2018 Ongoing Deminion Care Management Group, LLC Agency Scott Powers \$/15/2018 Ongoing Home town Home Health Services, Inc. Home reaster, Agency Scott Powers \$/15/2018 Ongoing JHS Operations, LLC Agency Scott Powers \$/15/2018 Ongoing Drack Associates, Inc. Agency Scott Powers \$/15/2018 Ongoing Texas Home Health Care, LLC Agency Scott					Hama Haalen
Scott Powers \$/35/2018 Ongoing Brady Health Care Services, Inc. Agency result. Scott Powers \$/35/2018 Ongoing Dominion Care Management Group, LLC Agency roome result. Scott Powers \$/35/2018 Ongoing Hometown Home Health Services, Inc. Agency roome result. Scott Powers \$/35/2018 Ongoing HIS Operations, LLC Agency room result. Scott Powers \$/15/2018 Ongoing HIS Operations, LLC Agency room result. Scott Powers \$/15/2018 Ongoing JIS Operations, LLC Agency room result. Scott Powers \$/15/2018 Ongoing Jordan Home Health Care, LLC Agency room result. Scott Powers \$/15/2018 Ongoing Jordan Home Health Care, LLC Agency room result. Scott Powers \$/15/2018 Ongoing Providence HomeCare Services, LLC Agency room result. Scott Powers \$/15/2018 Ongoing Providence HomeCare Services, LLC Agency room result. Scott Powers \$/15/2018 Ongoing Clark Home Health Services, LLC Agency room result. <t< th=""><th>Scott Powers</th><th>5/15/2018</th><th>Ongoing</th><th>BMR Home Health, LLC</th><th>Home Health Agency</th></t<>	Scott Powers	5/15/2018	Ongoing	BMR Home Health, LLC	Home Health Agency
Scott Powers \$/15/2018 Ongoing Dominion Care Management Group, LLC Agency mome reastnown mome r	Scott Powers	5/15/2018	Ongoing	Brady Health Care Services, Inc	Agency
Scott Powers \$/15/2018 Ongoing Hometown Home Health Services, Inc. Agency nome reastingency Scott Powers \$/15/2018 Ongoing JHS Operations, LLC Agency nome reastingency Scott Powers \$/15/2018 Ongoing JHS Operations, LLC Agency nome reastingency Scott Powers \$/15/2018 Ongoing JHS Operations, LLC Agency nome reastingency Scott Powers \$/15/2018 Ongoing Jordan Home Health Care, LLC Home reastingency Scott Powers \$/15/2018 Ongoing Jordan Home Health Care, LLC Agency Scott Powers \$/15/2018 Ongoing Omnicare Associates, Inc. Agency Scott Powers \$/15/2018 Ongoing Descriptions, LLC Agency Scott Powers \$/15/2018 Ongoing Wise County Home Health Care, LLC Agency Scott Powers \$/15/2018 Ongoing Wise County Home Health Care, LLC Agency Scott Powers \$/15/2018 Ongoing CIMA Hospice of Central Texas, L.P. Home Health Care Services, LLC Scott Powers \$/15/2018	Scott Powers	5/15/2018	Ongoing	Dominion Care Management Group, LLC	
Scott Powers 5/15/2018 Ongoing JHS Operations, LLC Agency 1000 Fleath Scott Powers 5/15/2018 Ongoing JHS Operations, LLC Agency 1000 Fleath Scott Powers 5/15/2018 Ongoing JHS Operations, LLC Agency 1000 Fleath Scott Powers 5/15/2018 Ongoing JHS Operations, LLC Agency 1000 Fleath Scott Powers 5/15/2018 Ongoing Jordan Home Health Care, LLC Agency 1000 Fleath Scott Powers 5/15/2018 Ongoing Omnicare Associates, Inc. Agency 1000 Fleath Scott Powers 5/15/2018 Ongoing Providence HomeCare Services, LLC Agency 1000 Fleath Scott Powers 5/15/2018 Ongoing Texas Home Health Care, LLC Agency 1000 Fleath Scott Powers 5/15/2018 Ongoing Texas Home Health Fleath, Inc. Agency 1000 Fleath Scott Powers 5/15/2018 Ongoing Wise County Home Health, Inc. Agency 1000 Fleath Scott Powers 5/15/2018 Ongoing CIMA Hospice of Central Texas, L.P. Hospice 15/15/2018 Ongoing CIMA Hospice of Central Texas, L.P. Hospice 15/15/2018 Ongoing CIMA Hospice of El Paso, L.P. Hospice 15/15/2018 Ongoing CIMA Hospice of San Antonio, L.P. Hospice 15/15/2018 Ongoing CIMA Hospice of San Antonio, L.P. Hospice 15/15/2018 Ongoing CIMA Hospice of San Antonio, L.P. Hospice 15/15/2018 Ongoing CIMA Hospice of Flexas Hospice LLC Hospice 15/15/2018 Ongoing CIMA Hospice of Flexas Hospice LLC Hospice 15/15/2018 Ongoing CIMA Hospice of Flexas Hospice LLC Hospice 15/15/2018 Ongoing CIMA Hospice of Flexas Hospice LLC Hospice 15/15/2018 Ongoing CIMA Hospice of Flexas Hospice LLC Hospice 15/15/2018 Ongoing CIMA Hospice of Texas Hospice LLC Hospice 15/15/2018 Ongoing CIMA Hospice Offewaria, LLC Hospice 15/15/2018 Ongoing Cima Medical Community Services, Inc. Services 15/15/2018 Ongoing Cima Medical Community Services, Inc. Services 15/15/2018 Ongoing Cima Medical Community Services, Inc. Services 15/15/2018 Ongoing Cima Medical Community Serv	Scott Powers	5/15/2018	Ongoing	Hometown Home Health Services, Inc.	
Scott Powers S/15/2018 Ongoing JHS Operations, LLC Agency Tome Health Tome Health Agency Tome Health Agency Tome Health Tome	Scott Powers	5/15/2018	Ongoing	JHS Operations, LLC	
Scott Powers S/15/2018 Ongoing JHS Operations, LLC Agency Tome reastin Agency Scott Powers S/15/2018 Ongoing JHS Operations, LLC Agency Tome reastin Agency Tome	Scott Powers			JHS Operations, LLC	
Scott Powers S_15_2018 Ongoing Jirls Operations, LLC Agency Agen	Scott Powers			JHS Operations, LLC	
Scott Powers S/15/2018 Ongoing Chartwell Community Services, Inc. Personal Assista Services Serv	Scott Powers			JHS Operations, LLC	
Scott Powers S/15/2018 Ongoing Omnicare Associates, Inc. Agency 10mm Health 10mm Hea	Scott Powers	5/15/2018	Ongoing	Jordan Home Health Care, LLC	
Scott Powers S/15/2018 Ongoing Providence HomeCare Services, LLC Home Health Scott Powers S/15/2018 Ongoing Toxas Home Health Services, LLC Agency Home Health Scott Powers S/15/2018 Ongoing CimA Hospice of Central Texas, L.P. Hospice Home Health Scott Powers S/15/2018 Ongoing CimA Hospice of Central Texas, L.P. Hospice Home Health Scott Powers S/15/2018 Ongoing CimA Hospice of Central Texas, L.P. Hospice Hospice Soutt Powers S/15/2018 Ongoing CimA Hospice of El Paso, LP Hospice Soutt Powers S/15/2018 Ongoing CimA Hospice of El Paso, LP Hospice Soutt Powers S/15/2018 Ongoing CimA Hospice of Texas Hospice Hospice Hospice Soutt Powers S/15/2018 Ongoing CimA Hospice of Texas Hospice Hospice Hospice Soutt Powers S/15/2018 Ongoing CimA Hospice of Houston, LLC Hospice Soutt Powers S/15/2018 Ongoing CimA Hospice of Houston, LLC Hospice Soutt Powers S/15/2018 Ongoing Grapevine Mission Hospice LLC Hospice Soutt Powers S/15/2018 Ongoing Chartwell Community Services, Inc. Personal Assista Soutt Powers S/15/2018 Ongoing Chartwell Community Services, Inc. Personal Assista Soutt Powers S/15/2018 Ongoing Chartwell Community Services, Inc. Personal Assista Soutt Powers S/15/2018 Ongoing Chartwell Community Services, Inc. Personal Assista Soutt Powers S/15/2018 Ongoing Chartwell Community Services, Inc. Personal Assista Soutt Powers S/15/2018 Ongoing Chartwell Community Services, Inc. Personal Assista Services Soutt Powers S/15/2018 Ongoing Chartwell Community Services, Inc. Personal Assista Services Services	Scott Powers			Omnicare Associates, Inc.	
Scott Powers S/15/2018 Ongoing Texas Home Health Services, LLC Agency Home Health Agency Scott Powers S/15/2018 Ongoing Wise County Home Health, Inc. Agency Scott Powers S/15/2018 Ongoing CIMA Hospice of Central Texas, L.P. Hospice Scott Powers S/15/2018 Ongoing CIMA Hospice of Corpus Christi, LLC Hospice Scott Powers S/15/2018 Ongoing CIMA Hospice of El Paso, L.P Hospice Scott Powers S/15/2018 Ongoing CIMA Hospice of El Paso, L.P Hospice Scott Powers S/15/2018 Ongoing CIMA Hospice of Texarkana, LLC Hospice Scott Powers S/15/2018 Ongoing CIMA Hospice of Texarkana, LLC Hospice Scott Powers S/15/2018 Ongoing CIMA Hospice of Texarkana, LLC Hospice Scott Powers S/15/2018 Ongoing CIMA Hospice of Texarkana, LLC Hospice Scott Powers S/15/2018 Ongoing CIMA Hospice of Houston, LLC Hospice Scott Powers S/15/2018 Ongoing Grapevine Mission Hospice LLC Hospice Scott Powers S/15/2018 Ongoing Chartwell Community Services, Inc. Personal Assista Services Scott Powers S/15/2018 Ongoing Chartwell Community Services, Inc. Scott Powers S/15/2018 Ongoing Chartwell Community Services, Inc. Personal Assista Services Scott Powers S/15/2018 Ongoing Chartwell Community Services, Inc. Personal Assista Services Scott Powers S/15/2018 Ongoing Chartwell Community Services, Inc. Personal Assista Services Scott Powers S/15/2018 Ongoing Chartwell Community Services, Inc. Personal Assista Services Scott Powers S/15/2018 Ongoing Chartwell Community Services, Inc. Personal Assista Services Scott Powers S/15/2018 Ongoing Chartwell Community S	Scott Powers			Providence HomeCare Services, LLC	
Scott Powers S/15/2018 Ongoing Wise County Home Health Services, LLC Home Health Scott Powers S/15/2018 Ongoing CIMA Hospice of Central Texas, L.P. Hospice Scott Powers S/15/2018 Ongoing CIMA Hospice of Ceropus Christi, LLC Hospice Scott Powers S/15/2018 Ongoing CIMA Hospice of El Paso, L.P. Hospice Scott Powers S/15/2018 Ongoing CIMA Hospice of El Paso, L.P. Hospice Scott Powers S/15/2018 Ongoing CIMA Hospice of El Paso, L.P. Hospice Scott Powers S/15/2018 Ongoing CIMA Hospice of El Paso, L.P. Hospice Scott Powers S/15/2018 Ongoing CIMA Hospice of Texarkana, LLC Hospice Scott Powers S/15/2018 Ongoing CIMA Hospice of Texarkana, LLC Hospice Scott Powers S/15/2018 Ongoing CIMA Hospice of Texarkana, LLC Hospice Scott Powers S/15/2018 Ongoing CIMA Hospice of Hovalley, L.P. Hospice Scott Powers S/15/2018 Ongoing Grapevine Mission Hospice LLC Hospice Scott Powers S/15/2018 Ongoing Chartwell Community Services, Inc. Services Scott Powers S/15/2018 Ongoing Chartwell Community Services, Inc. Services Scott Powers S/15/2018 Ongoing Chartwell Community Services, Inc. Services Scott Powers S/15/2018 Ongoing Chartwell Community Services, Inc. Services Scott Powers S/15/2018 Ongoing Chartwell Community Services, Inc. Services Scott Powers S/15/2018 Ongoing Chartwell Community Services, Inc. Services Scott Powers S/15/2018 Ongoing Chartwell Community Services, Inc. Services Scott Powers S/15/2018 Ongoing Chartwell Community Services, Inc. Services Scott Powers S/15/2018 Ongoing Chartwell Community Services, Inc. Services Scott Powers S/15/2018 Ongoing Chartwell Community Services, Inc. Services Scott Powers S/15/2018 Ongoing Chartwell Community Services, Inc. Services Scott Powers S/15/2018 Ongoing Chartwell Community Services, Inc. Services Services Scott Powers S/15/2018 Ongoing Chartwell Community Services, Inc. Services Services Scott Powers S/15/2018 Ongoing Chartwell Community Services, Inc. Services Services Scott Powers S/15/2018 Ongoing Chartwell Community Services, Inc. Services Services Scott Powers S/15/2018 Ongoi	Scott Powers	5/15/2018	Ongoing	Texas Home Healthcare Partners, L.P.	
Scott Powers	Scott Powers	5/15/2018	Ongoing	Viva Home Health Services, LLC	
Scott Powers Sc	Scott Powers	5/15/2018	Ongoing	Wise County Home Health, Inc.	
Scott Powers Scott	Scott Powers	5/15/2018	Ongoing	CIMA Hospice of Central Texas, L.P.	Hospice
Scott Powers Sc	Scott Powers	5/15/2018	Ongoing	CIMA Hospice of Corpus Christi, LLC	Hospice
Scott Powers 5/15/2018 Ongoing CIMA Hospice of Texarkana, LLC Hospice 5/15/2018 Ongoing CIMA Hospice of the Valley, LP Hospice 5/15/2018 Ongoing Dallas Hospice, Inc. Hospice 5/15/2018 Ongoing Grapevine Mission Hospice LLC Hospice 5/15/2018 Ongoing Grapevine Mission Hospice LLC Hospice 5/15/2018 Ongoing Rose of Texas Hospice of Houston, LLC Hospice 5/15/2018 Ongoing Chartwell Community Services, Inc. Personal Assista Services 5/15/2018 Ongoing Chartwell Community Services, Inc. Personal Assista Services 5/15/2018 Ongoing Chartwell Community Services, Inc. Personal Assista Services 5/15/2018 Ongoing Chartwell Community Services, Inc. Personal Assista Services 5/15/2018 Ongoing Chartwell Community Services, Inc. Personal Assista Services 5/15/2018 Ongoing Chartwell Community Services, Inc. Personal Assista Services 5/15/2018 Ongoing Chartwell Community Services, Inc. Personal Assista Services 5/15/2018 Ongoing Chartwell Community Services, Inc. Personal Assista Services 5/15/2018 Ongoing Chartwell Community Services, Inc. Personal Assista Services 5/15/2018 Ongoing Chartwell Community Services, Inc. Personal Assista Services 5/15/2018 Ongoing Chartwell Community Services, Inc. Personal Assista Services 5/15/2018 Ongoing JHC Operations, LLC Personal Assista Services 5/15/2018 Ongoing JHC Operations, LLC Personal Assista Services 6/15/2018 Ongoing JHC Operations, LLC Home Health Agency Home Health Ag	Scott Powers	5/15/2018	Ongoing	CIMA Hospice of El Paso, LP	Hospice
Scott Powers Sc	Scott Powers			CIMA Hospice of San Antonio, LP	Hospice
Scott Powers Sc	Scott Powers	5/15/2018	Ongoing	CIMA Hospice of Texarkana, LLC	Hospice
Scott Powers Sc	Scott Powers			CIMA Hospice of the Valley, LP	Hospice
Scott Powers 5/15/2018 Ongoing Rose of Texas Hospice of Houston, LLC Hospice Scott Powers 5/15/2018 Ongoing Chartwell Community Services, Inc. Personal Assista Services Scott Powers 5/15/2018 Ongoing Chartwell Community Services, Inc. Personal Assista Services Scott Powers 5/15/2018 Ongoing Chartwell Community Services, Inc. Personal Assista Services Scott Powers 5/15/2018 Ongoing Chartwell Community Services, Inc. Personal Assista Services Scott Powers 5/15/2018 Ongoing Chartwell Community Services, Inc. Personal Assista Services Personal Assista Services Personal Assista Services Scott Powers 5/15/2018 Ongoing Chartwell Community Services, Inc. Personal Assista Services Scott Powers 5/15/2018 Ongoing Chartwell Community Services, Inc. Personal Assista Services Henry Mannix 1/15/2018 Ongoing JHC Operations, LLC Home Health Agency	Scott Powers			Dallas Hospice, Inc.	Hospice
Scott Powers 5/15/2018 Ongoing Rose of Texas Hospice of Houston, LLC Hospice Scott Powers 5/15/2018 Ongoing Chartwell Community Services, Inc. Scott Powers 5/15/2018 Ongoing Chartwell Community Services, Inc. Personal Assista Services Scott Powers 5/15/2018 Ongoing Chartwell Community Services, Inc. Scott Powers 5/15/2018 Ongoing Chartwell Community Services, Inc. Scott Powers 5/15/2018 Ongoing Chartwell Community Services, Inc. Personal Assista Services Scott Powers 5/15/2018 Ongoing Chartwell Community Services, Inc. Personal Assista Services Scott Powers 5/15/2018 Ongoing Chartwell Community Services, Inc. Personal Assista Services Scott Powers 5/15/2018 Ongoing Chartwell Community Services, Inc. Personal Assista Services Scott Powers 5/15/2018 Ongoing Chartwell Community Services, Inc. Personal Assista Services Scott Powers 5/15/2018 Ongoing JHC Operations, LLC Personal Assista Services Personal Assista Services Henry Mannix 11/5/2018 Ongoing JHC Operations, LLC Home Health Agency	Scott Powers			Grapevine Mission Hospice LLC	Hospice
Scott Powers 5/15/2018 Ongoing Chartwell Community Services, Inc. Personal Assista Services 5/15/2018 Ongoing Chartwell Community Services, Inc. Personal Assista Services 5/15/2018 Ongoing Chartwell Community Services, Inc. Personal Assista Services 5/15/2018 Ongoing Chartwell Community Services, Inc. Personal Assista Services 5/15/2018 Ongoing Chartwell Community Services, Inc. Personal Assista Services 5/15/2018 Ongoing Chartwell Community Services, Inc. Personal Assista Services Scott Powers 5/15/2018 Ongoing Chartwell Community Services, Inc. Personal Assista Services Scott Powers 5/15/2018 Ongoing Chartwell Community Services, Inc. Personal Assista Services Personal Assista Services Chartwell Community Services, Inc. Personal Assista Services Personal Assista Services Personal Assista Services Personal Assista Services 1 Personal Assista Services 1 Personal Assista Services Personal Assista Services Personal Assista Services 1 Personal Assista Services Personal Assista S	Scott Powers			Rose of Texas Hospice of Houston, LLC	Hospice
Scott Powers Scott Powers	Scott Powers	5/15/2018	Ongoing	Chartwell Community Services, Inc.	Personal Assistance Services
Scott Powers Sc	Scott Powers	5/15/2018	Ongoing	Chartwell Community Services, Inc.	Personal Assistance Services
Scott Powers 5/15/2018 Ongoing Chartwell Community Services, Inc. Services 5/15/2018 Ongoing Chartwell Community Services, Inc. Services Scott Powers 5/15/2018 Ongoing Chartwell Community Services, Inc. Personal Assista Services Scott Powers 5/15/2018 Ongoing Chartwell Community Services, Inc. Personal Assista Services Scott Powers 5/15/2018 Ongoing Chartwell Community Services, Inc. Personal Assista Services Pers	Scott Powers	5/15/2018	Ongoing	Chartwell Community Services, Inc.	Personal Assistance Services
Scott Powers 5/15/2018 Ongoing Chartwell Community Services, Inc. Services 5/15/2018 Ongoing Chartwell Community Services, Inc. Services Scott Powers 5/15/2018 Ongoing Chartwell Community Services, Inc. Services Personal Assista Ser	Scott Powers	5/15/2018	Ongoing	Chartwell Community Services, Inc.	Personal Assistance Services
Scott Powers 5/15/2018 Ongoing Chartwell Community Services, Inc. Services Scott Powers 5/15/2018 Ongoing Chartwell Community Services, Inc. Services Personal Assista Services Henry Mannix 5/15/2018 Ongoing Jordan Home Health Care, LLC Home Health Agency Henry Mannix 11/5/2015 Ongoing New England Home Care, Inc Agency Henry Mannix 11/1/2016 Ongoing Nursing Services, LTD Home Health Agency	Scott Powers	5/15/2018	Ongoing	Chartwell Community Services, Inc.	Personal Assistance Services
Scott Powers 5/15/2018 Ongoing Chartwell Community Services, Inc. Services Personal Assista Services Henry Mannix Henry Mannix 11/5/2015 Ongoing Jordan Home Health Care, LLC Home Health Agency Home Health Agency Henry Mannix 11/5/2015 Ongoing New England Home Care, Inc Agency Home Health Agency	Scott Powers	5/15/2018	Ongoing	Chartwell Community Services, Inc.	Personal Assistance Services
Scott Powers Henry Mannix 5/15/2018 Ongoing Jordan Home Health Care, LLC Home Health Agency	Scott Powers	5/15/2018	Ongoing	Chartwell Community Services, Inc.	Personal Assistance Services
Henry Mannix 11/5/2015 Ongoing Individual Program Home Health Care, LLC Agency Home Health Agency	Scott Powers	5/15/2018	Ongoing	JHC Operations, LLC	Personal Assistance Services
Henry Mannix 11/5/2015 Ongoing New England Home Care, Inc Agency Home Health Agency Henry Mannix 11/1/2016 Ongoing America at Home Healthcare and Nursing Services, LTD Home Health Agency	Henry Mannix			Jordan Home Health Care, LLC	
Henry Mannix 11/1/2016 Ongoing America at Home Healthcare and Nursing Services, LTD Home Health Agency Henry Mannix 11/1/2016 Ongoing First Care Healthcare, Inc. Henry Mannix 11/1/2016 Ongoing Home Health of Illinois, LLC Agency Home Health Agency	Henry Mannix	11/5/2015	Ongoing	New England Home Care, Inc	
Henry Mannix 11/1/2016 Ongoing First Care Healthcare, Inc. Henry Mannix 11/1/2016 Ongoing Home Health of Illinois, LLC Agency Home Health	Henry Mannix			America at Home Healthcare and	Home Health
Henry Mannix 11/1/2016 Ongoing First Care Healthcare, Inc. Agency Home Health 11/1/2016 Ongoing Home Health of Illinois, LLC Agency	Henry Mannix	11/1/2016	Ungoing	Nursing Services, LTD	
11/1/2016 Ongoing Home Health of Illinois, LLC Agency		11/1/2016	Ongoing	First Care Healthcare, Inc.	
Henry Mannix 11/1/2016 Ongoing Hospice of Illinois, LLC Hospice				Home Health of Illinois, LLC	
11/1/2010	Henry Mannix	11/1/2016	Ongoing	Hospice of Illinois, LLC	Hospice

Henry Mannix	11/1/2016	Ongoing	Great Lakes Caring Hospice C IL, LLC	Hospice
Henry Mannix	11/1/2016	Ongoing	SeniorCare Services, LLC	Home Services Agency
Henry Mannix	11/1/2016	Ongoing	Shemanske, Inc.	Home Services Agency
Henry Mannix	7/7/2018		GLC Home Health NIN, LLC	Home Health Agency
Henry Mannix	11/1/2016		A.C. & Associates, Inc.	Home Health Agency
Henry Mannix	11/1/2016		Community Home Health Network of Indiana, LLC	Home Health Agency
Henry Mannix	11/1/2016		Day By Day Hospice, Inc.	Hospice
Henry Mannix	11/1/2016		Great Lakes Caring Hospice C IN LLC	Hospice
Henry Mannix	11/1/2016		Irish Home Care, Inc.	Personal Service Agency
Henry Mannix	11/1/2016		Heart of America Hospice Kansas, LLC	Hospice
Henry Mannix	5/15/2018	0	Bradbury Home Health, Inc.	ноте неакт Agency
Henry Mannix	5/15/2018		Central Louisiana Health Services Inc.	Home Health Agency
Henry Mannix	5/15/2018		Excel Home Health Services, Inc.	Home Health Agency
Henry Mannix			Health Care Visions III, Inc.	Home Health
Henry Mannix	5/15/2018		Louisiana Home Healthcare Partners,	Agency Home Health
Henry Mannix	5/15/2018		LLC Louisiana Home Healthcare Partners,	Agency Home Health
Henry Mannix	5/15/2018		LLC Louisiana Home Healthcare Partners,	Agency Home Health
Henry Mannix	5/15/2018	Ongoing	LLC Louisiana Home Healthcare Partners,	Agency Home Health
	5/15/2018	Ongoing	LLC	Agency Home Health
Henry Mannix	5/15/2018	Ongoing	Medistar Home Health of Baton Rouge, LLC	Agency Home Health
Henry Mannix	5/15/2018	Ongoing	Medistar Home Health of Marksville, LLC	Agency
Henry Mannix	5/15/2018	Ongoing	Medistar Home Health of Monroe, LLC	Home Health Agency
Henry Mannix	5/15/2018	Ongoing	PrimeCare Network, LLC	Home Health Agency
Henry Mannix	5/15/2018	Ongoing	PrimeCare Network of Monroe, LLC	Home Health Agency
Henry Mannix	5/15/2018	Ongoing	SimCor, L.L.C.	Home Health Agency
Henry Mannix	5/15/2018	Ongoing	Thompson Health Services, Inc.	Home Health Agency
Henry Mannix	5/15/2018		First Choice Hospice, Inc	Hospice
Henry Mannix	5/15/2018	Ongoing	Louisiana Home Healthcare Partners, LLC	Home and Community Based Services
Henry Mannix	11/1/2016	Ongoing	America at Home Healthcare and Nursing Services, LTD	Home Health Agency
Henry Mannix	11/5/2015	Ongoing	Medical Resources Home Health Corp	Home Health Agency
Henry Mannix	11/1/2016	Ongoing	Seacoast Angels Hospice, LLC	Hospice
Henry Mannix	7/7/2018	Ongoing	GLC Home Health SWMI, LLC	Home Health Agency
Henry Mannix	11/1/2016	Ongoing	Great Lakes Caring Home Health NW MI, LLC	Home Health Agency
Henry Mannix	11/1/2016	Ongoing	Great Lakes Home Health Services, Inc.	Home Health Agency
Henry Mannix	11/1/2016		Nurturing Home Care, Inc.	Home Health Agency
Henry Mannix		Ongoing	Great Lakes Caring Hospice NW MI, LLC	Hospice
Henry Mannix	11/1/2016		Great Lakes Caring Hospice E MI, LLC	Hospice
Henry Mannix	11/1/2016	Ongoing Ongoing	OP Hospice LLC	Hospice
Henry Mannix		Ongoing	Great Lakes Home Health Services, Inc.	Hospice
Henry Mannix	33,4,333			Personal Care
	11/1/2016	Ongoing	Great Lakes Senior Care LLC	Services

Henry Mannix 11/1/2016 Ongoing Great Lakes Home Health Ohio 1, LLC Agency Henry Mannix 11/1/2016 Ongoing Great Lakes Home Health Ohio 1, LLC Agency Henry Mannix 11/1/2016 Ongoing OP Hospice - Ohio LLC Hospice Henry Mannix 11/1/2018 Ongoing OP Hospice - Ohio LLC Agency Henry Mannix 5/15/2018 Ongoing Services of Hugo, LLC Agency Healthcare Innovations In-Home Agency Henry Mannix 5/15/2018 Ongoing Services of Hugo, LLC Agency Healthcare Innovations In-Home Agency Henry Mannix 5/15/2018 Ongoing Services of Oklahoma City, LLC Henry Mannix 5/15/2018 Ongoing Homecare Clinicians, LLC Agency Henry Mannix 5/15/2018 Ongoing Homecare Clinicians, LLC Agency Henry Mannix 5/15/2018 Ongoing Ross Home Health of Enid, LLC Agency Henry Mannix 5/15/2018 Ongoing Ross Home Health of Enid, LLC Agency Henry Mannix 5/15/2018 Ongoing Indian Territory Home Health and Hospice II, LLC Home Heatth Agency Henry Mannix 5/15/2018 Ongoing Homecare Clinicians, LLC Agency Henry Mannix 5/15/2018 Ongoing Ross Home Health of Enid, LLC Agency Henry Mannix 5/15/2018 Ongoing Ross Home Health of Enid, LLC Agency Henry Mannix 5/15/2018 Ongoing Home Health of Enid, LLC Agency Henry Mannix 5/15/2018 Ongoing Home Health of Enid, LLC Agency Henry Mannix 5/15/2018 Ongoing Home Health of Enid, LLC Agency Henry Mannix 5/15/2018 Ongoing Home Health of Enid, LLC Agency Henry Mannix 5/15/2018 Ongoing Home Health of Enid, LLC Agency Home Heatth Agency H	Henry Mannix	11/1/2016	Ongoing	Seacoast Angels, Inc.	Agency
Henry Mannix	Henry Mannix			Pyramid Home Health, Inc.	
Henry Mannix	Henry Mannix			Pyramid Home Healthcare, Inc.	
Henry Mannix 11/1/2016 Ongoing Tri-County Home Health, Inc. Agency	Henry Mannix			•	
Henry Mannix Henry Mannix S/15/2018 Henry Mannix S/15/2018 Henry Mannix S/15/2018 Henry Mannix Henry Mannix S/15/2018 Henry Mannix 11/3/2015 Henry Mannix 11/3/2015 Henry Mannix Henry Mannix 11/3/2015 Henry Mannix Henry Mannix Henry Mannix 11/3/2015 Henry Mannix Henry Mannix	Henry Mannix				Home Health
Henry Mannix S/15/2018 Ongoing Tri-County Hospice Services, Inc. Hospice	Henry Mannix				
Henry Mannix Henry	Henry Mannix				
Henry Mannix 11/5/2013 Ongoing Tri-County Group XV, Inc. Services	Henry Mannix				Personal Care
Henry Mannix Henry	Henry Mannix				Personal Care
Henry Mannix Henry	Henry Mannix				Health Care Service
Henry Mannix Henry	Henry Mannix			<u> </u>	
Henry Mannix Henry	Henry Mannix	11/1/2016	Ongoing	Great Lakes Home Health Ohio 1, LLC	
Henry Mannix 5/15/2018 Ongoing Healthcare Innovations In-Home Agency Agency Healthcare Innovations In-Home Agency Healthcare Innovations In-Home Agency Agency Healthcare Innovations In-Home Agency Home Health Agency Healthcare Innovations In-Home Agency Home Health Hom				Great Lakes Home Health Ohio 2, LLC	Agency
Henry Mannix Henry	·	11/1/2016	Ongoing	·	
Henry Mannix Henry		5/15/2018	Ongoing	Services of Hugo, LLC	
Henry Mannix Henry	Henry Mannix	5/15/2018	Ongoing		Agency
Henry Mannix Henry	Henry Mannix	5/15/2018	Ongoing		Agency
Henry Mannix Henry Mannix Henry Mannix Henry Mannix S/15/2018 Ongoing Homecare Clinicians, LLC Agency Home Heatth Agency Home Care Agency Home Heatth Agency Home Hea	Henry Mannix	5/15/2018	Ongoing		
Henry Mannix S/15/2018 Ongoing Homecare Clinicians, LLC Agency Home Heatth Agency	Henry Mannix				
Henry Mannix S/15/2018 Ongoing Ross Home Health of Chickasha, LLC Agency	Henry Mannix			Homecare Clinicians, LLC	
Henry Mannix S/15/2018 Ongoing Ross Home Health of Enid, LLC Agency	Henry Mannix				Home Health
Henry Mannix Henry Mannix Henry Mannix S/15/2018 Ongoing Ongoing Hospice I, LLC Indian Territory Home Health and Home Health Agency Hospice II, LLC Home Health Agency Home Care Agency Home Health	Henry Mannix				Home Health
Henry Mannix S/15/2018 Ongoing Indian Territory Home Health and Hospice III, LLC Agency	Henry Mannix				ноте неакт
Henry Mannix S/15/2018 Ongoing Hospice II, LLC Agency	Henry Mannix	5/15/2018	Ongoing	•	
Henry Mannix S/15/2018 Ongoing Hospice III, LLC Girdner's Professional Home Hospice, Inc. Hospice		5/15/2018	Ongoing	Hospice II, LLC	
Henry Mannix S/15/2018 Ongoing Inc. Hospice		5/15/2018	Ongoing	Hospice III, LLC	Agency
Henry Mannix S/15/2018 Ongoing Muskogee, Inc. Hospice	Henry Mannix	5/15/2018	Ongoing		Hospice
Henry Mannix Henry	Henry Mannix	5/15/2018	Ongoing	and the second second	Hospice
Henry Mannix S/15/2018 Ongoing Hospice I, LLC Hospice		5/15/2018	Ongoing		Hospice
Henry Mannix S/15/2018 Ongoing Hospice II, LLC Hospice III, LLC		5/15/2018	Ongoing	Hospice I, LLC	Hospice
Henry Mannix S/15/2018 Ongoing Hospice III, LLC Hospice III, LLC		5/15/2018	Ongoing	Hospice II, LLC	Hospice
Henry Mannix S/15/2018 Ongoing Inc. Healthcare Innovations Private Services, Inc. Home Care Agency Home Health Home Health Agency Home Health Ho		5/15/2018	Ongoing	Hospice III, LLC	Hospice
Henry Mannix S/15/2018 Ongoing Inc. Home Care Agency	Henry Mannix	5/15/2018	Ongoing		Home Care Agency
Henry Mannix 5/15/2018 Ongoing BMR Home Health, LLC Agency Home Health	Henry Mannix	5/15/2018	Ongoing		Home Care Agency
Henry Mannix Henry Mannix 5/15/2018 Ongoing Dominion Care Management Group, LLC Agency Home Health	Henry Mannix	5/15/2018	Ongoing	BMR Home Health, LLC	
Henry Mannix 5/15/2018 Ongoing Dominion Care Management Group, LLC Agency Home Health Agency Home Health Services, Inc. Henry Mannix 5/15/2018 Ongoing Hometown Home Health Services, Inc. Henry Mannix 5/15/2018 Ongoing JHS Operations, LLC Agency Home Health	Henry Mannix			Brady Health Care Services, Inc	
Henry Mannix 5/15/2018 Ongoing Hometown Home Health Services, Inc. Henry Mannix 5/15/2018 Ongoing JHS Operations, LLC Agency Home Health 5/15/2018 Ongoing JHS Operations, LLC Agency Home Health 5/15/2018 Ongoing JHS Operations, LLC Agency Home Health 4gency Home Health	Henry Mannix				ноте неакт
Henry Mannix 5/15/2018 Ongoing JHS Operations, LLC Agency Henry Mannix 5/15/2018 Ongoing JHS Operations, LLC Agency Henry Mannix 5/15/2018 Ongoing JHS Operations, LLC Agency Home Health Agency Home Health Agency Home Health Home Health Home Health Home Health Home Health Home Health	Henry Mannix				ноте неакт
Henry Mannix 5/15/2018 Ongoing JHS Operations, LLC Agency Home Health Agency Henry Mannix 5/15/2018 Ongoing JHS Operations, LLC Home Health Agency Henry Mannix Henry Mannix Henry Mannix Henry Mannix	Henry Mannix				ноте неакт
Henry Mannix 5/15/2018 Ongoing JHS Operations, LLC Agency Home Health Agency Henry Mannix Henry Mannix Henry Mannix Henry Mannix	Henry Mannix			JHS Operations, LLC	
5/15/2018 Ongoing JHS Operations, LLC Agency Henry Mannix Home Health		5/15/2018	Ongoing	JHS Operations, LLC	
		5/15/2018	Ongoing	JHS Operations, LLC	Agency
	menry Mannix	5/15/2018	Ongoing	JHS Operations, LLC	

Henry Mannix	- / /	Ongoing	Jordan Home Health Care, LLC	Home Health Agency
Henry Mannix	5/15/2018			Home Health
Henry Mannix	5/15/2018	Ongoing	Omnicare Associates, Inc.	Agency Home Health
	5/15/2018	Ongoing	Providence HomeCare Services, LLC	Agency Home Health
Henry Mannix	5/15/2018	Ongoing	Texas Home Healthcare Partners, L.P.	Agency
Henry Mannix	5/15/2018	Ongoing	Viva Home Health Services, LLC	Agency
Henry Mannix	5/15/2018	Ongoing	Wise County Home Health, Inc.	Home Health Agency
Henry Mannix	5/15/2018		CIMA Hospice of Central Texas, L.P.	Hospice
Henry Mannix	5/15/2018	Ongoing	CIMA Hospice of Corpus Christi, LLC	Hospice
Henry Mannix	5/15/2018	Ongoing	CIMA Hospice of El Paso, LP	Hospice
Henry Mannix	5/15/2018	Ongoing	CIMA Hospice of San Antonio, LP	Hospice
Henry Mannix	5/15/2018	Ongoing	CIMA Hospice of Texarkana, LLC	Hospice
Henry Mannix	5/15/2018	Ongoing	CIMA Hospice of the Valley, LP	Hospice
Henry Mannix	5/15/2018	Ongoing	Dallas Hospice, Inc.	Hospice
Henry Mannix	5/15/2018	Ongoing	Grapevine Mission Hospice LLC	Hospice
Henry Mannix	5/15/2018	Ongoing	Rose of Texas Hospice of Houston, LLC	Hospice
Henry Mannix	5/15/2018	Ongoing	Chartwell Community Services, Inc.	Personal Assistance Services
Henry Mannix	5/15/2018	Ongoing	Chartwell Community Services, Inc.	Personal Assistance Services
Henry Mannix	5/15/2018	Ongoing	Chartwell Community Services, Inc.	Personal Assistance Services
Henry Mannix	5/15/2018	Ongoing	Chartwell Community Services, Inc.	Personal Assistance Services
Henry Mannix	5/15/2018	Ongoing	Chartwell Community Services, Inc.	Personal Assistance Services
Henry Mannix	5/15/2018	Ongoing	Chartwell Community Services, Inc.	Personal Assistance Services
Henry Mannix	5/15/2018	Ongoing	Chartwell Community Services, Inc.	Personal Assistance Services
Henry Mannix	5/15/2018	Ongoing	JHC Operations, LLC	Personal Assistance Services
Henry Mannix Henry Mannix	3/20/2020	2/18/2022	Cielo House, Inc.	Residential Treatment Center Residential
Henry Mannix	2/23/2018	2/18/2022	Refresh Canopy Cove, Inc.	Treatment Center
Henry Mannix	6/5/2018	2/18/2022	Fairhaven Holdings, LLC	Residential Treatment Center
,	5/24/2019	2/18/2022	Evolve LLC	Residential Treatment Center
Hugh Mcbride	5/15/2018	Ongoing	Jordan Home Health Care, LLC	Home Health
Hugh Mcbride	11/5/2015	Ongoing	New England Home Care, Inc	Agency Home Health Agency
Hugh Mcbride		Ozzaina	America at Home Healthcare and	Home Health Agency
Hugh Mcbride	11/1/2016		Nursing Services, LTD	Home Health
Hugh Mcbride	11/1/2016		First Care Healthcare, Inc.	Agency Home Health
Hugh Mcbride	11/1/2016		Home Health of Illinois, LLC	Agency
Hugh Mcbride	11/1/2016		Hospice of Illinois, LLC	Hospice
	11/1/2016	Ongoing	Great Lakes Caring Hospice C IL, LLC	Hospice Home Services
Hugh Mcbride	11/1/2016	Ongoing	SeniorCare Services, LLC	Agency
Hugh Mcbride	11/1/2016	Ongoing	Shemanske, Inc.	Agency

				Home Health
Hugh Mcbride	7/7/2018	Ongoing	GLC Home Health NIN, LLC	Agency
Hugh Mcbride	11/1/2016	Ongoing	A.C. & Associates, Inc.	Home Health Agency
Hugh Mcbride	11/1/2016	Ongoing	Community Home Health Network of Indiana, LLC	Home Health Agency
Hugh Mcbride	11/1/2016		Day By Day Hospice, Inc.	Hospice
Hugh Mcbride	11/1/2016	Ongoing	Great Lakes Caring Hospice C IN LLC	Hospice
Hugh Mcbride	11/1/2016		Irish Home Care, Inc.	Personal Service Agency
Hugh Mcbride	11/1/2016	Ongoing	Heart of America Hospice Kansas, LLC	Hospice
Hugh Mcbride	5/15/2018	Ongoing	Bradbury Home Health, Inc.	Home Health Agency
Hugh Mcbride	5/15/2018	Ongoing	Central Louisiana Health Services Inc.	ноте неакт Agency
Hugh Mcbride	5/15/2018		Excel Home Health Services, Inc.	Home Health Agency
Hugh Mcbride	5/15/2018	0	Health Care Visions III, Inc.	Home Health Agency
Hugh Mcbride	5/15/2018	Ongoing	LOUISIANA HOME HEAITNCARE PARTNERS, LLC	Home Health Agency
Hugh Mcbride	5/15/2018	0	Louisiana Home Healthcare Partners, LLC	Home Health Agency
Hugh Mcbride	5/15/2018		Louisiana Home Healthcare Partners,	Home Health Agency
Hugh Mcbride	5/15/2018		Louisiana Home Healthcare Partners,	Home Health Agency
Hugh Mcbride	5/15/2018		Medistar Home Health of Baton Rouge,	Home Health Agency
Hugh Mcbride	5/15/2018		LLC Medistar Home Health of Marksville, LLC	ноте неакт
Hugh Mcbride	5/15/2018		Medistar Home Health of Monroe, LLC	Home Health Agency
Hugh Mcbride	5/15/2018		PrimeCare Network, LLC	Home Health Agency
Hugh Mcbride			PrimeCare Network of Monroe, LLC	Home Health Agency
Hugh Mcbride	5/15/2018		SimCor, L.L.C.	Home Health Agency
Hugh Mcbride	5/15/2018		Thompson Health Services, Inc.	Home Health Agency
Hugh Mcbride	5/15/2018 5/15/2018	0	First Choice Hospice, Inc	Hospice
Hugh Mcbride	3/13/2010		Louisiana Home Healthcare Partners,	Home and
Llugh Mahrida	5/15/2018	Ongoing	LLC	Community Based Services Home Health
Hugh Mcbride	11/1/2016	Ongoing	America at Home Healthcare and Nursing Services, LTD	Agency
Hugh Mcbride	11/5/2015	Ongoing	Medical Resources Home Health Corp	Agency
Hugh Mcbride	11/1/2016	Ongoing	Seacoast Angels Hospice, LLC	Hospice
Hugh Mcbride	7/7/2018	Ongoing	GLC Home Health SWMI, LLC	Agency
Hugh Mcbride	11/1/2016	Ongoing	Great Lakes Caring Home Health NW MI, LLC	Agency
Hugh Mcbride	11/1/2016	Ongoing	Great Lakes Home Health Services, Inc.	Home Health Agency
Hugh Mcbride	11/1/2016	Ongoing	Nurturing Home Care, Inc.	Home Health Agency
Hugh Mcbride	11/1/2016	Ongoing	Great Lakes Caring Hospice NW MI, LLC	Hospice
Hugh Mcbride	11/1/2016	Ongoing	Great Lakes Caring Hospice E MI, LLC	Hospice
Hugh Mcbride	11/1/2016	Ongoing	OP Hospice LLC	Hospice
Hugh Mcbride	11/1/2016	Ongoing	Great Lakes Home Health Services, Inc.	Hospice
Hugh Mcbride	11/1/2016	Ongoing	Great Lakes Senior Care LLC	Personal Care Services
Hugh Mcbride	11/1/2016	Ongoing	Seacoast Angels, Inc.	Home Health Agency
Hugh Mcbride	5/15/2018	Ongoing	Pyramid Home Health, Inc.	Home Health Agency
Hugh Mcbride	5/15/2018	Ongoing	Pyramid Home Healthcare, Inc.	Home Health Agency
	2/10/2010			

Hugh Mcbride	5/15/2018	Ongoing	Pyramid Home Health Services-Jefferson City, Inc.	Agency
Hugh Mcbride	5/15/2018	Ongoing	Tri-County Home Health, Inc.	Home Health Agency
Hugh Mcbride	11/1/2016	Ongoing	Grace Hospice, LLC	Hospice
Hugh Mcbride	5/15/2018	Ongoing	Tri-County Hospice Services, Inc.	Hospice
Hugh Mcbride	5/15/2018	Ongoing	Pyramid Homemaker Services, Inc.	Services
Hugh Mcbride	5/15/2018	Ongoing	Tri-County Group XV, Inc.	Personal Care Services
Hugh Mcbride	11/5/2015	Ongoing	Accredited Health Services, Inc.	Health Care Service Firm
Hugh Mcbride	11/1/2016	Ongoing	Great Lakes Home Health Ohio 1, LLC	Home Health Agency
Hugh Mcbride	11/1/2016	Ongoing	Great Lakes Home Health Ohio 2, LLC	Home Health Agency
Hugh Mcbride	11/1/2016	Ongoing	OP Hospice - Ohio LLC	Hospice
Hugh Mcbride	5/15/2018	Ongoing	Healthcare Innovations In-Home Services of Hugo, LLC	Home Health Agency
Hugh Mcbride	5/15/2018	Ongoing	Healthcare Innovations In-Home Services V, LLC	Home Health Agency
Hugh Mcbride	5/15/2018	Ongoing	Healthcare Innovations In-Home Services of Oklahoma City, LLC	Home Health Agency
Hugh Mcbride	5/15/2018		Healthcare Innovations In-Home Services of Purcell, LLC	Home Health Agency
Hugh Mcbride	5/15/2018		Homecare Clinicians, LLC	Home Health Agency
Hugh Mcbride	5/15/2018		Homecare Clinicians, LLC	Home Health Agency
Hugh Mcbride	5/15/2018		Ross Home Health of Chickasha, LLC	Home Health Agency
Hugh Mcbride	5/15/2018		Ross Home Health of Enid, LLC	Home Health Agency
Hugh Mcbride			Indian Territory Home Health and	ноте неакт
Hugh Mcbride	5/15/2018		Hospice I, LLC Indian Territory Home Health and	Agency Home Health
Hugh Mcbride	5/15/2018		Hospice II, LLC Indian Territory Home Health and	Agency Home Health
Hugh Mcbride	5/15/2018		Hospice III, LLC Girdner's Professional Home Hospice,	Agency
Hugh Mcbride	5/15/2018		Inc. Professional Home Hospice of	Hospice
Hugh Mcbride	5/15/2018		Muskogee, Inc.	Hospice
Hugh Mcbride	5/15/2018		Ross Hospice of Enid, LLC Indian Territory Home Health and	Hospice
Hugh Mcbride	5/15/2018		Hospice I, LLC Indian Territory Home Health and	Hospice
Hugh Mcbride	5/15/2018		Hospice II, LLC Indian Territory Home Health and	Hospice
Hugh Mcbride	5/15/2018	Ongoing	Hospice III, LLC Healthcare Innovations Private Services,	Hospice
Hugh Mcbride	5/15/2018	Ongoing	Inc.	Home Care Agency
	5/15/2018	Ongoing	Healthcare Innovations Private Services, Inc.	Home Care Agency
Hugh Mcbride	5/15/2018	Ongoing	BMR Home Health, LLC	Agency Home Health
Hugh Mcbride	5/15/2018	Ongoing	Brady Health Care Services, Inc	Agency
Hugh Mcbride	5/15/2018	Ongoing	Dominion Care Management Group, LLC	Home Health Agency
Hugh Mcbride	5/15/2018	Ongoing	Hometown Home Health Services, Inc.	Home Health Agency
Hugh Mcbride	5/15/2018	Ongoing	JHS Operations, LLC	Home Health Agency
Hugh Mcbride	5/15/2018		JHS Operations, LLC	ноте неакт Agency
Hugh Mcbride	5/15/2018		JHS Operations, LLC	ноте неакт Agency
Hugh Mcbride	5/15/2018		JHS Operations, LLC	Home Health Agency
Hugh Mcbride	5/15/2018		Jordan Home Health Care, LLC	Home Health Agency
Hugh Mcbride		Ongoing	Omnicare Associates, Inc.	Home Health Agency
Hugh Mcbride	3/13/2010		<u> </u>	ноте неакт
	5/15/2018	Ungoing	Providence HomeCare Services, LLC	Agency

Hugh Mcbride	5/15/2018	Ongoing	Texas Home Healthcare Partners, L.P.	Home Health Agency
Hugh Mcbride	5/15/2018	Ongoing	Viva Home Health Services, LLC	Home Health Agency
Hugh Mcbride	5/15/2018	Ongoing	Wise County Home Health, Inc.	Home Health Agency
Hugh Mcbride	5/15/2018	Ongoing	CIMA Hospice of Central Texas, L.P.	Hospice
Hugh Mcbride	5/15/2018	Ongoing	CIMA Hospice of Corpus Christi, LLC	Hospice
Hugh Mcbride	5/15/2018		CIMA Hospice of El Paso, LP	Hospice
Hugh Mcbride	5/15/2018		CIMA Hospice of San Antonio, LP	Hospice
Hugh Mcbride	5/15/2018	Ongoing	CIMA Hospice of Texarkana, LLC	Hospice
Hugh Mcbride	5/15/2018	Ongoing	CIMA Hospice of the Valley, LP	Hospice
Hugh Mcbride	5/15/2018	Ongoing	Dallas Hospice, Inc.	Hospice
Hugh Mcbride	5/15/2018	Ongoing	Grapevine Mission Hospice LLC	Hospice
Hugh Mcbride	5/15/2018		Rose of Texas Hospice of Houston, LLC	Hospice
Hugh Mcbride	5/15/2018	Ongoing	Chartwell Community Services, Inc.	Personal Assistance Services
Hugh Mcbride	5/15/2018		Chartwell Community Services, Inc.	Personal Assistance Services
Hugh Mcbride	5/15/2018		Chartwell Community Services, Inc.	Personal Assistance Services
Hugh Mcbride	5/15/2018		Chartwell Community Services, Inc.	Personal Assistance Services
Hugh Mcbride	5/15/2018		Chartwell Community Services, Inc.	Personal Assistance Services
Hugh Mcbride	5/15/2018		Chartwell Community Services, Inc.	Personal Assistance Services
Hugh Mcbride	5/15/2018		Chartwell Community Services, Inc.	Personal Assistance Services
Hugh Mcbride	5/15/2018		JHC Operations, LLC	Personal Assistance Services
Hugh Mcbride				Residential
	3/20/2020	2/18/2022	Cielo House, Inc.	Treatment Center
Hugh Mcbride	2/23/2018	2/18/2022	Refresh Canopy Cove, Inc.	Residential Treatment Center
Hugh Mcbride	6/5/2018	2/18/2022	Fairhaven Holdings, LLC	Residential Treatment Center
Hugh Mcbride	5/24/2019	2/18/2022	Evolve LLC	Residential Treatment Center
Church Moore	11/1/2016	Ongoing	Great Lakes Caring Hospice NW MI, LLC	Hospice
Church Moore	11/1/2016		Great Lakes Caring Hospice E MI, LLC	Hospice
Church Moore	11/1/2016	Ongoing	OP Hospice LLC	Hospice
Church Moore	11/1/2016	Ongoing	Great Lakes Home Health Services, Inc.	Hospice
Church Moore	11/1/2016	Ongoing	Great Lakes Senior Care LLC	Personal Care Services
Church Moore	11/1/2016	Ongoing	Seacoast Angels, Inc.	Home Health Agency
Church Moore	5/15/2018	Ongoing	Pyramid Home Health, Inc.	Home Health Agency
Church Moore	5/15/2018		Pyramid Home Healthcare, Inc.	Home Health Agency
Church Moore	5/15/2018		Pyramid Home Health Services-Jefferson City, Inc.	Home Health Agency
Church Moore	5/15/2018	. ·	Tri-County Home Health, Inc.	Home Health Agency
Church Moore	11/1/2016		Grace Hospice, LLC	Hospice
Church Moore	5/15/2018		Tri-County Hospice Services, Inc.	Hospice
	-, -:, -310			

Church Moore	5/15/2018	Ongoing	Pyramid Homemaker Services, Inc.	Services
Church Moore	5/15/2018	Ongoing	Tri-County Group XV, Inc.	Personal Care Services
Church Moore	11/5/2015	Ongoing	Accredited Health Services, Inc.	Health Care Service Firm
Church Moore	11/1/2016	0	Great Lakes Home Health Ohio 1, LLC	Home Health Agency
Church Moore	11/1/2016	. ·	Great Lakes Home Health Ohio 2, LLC	Home Health Agency
Church Moore	11/1/2016		OP Hospice - Ohio LLC	Hospice
Church Moore	5/15/2018		Healthcare Innovations In-Home	Home Health Agency
Church Moore			Services of Hugo, LLC Healthcare Innovations In-Home	ноте неакт
Church Moore	5/15/2018		Services V, LLC Healthcare Innovations In-Home	Agency Home Health
Church Moore	5/15/2018		Services of Oklahoma City, LLC Healthcare Innovations In-Home	Agency Home Health
Church Moore	5/15/2018	Ongoing	Services of Purcell, LLC	Agency Home Health
	5/15/2018	Ongoing	Homecare Clinicians, LLC	Agency Home Health
Church Moore	5/15/2018	Ongoing	Homecare Clinicians, LLC	Agency Home Health
Church Moore	5/15/2018	Ongoing	Ross Home Health of Chickasha, LLC	Agency
Church Moore	5/15/2018	Ongoing	Ross Home Health of Enid, LLC	Home Health Agency
Church Moore	5/15/2018	Ongoing	Indian Territory Home Health and Hospice I, LLC	Home Health Agency
Church Moore	5/15/2018		Indian Territory Home Health and Hospice II, LLC	Home Health Agency
Church Moore	5/15/2018		Indian Territory Home Health and	Home Health Agency
Church Moore	5/15/2018		Hospice III, LLC Giraner's Professional Home Hospice, Inc.	Hospice
Church Moore	5/15/2018		Professional Home Hospice of	Hospice
Church Moore	5/15/2018		Muskogee, Inc. Ross Hospice of Enid, LLC	Hospice
Church Moore	5/15/2018		Indian Territory Home Health and Hospice I, LLC	Hospice
Church Moore	5/15/2018		Indian Territory Home Health and Hospice II, LLC	Hospice
Church Moore	5/15/2018		Indian Territory Home Health and Hospice III, LLC	Hospice
Church Moore	5/15/2018	Ongoing	Healthcare Innovations Private Services,	Home Care Agency
Church Moore	5/15/2018	Ongoing	Healthcare Innovations Private Services, Inc.	Home Care Agency
Church Moore	5/15/2018	Ongoing	BMR Home Health, LLC	Home Health Agency
Church Moore	5/15/2018		Brady Health Care Services, Inc	Home Health Agency
Church Moore	5/15/2018	0	Dominion Care Management Group, LLC	Home Health Agency
Church Moore	5/15/2018	Ongoing	Hometown Home Health Services, Inc.	ноте неакт Agency
Church Moore	5/15/2018		JHS Operations, LLC	Home Health Agency
Church Moore	5/15/2018		JHS Operations, LLC	Home Health Agency
Church Moore	5/15/2018		JHS Operations, LLC	Home Health Agency
Church Moore			JHS Operations, LLC	Home Health Agency
Church Moore	5/15/2018		Jordan Home Health Care, LLC	Home Health Agency
Church Moore	5/15/2018 5/15/2018		Omnicare Associates, Inc.	Home Health Agency
Church Moore			Providence HomeCare Services, LLC	Home Health Agency
Church Moore	5/15/2018			ноте неакт
Church Moore	5/15/2018		Texas Home Healthcare Partners, L.P.	Agency Home Health
Church Moore	5/15/2018		Viva Home Health Services, LLC	Agency Home Health
	5/15/2018	Ongoing	Wise County Home Health, Inc.	Agency

Church Moore	5/15/2018	Ongoing	CIMA Hospice of Central Texas, L.P.	Hospice	
Church Moore	5/15/2018	Ongoing	CIMA Hospice of Corpus Christi, LLC	Hospice	
Church Moore	5/15/2018		CIMA Hospice of El Paso, LP	Hospice	
Church Moore	5/15/2018	Ongoing	CIMA Hospice of San Antonio, LP	Hospice	
Church Moore	5/15/2018	Ongoing	CIMA Hospice of Texarkana, LLC	Hospice	
Church Moore	5/15/2018		CIMA Hospice of the Valley, LP	Hospice	
Church Moore	5/15/2018	o :	Dallas Hospice, Inc.	Hospice	
Church Moore	5/15/2018	Ongoing	Grapevine Mission Hospice LLC	Hospice	
Church Moore		Ongoing	Rose of Texas Hospice of Houston, LLC	Hospice	
Church Moore	5/15/2018 5/15/2018		Chartwell Community Services, Inc.	Personal Assistance Services	
Church Moore		0	Chartwell Community Services, Inc.	Personal Assistance Services	
Church Moore	5/15/2018	0	Chartwell Community Services, Inc.	Personal Assistance Services	
Church Moore	5/15/2018	<u> </u>	Chartwell Community Services, Inc.	Personal Assistance Services	
Church Moore	5/15/2018	<u> </u>	Chartwell Community Services, Inc.	Personal Assistance Services	
Church Moore	5/15/2018	<u> </u>	Chartwell Community Services, Inc.	Personal Assistance Services	
Church Moore	5/15/2018	0	Chartwell Community Services, Inc.	Personal Assistance Services	
Church Moore	5/15/2018	Ongoing	JHC Operations, LLC	Personal Assistance Services	
Church Moore	3/20/2020	2/18/2022	Cielo House, Inc.	Residential Treatment Center	
Church Moore	2/23/2018	2/18/2022	Refresh Canopy Cove, Inc.	Residential Treatment Center	
Church Moore	6/5/2018	2/18/2022	Fairhaven Holdings, LLC	Residential Treatment Center	
Church Moore	5/24/2019	2/18/2022	Evolve LLC	Residential Treatment Center	
Mark Pacala	5/15/2018	Ongoing	Jordan Home Health Care, LLC	Home Health Agency	
Mark Pacala	11/5/2015	Ongoing	New England Home Care, Inc	Home Health Agency	
Mark Pacala	11/1/2016	Ongoing	America at Home Healthcare and Nursing Services, LTD	Home Health Agency	
Mark Pacala	11/1/2016		First Care Healthcare, Inc.	Home Health Agency	
Mark Pacala	11/1/2016		Home Health of Illinois, LLC	Home Health Agency	
Mark Pacala	11/1/2016		Hospice of Illinois, LLC	Hospice	
Mark Pacala	11/1/2016		Great Lakes Caring Hospice C IL, LLC	Hospice	
Mark Pacala	11/1/2016		SeniorCare Services, LLC	Home Services Agency	
Mark Pacala			Shemanske, Inc.	Home Services Agency	
Mark Pacala	11/1/2016 7/7/2018		GLC Home Health NIN, LLC	Home Health Agency	
Mark Pacala	11/1/2016		A.C. & Associates, Inc.	Home Health Agency	
Mark Pacala			Community Home Health Network of		
Mark Pacala	11/1/2016		Indiana, LLC	Home Health Agency	
	11/1/2016	Ongoing	Day By Day Hospice, Inc.	Hospice	
Mark Pacala	11/1/2016	Ongoing	Great Lakes Caring Hospice C IN LLC	Hospice	
Mark Pacala	11/1/2016	Ongoing	Irish Home Care, Inc.	Personal Service Agenc	У
Mark Pacala	11/1/2016	Ongoing	Heart of America Hospice Kansas, LLC	Hospice	

Mark Pacala	5/15/2018	Ongoing	Bradbury Home Health, Inc.	Home Health Agency
Mark Pacala	5/15/2018	Ongoing	Central Louisiana Health Services Inc.	Home Health Agency
Mark Pacala	5/15/2018		Excel Home Health Services, Inc.	Home Health Agency
Mark Pacala	5/15/2018	Ongoing	Health Care Visions III, Inc.	Home Health Agency
Mark Pacala	5/15/2018	Ongoing	Louisiana Home Healthcare Partners, LLC	Home Health Agency
Mark Pacala			Louisiana Home Healthcare Partners, LLC	Home Health Agency
Mark Pacala	5/15/2018	Ongoing	Louisiana Home Healthcare Partners, LLC	Home Health Agency
Mark Pacala	5/15/2018		Louisiana Home Healthcare Partners, LLC	Home Health Agency
Mark Pacala	5/15/2018	Ongoing	Medistar Home Health of Baton Rouge, LLC	Home Health Agency
Mark Pacala	5/15/2018		Medistar Home Health of Marksville, LLC	Home Health Agency
Mark Pacala	5/15/2018		Medistar Home Health of Monroe, LLC	Home Health Agency
Mark Pacala	5/15/2018		PrimeCare Network, LLC	Home Health Agency
Mark Pacala	5/15/2018		PrimeCare Network of Monroe, LLC	Home Health Agency
Mark Pacala	5/15/2018	Ongoing	SimCor, L.L.C.	Home Health Agency
Mark Pacala	5/15/2018	Ongoing	Thompson Health Services, Inc.	Home Health Agency
Mark Pacala	5/15/2018	Ongoing	First Choice Hospice, Inc	Hospice
Mark Pacala	5/15/2018	Ongoing	Louisiana Home Healthcare Partners, LLC	Home and Community Based Services
Mark Pacala	11/1/2016	Ongoing	America at Home Healthcare and Nursing Services, LTD	Home Health Agency
Mark Pacala	11/5/2015	Ongoing	Medical Resources Home Health Corp	Home Health Agency
Mark Pacala	11/1/2016	Ongoing	Seacoast Angels Hospice, LLC	Hospice
Mark Pacala	7/7/2018	Ongoing	GLC Home Health SWMI, LLC	Home Health Agency
Mark Pacala	11/1/2016	Ongoing	LLC	Home Health Agency
Mark Pacala	11/1/2016	Ongoing	Great Lakes Home Health Services, Inc.	Home Health Agency
Mark Pacala	11/1/2016	Ongoing	Nurturing Home Care, Inc.	Home Health Agency
Mark Pacala	11/1/2016	Ongoing	Great Lakes Caring Hospice NW MI, LLC	Hospice
Mark Pacala	11/1/2016	Ongoing	Great Lakes Caring Hospice E MI, LLC	Hospice
Mark Pacala	11/1/2016	Ongoing	OP Hospice LLC	Hospice
Mark Pacala	11/1/2016	Ongoing	Great Lakes Home Health Services, Inc.	Hospice
Mark Pacala	11/1/2016	Ongoing	Great Lakes Senior Care LLC	Personal Care Services
Mark Pacala	11/1/2016	Ongoing	Seacoast Angels, Inc.	Home Health Agency
Mark Pacala	5/15/2018		Pyramid Home Health, Inc.	Home Health Agency
Mark Pacala Mark Pacala	5/15/2018	Ongoing	Pyramid Home Healthcare, Inc. Pyramid Home Health Services-Jefferson	Home Health Agency
	5/15/2018		City, Inc.	Home Health Agency
Mark Pacala	5/15/2018		Tri-County Home Health, Inc.	Home Health Agency
Mark Pacala	11/1/2016		Grace Hospice, LLC	Hospice
Mark Pacala	5/15/2018		Tri-County Hospice Services, Inc.	Hospice Personal Care Services
Mark Pacala Mark Pacala	5/15/2018		Pyramid Homemaker Services, Inc.	Personal Care Services Personal Care Services
Mark Pacala	5/15/2018		Tri-County Group XV, Inc.	
Mark Pacala	11/5/2015	Ongoing	Accredited Health Services, Inc.	Health Care Service Firm
Mark Pacala	11/1/2016		Great Lakes Home Health Ohio 1, LLC	Home Health Agency
Mark Pacala	11/1/2016		Great Lakes Home Health Ohio 2, LLC	Home Health Agency
Mark Pacala	11/1/2016		OP Hospice - Ohio LLC Healthcare Innovations In-Home	Hospice
	5/15/2018	Ongoing	Services of Hugo, LLC	Home Health Agency

Mark Pacala	5/15/2018	Ongoing	Healthcare Innovations In-Home Services V, LLC	Home Health Agency
Mark Pacala	5/15/2018		Healthcare Innovations In-Home Services of Oklahoma City, LLC	Home Health Agency
Mark Pacala	5/15/2018		Healthcare Innovations In-Home Services of Purcell, LLC	Home Health Agency
Mark Pacala	5/15/2018		Homecare Clinicians, LLC	Home Health Agency
Mark Pacala	5/15/2018		Homecare Clinicians, LLC	Home Health Agency
Mark Pacala	5/15/2018		Ross Home Health of Chickasha, LLC	Home Health Agency
Mark Pacala	5/15/2018		Ross Home Health of Enid, LLC	Home Health Agency
Mark Pacala	5/15/2018	Ongoing	Indian Territory Home Health and Hospice I, LLC	Home Health Agency
Mark Pacala	5/15/2018		Indian Territory Home Health and	Home Health Agency
Mark Pacala			Indian Territory Home Health and	
Mark Pacala	5/15/2018		Hospice III, LLC Girdner's Professional Home Hospice,	Home Health Agency
Mark Pacala	5/15/2018		Inc. Professional Home Hospice of	Hospice
Mark Pacala	5/15/2018		Muskogee, Inc. Ross Hospice of Enid, LLC	Hospice
Mark Pacala	5/15/2018		Indian Territory Home Health and	Hospice
Mark Pacala	5/15/2018		Hospice I, LLC Indian Territory Home Health and	Hospice
Mark Pacala	5/15/2018		Hospice II, LLC Indian Territory Home Health and	Hospice
	5/15/2018	Ongoing	Hospice III, LLC Healthcare Innovations Private Services,	Hospice
Mark Pacala	5/15/2018	Ongoing	Inc.	Home Care Agency
Mark Pacala	5/15/2018	Ongoing	Healthcare Innovations Private Services, Inc.	Home Care Agency
Mark Pacala	5/15/2018	Ongoing	BMR Home Health, LLC	Home Health Agency
Mark Pacala	5/15/2018	Ongoing	Brady Health Care Services, Inc	Home Health Agency
Mark Pacala	5/15/2018	Ongoing	Dominion Care Management Group, LLC	Home Health Agency
Mark Pacala	5/15/2018	Ongoing	Hometown Home Health Services, Inc.	Home Health Agency
Mark Pacala	5/15/2018	Ongoing	JHS Operations, LLC	Home Health Agency
Mark Pacala	5/15/2018	Ongoing	JHS Operations, LLC	Home Health Agency
Mark Pacala	5/15/2018	Ongoing	JHS Operations, LLC	Home Health Agency
Mark Pacala	5/15/2018	Ongoing	JHS Operations, LLC	Home Health Agency
Mark Pacala	5/15/2018	Ongoing	Jordan Home Health Care, LLC	Home Health Agency
Mark Pacala	5/15/2018	Ongoing	Omnicare Associates, Inc.	Home Health Agency
Mark Pacala	5/15/2018	Ongoing	Providence HomeCare Services, LLC	Home Health Agency
Mark Pacala	5/15/2018	Ongoing	Texas Home Healthcare Partners, L.P.	Home Health Agency
Mark Pacala	5/15/2018	Ongoing	Viva Home Health Services, LLC	Home Health Agency
Mark Pacala	5/15/2018	Ongoing	Wise County Home Health, Inc.	Home Health Agency
Mark Pacala	5/15/2018	Ongoing	CIMA Hospice of Central Texas, L.P.	Hospice
Mark Pacala	5/15/2018	Ongoing	CIMA Hospice of Corpus Christi, LLC	Hospice
Mark Pacala	5/15/2018		CIMA Hospice of El Paso, LP	Hospice
Mark Pacala	5/15/2018	Ongoing	CIMA Hospice of San Antonio, LP	Hospice
Mark Pacala	5/15/2018		CIMA Hospice of Texarkana, LLC	Hospice
Mark Pacala	5/15/2018	Ongoing	CIMA Hospice of the Valley, LP	Hospice
Mark Pacala	5/15/2018	Ongoing	Dallas Hospice, Inc.	Hospice
Mark Pacala	5/15/2018	Ongoing	Grapevine Mission Hospice LLC	Hospice
Mark Pacala	5/15/2018	Ongoing	Rose of Texas Hospice of Houston, LLC	Hospice
Mark Pacala	5/15/2018	Ongoing	Chartwell Community Services, Inc.	Personal Assistance Services
Mark Pacala	5/15/2018	Ongoing	Chartwell Community Services, Inc.	Personal Assistance Services

Mark Pacala	5/15/2018	Ongoing	Chartwell Community Services, Inc.	Personal Assistance Services
Mark Pacala	5/15/2018	Ongoing	Chartwell Community Services, Inc.	Personal Assistance Services
Mark Pacala	5/15/2018	Ongoing	Chartwell Community Services, Inc.	Personal Assistance Services
Mark Pacala	5/15/2018	Ongoing	Chartwell Community Services, Inc.	Personal Assistance Services
Mark Pacala	5/15/2018	Ongoing	Chartwell Community Services, Inc.	Personal Assistance Services
Mark Pacala	5/15/2018	Ongoing	JHC Operations, LLC	Personal Assistance Services
Mark Pacala	2011	2019	ACCENTCARE HOSPICE & PALLIATIVE	Hospice
Mark Pacala	2015	Ongoing	CARE OF ARIZONA Avanti Senior Living at Peoria	Assisted Living Facility
Mark Pacala			ACCENTCARE HOSPICE & PALLIATIVE	Hospice
Mark Pacala	2011	2019	CARE OF CALIFORNIA ACCENTCARE HOSPICE & PALLIATIVE	
Mark Pacala	2011	2019	CARE OF CALIFORNIA ACCENTCARE HOSPICE & PALLIATICE	Hospice
Mark Pacala	2011	2019	CARE OF CALIFORNIA ACCENTCARE HOSPICE & PALLIATIVE	Hospice
	2011	2019	CARE OF NORTHERN C ACCENTCARE HOSPICE OF CALIFORNIA	Hospice
Mark Pacala	2011	2019	INC	Hospice
Mark Pacala	2011	2019	ACCENTCARE HOSPICE & PALLIATIVE CARE OF CA- SACTO	Hospice
Mark Pacala	2011	2019	ACCENTCARE HOSPICE & PALLIATIVE CARE OF CA - OAKLA	Hospice
Mark Pacala	2011	2019	ACCENTCARE HOME HEALTH OF	Home Health Agency
Mark Pacala			CALIFORNIA INC ACCENTCARE HOME HEALTH OF	
Mark Pacala	2011	2019	CALIFORNIA, INC	Home Health Agency
Mark Pacala	2011	2019	ACCENTCARE UCLA HEALTH, LLC ACCENTCARE HOME HEALTH OF	Home Health Agency
	2011	2019	CALIFORNIA, INC	Home Health Agency
Mark Pacala	2011	2019	ACCENTCARE HOME HEALTH OF CALIFORNIA, INC	Home Health Agency
Mark Pacala	2011	2019	ACCENTCARE HOME HEALTH OF CALIFORNIA, INC	Home Health Agency
Mark Pacala	2011	2019	ACCENTCARE HOME HEALTH AT UC SAN	Home Health Agency
Mark Pacala	2011	2019	DIEGO LLC ACCENTCARE HOME HEALTH OF	
Mark Pacala	2011	2019	CALIFORNIA, INC ACCENTCARE HOME HEALTH OF	Home Health Agency
	2011	2019	CALIFORNIA, INC	Home Health Agency
Mark Pacala	2011	2019	ACCENTCARE HOME HEALTH OF CALIFORNIA, INC	Home Health Agency
Mark Pacala	2011	2019	ACCENTCARE OF COLORADO, LLC	Hospice
Mark Pacala	2011	2019	ACCENTCARE HOSPICE & PALLIATIVE CARE OF COLORADO	Hospice
Mark Pacala	2011	2019	ACCENTCARE HOME HEALTH OF MOUNTAIN VALLEY LLC	Home Health Agency
Mark Pacala	2017	Ongoing	Meadow Ridge	Assisted Living Facility
Mark Pacala	2017	Ongoing	Benchmark Senior Living at Ridgefield	Assisted Living Facility
Mark Pacala	2017	Ongoing	Crossings The Village at East Farms	Assisted Living Facility
Mark Pacala				
Mark Pacala	2017	Ongoing Ongoing	Benchmark Senior Living at Hamden The Village at Kensington Place	Assisted Living Facility
Mark Pacala	2017			Assisted Living Facility
Mark Pacala	2017	Ongoing	River Ridge at Avon The Village at Mariner's Point	Assisted Living Facility
Mark Pacala	2017	Ongoing	The Village at Mariner's Point The Village at South Farms	Assisted Living Facility
Mark Pacala	2017	Ongoing	The Village at Brookfield Common	Assisted Living Facility
Mark Pacala	2017	Ongoing	The Village at Brookfield Common	Assisted Living Facility
Mark Pacala	2017	Ongoing	Academy Point at Mystic	Assisted Living Facility
Mark Pacala	2017	Ongoing	Correspondent All Military	Assisted Living Facility
Mark Pacala	2017	Ongoing	Carriage Green at Milford	Assisted Living Facility
Mark Pacala	2017	Ongoing	The Atrium at Rocky Hill	Assisted Living Facility
Mark Pacala	2017	Ongoing	Middlebrook Farms at Trumbull	Assisted Living Facility
	2017	Ongoing	Coachman Square at Woodbridge	Assisted Living Facility

Mark Pacala	2017	Ongoing	Edgehill	Assisted Living Facility
Mark Pacala	2017	Ongoing	Benchmark Senior Living at Split Rock	Assisted Living Facility
Mark Pacala	2017	Ongoing	Sturges Ridge of Fairfield	Assisted Living Facility
Mark Pacala	2011	2019	ACCENTCARE HOSPICE & PALLIATIVE	Hospice
Mark Pacala	2017	Ongoing	CARE OF CT The Village at Buckland Court	Assisted Living Facility
Mark Pacala	2011	2019	CHRISTIANACARE ACCENTCARE HOSP & PALLIATIVE CARE	Assisted Living Facility
Mark Pacala	2011	2019	ACCENTCARE HOSPICE & PALLIATIVE	Hospice
Mark Pacala	2011	2019	CARE OF SOUTHERN F ACCENTCARE HOSPICE & PALLIATIVE	Hospice
Mark Pacala	2011	2019	ACCENTCARE HOSPICE & PALLIATIVE	Hospice
Mark Pacala	2011	2019	CARE OF PINELLAS C ACCENTCARE HOSPICE & PALLIATIVE	Hospice
Mark Pacala			CARE OF PASCO COUN ACCENTCARE HOME HEALTH OF	
Mark Pacala	2011	2019	ACCENTCARE HOME HEALTH OF	Home Health Agency
Mark Pacala	2011	2019	JACKSONVILLE ACCENTCARE HOME HEALTH OF	Home Health Agency
Mark Pacala	2011	2019	DAYTONA ACCENTCARE HOME HEALTH OF PORT	Home Health Agency
	2011	2019	ST LUCIE	Home Health Agency
Mark Pacala	2011	2019	ACCENTCARE HOSPICE & PALLIATIVE CARE OF ILLINOIS ACCENTCARE HOME HEALTH OF	Hospice
Mark Pacala	2011	2019		Home Health Agency
Mark Pacala	2011	2019	ACCENTCARE HOSPICE AND PALLIATIVE CARE OF INDIANA	Hospice
Mark Pacala	2011	2019	INDIANA	Home Health Agency
Mark Pacala	2015	Ongoing	Avanti Senior Living at Covington	Assisted Living Facility
Mark Pacala	2015	Ongoing	Avanti Senior Living at Lafayette	Assisted Living Facility
Mark Pacala	2011	2019	ACCENTCARE HOSPICE OF MASSACHUSETTS	Hospice
Mark Pacala	2011	2019	ACCENTCARE HOSPICE & PALLIATIVE CARE OF MASSACHUSE	Hospice
Mark Pacala	2011	2019	ACCENTCARE HOME HEALTH OF MASSACHUSETTS	Home Health Agency
Mark Pacala	2017	Ongoing	Tatnuck Park at Worcester	Assisted Living Facility
Mark Pacala	2017	Ongoing	Benchmark Senior Living at Shrewsbury Crossings	Assisted Living Facility
Mark Pacala	2017	Ongoing	Benchmark Senior Living at Leominster	Assisted Living Facility
Mark Pacala	2017	Ongoing	Crossings The Branches of Marlboro	Assisted Living Facility
Mark Pacala	2017	Ongoing	The Branches of Framingham	Assisted Living Facility
Mark Pacala	2017	Ongoing	Benchmark Senior Living at Robbins Brook	Assisted Living Facility
Mark Pacala	2017	Ongoing	Orchard Valley at Wilbraham	Assisted Living Facility
Mark Pacala	2017	Ongoing	The Commons in Lincoln	Assisted Living Facility
Mark Pacala	2017	Ongoing	Benchmark Senior Living at Forge Hill	Assisted Living Facility
Mark Pacala	2017	Ongoing	The Atrium at Drum Hill	Assisted Living Facility
Mark Pacala	2017	Ongoing	The Falls at Cordingly Dam	Assisted Living Facility
Mark Pacala	2017	Ongoing	Benchmark Senior Living at Chelmsford Crossings	Assisted Living Facility
Mark Pacala	2017	Ongoing	Benchmark Senior Living at Waltham Crossings	Assisted Living Facility
Mark Pacala	2017	Ongoing	Benchmark Senior Living at Billerica Crossings	Assisted Living Facility
Mark Pacala	2017	Ongoing	Adelaide of Newton Centre	Assisted Living Facility
Mark Pacala	2017	Ongoing	New Pond Village	Assisted Living Facility
Mark Pacala	2017	Ongoing	Evans Park at Newton Corner	Assisted Living Facility
Mark Pacala	2017	Ongoing	Benchmark Senior Living on Clapboardtree	Assisted Living Facility
Mark Pacala	2017	Ongoing	Chestnut Park at Cleveland Circle	Assisted Living Facility
	2017			

Mark Pacala	2047	Ongoing	The Atrium at Cardinal Drive	Assisted Living Facility
Mark Pacala	2017	Ongoing	The Branches of North Attleboro	Assisted Living Facility Assisted Living Facility
Mark Pacala	2017			Assisted Living Facility
Mark Pacala	2017	Ongoing	Benchmark Senior Living at Woburn	Assisted Living Facility
Mark Pacala	2017	Ongoing	The Village at Willow Crossings	Assisted Living Facility
Mark Pacala	2017	Ongoing	Ashland Farm at North Andover	Assisted Living Facility
Mark Pacala	2017	Ongoing	The Atrium at Faxon Woods	Assisted Living Facility
Mark Pacala	2017	Ongoing	The Atrium at Veronica Drive Benchmark Senior Living at Putnam	Assisted Living Facility
	2017	Ongoing	Farm	Assisted Living Facility
Mark Pacala	2017	Ongoing	Benchmark Senior Living at Haverhill Crossings	Assisted Living Facility
Mark Pacala	2017	Ongoing	Benchmark at Hanover	Assisted Living Facility
Mark Pacala	2017	Ongoing	Benchmark Senior Living at Plymouth Crossings	Assisted Living Facility
Mark Pacala	2017	Ongoing	Harbor Point at Centerville	Assisted Living Facility
Mark Pacala	2011	2019	ACCENTCARE HOSPICE & PALLIATIVE CARE OF MARYLAND	Hospice
Mark Pacala	2017	Ongoing	Bay Square at Yarmouth	Home Health Agency
Mark Pacala	2016	Ongoing	Vista Springs Timber Ridge Village	Assisted Living Facility
Mark Pacala	2016	Ongoing	Vista Springs Majestic Bliss (Edgewood)	Assisted Living Facility
Mark Pacala	2016	Ongoing	Vista Springs Riverside Gardens	Assisted Living Facility
Mark Pacala	2016	Ongoing	Vista Springs Wyoming	Assisted Living Facility
Mark Pacala		Ongoing	Vista Springs Astounding Joy (Howell)	
Mark Pacala	2016			Assisted Living Facility
Mark Pacala	2016	Ongoing	Vista Springs Trillium Village Estate	Assisted Living Facility
Mark Pacala	2016	Ongoing	Vista Springs Holland Meadows	Assisted Living Facility
Mark Pacala	2016		Vista Springs Northview Royal Hideaway	Assisted Living Facility
Mark Pacala	2016	Ongoing	Vista Springs Washington Place ACCENTCARE FAIRVIEW HOSPICE -	Assisted Living Facility
	2011	2019	WEST, LLC	Hospice
Mark Pacala	2011	2019	ACCENTCARE FAIRVIEW HOME HEALTH - EAST LLC	Home Health Agency
Mark Pacala	2011	2013	ACCENTCARE FAIRVIEW HOME HEALTH -	<u> </u>
	2011	2019	WEST, LLC	Home Health Agency
Mark Pacala	2011	2019	ACCENTCARE HOSPICE & PALLIATIVE CARE OF MISSOURI	Hospice
Mark Pacala	2011	2019	ACCENTCARE HOSPICE & PALLIATIVE CARE OF MS	Hospice
Mark Pacala	2011	2019	ACCENTCARE HOME HEALTH OF CARTHAGE	Home Health Agency
Mark Pacala	2011	2019	ACCENTCARE HOME HEALTH OF GREENWOOD	Home Health Agency
Mark Pacala			ACCENTCARE HOME HEALTH OF NEBRASKA	
Mark Pacala	2011	2019 Ongoing	The Arbors of Bedford	Home Health Agency
Mark Pacala	2017	Ongoing	The Birches at Concord	Assisted Living Facility Assisted Living Facility
Mark Pacala	2017	Ongoing	Bedford Falls	Assisted Living Facility Assisted Living Facility
Mark Pacala	2017	Ongoing	Greystone Farm at Salem	Assisted Living Facility Assisted Living Facility
Mark Pacala	2017	Ongoing	Benchmark at Rye	Assisted Living Facility Assisted Living Facility
Mark Pacala			Benchmark Senior Living at Nashua Crossings	
Mark Pacala	2017	Ongoing Ongoing	Vista Springs Greenbriar Village	Assisted Living Facility Assisted Living Facility
Mark Pacala	2016	Ongoing	Vista Springs Quail Highlands	Assisted Living Facility Assisted Living Facility
Mark Pacala	2016	Ongoing	Vista Springs Ravinia Estate	Assisted Living Facility Assisted Living Facility
Mark Pacala	2010	2019	ACCENTCARE HEALTH	Home Health Agency
Mark Pacala			ACCENTCARE HOME HEALTH OF ROGUE	
	2011	2019	VALLEY, LLC	Home Health Agency

Mark Pacala	2011	2019	ACCENTCARE HOSPICE & PALLIATIVE CARE OF PENNSYLVAN	Hospice
Mark Pacala	2011	2019	ACCENTCARE HOSPICE & PALLIATIVE	Hospice
Mark Pacala	2011	2019	CARE OF SOUTHEASTE ACCENTCARE HEALTH OF PENNSYLVANIA	Home Health Agency
Mark Pacala	2011	2019	ACCENTCARE HOME HEALTH OF CENTRAL PENNSYLVANIA	Home Health Agency
Mark Pacala	2017	Ongoing	Capitol Ridge at Providence	Assisted Living Facility
Mark Pacala	2017	Ongoing	Greenwich Farms at Warwick	Assisted Living Facility
Mark Pacala	2017	Ongoing	Blenheim-Newport	Assisted Living Facility
Mark Pacala	2011	2019	ACCENTCARE HOSPICE & PALLIATIVE CARE OF NASHVILLE.	Hospice
Mark Pacala	2011	2019	ACCENTCARE HOME HEALTH OF TENNESSEE	Home Health Agency
Mark Pacala	2011	2019	ACCENTCARE HOME HEALTH OF NASHVILLE	Home Health Agency
Mark Pacala	2015	Ongoing	Avanti Senior Living at Flower Mound	Assisted Living Facility
Mark Pacala	2015	Ongoing	Avanti Senior Living at Towne Lake	Assisted Living Facility
Mark Pacala	2015	Ongoing	Avanti Senior Living at Augusta Pines	Assisted Living Facility
Mark Pacala	2015	Ongoing	Avanti Senior Living at Vision Park	Assisted Living Facility
Mark Pacala	2011	2019	ACCENTCARE HEALTH	Hospice
Mark Pacala	2011	2019	ACCENTCARE HEALTH	Hospice
Mark Pacala	2011	2019	ACCENTCARE HEALTH	Hospice
Mark Pacala	2011	2019	ACCENTCARE HOSPICE & PALLIATIVE CARE OF TEXAS	Hospice
Mark Pacala	2011	2019	ACCENTCARE HOSPICE & PALLIATIVE CARE OF TEXAS - DA	Hospice
Mark Pacala	2011	2019	ACCENTCARE HOSPICE & PALLIATIVE	Hospice
Mark Pacala	2011	2019	ACCENTCARE HOME HEALTH OF TEXAS	Home Health Agency
Mark Pacala	2011	2019	ACCENTCARE HOME HEALTH OF COLLEGE STATION	Home Health Agency
Mark Pacala	2011	2019	ACCENTCARE HOME HEALTH OF TAYLOR	Home Health Agency
Mark Pacala	2011	2019	ACCENTCARE HOME HEALTH OF TEXAS	Home Health Agency
Mark Pacala	2011	2019	ACCENTCARE HOME HEALTH OF MARBLE FALLS	Home Health Agency
Mark Pacala	2011	2019	ACCENTCARE HEALTH	Home Health Agency
Mark Pacala	2011	2019	ACCENTCARE HOME HEALTH OF TEXAS	Home Health Agency
Mark Pacala	2011	2019	ACCENTCARE HEALTH	Home Health Agency
Mark Pacala	2017	Ongoing	The Arbors at Shelburne	Assisted Living Facility
Ananth Mohan		2021	Midwestern Regional Medical Center	General Hospital
Ananth Mohan	2017	2021	Southeastern Regional Medical Center	Hospital
Ananth Mohan	2017	2021	Western Regional Medical Center	Hospital - Short Term
Ananth Mohan	2017	2021	Cancer Treatment Centers of America	Outpatient Treatment Center
Ananth Mohan	5/15/2018	Ongoing	Jordan Home Health Care, LLC	Home Health Agency
Ananth Mohan	11/5/2015	Ongoing	New England Home Care, Inc	Home Health Agency
Ananth Mohan	11/1/2016	Ongoing	America at Home Healthcare and Nursing Services, LTD	Home Health Agency
Ananth Mohan	11/1/2016	Ongoing	First Care Healthcare, Inc.	Home Health Agency
Ananth Mohan	11/1/2016	Ongoing	Home Health of Illinois, LLC	Home Health Agency
Ananth Mohan	11/1/2016	Ongoing	Hospice of Illinois, LLC	Hospice
Ananth Mohan	11/1/2016	Ongoing	Great Lakes Caring Hospice C IL, LLC	Hospice
Ananth Mohan	11/1/2016	Ongoing	SeniorCare Services, LLC	Home Services Agency
Ananth Mohan	11/1/2016	Ongoing	Shemanske, Inc.	Home Services Agency

Ananth Mohan	7/7/2018	Ongoing	GLC Home Health NIN, LLC	Home Health Agency
Ananth Mohan	11/1/2016	Ongoing	A.C. & Associates, Inc.	Home Health Agency
Ananth Mohan	11/1/2016	Ongoing	Community Home Health Network of Indiana, LLC	Home Health Agency
Ananth Mohan	11/1/2016	Ongoing	Day By Day Hospice, Inc.	Hospice
Ananth Mohan	11/1/2016	Ongoing	Great Lakes Caring Hospice C IN LLC	Hospice
Ananth Mohan	11/1/2016	Ongoing	Irish Home Care, Inc.	Personal Service Agency
Ananth Mohan	11/1/2016	Ongoing	Heart of America Hospice Kansas, LLC	Hospice
Ananth Mohan	5/15/2018	Ongoing	Bradbury Home Health, Inc.	Home Health Agency
Ananth Mohan	5/15/2018	Ongoing	Central Louisiana Health Services Inc.	Home Health Agency
Ananth Mohan	5/15/2018	Ongoing	Excel Home Health Services, Inc.	Home Health Agency
Ananth Mohan	5/15/2018	Ongoing	Health Care Visions III, Inc.	Home Health Agency
Ananth Mohan	5/15/2018	Ongoing	Louisiana Home Healthcare Partners,	Home Health Agency
Ananth Mohan		Ongoing	Louisiana Home Healthcare Partners,	
Ananth Mohan	5/15/2018		LLC Louisiana Home Healthcare Partners,	Home Health Agency
Ananth Mohan	5/15/2018	Ongoing	LLC Louisiana Home Healthcare Partners,	Home Health Agency
	5/15/2018	Ongoing	LLC	Home Health Agency
Ananth Mohan	5/15/2018	Ongoing	220	Home Health Agency
Ananth Mohan	5/15/2018	Ongoing	Medistar Home Health of Marksville, LLC	Home Health Agency
Ananth Mohan	5/15/2018	Ongoing	Medistar Home Health of Monroe, LLC	Home Health Agency
Ananth Mohan	5/15/2018	Ongoing	PrimeCare Network, LLC	Home Health Agency
Ananth Mohan	5/15/2018	Ongoing	PrimeCare Network of Monroe, LLC	Home Health Agency
Ananth Mohan	5/15/2018	Ongoing	SimCor, L.L.C.	Home Health Agency
Ananth Mohan	5/15/2018	Ongoing	Thompson Health Services, Inc.	Home Health Agency
Ananth Mohan	5/15/2018	Ongoing	First Choice Hospice, Inc	Hospice
Ananth Mohan	5/15/2018	Ongoing	Louisiana Home Healthcare Partners, LLC	Home and Community Based Services
Ananth Mohan	11/1/2016	Ongoing	America at Home Healthcare and Nursing Services, LTD	Home Health Agency
Ananth Mohan	11/5/2015	Ongoing	Medical Resources Home Health Corp	Home Health Agency
Ananth Mohan	11/1/2016	Ongoing	Seacoast Angels Hospice, LLC	Hospice
Ananth Mohan	7/7/2018	Ongoing	GLC Home Health SWMI, LLC	Home Health Agency
Ananth Mohan	11/1/2016	Ongoing	Great Lakes Caring Home Health NW MI, LLC	Home Health Agency
Ananth Mohan	11/1/2016	Ongoing	Great Lakes Home Health Services, Inc.	Home Health Agency
Ananth Mohan	11/1/2016	Ongoing	Nurturing Home Care, Inc.	Home Health Agency
Ananth Mohan	11/1/2016	Ongoing	Great Lakes Caring Hospice NW MI, LLC	Hospice
Ananth Mohan	11/1/2016	Ongoing	Great Lakes Caring Hospice E MI, LLC	Hospice
Ananth Mohan	11/1/2016	Ongoing	OP Hospice LLC	Hospice
Ananth Mohan	11/1/2016	Ongoing	Great Lakes Home Health Services, Inc.	Hospice
Ananth Mohan	11/1/2016	Ongoing	Great Lakes Senior Care LLC	Personal Care Services
Ananth Mohan	11/1/2016	Ongoing	Seacoast Angels, Inc.	Home Health Agency
Ananth Mohan	5/15/2018	Ongoing	Pyramid Home Health, Inc.	Home Health Agency
Ananth Mohan	5/15/2018	Ongoing	Pyramid Home Healthcare, Inc.	Home Health Agency
Ananth Mohan	5/15/2018	Ongoing	Pyramid Home Health Services-Jefferson City, Inc.	Home Health Agency
Ananth Mohan	5/15/2018	Ongoing	Tri-County Home Health, Inc.	Home Health Agency
Ananth Mohan	11/1/2016	Ongoing	Grace Hospice, LLC	Hospice
Ananth Mohan	5/15/2018	Ongoing	Tri-County Hospice Services, Inc.	Hospice

Ananth Mohan	5/15/2018	Ongoing	Pyramid Homemaker Services, Inc.	Personal Care Services
Ananth Mohan	5/15/2018	Ongoing	Tri-County Group XV, Inc.	Personal Care Services
Ananth Mohan	11/5/2015	Ongoing	Accredited Health Services, Inc.	Health Care Service Firm
Ananth Mohan	11/1/2016	Ongoing	Great Lakes Home Health Ohio 1, LLC	Home Health Agency
Ananth Mohan		Ongoing	Great Lakes Home Health Ohio 2, LLC	
Ananth Mohan	11/1/2016		OP Hospice - Ohio LLC	Home Health Agency Hospice
Ananth Mohan	11/1/2016		Healthcare Innovations In-Home	
Ananth Mohan	5/15/2018	Ongoing	Services of Hugo, LLC Healthcare Innovations In-Home	Home Health Agency
Ananth Mohan	5/15/2018	Ongoing		Home Health Agency
	5/15/2018	Ongoing	Services of Oklahoma City, LLC	Home Health Agency
Ananth Mohan	5/15/2018	Ongoing	Healthcare Innovations In-Home Services of Purcell, LLC	Home Health Agency
Ananth Mohan	5/15/2018		Homecare Clinicians, LLC	Home Health Agency
Ananth Mohan	5/15/2018	Ongoing	Homecare Clinicians, LLC	Home Health Agency
Ananth Mohan	5/15/2018	Ongoing	Ross Home Health of Chickasha, LLC	Home Health Agency
Ananth Mohan	5/15/2018	Ongoing	Ross Home Health of Enid, LLC	Home Health Agency
Ananth Mohan	5/15/2018	Ongoing	Indian Territory Home Health and Hospice I, LLC	Home Health Agency
Ananth Mohan	5/15/2018	Ongoing	Indian Territory Home Health and	Home Health Agency
Ananth Mohan			Indian Territory Home Health and	
Ananth Mohan	5/15/2018	Ongoing	Hospice III, LLC Girdner's Professional Home Hospice,	Home Health Agency
Ananth Mohan	5/15/2018	Ongoing	Inc. Professional Home Hospice of	Hospice
Ananth Mohan	5/15/2018	Ongoing	Muskogee, Inc.	Hospice
Ananth Mohan	5/15/2018		Ross Hospice of Enid, LLC Indian Territory Home Health and	Hospice
Ananth Mohan	5/15/2018	Ongoing	Hospice I, LLC Indian Territory Home Health and	Hospice
Ananth Mohan	5/15/2018	Ongoing	Hospice II, LLC Indian Territory Home Health and	Hospice
Ananth Mohan	5/15/2018	Ongoing	Hospice III, LLC Healthcare Innovations Private Services,	Hospice
	5/15/2018	Ongoing	Inc.	Home Care Agency
Ananth Mohan	5/15/2018	Ongoing	Healthcare Innovations Private Services, Inc.	Home Care Agency
Ananth Mohan	5/15/2018	Ongoing	BMR Home Health, LLC	Home Health Agency
Ananth Mohan	5/15/2018	Ongoing	Brady Health Care Services, Inc	Home Health Agency
Ananth Mohan	5/15/2018	Ongoing	Dominion Care Management Group, LLC	Home Health Agency
Ananth Mohan	5/15/2018	Ongoing	Hometown Home Health Services, Inc.	Home Health Agency
Ananth Mohan	5/15/2018	Ongoing	JHS Operations, LLC	Home Health Agency
Ananth Mohan	5/15/2018	Ongoing	JHS Operations, LLC	Home Health Agency
Ananth Mohan	5/15/2018	Ongoing	JHS Operations, LLC	Home Health Agency
Ananth Mohan	5/15/2018	Ongoing	JHS Operations, LLC	Home Health Agency
Ananth Mohan	5/15/2018	Ongoing	Jordan Home Health Care, LLC	Home Health Agency
Ananth Mohan	5/15/2018	Ongoing	Omnicare Associates, Inc.	Home Health Agency
Ananth Mohan	5/15/2018	Ongoing	Providence HomeCare Services, LLC	Home Health Agency
Ananth Mohan	5/15/2018	Ongoing	Texas Home Healthcare Partners, L.P.	Home Health Agency
Ananth Mohan	5/15/2018	Ongoing	Viva Home Health Services, LLC	Home Health Agency
Ananth Mohan	5/15/2018	Ongoing	Wise County Home Health, Inc.	Home Health Agency
Ananth Mohan	5/15/2018	Ongoing	CIMA Hospice of Central Texas, L.P.	Hospice
Ananth Mohan	5/15/2018	Ongoing	CIMA Hospice of Corpus Christi, LLC	Hospice
Ananth Mohan	5/15/2018	Ongoing	CIMA Hospice of El Paso, LP	Hospice
Ananth Mohan	5/15/2018	Ongoing	CIMA Hospice of San Antonio, LP	Hospice

Ananth Mohan	5/15/2018	Ongoing	CIMA Hospice of Texarkana, LLC	Hospice	
Ananth Mohan	5/15/2018		CIMA Hospice of the Valley, LP	Hospice	
Ananth Mohan	5/15/2018		Dallas Hospice, Inc.	Hospice	
Ananth Mohan	5/15/2018		Grapevine Mission Hospice LLC	Hospice	
Ananth Mohan			Rose of Texas Hospice of Houston, LLC	Hospice	
Ananth Mohan	5/15/2018		Chartwell Community Services, Inc.	Personal Assistance S	Services
Ananth Mohan	5/15/2018		Chartwell Community Services, Inc.	Personal Assistance S	
Ananth Mohan			Chartwell Community Services, Inc.	Personal Assistance S	
Ananth Mohan	5/15/2018		Chartwell Community Services, Inc.	Personal Assistance S	
Ananth Mohan	5/15/2018		Chartwell Community Services, Inc.	Personal Assistance S	
Ananth Mohan			Chartwell Community Services, Inc.	Personal Assistance S	
Ananth Mohan	5/15/2018		Chartwell Community Services, Inc.	Personal Assistance S	
Ananth Mohan	5/15/2018		JHC Operations, LLC	Personal Assistance S	
Tina Blasi	5/15/2018		Jordan Home Health Care, LLC	Home Health	, c. 1, c. 5
Tina Blasi	5/15/2018		Jordan Home Health Care, LLC	Agency Home Health	
	11/5/2015	Ongoing	New England Home Care, Inc	Agency Home Health	
Tina Blasi	11/1/2016	Ongoing	America at Home Healthcare and Nursing Services, LTD	Agency	
Tina Blasi	11/1/2016	Ongoing	First Care Healthcare, Inc.	Home Health Agency	
Tina Blasi	11/1/2016	Ongoing	Home Health of Illinois, LLC	Agency	
Tina Blasi	11/1/2016	Ongoing	Hospice of Illinois, LLC	Hospice	
Tina Blasi	11/1/2016	Ongoing	Great Lakes Caring Hospice C IL, LLC	Hospice	
Tina Blasi	11/1/2016	Ongoing	SeniorCare Services, LLC	Home Services Agency	
Tina Blasi	11/1/2016	Ongoing	Shemanske, Inc.	Home Services Agency	
Tina Blasi	7/7/2018	Ongoing	GLC Home Health NIN, LLC	Home Health Agency	
Tina Blasi	11/1/2016	Ongoing	A.C. & Associates, Inc.	Home Health Agency	
Tina Blasi	11/1/2016	Ongoing	Community Home Health Network of Indiana, LLC	Home Health Agency	
Tina Blasi	11/1/2016	Ongoing	Day By Day Hospice, Inc.	Hospice	
Tina Blasi	11/1/2016	Ongoing	Great Lakes Caring Hospice C IN LLC	Hospice	
Tina Blasi	11/1/2016	Ongoing	Irish Home Care, Inc.	Personal Service Agency	
Tina Blasi	11/1/2016	Ongoing	Heart of America Hospice Kansas, LLC	Hospice	
Tina Blasi	5/15/2018	Ongoing	Bradbury Home Health, Inc.	Home Health Agency	
Tina Blasi	5/15/2018	Ongoing	Central Louisiana Health Services Inc.	Home неакп Agency	
Tina Blasi	5/15/2018		Excel Home Health Services, Inc.	Home Health Agency	
Tina Blasi	5/15/2018	Ongoing	Health Care Visions III, Inc.	Home Health Agency	
Tina Blasi		Ongoing	Louisiana Home Healthcare Partners,	Home Health Agency	
Tina Blasi	5/15/2018		Louisiana Home Healthcare Partners,	Home Health	
Tina Blasi	5/15/2018		LCUISIANA Home Healthcare Partners,	Agency Home Health	
Tina Blasi	5/15/2018		LLC Louisiana Home Healthcare Partners,	Agency Home Health	
Tina Blasi	5/15/2018		LLC Medistar Home Health of Baton Rouge,	Agency Home Health	
Tina Blasi	5/15/2018	Ongoing	LLC	Agency Home Health	
	5/15/2018	Ongoing	Medistar Home Health of Marksville, LLC		
Tina Blasi	5/15/2018	Ongoing	Medistar Home Health of Monroe, LLC	Agency Home Health	
Tina Blasi	5/15/2018	Ongoing	PrimeCare Network, LLC	Agency	

Tina Blasi	5/15/2018	Ongoing	PrimeCare Network of Monroe, LLC	Home Health Agency
Tina Blasi	5/15/2018		SimCor, L.L.C.	Home Health Agency
Tina Blasi	5/15/2018		Thompson Health Services, Inc.	ноте неакт Agency
Tina Blasi	5/15/2018		First Choice Hospice, Inc	Hospice
Tina Blasi	5/15/2018	Ongoing	Louisiana Home Healthcare Partners, LLC	Home and Community Based Services
Tina Blasi	11/1/2016	Ongoing	America at Home Healthcare and Nursing Services, LTD	Home Health Agency
Tina Blasi	11/5/2015	Ongoing	Medical Resources Home Health Corp	Home Health Agency
Tina Blasi	11/1/2016	Ongoing	Seacoast Angels Hospice, LLC	Hospice
Tina Blasi	7/7/2018	Ongoing	GLC Home Health SWMI, LLC	Home Health Agency
Tina Blasi	11/1/2016		Great Lakes Caring Home Health NW MI, LLC	ноте неакт Agency
Tina Blasi	11/1/2016		Great Lakes Home Health Services, Inc.	Home Health Agency
Tina Blasi	11/1/2016		Nurturing Home Care, Inc.	ноте неакт Agency
Tina Blasi	11/1/2016	Ongoing	Great Lakes Caring Hospice NW MI, LLC	Hospice
Tina Blasi	11/1/2016		Great Lakes Caring Hospice E MI, LLC	Hospice
Tina Blasi	11/1/2016	Ongoing	OP Hospice LLC	Hospice
Tina Blasi	11/1/2016	Ongoing	Great Lakes Home Health Services, Inc.	Hospice
Tina Blasi	11/1/2016	Ongoing	Great Lakes Senior Care LLC	Personal Care Services
Tina Blasi	11/1/2016	Ongoing	Seacoast Angels, Inc.	Home Health Agency
Tina Blasi	5/15/2018	Ongoing	Pyramid Home Health, Inc.	Home Health Agency
Tina Blasi	5/15/2018	Ongoing	Pyramid Home Healthcare, Inc.	Home Health Agency
Tina Blasi	5/15/2018		Pyramid Home Health Services-Jefferson City, Inc.	Home Health Agency
Tina Blasi	5/15/2018		Tri-County Home Health, Inc.	Home Health Agency
Tina Blasi	11/1/2016		Grace Hospice, LLC	Hospice
Tina Blasi	5/15/2018	Ongoing	Tri-County Hospice Services, Inc.	Hospice
Tina Blasi	5/15/2018	Ongoing	Pyramid Homemaker Services, Inc.	Personal Care Services
Tina Blasi	5/15/2018	Ongoing	Tri-County Group XV, Inc.	Personal Care Services
Tina Blasi	11/5/2015	Ongoing	Accredited Health Services, Inc.	Health Care Service Firm
Tina Blasi	11/1/2016	Ongoing	Great Lakes Home Health Ohio 1, LLC	Home Health Agency
Tina Blasi	11/1/2016	Ongoing	Great Lakes Home Health Ohio 2, LLC	Home Health Agency
Tina Blasi	11/1/2016	Ongoing	OP Hospice - Ohio LLC	Hospice
Tina Blasi	5/15/2018	Ongoing	Healthcare Innovations In-Home Services of Oklahoma City, LLC	Home Health Agency
Tina Blasi	5/15/2018	Ongoing	Healthcare Innovations In-Home Services of Purcell, LLC	Home Health Agency
Tina Blasi	5/15/2018	Ongoing	Homecare Clinicians, LLC	Home Health Agency
Tina Blasi	5/15/2018		Homecare Clinicians, LLC	Home Health Agency
Tina Blasi	5/15/2018	Ongoing	Ross Home Health of Chickasha, LLC	Home Health Agency
Tina Blasi	5/15/2018	Ongoing	Ross Home Health of Enid, LLC	Home Health Agency
Tina Blasi	5/15/2018	Ongoing	Indian Territory Home Health and Hospice I, LLC	Home Health Agency
Tina Blasi	5/15/2018	Ongoing	Indian Territory Home Health and Hospice II, LLC	Home Health Agency
Tina Blasi	5/15/2018		Indian Territory Home Health and Hospice III, LLC	Home Health Agency
		-		

_				
Tina Blasi	5/15/2018	Ongoing	Girdner's Professional Home Hospice, Inc.	Hospice
Tina Blasi	5/15/2018	Ongoing	Professional Home Hospice of Muskogee, Inc.	Hospice
Tina Blasi	5/15/2018	Ongoing	Ross Hospice of Enid, LLC	Hospice
Tina Blasi	5/15/2018	Ongoing	Indian Territory Home Health and Hospice I, LLC	Hospice
Tina Blasi	5/15/2018	Ongoing	Indian Territory Home Health and Hospice II, LLC	Hospice
Tina Blasi	5/15/2018	Ongoing	Indian Territory Home Health and Hospice III, LLC	Hospice
Tina Blasi	5/15/2018	Ongoing	Healthcare Innovations Private Services, Inc.	Home Care Agency
Tina Blasi	5/15/2018		Healthcare Innovations Private Services, Inc.	Home Care Agency
Tina Blasi	5/15/2018	Ongoing	BMR Home Health, LLC	Home Health Agency
Tina Blasi	5/15/2018		Brady Health Care Services, Inc	Home Health Agency
Tina Blasi	5/15/2018		Dominion Care Management Group, LLC	Home Health Agency
Tina Blasi	5/15/2018		Hometown Home Health Services, Inc.	Home Health Agency
Tina Blasi			JHS Operations, LLC	Home Health Agency
Tina Blasi	5/15/2018			Home Health
Tina Blasi	5/15/2018	Ongoing	JHS Operations, LLC	Agency Home Health
	5/15/2018	Ongoing	JHS Operations, LLC	Agency Home Health
Tina Blasi	5/15/2018	Ongoing	JHS Operations, LLC	Agency Home Health
Tina Blasi	5/15/2018	Ongoing	Jordan Home Health Care, LLC	Agency
Tina Blasi	5/15/2018	Ongoing	Omnicare Associates, Inc.	Home Health Agency
Tina Blasi	5/15/2018	Ongoing	Providence HomeCare Services, LLC	Home Health Agency
Tina Blasi	5/15/2018		Texas Home Healthcare Partners, L.P.	ноте неакт Agency
Tina Blasi	5/15/2018		Viva Home Health Services, LLC	Home Health Agency
Tina Blasi	5/15/2018		Wise County Home Health, Inc.	ноте неакт Agency
Tina Blasi	5/15/2018		CIMA Hospice of Central Texas, L.P.	Hospice
Tina Blasi	5/15/2018		CIMA Hospice of Corpus Christi, LLC	Hospice
Tina Blasi	5/15/2018		CIMA Hospice of El Paso, LP	Hospice
Tina Blasi	5/15/2018	Ongoing	CIMA Hospice of San Antonio, LP	Hospice
Tina Blasi	5/15/2018	Ongoing	CIMA Hospice of Texarkana, LLC	Hospice
Tina Blasi	5/15/2018	Ongoing	CIMA Hospice of the Valley, LP	Hospice
Tina Blasi	5/15/2018	Ongoing	Dallas Hospice, Inc.	Hospice
Tina Blasi	5/15/2018	Ongoing	Grapevine Mission Hospice LLC	Hospice
Tina Blasi	5/15/2018	Ongoing	Rose of Texas Hospice of Houston, LLC	Hospice
Tina Blasi	5/15/2018	Ongoing	Chartwell Community Services, Inc.	Personal Assistance Services
Tina Blasi				Personal Assistance
Tina Blasi	5/15/2018	Ungoing	Chartwell Community Services, Inc.	Services Personal Assistance
·	5/15/2018	Ongoing	Chartwell Community Services, Inc.	Services
Tina Blasi	5/15/2018	Ongoing	Chartwell Community Services, Inc.	Personal Assistance Services
Tina Blasi	5/15/2018		Chartwell Community Services, Inc.	Personal Assistance Services
Tina Blasi	5/15/2018		Chartwell Community Services, Inc.	Personal Assistance Services
Tina Blasi	5/15/2018	- 11501115	Tell community services, me	Personal Assistance
	5/15/2018	Ongoing	Chartwell Community Services, Inc.	Services

Tina Blasi					Personal Assistance
		5/15/2018 Ong	going	JHC Operations, LLC	Services
Jeremy Kogler	Nov-21	On	going	ClearSky Rehabilitation Hospital of	Impatient Rehab
				Harker Heights	Facility
Jeremy Kogler	Mar-21	On	going	ClearSky Rehabilitation Hospital of	Impatient Rehab
				Mansfield	Facility
Jeremy Kogler	Aug-23	On	going	ClearSky Rehabilitation Hospital of	Impatient Rehab
				Waxahachie	Facility
Jeremy Kogler	Jun-23	On	going	ClearSky Rehabilitation Hospital of	Impatient Rehab
		_		Baytown	Facility
Jeremy Kogler	Jul-20	On	going	ClearSky Rehabilitation Hospital of	Impatient Rehab
		_		Flower Mound	Facility
Jeremy Kogler	Apr-19	On	going	ClearSky Rehabilitation Hospital of	Impatient Rehab
	E 1 00	_		Weatherford	Facility
Jeremy Kogler	Feb-22	On	going	ClearSky Rehabilitation Hospital of	Impatient Rehab
	Nov. 04	0-		Lecanto	Facility
Jeremy Kogler	Nov-21	On	going	ClearSky Rehabilitation Hospital of	Impatient Rehab
	0 04	0		Kenosha	Facility
Jeremy Kogler	Sep-21	On	going	ClearSky Rehabilitation Hospital of Elwood	Impatient Rehab
Jeremy Kogler	Jul-20	On	going	ClearSky Rehabilitation Hospital of	Facility Impatient Rehab
Jeremy Rogier	Jui-20	On	gonig	Avondale	Facility
Jeremy Kogler	Mar-20	On	going	ClearSky Rehabilitation Hospital of Rio	Impatient Rehab
Jeremy Rogiei	Wai-20	On	gonig	Rancho	Facility
Jeremy Kogler	Apr-19	On	going	ClearSky Rehabilitation Hospital of	Impatient Rehab
			-	Rosepine	Facility
Jeremy Kogler	Apr-19	On	going	ClearSky Rehabilitation Hospital of	Impatient Rehab
				Leesville	Facility

	2006	Present	CENTRAL ARIZONA	2006
Henry Mannix	2000	Fieschi	ENDOSCOPY, LLC	2000
	Physicians		2158 North Gilbert Road, Bldg 1,	Physicians
	Endoscopy		Suite 103	Endoscopy
	Ownership			Ownership
	35.00%		Mesa, Arizona 85203	35.00%
	2018	Present	DIGESTIVE HEALTH	2018
Henry Mannix			SPECIALIST ENDOSCOPY CTR	
	Physicians		8579 East Princess Drive	Physicians
	Endoscopy			Endoscopy
	Ownership			Ownership
	51.00%		Scottsdale, Arizona 85255	51.00%
Henry Mannix	2010	6/28/2019	AZ WEST ENDOSCOPY	2010
nellly Maillix			CENTER, LLC	
	17.50%		1850 N 95th Ave, Suite 190	17.50%
	2004	Present	Phoenix, Arizona 85037 SOUTH BROWARD	2004
Henry Mannix	2004	1 Tesent	ENDOSCOPY, LLC *	2004
	Physicians		11011 Sheridan Street, Suite 106	Physicians
	Endoscopy		, in the second second	Endoscopy
	Ownership			Ownership
	10.20%		Cooper City, Florida 33026	10.20%
Henry Mannix	5/1/2010	9/30/2014	ENDO-SURGICAL CENTER	5/1/2010
Tiemy ivianing			OF FLORIDA, LLC *	
			100 N. Dean Road, Suite 102	
	20.00%		Orlando, Florida 32825	20.00%
Henry Mannix	2010	Present	AUGUSTA ENDOSCOPY	2010
	DI · ·		CENTER, LLC *	DI
	Physicians		393 North Belair Road	Physicians
	Endoscopy Ownership			Endoscopy Ownership
	40.00%		Evans, Georgia 30809	40.00%
	2016	Present	DEKALB	2016
	2010	Fiesent	GASTROENTEROLOGY	2010
Henry Mannix			ASSOCIATES III, LLC	
			D/B/A DEKALB ENDOSCOPY	
			CENTER. LLC	
	Physicians		2675 North Decatur Road, Suite	Physicians
	Endoscopy		506	Endoscopy
	Ownership 25.00%		Decatur, Georgia 30033	Ownership 25.00%
	23.0070		Decutur, Georgia 30033	23.0070

	2012	ъ .		2012
	2012	Present	PRAIRIELAND OUTPATIENT DIAGNOSTIC CENTER,	2012
Henry Mannix			LLC/DBA DIGESTIVE	
			DISEASE ENDOSCOPY	
	Physicians		CENTER * 1302 Franklin Avenue, Suite 1000	Physicians
	Endoscopy		1302 Hankini Avenue, Buile 1000	Endoscopy
	Ownership			Ownership
	42.00%		Normal, Illinois 61761	42.00%
	2012	Present	ELGIN	2012
Henry Mannix			GASTROENTEROLOGY ENDOSCOPY CENTER, LLC *	
	Physicians		745 Fletcher Drive, 2nd Floor	Physicians
	Endoscopy		7 10 1 10 to 10 1 1 1 1 1 1 1 1 1 1 1 1 1 1 1 1 1 1	Endoscopy
	Ownership			Ownership
	30.00%		Elgin, Illinois 60123	30.00%
Henry Mannix	2012	Present	DHA ENDOSCOPY, LLC	2012
Tiemy Mannix			91 Montvale Avenue, Suite 103	
			91 Wontvale Avenue, Suite 103	
	Physicians			Physicians
	Endoscopy Ownership			Endoscopy Ownership
	17.24%		Stoneham, Massachusetts 02180	17.24%
YY	2020	D t	EMERGON ENDOGGORY AND	2020
Henry Mannix	Physicians	Present	EMERSON ENDOSCOPY AND DIGESTIVE HEALTH	Physicians
	Endoscopy		CENTER, LLC	Endoscopy
	Ownership		310 Baker Avenue	Ownership
	25.00% 2012	Present	Concord. Massachusetts 01742 ENDOSCOPY CENTER AT	25.00% 2012
Henry Mannix	2012	riesent	ROBINWOOD, LLC *	2012
	Physicians		11110 Medical Campus Road,	Physicians
	Endoscopy Ownership		Suite 248	Endoscopy
	20.00%		Hagerstown, Maryland 21742	Ownership 20.00%
	2018	Present	BETHESDA ENDOSCOPY	2018
Henry Mannix	2018	Fiesch	CENTER *	2016
	Physicians		10215 Fernwood Road	Physicians
	Endoscopy			Endoscopy
	Ownership 30.00%		Bethesda, Maryland 20817	Ownership 30.00%
		7/1/2020		
Henry Mannix	2018	7/1/2020	DELMARVA ENDOSCOPY CENTER, LLC *	2018
	20%		11103 Cathage Road	20%
		_	Berlin, Maryland 21811	
Henry Mannix	2004	Present	KALAMAZOO ENDO CENTER, LLC	2004
,	Physicians		3300 Cooley Court,	Physicians
	Endoscopy		,	Endoscopy
	Ownership		Portage, Michigan 49024	Ownership
	50.00%		5 , 5	50.00%
Henry Mannix	2001	Present	MICHIGAN ENDOSCOPY CENTER, LLC	2001
	Physicians		30055 Northwestern Hwy, Suite L-	Physicians
	Endoscopy		60	Endoscopy
	Ownership			Ownership
	26.75%		Farmington Hills, Michigan 48334	26.75%
	2013	Present	MICHIGAN ENDOSCOPY	2013
Henry Mannix			CENTER AT PROVIDENCE	
	Physicians		PARK,LLC 47601 Grand River Avenue, Suite	Physicians
	Endoscopy		D-110	Endoscopy
	Ownership			Ownership
	13.38%		Novi, Michigan 48374	13.38%
Henry Mannix	2016	Present	SURGICAL CENTERS OF	2016
Tiem y IviaiiiiX	Dhyeisians		MICHIGAN, LLC 4600 Investment Drive, Suite 270	Dhygioiana
	Physicians Endoscopy		4000 investment Drive, Suite 270	Physicians Endoscopy
	Ownership			Ownership

	49.00%		Troy, Michigan 48098	49.00%
	2010	8/30/2019	GREATER GASTON	2010
Henry Mannix		0.00.00	ENDOSCOPY CENTER, LLC	
	56.00%		920 Cox Road, Building C, Suite	56.00%
			201-205 Gastonia, North Carolina 28054	
	2012	Present	AMBULATORY CENTER FOR	2012
Henry Mannix			ENDOSCOPY, LLC	
	Physicians		7600 River Road, 4th Floor	Physicians
	Endoscopy Ownership			Endoscopy Ownership
	55.98%		North Bergen, New Jersey 07047	55.98%
	2020	Present	AMBULATORY CENTER FOR	2020
Henry Mannix			ENDOSCOPY, LLC	
Henry Mannix	Physicians Endoscopy		DBA HUDSON BERGEN ENDO-SURGICAL CENTER	Physicians Endoscopy
Tiemy Wainix	Ownership		ENDO-SURGICAL CENTER	Ownership
	55.98%		9226 Kennedy Boulevard, Unit A,	55.98%
			North Bergen, New Jersey 07047	
	2016	Present	ATLANTIC GASTRO	2016
Henry Mannix			SURGICENTER, LLC	74
	Physicians Endoscopy		3205 Fire Road	Physicians Endoscopy
	Ownership			Ownership
	25.00%		Egg Harbor Township, New Jersey 08234	25.00%
Henry Mannix	2006	Present	BURLINGTON COUNTY	2006
Henry Mannix	Physicians		ENDOSCOPY CENTER, LLC 140 Mount Holly By-Pass, Unit 5	Physicians
	Endoscopy		140 Mount Hony By-Pass, Unit 3	Endoscopy
	Ownership			Ownership
	10.26%		Lumberton, New Jersey 08048	10.26%
	2017	Present	CENTRAL JERSEY AMBULATORY SURGICAL	2017
Henry Mannix			CENTER,	
	Physicians		LLC 511 Courtyard Drive, Bldg 500	Physicians
	Endoscopy		Hillsborough, New Jesrsey 08844	Endoscopy
	Ownership			Ownership
Henry Mannix	60.00% 2015	Present	MORRIS AVENUE	60.00% 2015
	m · ·		ENDOSCOPY CENTER, LLC	Di · ·
Henry Mannix	Physicians Endoscopy		DBA GARDEN STATE ENDOSCOPY AND SURGERY	Physicians Endoscopy
	Ownership		CENTER	Ownership
	27.00%		200 Sheffield Street, Suite 101	27.00%
			Mountainside, New Jersey 07092	
Henry Mannix	2015	Present	NORTHERN NEW JERSEY CENTER FOR ADVANCED	2015
			ENDOSCOPY, LLC	
	Physicians Endoscopy		270 Sylvan Avenue, Suite 100	Physicians Endoscopy
	Ownership			Ownership
	41.00%		Englewood Cliffs, New Jersey 07632	41.00%
Henry Mannix	2022	Present	PRINCETON ENDOSCOPY	2022
	Physicians		CENTER, LLC 731 Alexander Road, Ste 104	Physicians
	Endoscopy		751 Michandel Road, Ste 104	Endoscopy
	Ownership		Princeton New James 00540	Ownership
YY	9.50%	2017	Princeton, New Jersey 08540	9.50%
Henry Mannix	2017	2017	MULBERRY AMBULATORY SURGICAL CENTER, LLC	2017
	8.51%		393 Mulberry Street	8.51%
			Newark, New Jersey 07102	
Henry Mannix	2006	Present	THE ENDOSCOPY CENTER	2006
			AT BAINBRIDGE, LLC	

	FM			n
	Physicians Endoscopy		8185 East Washington Street, Suite	Physicians Endoscopy
	Ownership		106	Ownership
	17.00%		Chagrin Falls, Ohio 44023	17.00%
Henry Mannix	2013	Present	THE ENDOSCOPY CENTER	2013
	w		AT BAINBRIDGE, LLC	
Henry Mannix	Physicians Endoscopy		DBA UNIVERSITY SUBURBAN ENDOSCOPY	Physicians Endoscopy
	Ownership		CENTER	Ownership
	o wheremp		1611 South Green Road, Suite 120	O whersing
	17.00%		South Euclid, Ohio 44121	17.00%
Henry Mannix	2015	Present	ENDOSCOPY CENTER OF	2015
	Physicians		WEST CENTRAL OHIO, LLC	Physicians
	Endoscopy		2793 Shawnee Road Lima, Ohio 45806	Endoscopy
	Ownership 51.00%		Lima, Onio 45806	Ownership 51.00%
Henry Mannix	2018	Present	UH NORTH RIDGEVILLE	2018
	Physicians		ENDOSCOPY CENTER, LLC 32800 Lorain Road, Suite 2400	Physicians
	Endoscopy		32800 Lorain Road, Suite 2400	Endoscopy
	Ownership			Ownership
	7.80%		North Ridgeville, Ohio 44039	7.80%
Henry Mannix	2001	Present	BERKS CENTER FOR	2001
•			DIGESTIVE HEALTH, LP	
	Physicians		1011 Reed Avenue, Suite 600	Physicians
	Endoscopy			Endoscopy
	Ownership 14.00%		Wyomissing, Pennsylvania 19610	Ownership 14.00%
	14.0070		Wyomiosmg, remisjivana 17010	14.0070
Henry Mannix	2018	Present	ENDOSCOPY ASSOCIATES OF VALLEY FORGE, LLC	2018
	Physicians		420 West Linfield-Trappe Road,	Physicians
	Endoscopy		Building B, Suite 101	Endoscopy
	Ownership			Ownership
	50.00%		Limerick, Pennsylvania 19468	50.00%
Henry Mannix	2016	Present	ENDOSCOPY CENTER AT ST.	2016
	Physicians		MARY'S, LP 1205 Langhorne Newtown Road,	Physicians
	Endoscopy		Suite 103	Endoscopy
	Ownership			Ownership
	28.25%		Langhorne, Pennsylvania 19047	28.25%
Henry Mannix	2012	Present	ENDOSCOPY CENTER OF	2012
			BUCKS COUNTY, LP	
			790 Newtown-Yardley Road, Suite 415	
	Physicians		413	Physicians
	Endoscopy			Endoscopy
	Ownership			Ownership
	51.00%		Newtown, Pennsylvania 18940	51.00%
Henry Mannix	2017	Present	GASTROINTESTINAL	2017
	Physicians		ENDOSCOPY CENTER, LLC	Physicians
	Endoscopy Ownership 20.00%		1600 Horizon Drive, Suite 107 Chalfont, Pennsylvania 18914	Endoscopy Ownership
	Ownership 20.00%		Chanont, Femisylvania 18914	20.00%
Henry Mannix	2015	Present	PGC ENDOSCOPY CENTER	2015
	Physicians		FOR EXCELLENCE, LLC 700 Cottman Avenue,	Dhysisians
	Endoscopy		700 Cottman Avenue,	Physicians Endoscopy
	Ownership			Ownership
	51.00%		Philadelphia, Pennsylvania 19111	51.00%
Henry Mannix	2007	Present	LAREDO DIGESTIVE	2007
			HEALTH CENTER, LLC *	
	Physicians		6999 McPherson Avenue, Suite	Physicians
	Endoscopy Ownership		219	Endoscopy Ownership
	41.58%		Laredo, Texas 78041	41.58%
Henry Mannix	2005	Present	LONE STAR ENDOSCOPY *	2005
			180 Bear Creek Parkway	
			100 Dear Creek Farkway	

	Physicians			Physicians
	Endoscopy			Endoscopy
	Ownership			Ownership
	5.10%		Keller, Texas 76248	5.10%
Henry Mannix	2005	Present	LONE STAR ENDOSCOPY	2005
	7		*SATELLITE LOCATION	
	Physicians Endoscopy		1103 Stewart Ave., Suite 301	Physicians Endoscopy
	Ownership			Ownership
	5.10%		Flower Mound, Texas	5.10%
Henry Mannix	2005	Present	LONE STAR ENDOSCOPY	2005
			*SATELLITE LOCATION *	
	Physicians		515 South Nolen Drive	Physicians
	Endoscopy Ownership			Endoscopy Ownership
	5.10%		Southlake, Texas 76092	5.10%
Henry Mannix	2020	Present	FREDERICKSBURG	2020
Helify Mailinx	Physicians	Fiesent	ENDOSCOPY CENTER, LLC	Physicians
	Endoscopy		1211 Central Park Boulevard	Endoscopy
	Ownership 10.20%		Fredericksburg, Virginia 24502	Ownership
Henry Mannix	2020	Present	DIGESTIVE DISEASE &	10.20% 2020
Tiem y Iviainilx	2020	1 ICSCIII	ENDOSCOPY CENTER, LLC	2020
	Physicians		3261 NW Mount Vintage Way,	Physicians
	Endoscopy		Suite 221	Endoscopy
	Ownership 24.50%		Silverdale, Washington 98383	Ownership 24.50%
Harris Manais	1998	Present	EASTSIDE ENDOSCOPY	1998
Henry Mannix	1998	Present	CENTER, LLC	1998
	Physicians		1135 116th Avenue, NE, Suite 570	Physicians
	Endoscopy			Endoscopy
	Ownership 25,23%		Bellevue, Washington 98004	Ownership 25.23%
		_		
Henry Mannix	1998	Present	EEC - ISSAQUAH	1998
	Physicians		Issaquah Medical Building - 1301	Physicians
	Endoscopy		4th Avenue NW, Suite 301	Endoscopy
	Ownership		V 1 W 1: 4 00027	Ownership
	25.23%		Issaquah, Washington 98027	25.23%
Henry Mannix	1998	Present	NORTHWEST ENDOSCOPY CENTER, LLC	1998
	Physicians		2930 Squalicum Parkway, Suite	Physicians
	Endoscopy		202	Endoscopy
	Ownership			Ownership
	30.00%		Bellingham, Washington 98225	30.00%
Hugh Mcbride	2006	Present	CENTRAL ARIZONA ENDOSCOPY, LLC	2006
	Physicians		2158 North Gilbert Road, Bldg 1,	Physicians
	Endoscopy		Suite 103	Endoscopy
	Ownership			Ownership
	35.00%		Mesa, Arizona 85203	35.00%
Hugh Mcbride	2018	Present	DIGESTIVE HEALTH	2018
			SPECIALIST ENDOSCOPY CTR	
	Physicians		8579 East Princess Drive	Physicians
	Endoscopy			Endoscopy
	Ownership 51.00%		Scottsdale, Arizona 85255	Ownership 51.00%
Hugh M. 1		6/09/0010		
Hugh Mcbride	2010	6/28/2019	AZ WEST ENDOSCOPY CENTER, LLC	2010
	17.50%		1850 N 95th Ave, Suite 190	17.50%
Hugh M. 1	2004	Down	Phoenix, Arizona 85037	2004
Hugh Mcbride	2004	Present	SOUTH BROWARD ENDOSCOPY, LLC *	2004
	Physicians		11011 Sheridan Street, Suite 106	Physicians
	Endoscopy			Endoscopy
	Ownership		Communication Florida 22026	Ownership
	10.20%		Cooper City, Florida 33026	10.20%

**	5/1/0010	0/00/0014	THE CALL CALL CHANGE	5/1/2010
Hugh Mcbride	5/1/2010	9/30/2014	ENDO-SURGICAL CENTER	5/1/2010
			OF FLORIDA, LLC * 100 N. Dean Road, Suite 102	
	20.00%		Orlando, Florida 32825	20.00%
Hugh Mcbride	2010	Present	AUGUSTA ENDOSCOPY	2010
			CENTER, LLC *	
	Physicians		393 North Belair Road	Physicians
	Endoscopy Ownership			Endoscopy Ownership
	40.00%		Evans, Georgia 30809	40.00%
Hugh Mcbride	2016	Present	DEKALB GASTROENTEROLOGY	2016
			ASSOCIATES III, LLC	
			D/B/A DEKALB ENDOSCOPY	
			CENTER. LLC	
	Physicians		2675 North Decatur Road, Suite	Physicians
	Endoscopy Ownership		506	Endoscopy Ownership
	25.00%		Decatur, Georgia 30033	25.00%
Hugh Mcbride	2012	Present	PRAIRIELAND OUTPATIENT	2012
			DIAGNOSTIC CENTER, LLC/DBA DIGESTIVE	
			DISEASE ENDOSCOPY	
			CENTER *	
	Physicians		1302 Franklin Avenue, Suite 1000	Physicians
	Endoscopy			Endoscopy
	Ownership 42.00%		Normal, Illinois 61761	Ownership 42.00%
		_		
Hugh Mcbride	2012	Present	ELGIN	2012
			GASTROENTEROLOGY ENDOSCOPY CENTER, LLC *	
	Physicians		745 Fletcher Drive, 2nd Floor	Physicians
	Endoscopy			Endoscopy
	Ownership			Ownership
	30.00%		Elgin, Illinois 60123	30.00%
Hugh Mcbride	2012	Present	Elgin, Illinois 60123 DHA ENDOSCOPY, LLC	30.00%
Hugh Mcbride		Present	DHA ENDOSCOPY, LLC	
Hugh Mcbride	2012	Present		2012
Hugh Mcbride	2012 Physicians	Present	DHA ENDOSCOPY, LLC	2012 Physicians
Hugh Mcbride	2012 Physicians Endoscopy	Present	DHA ENDOSCOPY, LLC	2012 Physicians Endoscopy
Hugh Mcbride	2012 Physicians	Present	DHA ENDOSCOPY, LLC	2012 Physicians
Hugh Mcbride	2012 Physicians Endoscopy Ownership	Present	DHA ENDOSCOPY, LLC 91 Montvale Avenue, Suite 103	2012 Physicians Endoscopy Ownership
Hugh Mebride Hugh Mebride	Physicians Endoscopy Ownership 17.24%	Present Present	DHA ENDOSCOPY, LLC 91 Montvale Avenue, Suite 103 Stoneham, Massachusetts 02180 EMERSON ENDOSCOPY AND	Physicians Endoscopy Ownership 17.24%
j	Physicians Endoscopy Ownership 17.24% 2020 Physicians		DHA ENDOSCOPY, LLC 91 Montvale Avenue, Suite 103 Stoneham, Massachusetts 02180 EMERSON ENDOSCOPY AND DIGESTIVE HEALTH	Physicians Endoscopy Ownership 17.24% 2020 Physicians
j	Physicians Endoscopy Ownership 17.24% 2020 Physicians Endoscopy		DHA ENDOSCOPY, LLC 91 Montvale Avenue, Suite 103 Stoneham, Massachusetts 02180 EMERSON ENDOSCOPY AND DIGESTIVE HEALTH CENTER, LLC	Physicians Endoscopy Ownership 17.24% 2020 Physicians Endoscopy
j	Physicians Endoscopy Ownership 17.24% 2020 Physicians		DHA ENDOSCOPY, LLC 91 Montvale Avenue, Suite 103 Stoneham, Massachusetts 02180 EMERSON ENDOSCOPY AND DIGESTIVE HEALTH	Physicians Endoscopy Ownership 17.24% 2020 Physicians
j	Physicians Endoscopy Ownership 17.24% 2020 Physicians Endoscopy Ownership		DHA ENDOSCOPY, LLC 91 Montvale Avenue, Suite 103 Stoneham, Massachusetts 02180 EMERSON ENDOSCOPY AND DIGESTIVE HEALTH CENTER, LLC 310 Baker Avenue Concord, Massachusetts 01742 ENDOSCOPY CENTER AT	Physicians Endoscopy Ownership 17.24% 2020 Physicians Endoscopy Ownership
Hugh Mcbride	Physicians Endoscopy Ownership 17.24% 2020 Physicians Endoscopy Ownership 25.00% 2012	Present	DHA ENDOSCOPY, LLC 91 Montvale Avenue, Suite 103 Stoneham, Massachusetts 02180 EMERSON ENDOSCOPY AND DIGESTIVE HEALTH CENTER, LLC 310 Baker Avenue Concord, Massachusetts 01742 ENDOSCOPY CENTER AT ROBINWOOD, LLC •	Physicians Endoscopy Ownership 17.24% 2020 Physicians Endoscopy Ownership 25.00% 2012
Hugh Mcbride	Physicians Endoscopy Ownership 17.24% 2020 Physicians Endoscopy Ownership 25.00% 2012 Physicians	Present	DHA ENDOSCOPY, LLC 91 Montvale Avenue, Suite 103 Stoneham, Massachusetts 02180 EMERSON ENDOSCOPY AND DIGESTIVE HEALTH CENTER, LLC 310 Baker Avenue Concord, Massachusetts 01742 ENDOSCOPY CENTER AT ROBINWOOD, LLC * 11110 Medical Campus Road,	Physicians Endoscopy Ownership 17.24% 2020 Physicians Endoscopy Ownership 25.00% 2012 Physicians
Hugh Mcbride	Physicians Endoscopy Ownership 17.24% 2020 Physicians Endoscopy Ownership 25.00% 2012 Physicians Endoscopy	Present	DHA ENDOSCOPY, LLC 91 Montvale Avenue, Suite 103 Stoneham, Massachusetts 02180 EMERSON ENDOSCOPY AND DIGESTIVE HEALTH CENTER, LLC 310 Baker Avenue Concord, Massachusetts 01742 ENDOSCOPY CENTER AT ROBINWOOD, LLC •	Physicians Endoscopy Ownership 17.24% 2020 Physicians Endoscopy Ownership 25.00% 2012 Physicians Endoscopy
Hugh Mcbride	Physicians Endoscopy Ownership 17.24% 2020 Physicians Endoscopy Ownership 25.00% 2012 Physicians	Present	DHA ENDOSCOPY, LLC 91 Montvale Avenue, Suite 103 Stoneham, Massachusetts 02180 EMERSON ENDOSCOPY AND DIGESTIVE HEALTH CENTER, LLC 310 Baker Avenue Concord, Massachusetts 01742 ENDOSCOPY CENTER AT ROBINWOOD, LLC * 11110 Medical Campus Road,	Physicians Endoscopy Ownership 17.24% 2020 Physicians Endoscopy Ownership 25.00% 2012 Physicians
Hugh Mcbride	Physicians Endoscopy Ownership 17.24% 2020 Physicians Endoscopy Ownership 25.00% 2012 Physicians Endoscopy Ownership 20.00%	Present Present	DHA ENDOSCOPY, LLC 91 Montvale Avenue, Suite 103 Stoneham, Massachusetts 02180 EMERSON ENDOSCOPY AND DIGESTIVE HEALTH CENTER, LLC 310 Baker Avenue Concord. Massachusetts 01742 ENDOSCOPY CENTER AT ROBINWOOD, LLC * 11110 Medical Campus Road, Suite 248 Hagerstown, Maryland 21742	Physicians Endoscopy Ownership 17.24% 2020 Physicians Endoscopy Ownership 25.00% 2012 Physicians Endoscopy Ownership 200%
Hugh Mcbride	Physicians Endoscopy Ownership 17.24% 2020 Physicians Endoscopy Ownership 25.00% 2012 Physicians Endoscopy Ownership	Present	DHA ENDOSCOPY, LLC 91 Montvale Avenue, Suite 103 Stoneham, Massachusetts 02180 EMERSON ENDOSCOPY AND DIGESTIVE HEALTH CENTER, LLC 310 Baker Avenue Concord, Massachusetts 01742 ENDOSCOPY CENTER AT ROBINWOOD, LLC * 11110 Medical Campus Road, Suite 248 Hagerstown, Maryland 21742 BETHESDA ENDOSCOPY	Physicians Endoscopy Ownership 17.24% 2020 Physicians Endoscopy Ownership 25.00% 2012 Physicians Endoscopy Ownership
Hugh Mcbride	Physicians Endoscopy Ownership 17.24% 2020 Physicians Endoscopy Ownership 25.00% 2012 Physicians Endoscopy Ownership 20.00%	Present Present	DHA ENDOSCOPY, LLC 91 Montvale Avenue, Suite 103 Stoneham, Massachusetts 02180 EMERSON ENDOSCOPY AND DIGESTIVE HEALTH CENTER, LLC 310 Baker Avenue Concord. Massachusetts 01742 ENDOSCOPY CENTER AT ROBINWOOD, LLC * 11110 Medical Campus Road, Suite 248 Hagerstown, Maryland 21742	Physicians Endoscopy Ownership 17.24% 2020 Physicians Endoscopy Ownership 25.00% 2012 Physicians Endoscopy Ownership 200%
Hugh Mcbride	Physicians Endoscopy Ownership 17.24% 2020 Physicians Endoscopy Ownership 25.00% 2012 Physicians Endoscopy Ownership 20.00% 2018	Present Present	DHA ENDOSCOPY, LLC 91 Montvale Avenue, Suite 103 Stoneham, Massachusetts 02180 EMERSON ENDOSCOPY AND DIGESTIVE HEALTH CENTER, LLC 310 Baker Avenue Concord. Massachusetts 01742 ENDOSCOPY CENTER AT ROBINWOOD, LLC 11110 Medical Campus Road, Suite 248 Hagerstown, Maryland 21742 BETHESDA ENDOSCOPY CENTER *	Physicians Endoscopy Ownership 17.24% 2020 Physicians Endoscopy Ownership 25.00% 2012 Physicians Endoscopy Ownership 20.00%
Hugh Mcbride	Physicians Endoscopy Ownership 17.24% 2020 Physicians Endoscopy Ownership 25.00% 2012 Physicians Endoscopy Ownership 20.00% 2018 Physicians Endoscopy Ownership 20.00%	Present Present	DHA ENDOSCOPY, LLC 91 Montvale Avenue, Suite 103 Stoneham, Massachusetts 02180 EMERSON ENDOSCOPY AND DIGESTIVE HEALTH CENTER, LLC 310 Baker Avenue Concord, Massachusetts 01742 ENDOSCOPY CENTER AT ROBINWOOD, LLC 11110 Medical Campus Road, Suite 248 Hagerstown, Maryland 21742 BETHESDA ENDOSCOPY CENTER 10215 Fernwood Road	Physicians Endoscopy Ownership 17.24% 2020 Physicians Endoscopy Ownership 25.00% 2012 Physicians Endoscopy Ownership 20.00% 2018 Physicians Endoscopy Ownership 20.00%
Hugh Mcbride	Physicians Endoscopy Ownership 17.24% 2020 Physicians Endoscopy Ownership 25.00% 2012 Physicians Endoscopy Ownership 20.00% 2018 Physicians Endoscopy	Present Present	DHA ENDOSCOPY, LLC 91 Montvale Avenue, Suite 103 Stoneham, Massachusetts 02180 EMERSON ENDOSCOPY AND DIGESTIVE HEALTH CENTER, LLC 310 Baker Avenue Concord. Massachusetts 01742 ENDOSCOPY CENTER AT ROBINWOOD, LLC 11110 Medical Campus Road, Suite 248 Hagerstown, Maryland 21742 BETHESDA ENDOSCOPY CENTER *	Physicians Endoscopy Ownership 17.24% 2020 Physicians Endoscopy Ownership 25.00% 2012 Physicians Endoscopy Ownership 20.00% 2018 Physicians Endoscopy
Hugh Mcbride	Physicians Endoscopy Ownership 17.24% 2020 Physicians Endoscopy Ownership 25.00% 2012 Physicians Endoscopy Ownership 20.00% 2018 Physicians Endoscopy Ownership 20.00%	Present Present	DHA ENDOSCOPY, LLC 91 Montvale Avenue, Suite 103 Stoneham, Massachusetts 02180 EMERSON ENDOSCOPY AND DIGESTIVE HEALTH CENTER, LLC 310 Baker Avenue Concord, Massachusetts 01742 ENDOSCOPY CENTER AT ROBINWOOD, LLC 11110 Medical Campus Road, Suite 248 Hagerstown, Maryland 21742 BETHESDA ENDOSCOPY CENTER 10215 Fernwood Road Bethesda, Maryland 20817 DELMARVA ENDOSCOPY	Physicians Endoscopy Ownership 17.24% 2020 Physicians Endoscopy Ownership 25.00% 2012 Physicians Endoscopy Ownership 20.00% 2018 Physicians Endoscopy Ownership 20.00%
Hugh Mcbride Hugh Mcbride	Physicians Endoscopy Ownership 17.24% 2020 Physicians Endoscopy Ownership 25.00% 2012 Physicians Endoscopy Ownership 20.00% 2018 Physicians Endoscopy Ownership 30.00% 2018	Present Present Present	DHA ENDOSCOPY, LLC 91 Montvale Avenue, Suite 103 Stoneham, Massachusetts 02180 EMERSON ENDOSCOPY AND DIGESTIVE HEALTH CENTER, LLC 310 Baker Avenue Concord, Massachusetts 01742 ENDOSCOPY CENTER AT ROBINWOOD, LLC 11110 Medical Campus Road, Suite 248 Hagerstown, Maryland 21742 BETHESDA ENDOSCOPY CENTER 10215 Fernwood Road Bethesda, Maryland 20817 DELMARVA ENDOSCOPY CENTER, LLC	Physicians Endoscopy Ownership 17.24% 2020 Physicians Endoscopy Ownership 25.00% 2012 Physicians Endoscopy Ownership 20.00% 2018 Physicians Endoscopy Ownership 30.00% 2018
Hugh Mcbride Hugh Mcbride	Physicians Endoscopy Ownership 17.24% 2020 Physicians Endoscopy Ownership 25.00% 2012 Physicians Endoscopy Ownership 20.00% 2018 Physicians Endoscopy Ownership 20.00%	Present Present Present	DHA ENDOSCOPY, LLC 91 Montvale Avenue, Suite 103 Stoneham, Massachusetts 02180 EMERSON ENDOSCOPY AND DIGESTIVE HEALTH CENTER, LLC 310 Baker Avenue Concord, Massachusetts 01742 ENDOSCOPY CENTER AT ROBINWOOD, LLC 11110 Medical Campus Road, Suite 248 Hagerstown, Maryland 21742 BETHESDA ENDOSCOPY CENTER 10215 Fernwood Road Bethesda, Maryland 20817 DELMARVA ENDOSCOPY CENTER, LLC 11103 Cathage Road	Physicians Endoscopy Ownership 17.24% 2020 Physicians Endoscopy Ownership 25.00% 2012 Physicians Endoscopy Ownership 20.00% 2018 Physicians Endoscopy Ownership 30.00%
Hugh Mcbride Hugh Mcbride Hugh Mcbride	Physicians Endoscopy Ownership 17.24% 2020 Physicians Endoscopy Ownership 25.00% 2012 Physicians Endoscopy Ownership 20.00% 2018 Physicians Endoscopy Ownership 30.00% 2018 2018 2018 2018	Present Present 7/1/2020	DHA ENDOSCOPY, LLC 91 Montvale Avenue, Suite 103 Stoneham, Massachusetts 02180 EMERSON ENDOSCOPY AND DIGESTIVE HEALTH CENTER, LLC 310 Baker Avenue Concord, Massachusetts 01742 ENDOSCOPY CENTER AT ROBINWOOD, LLC 11110 Medical Campus Road, Suite 248 Hagerstown, Maryland 21742 BETHESDA ENDOSCOPY CENTER 10215 Fernwood Road Bethesda, Maryland 20817 DELMARVA ENDOSCOPY CENTER, LLC 11103 Cathage Road Berlin, Maryland 21811	Physicians Endoscopy Ownership 17.24% 2020 Physicians Endoscopy Ownership 25.00% 2012 Physicians Endoscopy Ownership 20.00% 2018 Physicians Endoscopy Ownership 30.00% 2018 Physicians Endoscopy Ownership 30.00%
Hugh Mcbride Hugh Mcbride	Physicians Endoscopy Ownership 17.24% 2020 Physicians Endoscopy Ownership 25.00% 2012 Physicians Endoscopy Ownership 20.00% 2018 Physicians Endoscopy Ownership 30.00% 2018	Present Present Present	DHA ENDOSCOPY, LLC 91 Montvale Avenue, Suite 103 Stoneham, Massachusetts 02180 EMERSON ENDOSCOPY AND DIGESTIVE HEALTH CENTER, LLC 310 Baker Avenue Concord, Massachusetts 01742 ENDOSCOPY CENTER AT ROBINWOOD, LLC 11110 Medical Campus Road, Suite 248 Hagerstown, Maryland 21742 BETHESDA ENDOSCOPY CENTER 10215 Fernwood Road Bethesda, Maryland 20817 DELMARVA ENDOSCOPY CENTER, LLC 11103 Cathage Road	Physicians Endoscopy Ownership 17.24% 2020 Physicians Endoscopy Ownership 25.00% 2012 Physicians Endoscopy Ownership 20.00% 2018 Physicians Endoscopy Ownership 30.00% 2018
Hugh Mcbride Hugh Mcbride Hugh Mcbride	Physicians Endoscopy Ownership 17.24% 2020 Physicians Endoscopy Ownership 25.00% 2012 Physicians Endoscopy Ownership 20.00% 2018 Physicians Endoscopy Ownership 30.00% 2018 Physicians Endoscopy Ownership 30.00% 2018 Physicians Physicians Endoscopy Ownership 30.00% 2018 2004 Physicians	Present Present 7/1/2020	DHA ENDOSCOPY, LLC 91 Montvale Avenue, Suite 103 Stoneham, Massachusetts 02180 EMERSON ENDOSCOPY AND DIGESTIVE HEALTH CENTER, LLC 310 Baker Avenue Concord, Massachusetts 01742 ENDOSCOPY CENTER AT ROBINWOOD, LLC 11110 Medical Campus Road, Suite 248 Hagerstown, Maryland 21742 BETHESDA ENDOSCOPY CENTER 10215 Fernwood Road Bethesda, Maryland 20817 DELMARVA ENDOSCOPY CENTER, LLC 11103 Cathage Road Berlin, Maryland 21811 KALAMAZOO ENDO	Physicians Endoscopy Ownership 17.24% 2020 Physicians Endoscopy Ownership 25.00% 2012 Physicians Endoscopy Ownership 20.00% 2018 Physicians Endoscopy Ownership 30.00% 2018 Physicians Endoscopy Ownership 30.00% 2018 Physicians Physicians
Hugh Mcbride Hugh Mcbride Hugh Mcbride	Physicians Endoscopy Ownership 17.24% 2020 Physicians Endoscopy Ownership 25.00% 2012 Physicians Endoscopy Ownership 20.00% 2018 Physicians Endoscopy Ownership 20.00% 2018 Physicians Endoscopy Ownership 30.00% 2018 2018 2004	Present Present 7/1/2020	DHA ENDOSCOPY, LLC 91 Montvale Avenue, Suite 103 Stoneham, Massachusetts 02180 EMERSON ENDOSCOPY AND DIGESTIVE HEALTH CENTER, LLC 310 Baker Avenue Concord. Massachusetts 01742 ENDOSCOPY CENTER AT ROBINWOOD, LLC * 11110 Medical Campus Road, Suite 248 Hagerstown, Maryland 21742 BETHESDA ENDOSCOPY CENTER * 10215 Fernwood Road Bethesda, Maryland 20817 DELMARVA ENDOSCOPY CENTER, LLC * 11103 Cathage Road Berlin, Maryland 21811 KALAMAZOO ENDO CENTER, LLC *	Physicians Endoscopy Ownership 17.24% 2020 Physicians Endoscopy Ownership 25.00% 2012 Physicians Endoscopy Ownership 20.00% 2018 Physicians Endoscopy Ownership 30.00% 2018 Physicians Endoscopy Ownership 20.00% 2018 2018 2004

	50.00%		Portage, Michigan 49024	50.00%
Hugh Mcbride	2001	Present	MICHIGAN ENDOSCOPY	2001
	Physicians		CENTER, LLC 30055 Northwestern Hwy, Suite L-	Physicians
	Endoscopy		60	Endoscopy
	Ownership 26.75%		Farmington Hills, Michigan 48334	Ownership 26.75%
	20.7370		ramington rinis, wichigan 40334	20.7370
Hugh Mcbride	2013	Present	MICHIGAN ENDOSCOPY CENTER AT PROVIDENCE	2013
			PARK,LLC	
	Physicians		47601 Grand River Avenue, Suite	Physicians
	Endoscopy Ownership		D-110	Endoscopy Ownership
	13.38%		Novi, Michigan 48374	13.38%
Hugh Mcbride	2016	Present	SURGICAL CENTERS OF	2016
	Physicians		MICHIGAN, LLC 4600 Investment Drive, Suite 270	Physicians
	Endoscopy			Endoscopy
	Ownership 49.00%		Troy, Michigan 48098	Ownership 49.00%
Hugh Mcbride	2010	8/30/2019	GREATER GASTON	2010
riugii Wiebride		0/30/2017	ENDOSCOPY CENTER, LLC	2010
	56.00%		920 Cox Road, Building C, Suite 201-205	56.00%
			Gastonia, North Carolina 28054	
Hugh Mcbride	2012	Present	AMBULATORY CENTER FOR	2012
	Physicians		ENDOSCOPY, LLC 7600 River Road, 4th Floor	Physicians
	Endoscopy		7000 River Road, 4th Floor	Endoscopy
	Ownership		V 4 D V 4 07047	Ownership
	55.98%		North Bergen, New Jersey 07047	55.98%
Hugh Mcbride	2020	Present	AMBULATORY CENTER FOR	2020
Hugh Mcbride	Physicians		ENDOSCOPY, LLC DBA HUDSON BERGEN	Physicians
	Endoscopy		ENDO-SURGICAL CENTER	Endoscopy
	Ownership 55.98%		9226 Kennedy Boulevard, Unit A,	Ownership 55.98%
			North Bergen, New Jersey 07047	
Hugh Mcbride	2016	Present	ATLANTIC GASTRO	2016
Č			SURGICENTER, LLC	
	Physicians Endoscopy		3205 Fire Road	Physicians Endoscopy
	Ownership			Ownership
	25.00%		Egg Harbor Township, New Jersey 08234	25.00%
Hugh Mcbride	2006	Present	BURLINGTON COUNTY	2006
	Physicians		ENDOSCOPY CENTER, LLC 140 Mount Holly By-Pass, Unit 5	Physicians
	Endoscopy			Endoscopy
	Ownership 10.26%		Lumberton, New Jersey 08048	Ownership 10.26%
Hugh Mcbride	2017	Present	CENTRAL JERSEY	2017
- Iugii inconde	2017	Tresent	AMBULATORY SURGICAL	2017
			CENTER, LLC	
	Physicians		511 Courtyard Drive, Bldg 500	Physicians
	Endoscopy Ownership		Hillsborough, New Jesrsey 08844	Endoscopy Ownership
	60.00%			60.00%
Hugh Mcbride	2015	Present	MORRIS AVENUE ENDOSCOPY CENTER, LLC	2015
Hugh Mcbride	Physicians		DBA GARDEN STATE	Physicians
	Endoscopy		ENDOSCOPY AND SURGERY	Endoscopy
	Ownership 27.00%		CENTER 200 Sheffield Street, Suite 101	Ownership 27.00%
			Mountainside, New Jersey 07092	
			and an arranged to the second	

		_		-01-
Hugh Mcbride	2015	Present	NORTHERN NEW JERSEY	2015
			CENTER FOR ADVANCED ENDOSCOPY, LLC	
	Physicians		270 Sylvan Avenue, Suite 100	Physicians
	Endoscopy			Endoscopy
	Ownership			Ownership
	41.00%		Englewood Cliffs, New Jersey	41.00%
Hugh Mcbride	2022	Present	07632 PRINCETON ENDOSCOPY	2022
Hugh Mcoride	2022	Fiesein	CENTER, LLC	2022
	Physicians		731 Alexander Road, Ste 104	Physicians
	Endoscopy			Endoscopy
	Ownership			Ownership
	9.50%		Princeton, New Jersey 08540	9.50%
Hugh Mcbride	2017	2017	MULBERRY AMBULATORY	2017
			SURGICAL CENTER, LLC	
	8.51%		393 Mulberry Street	8.51%
			Newark, New Jersey 07102	
Hugh Mcbride	2006	Present	THE ENDOSCOPY CENTER	2006
Tugii Wiconde	2000	1 TOSCIII	AT BAINBRIDGE, LLC	2000
	Physicians		8185 East Washington Street, Suite	Physicians
	Endoscopy		106	Endoscopy
	Ownership		Chamin Falls, Ohio 44002	Ownership
	17.00%		Chagrin Falls, Ohio 44023	17.00%
Hugh Mcbride	2013	Present	THE ENDOSCOPY CENTER	2013
The hotel of	Dhyoiring		AT BAINBRIDGE, LLC	Dhyoirian
Hugh Mcbride	Physicians Endoscopy		DBA UNIVERSITY SUBURBAN ENDOSCOPY	Physicians Endoscopy
	Ownership		CENTER	Ownership
	O wheremp		1611 South Green Road, Suite 120	o whersinp
	17.00%		South Euclid, Ohio 44121	17.00%
Hugh Mcbride	2015	Present	ENDOSCOPY CENTER OF	2015
-	Physicians		WEST CENTRAL OHIO, LLC	Physicians
	Endoscopy		2793 Shawnee Road	Endoscopy
	Ownership 51.00%		Lima, Ohio 45806	Ownership
Hugh Mcbride	2018	Present	UH NORTH RIDGEVILLE	51.00% 2018
			ENDOSCOPY CENTER, LLC	
	Physicians		32800 Lorain Road, Suite 2400	Physicians
	Endoscopy			Endoscopy
	Ownership 7.80%		North Ridgeville, Ohio 44039	Ownership 7.80%
Hugh Mcbride	2001	Present	BERKS CENTER FOR	2001
	Physicians		DIGESTIVE HEALTH, LP 1011 Reed Avenue, Suite 600	Physicians
	Endoscopy		1011 Reed Avenue, Suite 600	Endoscopy
	Ownership			Ownership
	14.00%		Wyomissing, Pennsylvania 19610	14.00%
Hugh Malasi I	2019	Duo	ENDOSCODY ASSOCIATES	2019
Hugh Mcbride	2018	Present	ENDOSCOPY ASSOCIATES OF VALLEY FORGE, LLC	2018
	Physicians		420 West Linfield-Trappe Road,	Physicians
	Endoscopy		Building B, Suite 101	Endoscopy
	Ownership			Ownership
	50.00%		Limerick, Pennsylvania 19468	50.00%
Hugh Mcbride	2016	Present	ENDOSCOPY CENTER AT ST.	2016
	N		MARY'S, LP	71
	Physicians		1205 Langhorne Newtown Road,	Physicians
	Endoscopy Ownership		Suite 103	Endoscopy Ownership
	28.25%		Langhorne, Pennsylvania 19047	28.25%
Hugh Mcbride	2012	Present	ENDOSCOPY CENTER OF	2012
riugii wicoride	2012	1 Tesent	BUCKS COUNTY, LP	2012
			790 Newtown-Yardley Road, Suite	
			415	
	Physicians			Physicians
	Endoscopy Ownership			Endoscopy Ownership
	51.00%		Newtown, Pennsylvania 18940	51.00%
	02.3070		13.111, 2 1.111.5/11 411.4 100 10	22.5070

Hugh Mcbride	2017	Present	GASTROINTESTINAL	2017
	Physicians		ENDOSCOPY CENTER, LLC	Physicians
	Endoscopy		1600 Horizon Drive, Suite 107	Endoscopy
	Ownership 20.00%		Chalfont, Pennsylvania 18914	Ownership
Hugh Mcbride	2015	Present	DCC ENDOCCODY CENTED	20.00%
Hugh Mcbride	2013	Present	PGC ENDOSCOPY CENTER FOR EXCELLENCE, LLC	2013
	Physicians		700 Cottman Avenue,	Physicians
	Endoscopy		700 Cottman Avenue,	Endoscopy
	Ownership			Ownership
	51.00%		Philadelphia, Pennsylvania 19111	51.00%
Hugh Mcbride	2007	Present	LAREDO DIGESTIVE	2007
			HEALTH CENTER, LLC *	
	Physicians		6999 McPherson Avenue, Suite	Physicians
	Endoscopy		219	Endoscopy
	Ownership			Ownership
	41.58%		Laredo, Texas 78041	41.58%
Hugh Mcbride	2005	Present	LONE STAR ENDOSCOPY *	2005
			180 Bear Creek Parkway	
	Dhysisians			Physicians
	Physicians Endoscopy			Endoscopy
	Ownership			Ownership
	5.10%		Keller, Texas 76248	5.10%
	3.1070		Rener, Texas 70240	3.10%
Hugh Mcbride	2005	Present	LONE STAR ENDOSCOPY	2005
			*SATELLITE LOCATION	
	Physicians		1103 Stewart Ave., Suite 301	Physicians
	Endoscopy			Endoscopy
	Ownership			Ownership
	5.10%		Flower Mound, Texas	5.10%
Hugh Mcbride	2005	Present	LONE STAR ENDOSCOPY	2005
			*SATELLITE LOCATION *	
	Physicians		515 South Nolen Drive	Physicians
	Endoscopy			Endoscopy
	Ownership			Ownership
	5.10%		Southlake, Texas 76092	5.10%
Hugh Mahrida	2020	Present	FREDERICKSBURG	2020
Hugh Mcbride	Physicians	Present	ENDOSCOPY CENTER, LLC	Physicians
	Endoscopy		1211 Central Park Boulevard	Endoscopy
	Ownership 10.20%		Fredericksburg, Virginia 24502	Ownership
	Ownership 10.20%		Fredericksburg, Virginia 24302	10.20%
Hugh Mcbride	2020	Present	DIGESTIVE DISEASE &	2020
			ENDOSCOPY CENTER, LLC	
	Physicians		3261 NW Mount Vintage Way,	Physicians
	Endoscopy		Suite 221	Endoscopy
	Ownership			Ownership
	24.50%		Silverdale, Washington 98383	24.50%
Hugh Mcbride	1998	Present	EASTSIDE ENDOSCOPY	1998
Hugh Mcbride	1990	Fiesent	CENTER, LLC	1996
	Physicians		1135 116th Avenue, NE, Suite 570	Physicians
	Endoscopy		Trout Troude, The, Build 310	Endoscopy
	Ownership			Ownership
	25.23%		Bellevue, Washington 98004	25.23%
**	1000		TEG YGGLOVLY	1000
Hugh Mcbride	1998	Present	EEC - ISSAQUAH	1998
	Physicians		Issaquah Medical Building - 1301	Physicians
	Endoscopy		4th Avenue NW, Suite 301	Endoscopy
	Ownership		Till Avenue IVVV, Suite 301	Ownership
	25.23%		Issaquah, Washington 98027	25.23%
			1 1	
Hugh Mcbride	1998	Present	NORTHWEST ENDOSCOPY	1998
			CENTER, LLC	
	Physicians		2930 Squalicum Parkway, Suite	Physicians
	Endoscopy		202	Endoscopy
	Ownership		Pollingham Washington 09225	Ownership
	30.00%		Bellingham, Washington 98225	30.00%
Church Moore	2006	Present	CENTRAL ARIZONA	2006
			ENDOSCOPY, LLC	

	Physicians		2158 North Gilbert Road, Bldg 1,	Physicians
	Endoscopy Ownership		Suite 103	Endoscopy Ownership
	35.00%		Mesa, Arizona 85203	35.00%
Church Moore	2018	Present	DIGESTIVE HEALTH	2018
			SPECIALIST ENDOSCOPY	
	Physicians		CTR 8579 East Princess Drive	Physicians
	Endoscopy		OS 75 EMBLET TIME COSS ESTATE	Endoscopy
	Ownership			Ownership
	51.00%		Scottsdale, Arizona 85255	51.00%
Church Moore	2010	6/28/2019	AZ WEST ENDOSCOPY	2010
	17.50%		CENTER, LLC 1850 N 95th Ave, Suite 190	17.50%
			Phoenix, Arizona 85037	
Church Moore	2004	Present	SOUTH BROWARD ENDOSCOPY, LLC *	2004
	Physicians		11011 Sheridan Street, Suite 106	Physicians
	Endoscopy			Endoscopy
	Ownership			Ownership
	10.20%		Cooper City, Florida 33026	10.20%
Church Moore	5/1/2010	9/30/2014	ENDO-SURGICAL CENTER OF FLORIDA, LLC *	5/1/2010
			100 N. Dean Road, Suite 102	
	20.00%		Orlando, Florida 32825	20.00%
Church Moore	2010	Present	AUGUSTA ENDOSCOPY	2010
Citation 1170010		Tresent	CENTER, LLC *	2010
	Physicians		393 North Belair Road	Physicians
	Endoscopy Ownership			Endoscopy Ownership
	40.00%		Evans, Georgia 30809	40.00%
Church Moore	2016	Present	DEKALB	2016
Charen Woore	2010	Tresent	GASTROENTEROLOGY	2010
			ASSOCIATES III, LLC	
			D/B/A DEKALB ENDOSCOPY	
	Physicians		CENTER, LLC 2675 North Decatur Road, Suite	Physicians
	Endoscopy		506	Endoscopy
	Ownership			Ownership
	25.00%		Decatur, Georgia 30033	25.00%
Church Moore	2012	Present	PRAIRIELAND OUTPATIENT DIAGNOSTIC CENTER.	2012
			LLC/DBA DIGESTIVE	
			DISEASE ENDOSCOPY	
			CENTER *	
	Physicians		1302 Franklin Avenue, Suite 1000	Physicians
	Endoscopy Ownership			Endoscopy Ownership
	42.00%		Normal, Illinois 61761	42.00%
Church Moore	2012	Present	ELGIN	2012
			GASTROENTEROLOGY	
	Physicians		ENDOSCOPY CENTER, LLC * 745 Fletcher Drive, 2nd Floor	Physicians
	Endoscopy		743 FICURE DIIVE, 2III FIOOI	Endoscopy
	Ownership			Ownership
	30.00%		Elgin, Illinois 60123	30.00%
Church Moore	2012	Present	DHA ENDOSCOPY, LLC	2012
			91 Montvale Avenue, Suite 103	
	Physicians			Physicians
	Endoscopy			Endoscopy
	Ownership			Ownership
	17.24%		Stoneham, Massachusetts 02180	17.24%
Church Moore	2020	Present	EMERSON ENDOSCOPY AND	2020
	Physicians		DIGESTIVE HEALTH	Physicians
	Endoscopy Ownership		CENTER, LLC 310 Baker Avenue	Endoscopy Ownership
	25.00%		Concord, Massachusetts 01742	25.00%

CI 1 M	2012	n .	Thin occopy or years	2012
Church Moore	2012	Present	ENDOSCOPY CENTER AT ROBINWOOD, LLC *	2012
	Physicians		11110 Medical Campus Road,	Physicians
	Endoscopy		Suite 248	Endoscopy
	Ownership 20.00%		Hagerstown, Maryland 21742	Ownership 20.00%
Church Moore	2018	Present	BETHESDA ENDOSCOPY	2018
Church Moore	2018	Fiesent	CENTER *	2016
	Physicians		10215 Fernwood Road	Physicians
	Endoscopy Ownership			Endoscopy Ownership
	30.00%		Bethesda, Maryland 20817	30.00%
Church Moore	2018	7/1/2020	DELMARVA ENDOSCOPY	2018
			CENTER, LLC *	
	20%		11103 Cathage Road Berlin, Maryland 21811	20%
Church Moore	2004	Present	KALAMAZOO ENDO	2004
			CENTER, LLC	
	Physicians Endoscopy		3300 Cooley Court,	Physicians Endoscopy
	Ownership			Ownership
	50.00%		Portage, Michigan 49024	50.00%
Church Moore	2001	Present	MICHIGAN ENDOSCOPY	2001
	Physicians		CENTER, LLC 30055 Northwestern Hwy, Suite L-	Physicians
	Endoscopy		60	Endoscopy
	Ownership 26.75%		Farmington Hills, Michigan 48334	Ownership 26.75%
	26.73%		Farmington Filis, Michigan 48554	20.73%
Church Moore	2013	Present	MICHIGAN ENDOSCOPY	2013
			CENTER AT PROVIDENCE PARK,LLC	
	Physicians		47601 Grand River Avenue, Suite	Physicians
	Endoscopy		D-110	Endoscopy
	Ownership 13.38%		Novi, Michigan 48374	Ownership 13.38%
Church Moore	2016	Present	SURGICAL CENTERS OF	2016
			MICHIGAN, LLC	
	Physicians Endoscopy		4600 Investment Drive, Suite 270	Physicians Endoscopy
	Ownership			Ownership
	49.00%		Troy, Michigan 48098	49.00%
Church Moore	2010	8/30/2019	GREATER GASTON	2010
	56.00%		ENDOSCOPY CENTER, LLC 920 Cox Road, Building C, Suite	56.00%
	30.0070		201-205	30.0070
			Gastonia, North Carolina 28054	
Church Moore	2012	Present	AMBULATORY CENTER FOR	2012
	Physicians		ENDOSCOPY, LLC 7600 River Road, 4th Floor	Physicians
	Endoscopy		7000 Kirel Roud, full 1001	Endoscopy
	Ownership 55.98%		North Bergen, New Jersey 07047	Ownership 55.98%
	33.96%		North Bergen, New Jersey 07047	33.96%
Church Moore	2020	Present	AMBULATORY CENTER FOR	2020
	Physicians		ENDOSCOPY, LLC DBA HUDSON BERGEN	Physicians
	Endoscopy		ENDO-SURGICAL CENTER	Endoscopy
	Ownership 55.98%		9226 Kennedy Boulevard, Unit A,	Ownership 55.98%
	33.9670			33.9670
			North Bergen, New Jersey 07047	
Church Moore	2016	Present	ATLANTIC GASTRO	2016
	Physicians		SURGICENTER, LLC 3205 Fire Road	Physicians
	Endoscopy		220 The Road	Endoscopy
	Ownership		For Hocker Translation No.	Ownership
	25.00%		Egg Harbor Township, New Jersey 08234	25.00%
Church Moore	2006	Present	BURLINGTON COUNTY	2006
			ENDOSCOPY CENTER, LLC	

	Physicians		140 Mount Holly By-Pass, Unit 5	Physicians Endoscopy
	Endoscopy Ownership			Ownership
	10.26%		Lumberton, New Jersey 08048	10.26%
Church Moore	2017	Present	CENTRAL JERSEY	2017
Church Moore	2017	Present	AMBULATORY SURGICAL	2017
			CENTER,	
			LLC	
	Physicians		511 Courtyard Drive, Bldg 500	Physicians
	Endoscopy Ownership		Hillsborough, New Jesrsey 08844	Endoscopy Ownership
	60.00%			60.00%
Church Moore	2015	Present	MORRIS AVENUE	2015
			ENDOSCOPY CENTER, LLC	
Church Moore	Physicians		DBA GARDEN STATE ENDOSCOPY AND SURGERY	Physicians
	Endoscopy Ownership		CENTER	Endoscopy Ownership
	27.00%		200 Sheffield Street, Suite 101	27.00%
			Mountainside, New Jersey 07092	
Church Moore	2015	Present	NORTHERN NEW JERSEY	2015
			CENTER FOR ADVANCED ENDOSCOPY, LLC	
	Physicians		270 Sylvan Avenue, Suite 100	Physicians
	Endoscopy		,	Endoscopy
	Ownership			Ownership
	41.00%		Englewood Cliffs, New Jersey 07632	41.00%
Church Moore	2022	Present	PRINCETON ENDOSCOPY	2022
			CENTER, LLC	
	Physicians		731 Alexander Road, Ste 104	Physicians
	Endoscopy Ownership			Endoscopy Ownership
	9.50%		Princeton, New Jersey 08540	9.50%
Cl. 1.M		2017	-	
Church Moore	2017	2017	MULBERRY AMBULATORY SURGICAL CENTER, LLC	2017
	8.51%		393 Mulberry Street	8.51%
			Newark, New Jersey 07102	
			-	
Church Moore	2006	Present	THE ENDOSCOPY CENTER	2006
	Physicians		AT BAINBRIDGE, LLC 8185 East Washington Street, Suite	Physicians
	Endoscopy		106	Endoscopy
	Ownership			Ownership
	17.00%		Chagrin Falls, Ohio 44023	17.00%
Church Moore	2013	Present	THE ENDOSCOPY CENTER	2013
			AT BAINBRIDGE, LLC	
	Physicians Endoscopy		DBA UNIVERSITY SUBURBAN ENDOSCOPY	Physicians Endoscopy
	Ownership		CENTER	Ownership
			1611 South Green Road, Suite 120	
			a 1 D 111 at 1111	1= 00
	17.00%		South Euclid, Ohio 44121	17.00%
Church Moore	2015	Present	ENDOSCOPY CENTER OF	2015
	Physicians		WEST CENTRAL OHIO, LLC 2793 Shawnee Road	Physicians
	Endoscopy Ownership 51.00%		Lima, Ohio 45806	Endoscopy Ownership
	3			51.00%
Church Moore	2018	Present	UH NORTH RIDGEVILLE	2018
	Physicians		ENDOSCOPY CENTER, LLC 32800 Lorain Road, Suite 2400	Physicians
	Endoscopy		52000 Lorani Road, Suite 2400	Endoscopy
	Ownership			Ownership
	7.80%		North Ridgeville, Ohio 44039	7.80%
Church Moore	2001	Present	BERKS CENTER FOR	2001
			DIGESTIVE HEALTH, LP	
	Physicians		1011 Reed Avenue, Suite 600	Physicians
	Endoscopy Ownership			Endoscopy Ownership
	14.00%		Wyomissing, Pennsylvania 19610	14.00%

Church Moore	2018	Present	ENDOSCOPY ASSOCIATES	2018
	Physicians		OF VALLEY FORGE, LLC 420 West Linfield-Trappe Road,	Physicians
	Endoscopy		Building B, Suite 101	Endoscopy
	Ownership		Building B, Build 101	Ownership
	50.00%		Limerick, Pennsylvania 19468	50.00%
Church Moore	2016	Present	ENDOSCOPY CENTER AT ST.	2016
Charen Wester	2010	Tresent	MARY'S, LP	2010
	Physicians		1205 Langhorne Newtown Road,	Physicians
	Endoscopy		Suite 103	Endoscopy
	Ownership 28.25%		Langhorne, Pennsylvania 19047	Ownership 28.25%
	28.23%			28.23%
Church Moore	2012	Present	ENDOSCOPY CENTER OF	2012
			BUCKS COUNTY, LP 790 Newtown-Yardley Road, Suite	
			415	
	Physicians			Physicians
	Endoscopy			Endoscopy
	Ownership		N	Ownership
	51.00%		Newtown, Pennsylvania 18940	51.00%
Church Moore	2017	Present	GASTROINTESTINAL	2017
	Physicians		ENDOSCOPY CENTER, LLC	Physicians
	Endoscopy Ownership 20.00%		1600 Horizon Drive, Suite 107 Chalfont, Pennsylvania 18914	Endoscopy Ownership
	Ownership 20.00%		Chanoni, Pennsylvania 18914	20.00%
Church Moore	2015	Present	PGC ENDOSCOPY CENTER	2015
			FOR EXCELLENCE, LLC	
	Physicians		700 Cottman Avenue,	Physicians
	Endoscopy Ownership			Endoscopy Ownership
	51.00%		Philadelphia, Pennsylvania 19111	51.00%
Cl. 1 M	2007	D i		2007
Church Moore	2007	Present	LAREDO DIGESTIVE HEALTH CENTER, LLC *	2007
	Physicians		6999 McPherson Avenue, Suite	Physicians
	Endoscopy		219	Endoscopy
	Ownership			Ownership
	41.58%		Laredo, Texas 78041	41.58%
Church Moore	2005	Present	LONE STAR ENDOSCOPY *	2005
			180 Bear Creek Parkway	
	Physicians			Physicians
	Endoscopy			Endoscopy
	Ownership		W H T 76240	Ownership
	5.10%		Keller, Texas 76248	5.10%
Church Moore	2005	Present	LONE STAR ENDOSCOPY	2005
	Physicians		*SATELLITE LOCATION 1103 Stewart Ave., Suite 301	Physicians
	Endoscopy		1105 Stewart Ave., Suite 501	Endoscopy
	Ownership			Ownership
	5.10%		Flower Mound, Texas	5.10%
Church Moore	2005	Present	LONE STAR ENDOSCOPY	2005
			*SATELLITE LOCATION *	
	Physicians		515 South Nolen Drive	Physicians
	Endoscopy			Endoscopy
	Ownership 5.10%		Southlake, Texas 76092	Ownership 5.10%
			Southlake, Texas 76092	
Church Moore	2020	Present	FREDERICKSBURG	2020
	Physicians		ENDOSCOPY CENTER, LLC	Physicians Endoscopy
	Endoscopy Ownership 10.20%		1211 Central Park Boulevard Fredericksburg, Virginia 24502	Endoscopy Ownership
	5		Tuerienous, viigilia 24302	10.20%
Church Moore	2020	Present	DIGESTIVE DISEASE &	2020
	DI		ENDOSCOPY CENTER, LLC	DI
	Physicians Endoscopy		3261 NW Mount Vintage Way, Suite 221	Physicians Endoscopy
	Ownership		Suite 221	Ownership
	24.50%		Silverdale, Washington 98383	24.50%
Church Moore	1998	Present	EASTSIDE ENDOSCOPY	1998
Charen Wioole	1,70	TIOSCIII	CENTER, LLC	1,700
			, , , , , , , , , , , , , , , , , , , ,	

	Physicians Endoscopy Ownership 25.23%		1135 116th Avenue, NE, Suite 570 Bellevue, Washington 98004	Physicians Endoscopy Ownership 25.23%
Church Moore	1998 Physicians Endoscopy Ownership 25.23%	Present	EEC - ISSAQUAH Issaquah Medical Building - 1301 4th Avenue NW, Suite 301 Issaquah, Washington 98027	Physicians Endoscopy Ownership 25.23%
Church Moore	1998 Physicians Endoscopy Ownership 30.00%	Present	NORTHWEST ENDOSCOPY CENTER, LLC 2930 Squalicum Parkway, Suite 202 Bellingham, Washington 98225	Physicians Endoscopy Ownership 30.00%

Allen Health Care Corp/Elara Care

Workforce Summary

1. Question: What is the current availability of professional/paraprofessional workers to staff your program? Who are the competing employers? How do you propose to successfully compete? Include training, recruitment, and transportation strategies. How do you coordinate with the Department of Labor or any other local workforce initiatives?

Answer: The current availability of our professional/paraprofessional workers to staff our program is 24 hours per day/7 days per week. The competing employers are all the other LHCSAs in the catchment area. We compete with these agencies by offering competitive wages, union benefits, a social media platform to communicate with our caregivers and advanced technological training. We also offer a home health aide training program in all of our service areas (in-person and hybrid), as well as transportation assistance to urgent or difficult to serve patients. Our recruiting team utilizes an app to make applying for positions easier on our HHAs, allowing them to start working more quickly. Last, we coordinate with Department of Labor and participate in the Workforce Investment Organization. We also participate in joint ESL training with Hostos Community College.

2. Question: What impact will the initiation/expansion of your program have on the workforce or other health care providers in the community? How will you minimize any adverse impact?

Answer: We do not believe this question is applicable to us. We are not applying for a new program or expansion of a current program, rather the application was submitted due to a change of ownership.

3. Question: What measures will you adopt to promote retention of specific categories of your workforce?

Answer: To promote retention of our caregivers we provide rewards, opportunities for growth and promotion within the organization and regular salary increases as a caregiver's tenure increases.

Please let me know if I can provide any additional information.

Kind regards,

Katie Monastiere, SVP of Compliance

Workforce Improvement The Veranda Assisted Living

What is the current availability of professional/paraprofessional workers to staff your program? Who are the competing employers? How do you propose to successfully compete? Include training, recruitment, and transportation strategies. How do you coordinate with the Department of Labor or any other local workforce initiatives?

This application involves the change of ownership of an existing, operational LHCSA that provides Nursing; Home Health Aide; Personal Care; Physical Therapy; Occupational Therapy; Respiratory Therapy; Speech-Language Pathology; Medical Social Work; Nutritional; and Medical Supplies, Equipment and Appliances services. These services will continue to be provided to eligible residents of The Veranda Assisted Living, the affiliated Adult Home/ALP, and to eligible residents in Kings, New York, Queens and Richmond Counties. The Agency is currently fully staffed and as described in the LHCSA application actively serving patients. SIAL Acquisition LLC (SIAL), the proposed new operator of the LHCSA, has been managing the day-to-day facility operations since July 14, 2023. Under the approved management agreement, the Manager has been actively involved in the management and supervision of all staff employed by the current Operator. Additionally, subject to the current Operator's approval, the Manager on behalf of the current Operator may hire, reassign, promote and discipline employees. It is expected that, upon approval as the new Operator of the LHCSA, SIAL will retain the professional/paraprofessional staff currently employed by the LHCSA. Additionally, as described in greater detail in their Schedule 1s, the applicant's members have experience in the operation and management of health care facilities and agencies in New York State and Florida.

Competing Employers and Plan to Successfully Compete: Besides The Veranda Assisted Living, the affiliated Adult Home/ALP, there are 50 licensed Adult Care Facilities (ACFs) in Kings, New York, Queens and Richmond Counties. There are four (4) ACFs located in close proximity to the applicant, which can be considered competing employers that include Private Pay and Medicaid ACFs, as follows: Lakeside Manor Home for Adults, Inc.; Mariners Residence; New Broadview Home for Adults; and Sunrise of Staten Island. Additionally, the applicant's market/competitive analysis has identified the following range of senior service providers (competing employers) in the service area: 2,722 LHCSAs; 120 CHHAs; 124 RHCFs; and 52 Hospitals. SIAL Acquisition LLC will compete by offering market-rate wages and benefits, pathways toward career advancement, staff appreciation, and a strong education and resident care focus to retain and, when needed, recruit staff.

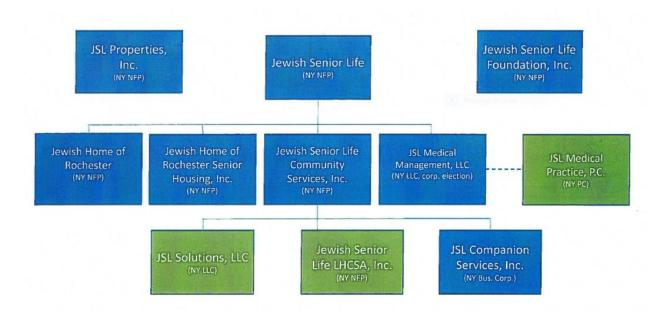
Recruitment: As an organization, the applicant understands that every effort has to be made to ensure that all open positions are always visible, whether on the agency's website or on major job boards. Candidates will be able to apply via phone, text message, direct application, email and in person, ensuring that there are no barriers to applying for a position.

Training: Upon completion of the on-boarding process, the agency will provide all existing and new professional/paraprofessional staff with an orientation. The orientation will be conducted by a Licensed Registered Nurse, who has experience in general Homecare/Assisted Living fields. Staff will also receive on-site training on the specific functions of their employment from individuals who have the experience and the relevant skill sets needed to help them thrive. In addition to orientation and on-site training, professional/paraprofessional staff will receive in-service throughout the year, covering topics such as patient rights, emergency preparedness, infection control, fall prevention, etc. The agency will also monitor trends and update in-service training based on the needs of the patient.

Transportation: The LHCSA will be located within the affiliated ALP, which is near various forms of public transportation including the Staten Island Railway, bus routes and a ferry. This will provide the staff with the ability to commute easily.

Workforce Initiatives: Utilizing available resources is an important part of ensuring that the LHCSA continues to employ qualified candidates to provide high-quality care to patients in accordance with their service plans. The agency intends to keep up to date with DOL hiring events and have ongoing communication with community partners. If the LHCSA requires new staff, it intends to work with the following organizations: AHRC New York City; Help USA; and Project Renewal to identify and vet candidates who are looking for employment.

Organizational Chart



Workforce Summary

- I. Competing Employers:
 - a) There are 67 LHCSAs in Monroe County per the NYS Health Profiles, the top 5 competing LHCSA employers for Jewish Senior Life are:
 - HCR Home Care
 - Rochester Regional Home Care
 - Home Instead Senior care
 - All Metro Health Care
 - Maxim of New York, LLC
 - b) Jewish Home Care Licensed Agency will successfully compete with other employers through a multifaceted approach including the following:
 - Promote reputation for quality care in Aging Services and a quality workforce:
 - (1) Designation of Jewish Senior Life as Great Place to Work
 - (2) CARF Accreditation for Aging Services
 - (3) CMS Five Star for Jewish Home of Rochester
 - c) Offer competitive salary and benefits package.
 - d) Provide opportunities for career advancement, such as trainings, certifications and career ladder promotions.
 - Jewish Home operates a DOH approved Nurse Aide Training Program on-site.
 - (1) Minimum of four class sessions per year, days and evening shift.
 - (2) Average of 100+ applications received for each recruitment period.
 - Partner with Finger Lakes Community College (FLCC) Workforce & Career Solutions to facilitate on-site Home Health Aide Training for external and internal candidates.
 - (1) Received 97 applicants for class held in May 2020.
 - (2) Received 72 applicants for class held in Sept 2020.
 - (3) Received 114 applicants for class held in May of 2022.
 - Current recruitment posting for HHA & LPN positions at Wolk Manor:
 - (1) Full-time opening received 51 applicants from 4/26 through 5/1.
 - (2) Part-time or per diem opening received 21 applicants from 4/5 through 4/10.
 - (3) LPN Evening shift and Night shift received 4 applicants from 4/25 through 5/1.
 - e) Highlight the positive and supportive work environment, the culture of the organization as evidenced by:
 - JSLxp365 employee reward and recognition system.
 - JSL's commitment to diversity, equity and inclusion.
 - JSL's Life Skills for Success Program that includes workforce support by two full-time positions: Life & Employment Success Coach and Nursing Retention Specialist plus additional employee resources.
- II. Department of Labor or any other local workforce initiatives:

We will appoint a team member from our Human Resources or Staff Development team to serve as the LHCSA Business Partner, responsible for coordinating and serving as the point-person for workforce initiatives sponsored by DOL or other local agencies.

III. Impact on the workforce of other health care providers in the community:

The primary impact will be increased competition which could result in shift in patient volume and revenue for other healthcare providers. Our focus and specialty will be on geriatric post-acute, palliative home care services, minimizing the impact on other patient/client populations that utilize home care services. There would potentially be opportunity to collaborate with other LHCSA's who provide certain types of specialized care that we don't have the expertise to offer.

IV. Recruitment and Retention Initiatives:

- a) Quarterly evaluation of referral and sign-on bonus program.
- b) Quarterly assessment of market wage adjustments/shift differential adjustments.
- c) Process Improvement Project completed for hiring process, increased efficiency, reducing days from application-to-hire.
- d) Enhance Employee Wellness Program by offering WellFrame application and expanding focus on mental health and stress reduction lunch and learns.
- e) Added full-time Nursing Retention Specialist Position.
- f) Added full-time Life and Employment Success Coach.
- g) Revamped General and Nursing Orientation.
- h) Extended outreach to underrepresented applicants.
- i) Recruitment advertising includes:
 - Job listings contracts with Indeed and Zip Recruiter.
 - Participation in career fairs and college job boards.
 - Social Media ads on Facebook/Instagram ads.
 - Ongoing Google ads.
 - Periodic newspaper and TV ads.
 - Periodic mailings to purchased lists of health care workers.
 - News releases recognizing current employees and status of the organization as Great Place to Work certified for the third time.
- j) On-site CPR Certification.
- k) Comprehensive education and training curriculum that includes in-person leaning facilitated by members of the Staff Development Team and on-line learning through Relias, our Learning Management System.
- I) Learning Center on campus with Sim Suzie 2000 Simulation Manikan and Embodied Labs Virtual Reality system for clinical and sensitivity training.
- m) Tuition reimbursement program.
- n) The Clare & Jerry Rotenberg Nursing Scholarship.
- o) The Tiby Schreiber Nursing Scholarship.

Workforce Improvement Community Health and Home Care, Inc.

What is the current availability of professional/paraprofessional workers to staff your program? Who are the competing employers? How do you propose to successfully compete? Include training, recruitment, and transportation strategies. How do you coordinate with the Department of Labor or any other local workforce initiatives?

Community Health and Home Care, Inc (CHHC) is an existing LHCSA whereas Cayuga Health System Inc., (CHS) a New York not-for-profit corporation, is to become the sole member of Community Health and Home Care subject to an Affiliation Agreement executed between the parties dated December 2, 2022. Operations as a result of this affiliation will not change and the operating entity will remain to be Community Health and Home Care, Inc. For informational purposes, CHHC currently has 28 ongoing cases with 12 FTE's. As reviewed with the New York State Department of Health on the companion application, 231234, the idea with this transaction, is that as a result of the affiliation with Cayuga Health System, (CHS) it will increase overall referrals, which will increase utilization, etc. By having the affiliation with Cayuga, CHHC will be able to leverage their existing relations. In the past, CHHC has not maximized its potential capacity in terms of utilization. When utilization increases, CHHC is confident that they will be able to meet the demand including the ability to provide sufficient staffing. As part of the affiliation with CHS, CHHC will be able to collaborate with CHS on job fairs and hiring practices.

Training. CHHC provides ongoing training programs for their staff including inhouse in-service programs, refresher training as part of their quality assurance program as well as specialized training to include Alzheimer's, dementia, TBI, and mental health services.

What impact will the initiation/expansion of your program have on the workforce or other health care providers in the community? How will you minimize any adverse impact? As this is not for the initiation and/or expansion of an existing agency, we do not believe that this question is applicable. However, as noted above, the proposed affiliation of CHHC and CHS we believe will create opportunity for the parties, maximize resources and community relationships.

What measures will you adopt to promote retention of specific categories of your workforce? The idea with this transaction is that because of the affiliation with Cayuga Health System, (CHS) it will increase overall referrals, which will increase utilization, etc. By having the affiliation with Cayuga, Community Health and Home Care will be able to leverage their existing relations. In the past, Community Health and Home Care has not maximized its potential capacity in terms of utilization. When utilization increases, Community Health and Home Care is confident that they will be able to meet the demand, including the ability to provide sufficient staffing. As part of the affiliation with CHS, Community Health and Home Care will be able to collaborate with CHS on job fairs and hiring practices.

MEMBERSHIP INTEREST PRIOR TO DR. BROWN TRANSACTION:

9.09% 9.09%
9.09%
9.09%
9.09%
9.09%
9.09%
9.09%
9.09%
9.09%
9.09%
0.00%

MEMBERSHIP INTEREST AFTER DR. BROWN TRANSACTION

George Boyar	8.33%
Howard Malamood	8.33%
John DeFrancisco	8.33%
William Gusten	8.33%
David Goetz	8.33%
Natalya Belova	8.33%
Mark Metwally	8.33%
Justin Provost	8.33%
Chad Cornish	8.33%
Vinay Sood	8.33%
Zachary Feinberg	8.33%
Christopher Brown	8.33%

SARATOGA SCHENECTADY ENDOSCOPY CENTER, LLC BALANCE SHEETS DECEMBER 31, 2022 AND 2021

ASSETS

		<u>2022</u>	Restated 2021
Current Assets			
Cash	\$	2,141,825	\$ 4,041,212
Accounts receivable		819,626	694,285
Inventory		163,750	184,098
Prepaid expenses			 717
Total Current Assets		3,125,201	4,920,312
Fixed Assets			
Equipment		2,701,767	2,520,119
Office furniture		95,928	63,910
Leasehold improvements		62,796	 62,796
Total Fixed Assets		2,860,491	2,646,825
Less: Accumulated depreciation		2,468,667	 2,248,393
Net Fixed Assets		391,824	398,432
Other Assets			
Right-of-use assets - operating		10,045,527	
TOTAL ASSETS	\$	13,562,552	\$ 5,318,744
LIABILITIES AND MEMBERS'	EQUI	ГУ	
Current Liabilities			
Accounts payable	\$	147,734	\$ 111,671
Lease liability, operating - current portion		616,375	-
Accrued retirement contributions		132,896	109,185
Accrued salaries and related expenses		207,191	145,176
Member buy-out payable		-	391,210
Total Current Liabilities	_	1,104,196	 757,242
Long-Term Liabilities			
Long-term lease liability, operating		9,448,438	_
Total Liabilities		10,552,634	757,242
Members' Equity		3,009,918	 4,561,502
TOTAL LIABILITIES AND MEMBERS' EQUITY	\$	13,562,552	\$ 5,318,744

SARATOGA SCHENECTADY ENDOSCOPY CENTER, LLC STATEMENTS OF OPERATIONS AND CHANGES IN MEMBERS' EQUITY FOR THE YEARS ENDED DECEMBER 31, 2022 AND 2021

	<u>2022</u>	Restated 2021
Income Facility fees, net	\$ 13,502,493	\$ 12,237,360
Tuesday rees, net	Ψ 13,302,133	Ψ 12,237,300
Expenses		
Salaries	3,059,071	2,682,329
Administrative services	226,453	226,453
Rent	1,047,858	1,028,572
Medical supplies	1,645,909	1,605,787
Consultants	185,630	185,380
Repairs and maintenance	514,573	415,121
Payroll taxes	199,760	198,389
Depreciation	220,274	325,418
Insurance	374,837	311,926
Utilities	109,937	84,027
Office and computer expense	269,661	234,449
Uniforms and laundry	141,357	136,758
Property tax	130,800	130,800
Professional fees	65,886	60,908
Retirement plan contribution	132,896	109,185
Telephone	29,773	29,865
Dues, subscriptions and licenses	5,597	5,160
Travel expense	-	175
Miscellaneous	6,492	7,414
Medical meetings and education	21,246	18,823
Meals and entertainment	119	-
Fees	62,678	67,415
Charitable contributions	14,182	4,844
Total Expenses	8,464,989	7,869,198
Operating Income	5,037,504	4,368,162
Other Income (Expense)		
Interest expense	-	(783)
Miscellaneous income	54,687	-
CARES Act Provider Relief Funds	177,837	809,933
Paycheck Protection Program loan forgiveness	-	517,745
Total Other Income (Expense)	232,524	1,326,895
Net Income	\$ 5,270,028	\$ 5,695,057
Members' Equity		
Balance January 1	\$ 4,561,502	\$ 3,350,495
Add:	, ,	, ,
Net Income	5,270,028	5,239,481
Less:		
Member buy-out	(375,729)	(391,210)
Members' draws	(6,445,883)	(4,092,840)
Balance, December 31, as Previously Reported	3,009,918	4,105,926
Prior Period Adjustment	-	455,576
Balance December 31, as Restated	\$ 3,009,918	\$ 4,561,502

9:45 AM 02/12/24 Cash Basis

Saratoga-Schenectady Endoscopy Center LLC Balance Sheet

As of December 31, 2023

	Dec 31, 23
ASSETS	
Current Assets	
Checking/Savings 1000 · Key Bank	516,861.22
1005 · BSNB Checking	1,915,514.69
Total Checking/Savings	2,432,375.91
Other Current Assets	
1130 · Petty Cash-Endo Registration	60.00
1131 · Cash Drawer-Sat	50.00
1327 · Pre-paid Expense	19,951.22
Total Other Current Assets	20,061.22
Total Current Assets	2,452,437.13
Fixed Assets	
1100 · Equipment	
1101 · Accumulated Depreciation	-2,879,602.72
1100 - Equipment - Other	2,806,157.32
Total 1100 · Equipment	-73,445.40
1110 · Office Furn	
1113 · Accum Depr - Office Furniture	60 200 45
1110 · Office Furn - Other	-68,322.45 95,927.66
, , , , , , , , , , , , , , , , , , ,	
Total 1110 · Office Furn	27,605.21
1200 · Improvements & Enhancements	
1201 · Accum Depr- Improvements	-50,605.97
1200 · Improvements & Enhancements - Other	62,795.87
Total 1200 · Improvements & Enhancements	12,189.90
Total Fixed Assets	-33,650.29
TOTAL ASSETS	2,418,786.84
LIABILITIES & EQUITY Liabilities	
Current Liabilities	
Accounts Payable	
2000 · Accounts Payable	1,241.24
Total Accounts Payable	1,241.24
·	1,41.27
Credit Cards	4.500.57
1002 · Capital One 1003 · NYS Sales Tax	4,508.57
1006 · American Express	869.93 607.19
Total Credit Cards	5,985.69
Other Current Liabilities	-,
2142 · Accrued Profit Sharing	128,402.66
2142 · Accrued 401k Match	
2172 · Exchange - Section 125	31,134.27 3,182.06
2172 · Exchange - Section 125	-84.00
2183 · Exchange - Pass Thru	-0.04
2202 · Exchange - DCAP	429.50
Total Other Current Liabilities	163,064.45
Total Current Liabilities	170,291.38
Total Liabilities	
rotal Fignithes	170,291.38

9:45 AM 02/12/24 Cash Basis

Saratoga-Schenectady Endoscopy Center LLC Balance Sheet

As of December 31, 2023

	Dec 31, 23
Equity	
3010 · Boyar	200 202 22
3011 · Capital 3012 · Capital Contribution	208,392.32 45,000.00
3013 · Draw	45,000.00 -1,044,646.16
Total 3010 · Boyar	-791,253.84
3050 · Adsit	000 000 44
3051 · Capital 3052 · Capital Contibution	208,393.14
3053 · Draw	45,000.00 -260.674.56
	<u>:</u> -
Total 3050 · Adsit	-7,281.42
3060 ⋅ Malamood	000 000 40
3061 · Capital	208,396.18
3062 · Capital Contribution	45,000.00
3063 · Draw	-1,044,646.16
Total 3060 · Malamood	-791,249.98
3070 · DeFrancisco	222 724 22
3071 · Capital	208,594.62
3072 · Capital Contibution	45,616.00
3073 · Draw	-1,044,646.16
Total 3070 · DeFrancisco	-790,435.54
3080 · Goetz	
3081 · Capital	208,394.62
3082 · Capital Contribution	86,430.00
3083 - Draw	-1,044,646.16
Total 3080 · Goetz	-749,821.54
3090 · Belova	
3091 · Capital	208,398.62
3092 ⋅ Capital Contribution 3093 ⋅ Draw	86,430.00 -1,044,646.16
Total 3090 · Belova	
15	-749,817.54
3100 · Gusten	000 000 00
3101 · Capital	208,388.93
3102 · Capital Contribution 3103 · Draw	86,430.00 -1,044,646.16
Total 3100 · Gusten	-749,827.23
3210 · Metwally	000 000 70
3211 · Capital 3212 · Capital Contribution	208,393.78
3212 · Capital Contribution 3213 · Draw	221,231.00 -1,044,646.16
Total 3210 · Metwally	-615,021.38
3218 · Cornish 3219 · Capital	102 100 25
3220 - Capital Contribution	193,128.35 242,547.00
3221 · Draw	-1,044,646.16
Total 3218 · Cornish	-608,970.81
3222 · Provost	233,0.00
3223 · Capital	193,128.35
3224 - Capital Contribution	242,547.00
3225 · Draw	-1,044,646.16
Total 3222 · Provost	-608,970.81

9:45 AM 02/12/24 Cash Basis

Saratoga-Schenectady Endoscopy Center LLC Balance Sheet

As of December 31, 2023

	Dec 31, 23
3226 · Sood	
3227 · Capital	192,973.89
3228 - Capital Contribution	271,090.00
3229 · Draw	-1,044,646.16
Total 3226 · Sood	-580,582.27
3230 · Feinberg	
3231 - Capital	190,605,88
3232 - Capital Contribution	277,839.00
3233 · Draw	-1,044,646.16
Total 3230 · Feinberg	-576,201.28
3900 · Retained Earnings	4,336,892.75
Net Income	5,531,036.35
Total Equity	2,248,495.46
TOTAL LIABILITIES & EQUITY	2,418,786.84

9:38 AM 02/12/24 Cash Basis

Saratoga-Schenectady Endoscopy Center LLC Profit & Loss

_	Jan - Dec 23	
Income		
4320 · Refunds		
4321 · Insurance	-2,822.15	
4322 · Patient	-119,253.99	
Total 4320 · Refunds	-122,076.14	
4323 · Returned Patient Check	-50.00	
5000 · Miscellaneous Income	320.62	
5100 · Daily Receipts	16,526,783.88	
Total Income	16,404,978.36	
Gross Profit	16,404,978.36	
Expense		
4000 · Accounting Fees		
4002 · Accounting Fees Discount Earned	-29.80	
4000 · Accounting Fees - Other	31,821.00	
Total 4000 · Accounting Fees	31,791.20	
4001 · Accreditation	8,849.00	
4004 · Benchmarking	9,000.00	
4009 · Miscellaneous	3,367.58	
4010 · Advertising		
4012 · Promotion	399.60	
4013 · Help Wanted	11,347.47	
4010 · Advertising - Other	1,478.74	
Total 4010 · Advertising	13,225.81	
4019 · Attorney Fees	40,735.95	
4020 ⋅ Banking Fee	15.00	
4021 · Credit Card Fees	27,672.79	
4040 · Building Expense		
4041 · Cleaning Services	122,537.82	
4042 · Maintenance & Repair	33,982.85	
4043 · Security	20,525.59	
4044 · Cable 4046 · Furniture & Fixtures	1,559.76 3,286.46	
4047 · Maintenance Supplies	16,838.37	
••	·	
4048 · Generator Fuel	1,692.26	
4049 · Landscaping 4051 · Snow Removal	33,262.29	
4368 - Trash Removal	48,612.24 10,322.36	
Total 4040 · Building Expense	292,620.00	
• •		
4050 - Computer Expanses	30.00	
4060 · Computer Expenses 4061 · Hardware Support	45.00	
4063 · Software Support	77,540.29	
4064 · Software Purchase	2,670.03	
4065 · Website	4,697.83	
4066 · Hardware Purchases	31,696.09	
Total 4060 · Computer Expenses	116,649.24	

9:38 AM 02/12/24 Cash Basis

Saratoga-Schenectady Endoscopy Center LLC Profit & Loss

Attachment C (Cont)

	Jan - Dec 23
4070 · Consulting Fees 4071 · AAAHC 4072 · Pharmacy Services 4073 · Quality Assurance 4075 · Clinic Management 4076 · Computer 4070 · Consulting Fees - Other	20.65 5,000.00 1,200.00 85,380.00 65,043.58 96,000.00
Total 4070 · Consulting Fees	252,644.23
4080 · Courier Service 4082 · Credentials 4090 · CON Application Fee 4099 · Depreciation 4109 · Donations 4110 · Dues 4112 · Facility 4110 · Dues - Other	105.74 949.24 30,000.00 225,818.16 18,602.32 2,750.00 3,827.00
Total 4110 · Dues	6,577.00
4111 · Employee Relations 4119 · Electronic Billing 4120 · Education 4121 · Hunt 4122 · Staff 4135 · Heidi 4120 · Education - Other	25,604.59 9,632.31 100.00 22,614.35 399.99 418.66
Total 4120 · Education	23,533.00
4130 · Equipment Leases 4131 · Olympus 4132 · Postage Machine 4134 · Copier Lease 4130 · Equipment Leases · Other	182,608.09 664.80 11,286.50 104,840.53
Total 4130 · Equipment Leases	299,399.92
4137 · Equipment Maintenance 4143 · Copier Meter Readings 4137 · Equipment Maintenance - Other	6,789.47 157,845.49
Total 4137 · Equipment Maintenance	164,634.96
4142 · Fees 4150 · Inspections 4151 · Equipment 4152 · Septic 4153 · Fire Alarm	72.50 6,366.24 374.50 598.77
Total 4150 · Inspections	7,339.51
4160 · Insurance Expense 4161 · Health	254,059.90
4169 · Disability 4170 · Workers Comp 4171 · Malpractice 4172 · Business Owners 4173 · SSRP Business Owners 4174 · Directors & Officers	8,441.30 16,416.89 63,604.00 37,681.83 645.25 11,821.00
Total 4160 · Insurance Expense	392,670.17
4180 · Laundry 4192 · LLC Filing Fee	162,322.97 3,000.00

9:38 AM 02/12/24 Cash Basis

Saratoga-Schenectady Endoscopy Center LLC Profit & Loss

	Jan - Dec 23
4200 · Medical Supplies 4200D · Medical Supplies - Discount Ear 4200 · Medical Supplies - Other	-20,379.08 1,987,816.62
Total 4200 · Medical Supplies	1,967,437.54
4210 · Medical Waste Removal 4220 · Medical Services 4229 · Office Furniture 4230 · Office Supplies	25,832.77 300.00 4,318.33
4231 · Coffee 4232 · Breakroom Supplies 4230 · Office Supplies - Other	1,648.04 7,354.82 19,985.18
Total 4230 · Office Supplies	28,988.04
4234 · Outside Services 4240 · Payroll Expense 4290 · Tax	905.00
4291 · Disability 4292 · Federal 4293 · FUTA 4294 · Medicare 4295 · State 4296 · SUI 4303 · Paid Family Leave	-329.29 0.00 5,121.43 285,681.94 0.00 22,755.26 -521.45
Total 4290 · Tax	312,707.89
4240 · Payroll Expense - Other	3,865,351.94
Total 4240 · Payroli Expense	4,178,059.83
4280 · PC Support Services	432,706.56
4299 · Processing Fee 4300 · Pension 4301 · Profit Sharing 4302 · 401k Match 4300 · Pension - Other	17,338.21 128,402.66 31,134.27 0.00
Total 4300 · Pension	159,536.93
4310 · Postage Expense	3,437.01
4314 · Record Destruction 4318 · Pension Recordkeeping 4330 · Rent 4335 · Subscriptions 4350 · Taxes	2,420.19 803.40 1,028,571.96 73.50
4352 · Property 4353 · School 4354 · Other	22,800.00 108,000.00 9.00
Total 4350 · Taxes	130,809.00
4356 · PTET 4360 · Telephone 4361 · Cell Phones 4363 · Equipment Purch 4360 · Telephone · Other	574,524.48 2,302.26 25.47 22,900.16
Total 4360 · Telephone	25,227.89
4380 · Utilities	89,745.76

BFA Attachment C (Continued)

9:38 AM 02/12/24 Cash Basis

Saratoga-Schenectady Endoscopy Center LLC Profit & Loss

	Jan - Dec 23
4390 · Water	3,265.25
4997 · Uniforms	8,202.17
4999 · HCRA	24,575.00
Total Expense	10,873,942.01
Net Income	5,531,036.35

<u>Long Island Center for Digestive Health, LLC</u> <u>Membership Interest Chart</u>

	CURRENT	PROPOSED	PROPOSED
Members	Percentage Interests	Percentage Interests	Effective Percentage Interests**
Perry C. Gould, M.D.	2.70%	2.70%	2.79%
Leonard B. Stein, M.D.	3.00%	3.00%	3.11%
Andrew B. Rosenberg, M.D.	9.02%	9.02%	9.33%
Felice Mirsky-Bergman, M.D.	6.49%	6.49%	6.72%
Eugene M. Sullivan, D.O.	4.50%	4.50%	4.66%
Barry Tanner	9.29%	0.00%	0.00%
Christina Morrison	5.29%	0.00%	0.00%
David Young	5.29%	0.00%	0.00%
РЕНА	0.00%	19.88%	20.58%
Northwell LICDH Ventures, LLC*	51.00%	51.00%	52.81%
Held for Syndication by the Center	3.43%	3.43%	
Total	100.00%	100.00%	100.00%

Note: Percentages do not equal exactly 100%, due to rounding. Current ownership is calculated based on total available membership interests.

^{*}The sole member of Northwell LICDH Ventures, LLC is North Shore University Hospital, a New York State not-for-profit corporation. The sole member of North Shore University Hospital is Northwell Healthcare, Inc., a New York State not-for-profit corporation. The sole member of Northwell Healthcare, Inc. is Northwell Health, Inc., a New York State not-for-profit corporation. No change to this structure is proposed in this Application.

^{**}The proposed effective ownership is calculated based on membership interest owned/total membership interest issued. It does not include the 3.43% held for syndication by the Center.

Long Island Center for Digestive Health, LLC

PE Healthcare Associates, LLC (PEHA)

Indirect Membership % in the Center (through PEHA)

	CURRENT	PROPOSED	PROPOSED
			Effective Percentage
Member	Percentage Interest	Percentage Interest	Interest*
Barry Tanner	0.00%	9.54%	9.88%
David Young	0.00%	9.74%	10.08%
Ann Sariego	0.00%	0.20%	0.21%
Rafael Axen, M.D.	0.00%	0.20%	0.21%
Matthew Jenkins	0.00%	0.20%	0.21%
Total	0.00%	19.88%	20.58%

^{*}The proposed effective ownership is calculated based on membership interest owned/total membership interest issued. It does not include the 3.43% held for syndication by the Center.

Direct Membership % in PEHA

	CURRENT	PROPOSED
Member	Percentage Interest	Percentage Interest
Barry Tanner	48.00%	48.00%
David Young	49.00%	49.00%
Ann Sariego	1.00%	1.00%
Rafael Axen, M.D.	1.00%	1.00%
Matthew Jenkins	1.00%	1.00%
Total	100.00%	100.00%

LONG ISLAND CENTER FOR DIGESTIVE HEALTH, L.L.C.

BALANCE SHEETS

DECEMBER 31, 2022 AND 2021

ASSETS

Current acceta	2022	2021
Current assets:	\$ 388,254	§ 1,003,361
Accounts receivable, net	732,773	1,096,957
Prepaid expenses and other current assets	48,888	73,380
Tropala expenses and other surrent assets	10,000	70,000
Total current assets	1,169,915	2,173,698
Property and equipment, net	1,601,279	2,114,665
Right-of-use assets, operating leases	3,071,470	_, ,
Tugin of doc docots, specially reacts		
Total assets	\$ 5,842,664	\$ 4,288,363
LIABILITIES AND MEMBERS	' EQUITY	
Current liabilities:		
Accounts payable and accrued expenses	\$ 603,488	\$ 865,009
Current portion of operating leases liabilities	288,373	φ σσσ,σσσ
Medicare advanced payments	=00,0.0	33,650
Due to member	25,512	13,098
	·	
Total current liabilities	917,373	911,757
Long-term liabilities		
Deferred rent payable	*	248,401
Operating leases liabilities, net of current portion	3,044,289	
Total liabilities	3,961,662	1,160,158
Members' equity:		
Class A members	547,868	909,969
Class B members	373,844	622,048
Class C members	959,290	1,596,188
Total members equity	1,881,002	3,128,205
Total liabilities and members' equity	\$ 5,842,664	\$ 4,288,363

LONG ISLAND CENTER FOR DIGESTIVE HEALTH, L.L.C.

STATEMENTS OF INCOME

YEARS ENDED DECEMBER 31, 2022 AND 2021

	2022	2021
Revenue: Facility service revenue, net Anesthesia revenue, net	\$ 7,298,239 514,037	\$ 7,497,693 _2,477,907
Net revenues	7,812,276	9,975,600
Operating expenses: Personnel costs Administrative and billing fees Depreciation Other Medical supplies and medications Rent Repairs and maintenance Professional fees Management fees Insurance	1,853,440 688,622 544,813 504,898 489,659 478,460 301,881 66,658 58,260 44,733	1,779,201 2,465,419 554,951 665,378 494,254 436,135 254,486 149,724 1,850 39,799
Operating expenses	5,031,424	6,841,197
Income from operations	2,780,852	3,134,403
Other income (expense): Other income Loss on sale of fixed asset Interest expense	1,875 (360)	1,627,147 (54,500)
T al her come,ncl	1,515	1,572,647
Net Income	\$2,782,367	\$ 4,707,050

Long Island Center for Digestive Health, LLC Balance Sheet Unaudited

	FY23	FY22
	Dec	Dec
Assets.		
Cash	547,373	388,254
Accounts Receivables, Net	621,094	732,257
Prepaid Expenses & Short-term Deposits	65,779	23,892
Current Assets	1,234,245	1,144,403
Other Long - Term Assets	2,746,015	3,071,470
PropEquip-Net of Accum Dep	1,131,017	1,601,279
Long - Term Assets	3,877,032	4,672,749
Intercompany Due To/From	(35,887)	-
Intercompany Receivables	(35,887)	-
Total Assets	5,075,390	5,817,151
LIABILITIES & MEMBER'S EQUITY		
Accounts Payable & Accrued Expenses	571,349	603,489
COVID PPP - HHS	-	1,615
Current Portion of Operating Lease Current Liabilities	311,174	288,373
Current Liabilities	882,523	893,476
Long Term Operating Lease, Net of Current Portion	2,698,674	3,044,289
Long - Term Liabilities	2,698,674	3,044,289
Total Liabilities	3,581,197	3,937,765
General Partner Interest	1,639,175	(866,895)
Limited Partner Interest	(268,021)	-
Contributed Capital	1,371,154	(866,895)
Limited Partner's Min Interest	(1,057,614)	(34,470)
Non-Controlling Interest	(1,057,614)	(34,470)
Retained Earnings (2920)	-	2,780,752
CY Retained Earnings	1,180,653	-
Retained Earnings	1,180,653	2,780,752
Total Equity	1,494,193	1,879,387
Linkillation O. Faustan		
Liabilities & Equity	5,075,390	5,817,151

Income Statement

	Jan.	Feb.	Mar.	Apr.	May.	Jun.	Jul.	Aug.	Sept.	Oct.	Nov.	Dec.	FY23 Actual	FY23 Budget	Variance to Budget	% Variance
Working Days	21	20	23	20	22	22	20	23	20	22	20	20	253	253	0	0%
Procedures	616	651	719	672	763	713	590	711	585	552	652	593	7,817	7,836	(18)	0%
GI Cases	459	492	540	492	567	541	464	531	438	439	496	448	5,907	6,020	(113)	- 2 %
	.55	.52	3.0	.5_	507	0.1		332		.00	.50		3,307	0,020	(220)	273
GI Revenue	2,012,033	2,111,990	2,332,651	2,179,950	2,475,671	2,320,431	1,914,690	2,317,442	1,897,132	1,792,206	2,115,269	1,928,258	25,397,722	25,488,874	(91,152)	0%
GI Contractual	1,333,133	1,416,023	1,594,254	1,487,391	1,702,137	1,599,776	1,319,286	1,575,414	1,269,776	1,200,401	1,345,717	1,142,121	16,985,428	17,684,785	699,357	4%
GI Net Patient Revenue	678,900	695,967	738,397	692,559	773,534	720,655	595,404	742,028	627,356	591,805	769,552	786,137	8,412,294	7,804,089	608,205	8%
Anesthesia Contractuals	(96)	(55,172)	(9,154)	780	(30)	(1,125)	0	(19,030)	0	0	0	0	-83,827	0	83,827	-100%
Anesthesia Net Patient Revenue	96	55,172	9,154	(780)	30	1,125	0	19,030	0	0	0	0	83,827	0	83,827	N/A
Total Net Patient Revenue	678,996	751,138	747,551	691,779	773,564	721,780	595,404	761,058	627,356	591,805	769,552	786,137	8,496,121	7,804,089	692,032	9%
Other Operating Incomes	0	Δ	71	(2)	5	58	3	(3)	57	17	60	(54)	216	281	(65)	-23%
Other Operating Revenues	0	4	71	(2)	5	58	3	(3)	57	17	60	(54)	216	281	(65)	-23%
Not On anti- Bound	570.005		T.17. COO.	604 777		704 000	505.40 C	7 54 077	COT 444	504 000	750.540	TOS 000	0.405.005	T 004 0T0	504.055	22/
Net Operating Revenues	678,996	751,142	747,622	691,777	773,570	721,839	595,406	761,055	627,414	591,822	769,612	786,082	8,496,336	7,804,370	691,966	9%
Net Operating & Non Operating Revenue	678,996	751,142	747,622	691,777	773,570	721,839	595,406	761,055	627,414	591,822	769,612	786,082	8,496,336	7,804,370	691,966	9%
GI Salaries and Benefits	162,168	141,470	164,633	143,337	172,028	189,735	164,078	181,849	160,777	153,011	171,740	164,152	1,968,979	1,978,286	9,307	0%
Medical Supply Cost	36,915	38,225	41,374	48,158	48,637	43,886	49,193	43,559	40,220	36,449	37,485	45,210	509,311	546,619	37,308	7 %
Other Variable Expenses	44,330	36,948	28,669	32,270	25,650	37,226	35,254	31,073	31,897	41,839	29,046	47,767	421,967	511,650	89,683	21%
Linens & Uniforms	5,307	5,537	8,296	6,765	6,887	552	6,794	7,038	7,017	7,071	5,173	6,086	72,522	73,684	1,162	2%
Repairs & Maintenance	20,568	22,098	21,668	25,501	14,806	17,743	13,140	22,688	15,123	27,831	28,136	21,136	250,438	244,307	(6,131)	-2%
Medical Director fees	6,250	6,250	6,250	6,250	6,250	6,250	6,250	6,250	6,250	6,250	6,250	6,250	75,000	75,000	0	0%
Management Fee Expenses	0	0	0	0	0	0	0	0	25,512	25,512	25,512	25,512	102,047	306,144	204,097	200%
Total Variable Expenses	275,538	250,527	270,891	262,282	274,257	295,392	274,708	292,456	286,795	297,963	303,342	316,113	3,400,263	3,735,690	335,427	10%
Total Variable Exp %	41%	33%	36%	38%	35%	41%	46%	38%	46%	50%	39%	40%	40%	48%	8%	20%
Operating Income (Loss) before Fixed Expenses	403,459	500,615	476,731	429,495	499,313	426,447	320,698	468,599	340,619	293,858	466,270	469,970	5,096,073	4,068,680	1,027,393	25%
Rent Expenses	40,389	38,434	41,295	38,564	50,358	44,197	36,856	54,990	41,484	34,507	52,533	45,680	519,287	467,469	(51,818)	-10%
Insurance & Taxes	3,841	3,841	2,800	3,494	3,494	3,494	3,494	3,494	3,494	3,494	3,494	6,494	44,929	51,000	6,071	14%
Fixed Expenses	44,231	42,275	44,095	42,058	53,852	47,691	40,350	58,484	44,979	38,001	56,027	52,174	564,216	518,469	(45,747)	-8%
Doubtful Accounts	0	0	0	0	0	0	0	0	8,657	7,068	9,683	8,007	33,415	0	(33,415)	-100%
Facility EBITDA	359,228	458,340	432,636	387,437	445,461	378,756	280,348	410,115	286,983	248,790	400,560	409,789	4,498,442	3,550,211	948,231	27%
Depreciation and Amortization	46,657	42,800	47,386	45,857	47,386	45,755	47,249	47,249	46,485	46,485	36,201	36,297	535,807	550,103	14,296	3%
Earnings Before IC,TX, MgtFee	312,571	415,539	385,250	341,579	398,075	333,002	233,099	362,866	240,498	202,304	364,359	373,492	3,962,635	2,996,846	965,789	32%
DE Pilling & Management Food	25 542	25 542	25 542	25 542	25 542	25 542	25 542	25 542	0	2	2		204.004	0	(204.004)	4000/
PE Billing & Management Fees Mgmt Fee, Intercompany, Taxes	25,512 25,512	0	0	0	0 0	204,094 204,094	0	(204,094) (204,094)	-100% -100%							
Facility Net Income	287,060	390,028	359,738	316,068	372,564	307,490	207,587	337,354	240,498	202,304	364,359	373,492	3,758,541	2,996,846	761,695	25%
Profit Margin	42%	52%	48%	46%	48%	43%	35%	44%	38%	34%	47%	48%	44%	38%	6%	15%

ADVANCED SURGERY CENTER LLC

BALANCE SHEET

DECEMBER 31, 2022

<u>ASSETS</u>	
Current Assets Cash Accounts Receivable	\$ 44,865 120,140
Total Current Assets	 165,005
Property and Equipment, Net Right-of-Use Asset	 23,547 1,822,885
Total Assets	\$ 2,011,437
LIABILITIES AND MEMBER'S EQUITY	
Current Liabilities: Accounts Payable and Accrued Expenses Lease Liability	\$ 98,116 124,111
Total Current Liabilities	 222,227
Lease Liability, Non-Current Portion Total Liabilities	1,698,774 1,921,001
Member's Equity	 90,436
Total Liabilities and Member's Equity	\$ 2,011,437

ADVANCED SURGERY CENTER LLC STATEMENT OF OPERATIONS FOR THE YEAR ENDED DECEMBER 31, 2022

Revenues	\$ 929,986
Cost of Revenues:	
Patient Transportation	4,230
Billing Service	23,121
Medical Supplies	187,489
Outside Labor	308,063
Processing Fees	 19,771
Total Cost of Revenues	 542,674
Gross Profit	\$ 387,312
Operating Expenses:	
Advertising	\$ 52,487
Depreciation	911
Data Processing	3,793
Dues and Subscriptions	7,836
Insurance	9,984
Licenses and Permits	12,811
Meals and Entertainments	376
Office Expense	27,160
Payroll Taxes	29,355
Professional Fees	16,043
Rent	209,260
Repairs and Maintenance	3,537
Salaries and Wages	283,746
Travel Expense	826
Utilities	21,002
Uniforms	 3,721
Total Operating Expenses	 682,848
Net Income	\$ (295,536)

ADVANCED SURGERY CENTER LLC STATEMENT OF MEMBER'S EQUITY FOR THE YEAR ENDED DECEMBER 31, 2022

Member's Equity, Beginning of Year	\$ 211,158
Net Income	(295,534)
Member Contribution	189,029
Member Distribution	(14,217)
Member's Equity, End of Year	\$ 90,436

9:39 AM 01/22/24 Accrual Basis

Advanced Surgery Center LLC Balance Sheet

As of November 30, 2023

	Nov 30, 23
ASSETS Current Assets Checking/Savings TD Bank	51,708.84
Total Checking/Savings	51,708.84
Total Current Assets	51,708.84
Fixed Assets Equipment Equipment - A/D Leasehold Improvements Leasehold Improvements	31,202.00 -31,202.00 44,659.00 -25,873.00
Total Fixed Assets	18,786,00
TOTAL ASSETS	70,494.84
LIABILITIES & EQUITY Liabilities Current Liabilities Credit Cards American Express Payable	-22.49
Total Credit Cards	-22.49
Other Current Liabilities Due to Michael Fiorillo MD PC net payroll	48,794.83 -6,104.66
Total Other Current Liabilities	42,690.17
Total Current Liabilities	42,667.68
Total Liabilities	42,667.68
Equity Capital - M Fiorillo Owner's Draw Draws	-16,302.56 -35,000.00
Total Owner's Draw	-35,000.00
Net Income	79,129.72
Total Equity	27,827.16
TOTAL LIABILITIES & EQUITY	70,494.84

9:39 AM 01/22/24 Accrual Basis

Advanced Surgery Center LLC Profit & Loss

January through November 2023

	Jan - Nov 23
Ordinary Income/Expense	
Income	
Fee Income	1,148,553.54
Refunds	-23,288.59
Total Income	1,125,264.95
Cost of Goods Sold	
Patient Transportation	1,287.12
Merchant Credit Card Fees	21,074.83
Billing Services	11,102.48
Medical Supplies	201,074.41
Outside Labor	237,700.00
Total COGS	472,238.84
Gross Profit	653,026.11
Expense	
Meals	2,636.18
Charitable Contributions	100.00
Advertising	802.45
Auto Expense	993.08
Bank Charges	20.00
Credit Card Charges	717.95
Data Processing	2,539.94
Depreciation	684,00
Dues and Subscriptions	7,009.18
Education & Training	1,635.00
Equipment Rental	907.53
Insurance	8,690.47
Laundry & Cleaning	4,960.85
Licenses & Permits	5,188.50
Office Expense	6,334.96
Payroll Tax Expense	22,253.37
Pension Expense	27,334.58
Professional Fees	15,646.00
Rent	200,657.77
Repairs & Maintenance	3,648.84
Salaries	231,059.11
Supplies	21,315.83
Telephone & Internet Expense	1,991.78
Uniforms Utilities	3,518.99 6,787.55
·	
Total Expense	577,433.91
Net Ordinary Income	75,592.20
Other Income/Expense	
Other Income	
Early Pay Discount	3,537.52
Total Other Income	3,537.52
Net Other Income	3,537.52

Existing Organizational Chart

Advanced Surgery Center, LLC

Michael Fiorillo, M.D. 100%

Sole Member

Proposed Organizational Chart

Advanced Surgery Center, LLC

J Fire Ambulatory Holdings LLC 95%

Dmitry Rozin, M.D. 5%

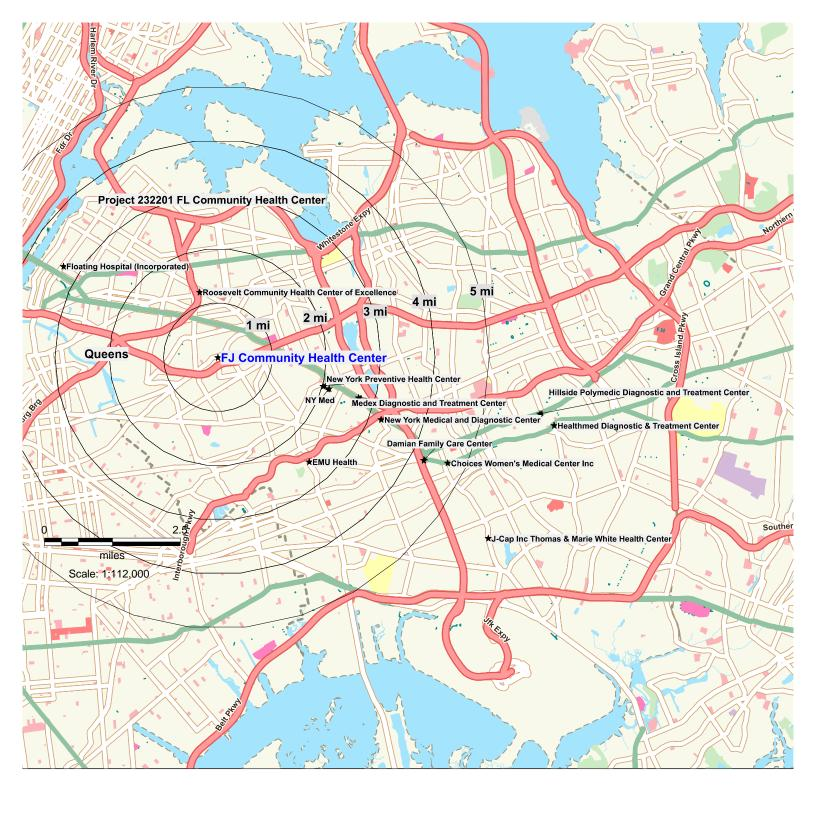
Member

Member

Proposed Membership Interests

	Direct Membership in	Indirect Membership
	J Fire Ambulatory	in Advanced Surgery
	Holdings LLC	Center, LLC
Alina Gamburg	16.0%	15.2%
David Gamburg, M.D.	9.0%	8.6%
Jacob Gamburg	10.0%	9.5%
Jordan Gamburg	10.0%	9.5%
Ludmila Superfin	55.0%	52.3%
Total	100%	95%

	Membership in
	Advanced Surgery
	Center, LLC
Alina Gamburg	15.2%
David Gamburg, M.D.	8.6%
Jacob Gamburg	9.5%
Jordan Gamburg	9.5%
Ludmila Superfin	52.3%
Total	95%
Dmitry Rozin, M.D.	5.0%
Total	100%



FJ Community Family Corp.

Pro Forma Balance Sheet

ASSETS	
Cash	\$ 181,837
Building Depreciation	\$ 406,051
Moveable/Fixed Equipment	\$ 172,190
Total Assets	\$ 760,078
LIABILITIES & MEMBERS EQUITY	
Long Term Debt	\$520,417
Short Term Debt	\$ 90,918
Total Liabilities	\$ 611,335
Member's Equity	\$ 148,742
Total Liabilities and Directors'	
Equity	\$ 760,078

Pro Forma Balance Sheet

Α	SS	Εī	TS:

Moveable Equipment	\$50,000
Leasehold Improvements	1,255,000
CON Fees	<u>9,178</u>
TOTAL ASSETS	\$1,314,178

LIABILITIES \$0

NET ASSETS \$1,314,178

CON# 232163 OHEHR Attachment

Office of Health Equity and Human Rights Health Equity Impact Assessment Unit



Health Equity Impact Assessment

Part 1 - Project Details

CON Number: 232163

Facility Name: BSD Birthing Center of Rockland

Project Type: Full Review

Part 2 – Health Equity Impact Summary

The independent entity evaluated data from several sources to understand the health equity impacts of the proposed midwifery birth center in Suffern, NY (Rockland County). Most engaged stakeholders (10 out of 11) indicated full support of the project. Themes of support highlight that the center will benefit people who prefer the midwifery model of care and an alternative delivery site instead of a traditional hospital setting. Stakeholders anticipate an enhanced patient experience and a culturally sensitive space for low-income residents, immigrants, and racial and ethnic minorities. The applicant estimates that most patients will be Orthodox Jewish and Medicaid recipients.

Rockland County has the highest maternal mortality rate in the Mid-Hudson region. Advancing the birth center and midwifery model of care could help reduce health disparities in this county by increasing access for vulnerable groups, like Black and Hispanic women, lowering cesarean rates, and reducing the number of medical interventions for low-risk pregnant women. Potential negative impacts were identified as language and communication barriers for women, racial and ethnic minorities, and people with disabilities. The applicant submitted a detailed mitigation plan to address these concerns.



Part 3 – Impact Assessment		
When answering questions in Part 3, the reviewer should be guided by the tenet, "Have my responses been reasonable considering the potential health consequences for a proposed project?"		Moderate to large impact may occur
1. Will the proposed project result in an adverse change in health outcomes experienced by the potentially impacted medically underserved group(s)?	\boxtimes	
2. Will the proposed project result in a reduction of use of services and health care by the potentially impacted medically underserved group(s)?	\boxtimes	
3. Will the proposed project result in a reduction of access to quality services and health care?	\boxtimes	
4. Will the proposed project result in an increase in health disparities or negative health consequences experienced by the potentially impacted medically underserved group(s)?	\boxtimes	
5. Will the proposed project increase systemic barriers to equitable access to services and health care (e.g., architectural barriers, indigent care, transportation, language barriers, etc.)?	\boxtimes	
6. Will the proposed project adversely affect the perceived health status, quality of life, access to programs/services, etc. of potentially impacted medically underserved groups?	\boxtimes	
7. Will the proposed project impede the achievement of the highest level of health for the potentially impacted medically underserved group(s)?	\boxtimes	

Key insights from community engagement and a summary of how the applicant plans to mitigate negative health equity impacts to the medically underserved groups identified.

Input about the proposed project was generally positive, mostly with feedback from stakeholders that represent the Orthodox Jewish community. There was little engagement with other impacted groups, including low-income people, women of color, and immigrants.

The applicant developed a plan to address potential negative impacts on equity, such as barriers to language access, accessibility, and inclusivity. They will create a culturally acceptable environment with staff who speak multiple languages and provide translation and interpretation services with phone and video options for over 240 languages. For individuals with disabilities, the center is designed to be ADA compliant and is accessible by public and private transportation. To promote health literacy, written materials will be printed in large font or read verbatim for those with visual impairments. Extra signage, educational materials, and patient care documentation will be available in several languages.

To further engage community stakeholders regarding the project, informational events will take place and a website will be developed. Routine patient satisfaction surveys will be distributed,



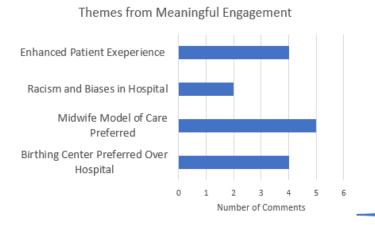
and staff training on cultural competency, ethics, and anti-discrimination will be conducted. To monitor impact, the applicant will collect patient demographic data to keep track of trends and changes.

Table depicting the impact of the project on each medically underserved group.

Underserved Group	Impact of Project on Demographic
Low-income, people who are eligible for or receive public health benefits, people who do not have third-party health coverage or have inadequate third-party health coverage, other people who are unable to obtain health care	 Advancing the birthing center model for Medicaid enrollees at lower medical risk could significantly mitigate inequitable maternal and infant health disparities. The patient population is projected to be 95% Medicaid beneficiaries. It will offer an alternative to traditional health center or hospital clinic maternity care. The site has an excellent location relative to public and private transportation, Shortline and OWL buses operate within 0.2 miles of the project site, potentially helping to reduce transportation challenges that low-income people often face.
Racial and ethnic minorities, immigrants	 Providing a culturally sensitive and appropriate local birthing environment for Orthodox Jewish women. Many of the patients do not speak English as their primary language and may have limited secular education and experience dealing with services not offered by an Orthodox Jewish community member. BSD will have staff who speak Yiddish and Spanish, are knowledgeable of the cultural nuances and religious practices concerning women's health care. This will improve the results of patient education concerning prenatal care, breast feeding and women's health care needs. The birthing center will provide education about prenatal care, maternal health and identify and address health issues for underserved low income and immigrant populations as well as women of color. The project will provide a culturally acceptable and responsive local environment.
Women	 Offering midwife birthing services that typically result in lower cesarean rates and fewer medical interventions for low-risk pregnant women. Improve the quality of medical care for women before, during, and after pregnancy. Birthing centers provide an array of women's health services such as gynecological exams, menopause management, well-woman care, and prenatal care, as well as newborn care services.



11 stakeholders were engaged. All but one were supportive of the new birthing center.



In their words...

"I am extremely supportive of the upcoming birth center. It will provide a safe place to provide holistic care to women. The midwives and staff are incredible. This will be a great asset to the community."

"A Birth Center gives women of low risk a wonderful option to birth out of hospital safely. It will give them more options regarding their births. Better prenatal and postnatal follow up. It is proven that birth center birth outcomes are safe and that expectant mothers feel supported in their decisions. Especially the underserved population who inherently have had poor birth outcomes in hospital settings."

"...the area's Orthodox Jewish population face internal racism at local hospitals and, in many instances, drive into New York City to give birth... hospitals do not staff midwives. Women deserve to have choices based on their risk factors"

Stakeholders have feedback about:



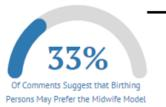
→ Enhanced Patient Experience

Stakeholders shared views that birthing persons seek care outside of the traditional hospital setting. By providing a more personal and caring experience by a trusted midwife who is still providing high quality of care including prenatal screening the patient experience may be improved.



Biases in Hospital Setting

Stakeholders have concerns about racism and biases from staff at local hospitals. These biases can contribute to poor health outcomes for birthing persons from racial and ethnic minorities, resulting in increased infant and maternal mortality rates.



of Care

→ The Midwife Model of Care

Stakeholders suggest that the midwife model of care may result in lower cesarean rates and fewer medical interventions for low-risk pregnant women.

Stakeho provide for birth providing provided pr

Of Comments Suggest that Birthing Persons May Prefer a Birthing Center Over a Hospital

Preference for a Birthing Center

Stakeholders shared views that a birthing center can provide a warm, safe, comfortable and relaxed setting for birth compared to a hospital, while at the same providing more medical support and options than would be available with a home birth.



Part 4 - Conclusion

Approval is recommended based on the information and analysis presented in the Health Equity Impact Assessment and the applicant's mitigation plan, which demonstrates the proposed project will not result in any significant adverse health equity impacts.

Lead DOH Office:

Health Equity Impact Assessment, Office of Health Equity and Human Rights

Date:

2/9/2024

Full Name of Reviewer:

Cindy Olvina

Health Equity Impact Assessment Unit Director:

Olutomisin Akanbi