

HARP AND NON HARP MEDICAID DATA

Behavioral Health Workgroup Meeting

May 1, 2013

Albany, NY

CY 2011 Medicaid Spend HARP/Non-HARP Populations

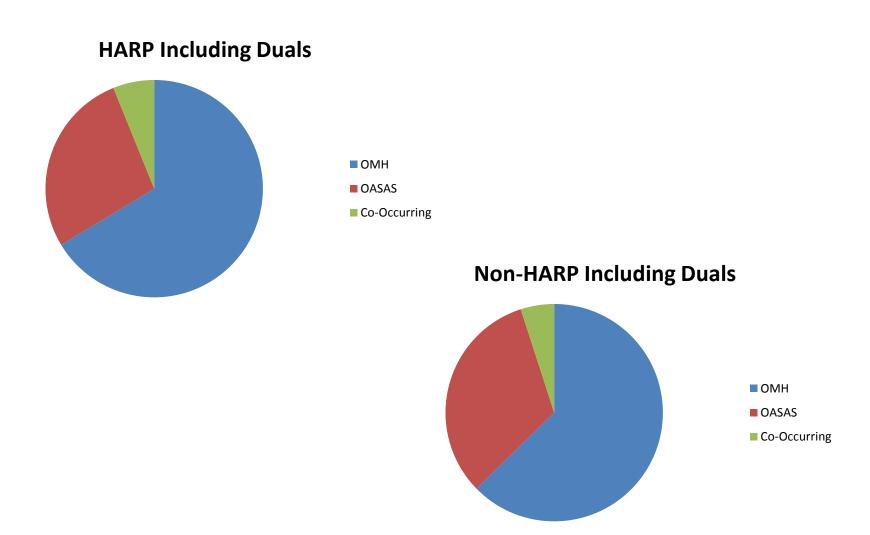
Summary of analysis for HARP and Non-HARP population during CY 2011

Datasource: Salient and DataMart

Group			Recipients	Expenditure		Eligible Months	PMPM Expenditure	
	Non-Duals		139,358	\$	3,896,483,762	1,539,533	\$	2,531
HARP	Duals	MLTC enrolled	41	\$	911,830	486	\$	1,876
		MLTC eligible	178	\$	8,819,949	2,101	\$	4,198
		All other Duals	4,123	\$	97,031,652	45,458	\$	2,135
	Total		143,700	\$	4,003,247,193	1,587,578	\$	2,522
NON-HARP*	Non-Duals		366,064	\$	6,205,063,364	3,914,944	\$	1,585
	Duals	MLTC enrolled	6,309	\$	106,640,455	75,368	\$	1,415
		MLTC eligible	25,096	\$	1,194,825,146	296,156	\$	4,034
		All other Duals	154,224	\$	6,126,307,448	1,750,217	\$	3,500
	Total		551,693	\$	13,632,836,413	6,036,685	\$	2,258
	Non-Duals		505,422	\$	10,101,547,126	5,454,477	\$	1,852
	Duals	MLTC enrolled	6,350	\$	107,552,285	75,854	\$	1,418
Total (HARP + Non-HARP)		MLTC eligible	25,274	\$	1,203,645,095	298,257	\$	4,036
		All other Duals	158,347	\$	6,223,339,100	1,795,675	\$	3,466
	Total		695,393	\$	17,636,083,606	7,624,263	\$	2,313

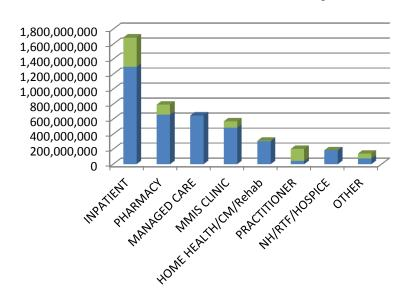
^{*} Members not meeting HARP special needs criteria but having OMH or OASAS diagnosis and/or service in CY2011.

OMH, OASAS, Co-Occurring Population Mix



Non Duals 2011 Medicaid Service Spend HARP/Non-HARP

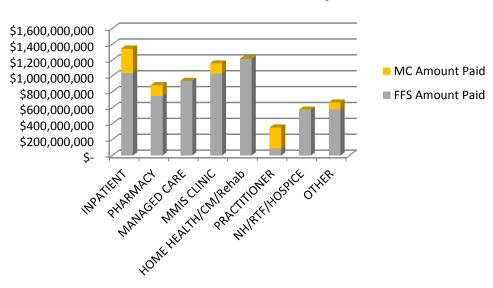
HARP Service Spend



■ MC Amount Paid

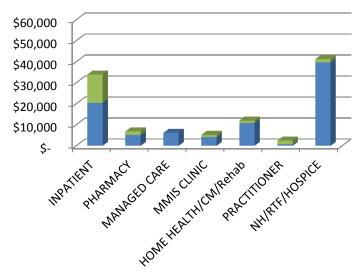
FFS Amount Paid

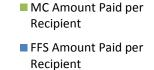
NON HARP Service Spend



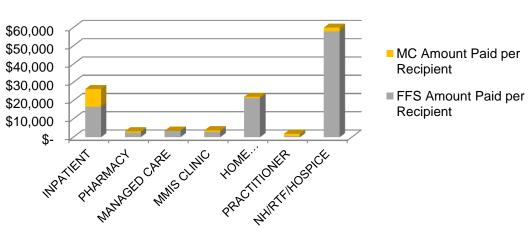
Non Duals 2011 Service Spend per Recipient HARP/Non-HARP

HARP Service Spend per Recipient



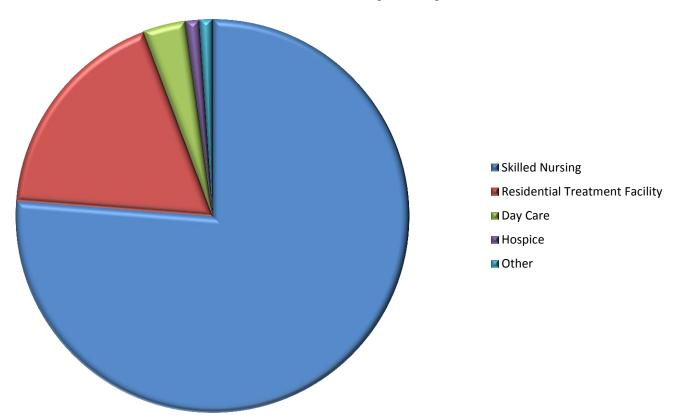


NON HARP Service Spend per Recipient



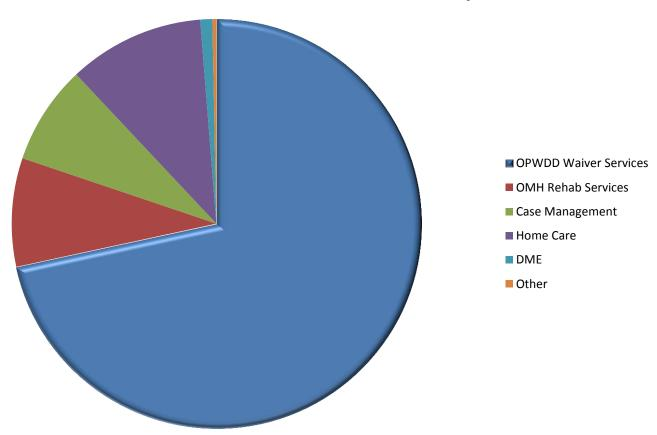
Non HARP Non Duals 2011 Spend Breakout NH/RTF/Hospice Category

FFS and MC NH/RTF/Hospice Spend

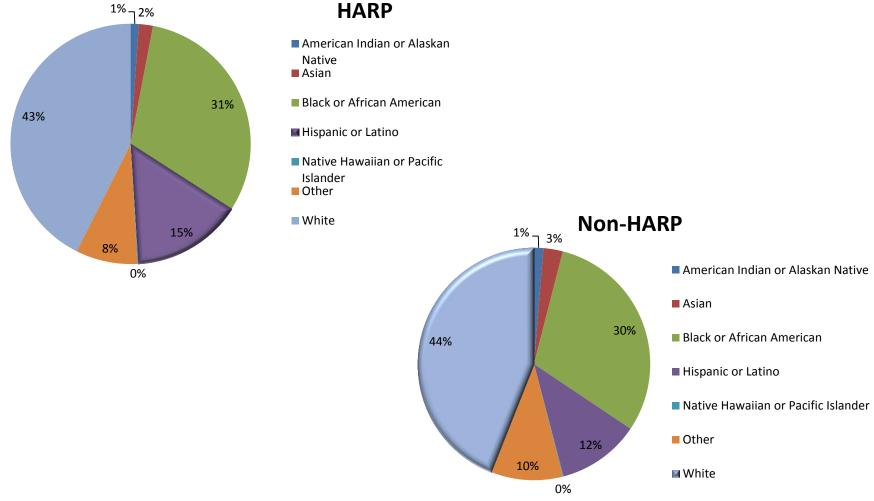


Non HARP Non Duals 2011 Spend Breakout MC Home Health/CM/Rehab Category

FFS and MC Home Health/CM/Rehab Spend

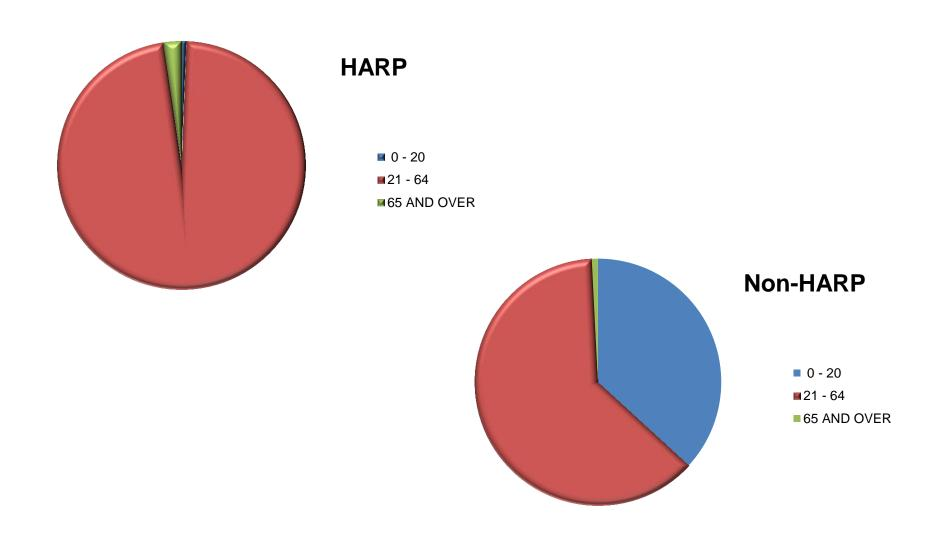


Race and Ethnicity Comparison HARP/Non-HARP*

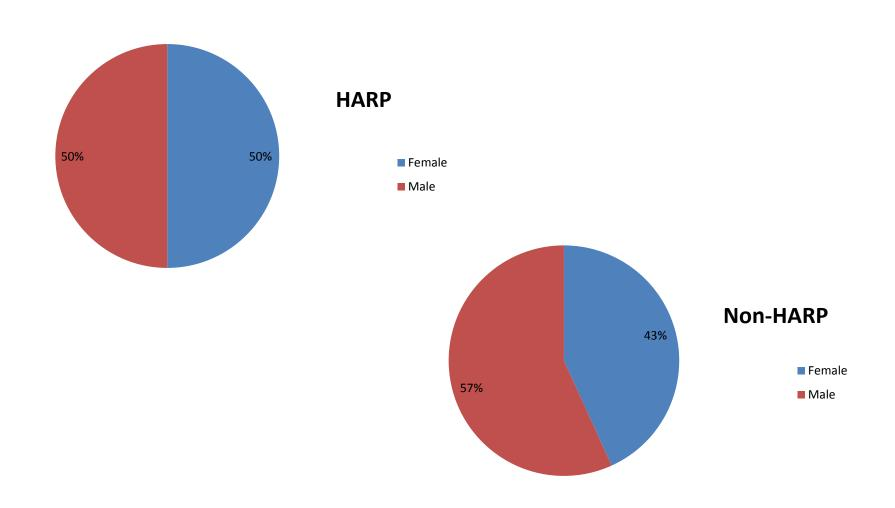


^{*} Whites may be overstated and Hispanic/Latino understated (under review)

Age Comparison HARP/Non-HARP



Gender Comparison HARP/Non-HARP

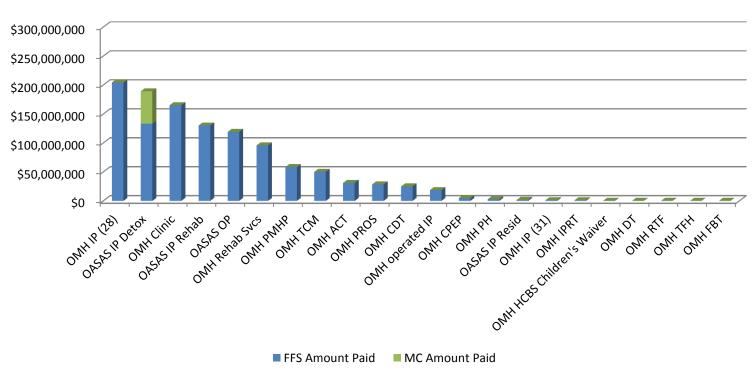


CY 2011 Top 20 Health Plans – HARP/non-HARP

Plan Name	HARP	non-HARP
FIDELIS	19,904	54,279
HEALTH FIRST PHSP INC	14,409	33,138
METROPLUS HEALTH PLAN INC	11,262	27,756
AFFINITY HEALTH PLAN INC	7,330	20,476
HEALTH PLUS PHSP INC	6,605	18,754
BLUE CHOICE/BLUE CHOICE OPTIO	6,777	18,338
UNITED HEALTHCARE OF NY INC	6,238	16,127
HLTH INSURANCE PLAN OF GTR NY	7,174	14,433
NEIGHBHD HLTH PROVIDER PHSP	5,482	12,678
HUDSON HEALTH PLAN INC	3,165	9,701
CAPITAL DISTRICT PHYS HLTH PL	3,077	7,832
HEALTHNOW NY INC	1,926	5,812
SYRACUSE PHSP	2,011	5,506
INDEPENDENT HLTH ASSOCIATION	1,886	5,521
MVP HEALTH PLAN, INC	1,754	4,918
AMERIGROUP NEW YORK LLC	1,688	4,866
BUFFALO COMMUNITY HEALTH INC	1,279	4,439
WELLCARE OF NEW YORK INC	1,323	3,478
UB FAMILY MEDICINE	1,764	1,770
NY PRESBY SYS SELECT HLTH SN	1,472	1,466

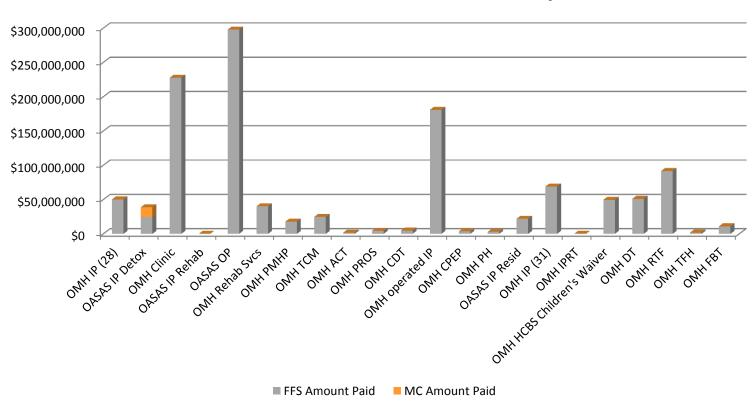
CY 2011 OMH and OASAS Service Spend HARP Population

HARP OMH and OASAS Services Spend



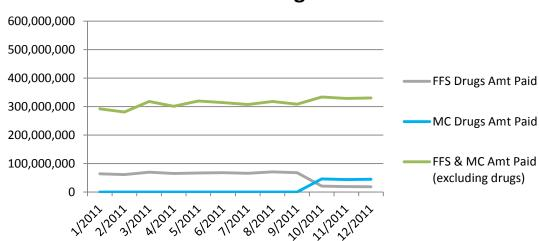
CY 2011 OMH and OASAS Service Spend Non-HARP Population

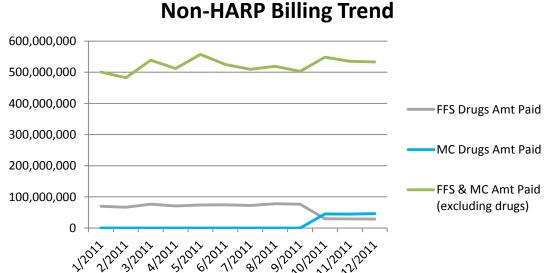
Non-HARP OMH and OASAS Services Spend



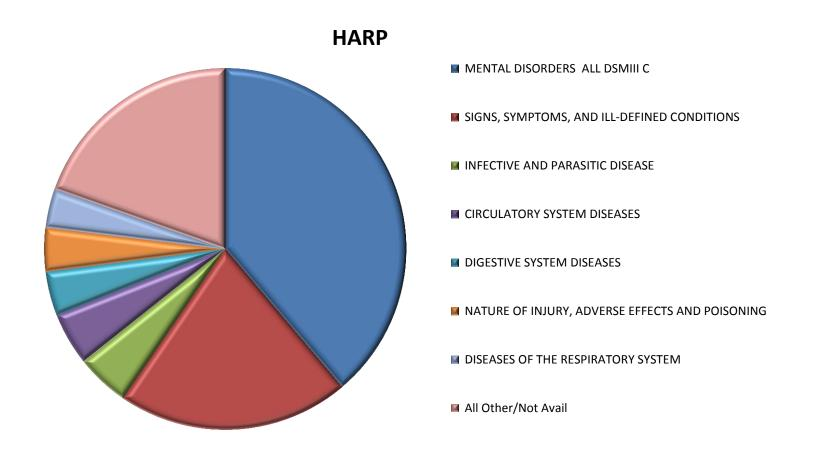
Non-Duals 2011 HARP Spending Trend







2011 HARP Spend by Primary Dx Class



Top 15 Defined Diagnosis HARP and Non HARP

		HARP			non-HARP		
		FFS		FFS and MC			FFS and MC
Primary Diagnosis		Recips	MC Recips	Amount Paid	FFS Recips	MC Recips	Amount Paid
29570	SCHIZOAFFECTIVE DISORDER, UNSPECIFIED	17,672	5,960	\$159,328,334	5,843	2,370	\$41,280,139
29530	PARANOID TYPE SCHIZOPHRENIA, UNSPECIFIED	12,105	3,903	\$105,044,651	3,012	1,382	\$19,648,775
042	HUMAN IMMUNODEFICIENCY VIRUS HIV DISEA	6,505	4,781	\$104,316,782	7,379	5,480	\$90,040,040
30391	OTHER AND UNSPECIFIED ALCOHOL DEPENDENCE	10,336	3,666	\$81,159,216	2,867	1,346	\$8,391,289
30400	OPIOID TYPE DEPENDENCE, UNSPECIFIED	15,722	5,095	\$69,298,004	31,601	9,662	\$124,330,964
30390	OTHER AND UNSPECIFIED ALCOHOL DEPENDENCE	17,195	7,126	\$62,106,215	25,269	10,366	\$51,305,194
311	DEPRESSIVE DISORDER, NOT ELSEWHERE CLASS	21,096	14,599	\$58,204,609	39,244	27,589	\$65,863,232
29590	UNSPECIFIED SCHIZOPHRENIA, UNSPECIFIED	8,387	4,266	\$55,211,888	2,809	1,195	\$22,356,517
2989	UNSPECIFIED PSYCHOSIS	9,787	8,452	\$51,700,492	9,113	6,951	\$47,039,972
29181	ALCOHOL WITHDRAWAL	5,872	3,188	\$41,482,049	1,814	640	\$8,039,806
30401	OPIOID TYPE DEPENDENCE, CONTINUOUS	6,452	2,683	\$40,322,503	4,112	3,177	\$11,914,195
29534	PARANOID TYPE SCHIZOPHRENIA, CHRONIC WIT	2,545	634	\$34,719,342	517	258	\$5,289,405
29574	SCHIZOAFFECTIVE DISORDER, CHRONIC WITH A	2,226	549	\$33,160,450	368	146	\$4,417,911
29680	BIPOLAR DISORDER, UNSPECIFIED	9,063	5,209	\$32,545,953	10,469	6,293	\$66,066,971
29634	MAJOR DEPRESSIVE AFFECTIVE DISORDER, REC	7,837	2,255	\$29,780,455	4,412	2,893	\$13,514,406