

Print Summary

Print All

Achievement Value (AV) Scorecard Refuah Community Health Collaborative

	PPS Information				
Quarter	DY1, Q3 October 1, 2015 - December 31, 2015				
PPS	Refuah Community Health Collaborative				
PPS Number	20				

	Achiev	ement Value (AV) Scorecard	Summary					
	AV Data				Payment Data				
Project Link (click on the purple link below to access each individual project report)	AVs Available	AVs Awarded	AV Adjustment	Net AVs Awarded	Payment Available	Payment Earned	High Performance Funds	Total Payment Earned	
Domain I - Organizational (All Projects)	5.00	5.00	0.00	5.00	Organizat	-	e embedded w payment	ithin each	
2.a.i	20.00	20.00	0.00	20.00	\$-	\$-	\$-	\$-	
2.a.ii	20.00	20.00	0.00	20.00	\$-	\$-	\$-	\$-	
2.c.i	20.00	20.00	0.00	20.00	\$-	\$-	\$ -	\$-	
3.a.i	16.00	16.00	0.00	16.00	\$-	\$-	\$-	\$-	
3.a.ii	16.00	16.00	0.00	16.00	\$-	\$-	\$-	\$-	
3.a.iii	16.00	16.00	0.00	16.00	\$-	\$-	\$-	\$-	
4.b.i	14.00	14.00	0.00	14.00	\$-	\$ -	\$ -	\$-	
AV Adjustments (Column F)									
Total	122.00	122.00	0.00	122.00	\$-	\$-	\$-	\$-	



Save & Return

Print

Achievement Value (AV) Scorecard DY1, Q3 October 1, 2015 - December 31, 2015 Refuah Community Health Collaborative - Domain 1 Organizational AVs

Do	main I Organizati	onal Scoresheet				
Domain I Organizational	Review Status	AVs Available	AVs Awarded	Adjustments	Net AVs	AV
Workforce Strategy	Complete	1.00	1.00	0.00	1.00	100%
Section 01 - Budget	Complete	1.00	1.00	0.00	1.00	100%
Section 02 - Governance	Complete	1.00	1.00	0.00	1.00	100%
Section 03 - Financial Sustainability	Complete	1.00	1.00	0.00	1.00	100%
Section 04 - Cultural Competency & Health Literacy	Complete	1.00	1.00	0.00	1.00	100%
Section 05 - IT Systems and Processes	Complete	N/A	N/A	N/A	N/A	N/A
Section 06 - Performance Reporting	Complete	N/A	N/A	N/A	N/A	N/A
Section 07 - Practitioner Engagement	Complete	N/A	N/A	N/A	N/A	N/A
Section 08 - Population Health Management	Complete	N/A	N/A	N/A	N/A	N/A
Section 09 - Clinical Integration	Complete	N/A	N/A	N/A	N/A	N/A
Section 10 - General Project Reporting	Complete	N/A	N/A	N/A	N/A	N/A
Total	Complete	5.00	5.00	0.00	5.00	100%

Net Organizational AVs Awarded: 5 out of 5

Hide Reviewer Comments

	Workforce Strategy								
Process Measure	AV Driving	Milestone	Required Due Date	Committed Due Date	Milestone Status	Reviewer Status	AV Awarde		
Workforce Strategy									
Budget Jpdates									
			1			1			
		 Define target workforce state (in line with DSRIP program's goals) 	N/A Page	2 N/A	In Process	Pass & Ongoing			



Save & Return		eturn	Ac			DY1, Q3 October 1, 2015 - Dec	
	Print			Refuan Co	ommunity Health	Collaborative - Domain 1 Org	aniza
]
		2. Create a workforce transition roadma for achieving defined target workforce	n/A	N/A	In Process	Pass & Ongoing	
Additional Workforce Strategy Budget Jpdates (non AV- driving)	•	 Perform detailed gap analysis between current state assessment of workforce and projected future state 	en N/A	N/A	In Process	Pass & Ongoing	
		4. Produce a compensation and benefit analysis, covering impacts on both retrained and redeployed staff, as well a new hires, particularly focusing on full a partial placements	s N/A	N/A	In Process	Pass & Ongoing	
		5. Develop training strategy	N/A	N/A	In Process	Pass & Ongoing	
		Major Risks to Implementation & Risk Mitigation Strategies	N/A	N/A	In Process	Pass & Ongoing	
		Major Dependencies on Organizational Workstreams	N/A	N/A	In Process	Pass & Ongoing	
		Roles and Responsibilities	N/A	N/A	In Process	Pass & Ongoing	
dditional Vorkforce							
Strategy Fopic Areas		Key Stakeholders	N/A	N/A	In Process	Pass & Ongoing	
opic Aleas			Page	2 3			




Save &	Return Achievement Value (AV) Scorecard DY1, Q3 October 1, 2015 - Dec				
Pr	int		Refuah Co	mmunity Health	Collaborative - Domain 1 Org
	IT Expectations	N/A	N/A	In Process	Pass & Ongoing
	Drogross Doporting	NI/A	N/A		Dass & Opgoing
	Progress Reporting	N/A	N/A	In Process	Pass & Ongoing
		Total			

			Section 01 -	Budget			
Process Measure	AV Driving	Milestone	Required Due Date	Committed Due Date	Milestone Status	Reviewer Status	AV Awarde
		Module 1.1 - PPS Budget Report (Baseline)	Ongoing	N/A	Completed	Pass & Complete	
		Module 1.2 - PPS Budget Report (Quarterly	Ongoing	N/A	In Process	Pass & Ongoing	
Quarterly							
Project Reports,		Module 1.3 - PPS Flow of Funds (Baseline)	Ongoing	N/A	Completed	Pass & Complete	
Project Budget and							1
Flow of Funds		Module 1.4 - PPS Flow of Funds (Quarterly)	Ongoing	N/A	In Process	Pass (with Exception) & Ongoing	
		The amounts and percentages reported in t percentages reported in MAPP. Please upda DY1, Q4 reporting period.	-	-	-		
		Quarterly Progress Reports	N/A	N/A	In Process	Pass & Ongoing	

Page 4






			Section 02 - G	overnance			
Process Measure	AV Driving	Milestone	Required Due Date	Committed Due Date	Milestone Status	Reviewer Status	AV Awarded
		1. Finalize governance structure and sub- committee structure	9/30/2015	9/30/2015	Completed	Pass & Complete	
Governance Structure Updates		2. Establish a clinical governance structure, including clinical quality	12/31/2015	12/31/2015	Completed	Pass & Complete	
		committees for each DSRIP project	12/51/2015	12/31/2013	Completed	Pass & complete	
							1
		3. Finalize bylaws and policies or Committee Guidelines where applicable	9/30/2015	9/30/2015	Completed	Pass & Complete	
				<u> </u>			
Governance		4. Establish governance structure	12/31/2015	12/31/2015	Completed	Pass & Complete	
Process Update		reporting and monitoring processes		<u> </u>			
		5. Finalize community engagement plan,					
		including communications with the public and non-provider organizations (e.g.	N/A	6/30/2016	In Process	Pass & Ongoing	
		schools, churches, homeless services,					
		6. Finalize partnership agreements or contracts with CBOs	N/A	12/31/2015	Completed	Pass & Complete	
Additional							



Save & Return Achievement Value (AV) Scorecard DY1, Q3 October 1, 2015 - December 31, 2015 Refuah Community Health Collaborative - Domain 1 Organizational AVs Print Ацинионан 7. Finalize agency coordination plan Governance aimed at engaging appropriate public Milestones N/A 6/30/2016 In Process Pass & Ongoing N/A sector agencies at state and local levels \bigcirc (non AV-(e.g. local departments of health and driving) 8. Finalize workforce communication and N/A 9/30/2016 In Process Pass & Ongoing engagement plan 9. Inclusion of CBOs in PPS N/A 3/31/2020 Pass & Ongoing In Process Implementation Major Risks to Implementation & Risk N/A N/A Pass & Ongoing In Process Mitigation Strategies Major Dependencies on Organizational N/A N/A In Process Pass & Ongoing Workstreams **Roles and Responsibilities** N/A N/A Pass & Ongoing In Process Additional Governance N/A **Topic Areas** Key Stakeholders N/A N/A Pass & Ongoing In Process \bigcirc N/A N/A Pass & Ongoing IT Expectations In Process \bigcirc N/A Pass & Ongoing **Progress Reporting** N/A In Process

Page 6





		Sec	ction 03 - Financi	al Sustainabili <mark>ty</mark>			
Process Measure	AV Driving	Milestone	Required Due Date	Committed Due Date	Milestone Status	Reviewer Status	AV Awarded
		1. Finalize PPS finance structure, including reporting structure	12/31/2015	12/31/2015	Completed	Pass & Complete	
Financial Stability Update							
		2. Perform network financial health current state assessment and develop financial sustainability strategy to address key issues.	3/31/2016	3/31/2016	In Process	Pass & Ongoing	
		 Finalize Compliance Plan consistent with New York State Social Services Law 363-d 	12/31/2015	12/31/2015	Completed	Pass & Complete	1
							-
PPS Transition	•	 Develop detailed baseline assessment of revenue linked to value-based payment, preferred compensation modalities for different provider-types 	3/31/2016	3/31/2016	In Process	Pass & Ongoing	
to Value							
Based Payment System		5. Finalize a plan towards achieving 90% value-based payments across network by year 5 of the waiver at the latest	12/31/2016	12/31/2016	In Process	Pass & Ongoing	
		6. Put in place Level 1 VBP arrangement for PCMH/APC care and one other care	TBD	N/A	N/A	N/A	
		bundle or subpopulation	Page	7			



Save & Return

Print

Achievement Value (AV) Scorecard DY1, Q3 October 1, 2015 - December 31, 2015 Refuah Community Health Collaborative - Domain 1 Organizational AVs

Additional						
PPS Transition to Value	 7. Contract 50% of care-costs through Level 1 VBPs, and ≥ 30% of these costs through Level 2 VBPs or higher 	TBD	N/A	N/A	N/A	N/A
Based Payment						
System	8. ≥90% of total MCO-PPS payments (in terms of total dollars) captured in at least Level 1 VBPs, and ≥ 70% of total costs	TBD	N/A	N/A	N/A	
	Major Risks to Implementation & Risk Mitigation Strategies	N/A	N/A	In Process	Pass & Ongoing	
	Major Dependencies on Organizational Workstreams	N/A	N/A	In Process	Pass & Ongoing	
	Roles and Responsibilities	N/A	N/A	In Process	Pass & Ongoing	
Additional Financial						- N/A
Stability Topic Areas	Key Stakeholders	N/A	N/A	In Process	Pass & Ongoing	
	IT Expectations	N/A	N/A	In Process	Pass & Ongoing	
	Progress Reporting	N/A	N/A	In Process	Pass & Ongoing	
		Page	0			



1

Save & Return	
Print	

Achievement Value (AV) Scorecard DY1, Q3 October 1, 2015 - December 31, 2015 Refuah Community Health Collaborative - Domain 1 Organizational AVs

Total

		Section 04	- Cultural Compe	tency & Health I	Literacy		
Process Measure	AV Driving	Milestone	Required Due Date	Committed Due Date	Milestone Status	Reviewer Status	AV Awarded
Cultural Competency /Health Literacy		 Finalize cultural competency / health literacy strategy. 	12/31/2015	12/31/2015	Completed	Pass & Complete	
		 Develop a training strategy focused on addressing the drivers of health disparities (beyond the availability of language- appropriate material). 	6/30/2016	6/30/2016	In Process	Pass & Ongoing	1
		Major Risks to Implementation & Risk Mitigation Strategies	N/A	N/A	In Process	Pass & Ongoing	
		Major Dependencies on Organizational Workstreams	N/A	N/A	In Process	Pass & Ongoing	
Additional		Roles and Responsibilities	N/A	N/A	In Process	Pass & Ongoing	
Cultural Competency							N/A
/Health Literacy Topic Areas		Key Stakeholders	N/A	N/A	In Process	Pass & Ongoing	N/A
		IT Expectations	N/A	N/A	In Process	Pass & Ongoing	



Save & Return		Achievement Value (AV) Scorecard DY1, Q3 October 1, 2015 - December 31, 201						
Print				Refuah Co	mmunity Health	n Collaborative - Domain 1 Orga	nizational AVs	
[Progress Report	ng	N/A	N/A N/A In P		Pass & Ongoing	
				Total				1

	Section 05 - IT Systems and Processes										
Process Measure	AV Driving	Milestone	Required Due Date	Committed Due Date	Milestone Status	Reviewer Status	AV Awarded				
		1. Perform current state assessment of IT capabilities across network, identifying any critical gaps, including readiness for data sharing and the implementation of interoperable IT platform(s).	N/A	9/30/2016	9/30/2016 In Process Pass & Ongoing						
IT Systems and Processes		2. Develop an IT Change Management Strategy.	N/A	9/30/2016	In Process	Pass & Ongoing					
		3. Develop roadmap to achieving clinical data sharing and interoperable systems across PPS network	N/A	9/30/2016	In Process	Pass & Ongoing	N/A				
		4. Develop a specific plan for engaging attributed members in Qualifying Entities	N/A	9/30/2016	In Process	Pass & Ongoing					
		Develop a data security and confidentiality plan.	N/A	6/30/2016	In Process	Pass & Ongoing					
		Major Risks to Implementation & Risk Mitigation Strategies	N/A	N/A	In Process	Pass & Ongoing					



Save & Return

New York State Department of Health Delivery System Reform Incentive Payment (DSRIP) Program

Achievement Value (AV) Scorecard DY1, Q3 October 1, 2015 - December 31, 2015

Refuah Community Health Collaborative - Domain 1 Organizational AVs Print Major Dependencies on Organizational N/A N/A Pass & Ongoing In Process Workstreams Additional IT Systems Roles and Responsibilities N/A N/A Pass & Ongoing In Process \bigcirc and N/A Processes Topic Areas Pass & Ongoing Key Stakeholders N/A N/A In Process \bigcirc N/A Progress Reporting N/A In Process Pass & Ongoing \bigcirc Total 0

		Sec	ction 06 - Perforn	nance Reporting			
Process Measure	AV Driving	Milestone	Required Due Date	Committed Due Date	Milestone Status	Reviewer Status	AV Awarded
Performanc e Reporting	•	1. Establish reporting structure for PPS- wide performance reporting and communication.	N/A	9/30/2016	In Process Pass & Ongoing		N/A
		 Develop training program for organizations and individuals throughout the network, focused on clinical quality and performance reporting. 	N/A	9/30/2016	In Process	Pass & Ongoing	N/A
		Major Risks to Implementation & Risk Mitigation Strategies	N/A Page :	N/A	In Process	Pass & Ongoing	



Sa	ave & Re	eturn	Achievement Value (AV) Scorecard DY1, Q3 October 1, 2015 - Decen Refuah Community Health Collaborative - Domain 1 Organ							
	Print			Refuah Co	mmunity Health	Collaborative - Domain 1 Orgo				
		Major Dependencies on Organizational Workstreams	N/A	N/A	In Process	Pass & Ongoing				
		Roles and Responsibilities	N/A	N/A	In Process	Pass & Ongoing				
Additional Performanc				1						
e Reporting Topic Areas	•	Key Stakeholders	N/A	N/A	In Process	Pass & Ongoing				
			1	1						
		IT Expectations	N/A	N/A	In Process	Pass & Ongoing				
			1	I						
		Progress Reporting	N/A	N/A	In Process	Pass & Ongoing				
			Total							

	Section 07 - Practitioner Engagement								
Process Measure	AV Driving	Milestone	Required Due Date	Committed Due Date	Milestone Status	Reviewer Status	AV Awarded		
		1. Develop Practitioners communication and engagement plan.	N/A	3/31/2016	In Process	Pass & Ongoing			
Practitioner Engagement	•	2. Develop training / education plan targeting practioners and other professional groups, designed to educate them about the DSRIP program and your PPS-specific quality improvement agenda.	N/A Page :	9/30/2016	In Process	Pass & Ongoing	N/A		



Sa	ave & Re	eturn	Achievement Value (AV) Scorecard DY1, Q3 October 1, 2015 - December 3 Refuah Community Health Collaborative - Domain 1 Organization							
	Print			Refuah Co	mmunity Health	i Collaborative - Domain 1 Orga	nizational AVs			
		Major Risks to Implementation & Risk Mitigation Strategies	N/A	N/A	In Process	Pass & Ongoing				
		Major Dependencies on Organizational Workstreams	N/A	N/A	In Process	Pass & Ongoing				
		Roles and Responsibilities	N/A	N/A	In Process	Pass & Ongoing				
Additional Practitioner							N/A			
Engagement Topic Areas		Key Stakeholders	N/A	N/A	In Process	Pass & Ongoing				
					1					
		IT Expectations	N/A	N/A	In Process	Pass & Ongoing				
			I							
		Progress Reporting	N/A	N/A	In Process	Pass & Ongoing				
			Total				0			

Section 08 - Population Health Management										
Process Measure	AV Driving	Milestone	Required Due Date	Committed Due Date	Milestone Status	Reviewer Status	AV Awarded			
		 Develop population health management roadmap. 	N/A	12/31/2016	In Process	Pass & Ongoing	N/A			
Population							N/A			



Save & Return

Print

Achievement Value (AV) Scorecard DY1, Q3 October 1, 2015 - December 31, 2015 Refuah Community Health Collaborative - Domain 1 Organizational AVs

Health		2. Finalize PPS-wide bed reduction plan.	N/A	3/31/2016	In Process	Pass & Ongoing					
						1	N/A				
		Major Risks to Implementation & Risk Mitigation Strategies	N/A	N/A	In Process	Pass & Ongoing					
	•	Major Dependencies on Organizational Workstreams	N/A	N/A	In Process	Pass & Ongoing					
		Roles and Responsibilities	N/A	N/A	In Process	Pass & Ongoing					
Additional Population											
Health Topic Areas		Key Stakeholders	N/A	N/A	In Process	Pass & Ongoing	N/A				
		IT Expectations	N/A	N/A	In Process	Pass & Ongoing					
						1					
		Progress Reporting	N/A	N/A	In Process	Pass & Ongoing					
			Total				0				

Section 09 - Clinical Integration									
Process Measure	Milestone			Committed Due Date	Milestone Status	Reviewer Status	AV Awarded		
		 Perform a clinical integration 'needs assessment'. 	N/A	9/30/2016	In Process	Pass & Ongoing	N/A		



Save & Return		eturn	Achievement Value (AV) Scorecard DY1, Q3 October 1, 2015 - December Refuah Community Health Collaborative - Domain 1 Organizat							
	Print			Refuah Co	mmunity Health	i Collaborative - Domain 1 Orga	inizational AVs			
Clinical			-	-			N/ A			
Integration		2. Develop a Clinical Integration strategy.	N/A	9/30/2016	In Process	Pass & Ongoing	N/A			
		Major Risks to Implementation & Risk Mitigation Strategies	N/A	N/A	In Process	Pass & Ongoing				
		Major Dependencies on Organizational Workstreams	N/A	N/A	In Process	Pass & Ongoing				
		Roles and Responsibilities	N/A	N/A	In Process	Pass & Ongoing				
Additional Clinical							N/A			
Integration Topic Areas		Key Stakeholders	N/A	N/A	In Process	Pass & Ongoing	19/7			
		IT Expectations	N/A	N/A	In Process	Pass & Ongoing				
		Progress Reporting	N/A	N/A	In Process	Pass & Ongoing				
			Total				0			



Save & Return	
Print	

Achievement Value (AV) Scorecard DY1, Q3 October 1, 2015 - December 31, 2015 Refuah Community Health Collaborative AV Adjustments

AV Adjustment Scoresheet									
	AVs Per	Total	Total AVs	Total AVs	Awarded	led Adjusted Net		AVs Awarded	
Adjustment	Project	Projects	Available	Net	Percentage	Aujusteu AVs	Net		
	Project	Selected	Available	Awarded	AV	AVS	Awarded	Percentage AV	
Organizational Adjustments (applied to all projects)	5.00	7.00	35.00	35.00	100%	0.00	35.00	100%	
Project Adjustments (applied to one project only)	Various	7.00	87.00	87.00	100%	0.00	87.00	100%	
Total	122.00	122.00	100%	0.00	122.00	100%			

Hi	de Reviewer Comments	Organizational Project Adjustments
		No AV Adjustments
		Please note that there are no AV adjustments for Refuah Community Health Collaborative in DY1, Q3



Save & Return

Print

Achievement Value (AV) Scorecard DY1, Q3 October 1, 2015 - December 31, 2015 Refuah Community Health Collaborative - Project 2.a.i

	Project Snapshot	Payment Snapshot	
Project Domain	System Transformation Projects (Domain 2)	Payment Available (DY1)	\$ 746,554.71
Project ID	2.a.i	DY1 Initial Payment	\$ 447,932.83
	Create an Interneted Delivery Cystem forward on	DY1 Q2 Payment Earned	\$ 149,310.94
Droject Title	Create an Integrated Delivery System focused on Evidence Based Medicine and Population Health	DY1 Payment Not Earned to Date	\$ (0.00)
Project Title		DY1 Funding Remaining	\$ 149,310.94
	Management	Funding Available for Distribution DY1Q3	\$ -

			2.a.i Score	sheet						
Domain	Component	Review Status	AVs Available	Net AVs Awarded	Percentage AV	Domain Funding % (DY1)	Domain Funding % (DY1, Q3)	Payment Available (\$)	Net Payment Earned (\$)	
	Domain 1 Organizational	Complete	5.00	5.00	100%	80%				
Domain 1	Project Implementation Speed	N/A	0.00	0.00	0%		0%	-	-	
	Patient Engagement Speed	N/A	0.00	0.00	0%					
	Domain 1 Subtotal		5.00	5.00	100%	80%	0%	-	-	
Domain 2	Domain 2 Pay for Reporting (P4R)	Complete	15.00	15.00	100%	20%	0%	-	-	
Domain 2	Domain 2 Pay for Performance (P4P)	N/A	N/A	N/A	N/A	0%	0%	-	-	
	Domain 2 Subtotal		15.00	15.00	100%	20%	0%	-	-	
	Total	Complete	20.00	20.00	100%	100%	0%	-	-	

Total Project 2.a.i AVs Awarded: 20 out of 20

Hide Reviewer Comments

	Domain 1 Project Milestones - Project 2.a.i										
AV Driving	Project Requirement and Metric/Deliverable	Required Due Date	Committed Due Date	Milestone Status	Reviewer Status	AVs Awarded					
	Module 1 - Major risks to implementation and mitigation strategies	Ongoing	N/A	In Process	Pass & Ongoing	N/A					
Total	Page 1	7				0.00					



Save & Return Print Achievement Value (AV) Scorecard DY1, Q3 October 1, 2015 - December 31, 2015 Refuah Community Health Collaborative - Project 2.a.i

	Domain 1 Project Prescribed	Milestones - I	Project 2.a.i			
V Driving		Required Due Date	Committed Due Date	Milestone Status	Reviewer Status	AVs Awarde
	1. All PPS providers must be included in the Integrated Delivery System. The IDS should include all medical, behavioral, post-acute, long-term care, and community-based service providers within the PPS network; additionally, the IDS structure must include payers and social service organizations, as necessary to support its strategy.	3/31/2018	3/31/2018	In Process	Pass & Ongoing	N/A
	 Utilize partnering HH and ACO population health management systems and capabilities to implement the PPS' strategy towards evolving into an IDS. 	3/31/2017	3/31/2017	In Process	Pass & Ongoing	N/A
	3. Ensure patients receive appropriate health care and community support, including medical and behavioral health, post-acute care, long term care and public health services.	3/31/2017	3/31/2017	In Process	Pass & Ongoing	N/A
	4. Ensure that all PPS safety net providers are actively sharing EHR systems with local health information exchange/RHIO/SHIN-NY and sharing health information among clinical partners, including directed exchange (secure messaging), alerts and patient record look up, by the end of Demonstration Year (DY) 3.	3/31/2018	3/31/2018	In Process	Pass & Ongoing	N/A
		•				
	5. Ensure that EHR systems used by participating safety net providers meet Meaningful Use and PCMH Level 3 standards and/or APCM by the end of Demonstration Year 3.	3/31/2018	3/31/2018	In Process	Pass & Ongoing	N/A
	6. Perform population health management by actively using EHRs and other IT platforms, including use of targeted patient registries, for all participating safety net providers.	3/31/2017	3/31/2017	In Process	Pass & Ongoing	N/A
	Page 1	8				



Save & Return Print

Achievement Value (AV) Scorecard DY1, Q3 October 1, 2015 - December 31, 2015 Refuah Community Health Collaborative - Project 2.a.i

Total					0.00
and culturally competent community-based organizations, as					
11. Engage patients in the integrated delivery system through outreach and navigation activities, leveraging community health workers, peers,	3/31/2020	3/31/2020	In Process	Pass & Ongoing	N/A
aligning provider compensation to patient outcomes.	3/31/2018	3/31/2018	In Process	Pass & Ongoing	N/A
 10. Re-enforce the transition towards value-based payment reform by	2/24/2040	2/24/2010		Dass & Ongoing	
9. Establish monthly meetings with Medicaid MCOs to discuss utilization trends, performance issues, and payment reform.	3/31/2017	3/31/2017	In Process	Pass & Ongoing	N/A
	1				
8. Contract with Medicaid Managed Care Organizations and other payers, as appropriate, as an integrated system and establish value-based payment arrangements.	3/31/2018	3/31/2018	In Process	Pass & Ongoing	N/A
participating PCPs, expand access to primary care providers, and meet EHR Meaningful Use standards by the end of DY 3.	3/31/2018	3/31/2018	In Process	Pass & Ongoing	N/A
7. Achieve 2014 Level 3 PCMH primary care certification and/or meet state-determined criteria for Advanced Primary Care Models for all					

	Domain 2 Pay for Performance and Pay for Reporting - Project 2.a.i (all Milestones are P4R in DY1)								
AV Driving	Measure	Reviewer Status	AVs Awarded						
	Adult Access to Preventive or Ambulatory Care - 20 to 44 years	Pass & Ongoing	0.3333333						
	Adult Access to Preventive or Ambulatory Care - 45 to 64 years	Pass & Ongoing	0.3333333						




Save & Return Print

Achievement Value (AV) Scorecard DY1, Q3 October 1, 2015 - December 31, 2015 Refuah Community Health Collaborative - Project 2.a.i

Adult Access to Preventive or Ambulatory Care - 65 and older	Pass & Ongoing	0.3333333
CAHPS Measures - Care Coordination with provider up-to-date about care received from other providers	Pass & Ongoing	1
Children's Access to Primary Care- 12 to 24 months	Pass & Ongoing	0.25
Children's Access to Primary Care- 25 months to 6 years	Pass & Ongoing	0.25
Children's Access to Primary Care- 7 to 11 years	Pass & Ongoing	0.25
Children's Access to Primary Care- 12 to 19 years	Pass & Ongoing	0.25
Getting Timely Appointments, Care and information (Q6, 8, 10, and 12)	Pass & Ongoing	0.5
Helpful, Courteous, and Respectful Office Staff (Q24 and 25)	Pass & Ongoing	0.5
H-CAHPS – Care Transition Metrics	Pass & Ongoing	1
Medicaid Spending on ER and Inpatient Services ± Page 20	Pass & Ongoing	1



Save & Return	Achievement Value (AV) Scorecard DY1, Q		
Print	Rejuan Commu	nity Health Collaborative -	Project 2.a.i
Medicaid spending on Primar	y Care and community based behavioral health care	Pass & Ongoing	1
PDI 90– Composite of all mea	asures +/-	Pass & Ongoing	1
Percent of eligible providers v able to participate in bidirect	with participating agreements with RHIOs, meeting Meaningful Use criteria and ional exchange	Pass & Ongoing	1
Percent of PCP meeting PCMI	H (NCQA) or Advance Primary Care (SHIP) standards	Pass & Ongoing	1
Percent of total Medicaid pro reimbursement	vider reimbursement received through sub-capitation or other forms of non-FFS	Pass & Ongoing	1
Potentially Avoidable Emerge	ency Room Visits	Pass & Ongoing	1
Potentially Avoidable Readmi	issions	Pass & Ongoing	1
PQI 90 – Composite of all me	asures +/-	Pass & Ongoing	1
Primary Care - Length of Rela	tionship - Q3	Pass & Ongoing	0.5





Save & Return Print Achievement Value (AV) Scorecard DY1, Q3 October 1, 2015 - December 31, 2015 Refuah Community Health Collaborative - Project 2.a.ii

	Project Snapshot	Payment Snapshot	
Project Domain	System Transformation Projects (Domain 2)	Payment Available (DY1)	\$ 489,610.16
Project ID	2.a.ii	DY1 Initial Payment	\$ 293,766.09
	Increase Cartification of Drimony Care Drastitioners	DY1 Q2 Payment Earned	\$ 97,922.03
	Increase Certification of Primary Care Practitioners	DY1 Payment Not Earned to Date	\$ 0.00
Project Title	with PCMH Certification and/or Advanced Primary Care Models (as developed under the New York	DY1 Funding Remaining	\$ 97,922.03
	State Health Innovation Plan (SHIP))	Funding Available for Distribution DY1Q3	\$ -

			2.a.ii Score	esheet					
Domain Component Re		Review Status	AVs Available	Net AVs Awarded	Percentage AV	Domain Funding % (DY1)	Domain Funding % (DY1, Q3)	Payment Available (\$)	Net Payment Earned (\$)
	Domain 1 Organizational	Complete	5.00	5.00	100%		0% 0%		
Domain 1	Project Implementation Speed	N/A	0.00	0.00	0%	80%		-	-
	Patient Engagement Speed	Complete	0.00	0.00	0%				
	Domain 1 Subtotal		5.00	5.00	100%	80%	0%	-	-
Domain 2	Domain 2 Pay for Reporting (P4R)	Complete	15.00	15.00	100%	20%	0%	-	-
Domain 2	Domain 2 Pay for Performance (P4P	N/A	N/A	N/A	N/A	0%	0%	-	-
	Domain 2 Subtotal		15.00	15.00	100%	20%	0%	-	-
	Total Complete			20.00	100%	100%	0%	-	-

Total Project 2.a.ii AVs Awarded: 20 out of 20

Hide Reviewer Comments

	Domain 1 Project Milestones - Project 2.a.ii										
AV Driving	Project Requirement and Metric/Deliverable	Required Due Date	Committed Due Date	Milestone Status	Reviewer Status	AVs Awarded					
	Module 1 - Major risks to implementation and mitigation strategies	Ongoing	N/A	In Process	Pass & Ongoing	N/A					
			·								



Save & Return Achievement Value (AV) Scorecard DY1, Q3 October 1, 2015 - December Refuah Community Health Collaborative - Pro							
Print		кеј		ty Health Conaborative - F	270ject 2.a.n		
Module 3 - Patient Engagement Speed	Ongoing	N/A	Not Started	Pass & Ongoing	N/A		
Total							

	Domain 1 Project Prescribed	Milestones - I	Project 2.a.ii			
AV Driving	Project Requirement and Metric/Deliverable	Required Due Date	Committed Due Date	Milestone Status	Reviewer Status	AVs Awarded
	1. Ensure that all participating PCPs in the PPS meet NCQA 2014 Level 3 PCMH accreditation and/or meet state-determined criteria for Advanced Primary Care Models by the end of DSRIP Year 3.	3/31/2018	3/31/2018	In Process	Pass & Ongoing	N/A
	2. Identify a physician champion with knowledge of PCMH/APCM implementation for each primary care practice included in the project.	3/31/2017	3/31/2017	In Process	Pass & Ongoing	N/A
•	3. Identify care coordinators at each primary care site who are responsible for care connectivity, internally, as well as connectivity to care managers at other primary care practices.	3/31/2017	3/31/2017	In Process	Pass & Ongoing	N/A
•	4. Ensure all PPS safety net providers are actively sharing EHR systems with local health information exchange/RHIO/SHIN-NY and sharing health information among clinical partners, including direct exchange (secure messaging), alerts and patient record look up by the end of Demonstration Year (DY) 3.	3/31/2018	3/31/2018	In Process	Pass & Ongoing	N/A
	5. Ensure that EHR systems used by participating safety net providers meet Meaningful Use and PCMH Level 3 standards and/or APCM by the end of Demonstration Year 3.	3/31/2018	3/31/2018	In Process	Pass & Ongoing	N/A
•	Page 2	24				



Save & Return Achievement Value (AV) Scorecard DY1, Q3 October 1, 2015 - December 31, 2015 Refuah Community Health Collaborative - Project 2.a.ii Print 6. Perform population health management by actively using EHRs and Pass & Ongoing N/A other IT platforms, including use of targeted patient registries, for all 3/31/2017 3/31/2017 In Process participating safety net providers. 7. Ensure that all staff are trained on PCMH or Advanced Primary Care models, including evidence-based preventive and chronic disease 12/31/2016 12/31/2016 In Process Pass & Ongoing N/A management. 8. Implement preventive care screening protocols including behavioral health screenings (PHQ-2 or 9 for those screening positive, SBIRT) for all 3/31/2017 3/31/2017 Pass & Ongoing N/A In Process patients to identify unmet needs. A process is developed for assuring referral to appropriate care in a timely manner. 9. Implement open access scheduling in all primary care practices. 3/31/2018 3/31/2018 In Process Pass & Ongoing N/A Total 0.00

	Domain 2 Pay for Performance and Pay for Reporting - Project 2.a.ii (all Milestones are P4R in DY1)								
AV Driving	Measure	Reviewer Status	AVs Awarded						
	Adult Access to Preventive or Ambulatory Care - 20 to 44 years	Pass & Ongoing	0.3333333						
	Adult Access to Preventive or Ambulatory Care - 45 to 64 years	Pass & Ongoing	0.3333333						
	Adult Access to Preventive or Ambulatory Care - 65 and older	Pass & Ongoing	0.3333333						
	Page 25								



Save & Return

Print

Achievement Value (AV) Scorecard DY1, Q3 October 1, 2015 - December 31, 2015 Refuah Community Health Collaborative - Project 2.a.ii

CAHPS Measures - Care Coordination with provider up-to-date about care received from other providers	Pass & Ongoing	1
Children's Access to Primary Care- 12 to 19 years	Pass & Ongoing	0.25
Children's Access to Primary Care- 12 to 24 months	Pass & Ongoing	0.25
Children's Access to Primary Care- 25 months to 6 years	Pass & Ongoing	0.25
Children's Access to Primary Care- 7 to 11 years	Pass & Ongoing	0.25
Getting Timely Appointments, Care and information (Q6, 8, 10, and 12)	Pass & Ongoing	0.5
Helpful, Courteous, and Respectful Office Staff (Q24 and 25)	Pass & Ongoing	0.5
H-CAHPS – Care Transition Metrics	Pass & Ongoing	1
Medicaid Spending on ER and Inpatient Services ±	Pass & Ongoing	1



Save	&	Return	
	Pri	int	

Achievement Value (AV) Scorecard DY1, Q3 October 1, 2015 - December 31, 2015 Refuah Community Health Collaborative - Project 2.a.ii

Medicaid spending on Primary Care and community based behavioral health care	Pass & Ongoing	1
PDI 90– Composite of all measures +/-	Pass & Ongoing	1
Percent of eligible providers with participating agreements with RHIOs, meeting Meaningful Use criteria and able to participate in bidirectional exchange	Pass & Ongoing	1
Percent of PCP meeting PCMH (NCQA) or Advance Primary Care (SHIP) standards	Pass & Ongoing	1
Percent of total Medicaid provider reimbursement received through sub-capitation or other forms of non-FFS reimbursement	Pass & Ongoing	1
Potentially Avoidable Emergency Room Visits	Pass & Ongoing	1
Potentially Avoidable Readmissions	Pass & Ongoing	1
PQI 90 – Composite of all measures +/-	Pass & Ongoing	1
 Primary Care - Length of Relationship - Q3	Pass & Ongoing	0.5
 Dage 27		

NEW YORK STATEDepartment of HealthMedicaid Redesign TeamNew York State Department of Hea Delivery System Reform Incentive Payment (DSRIP) Program						
Save & Return Achievement Value (AV) Scorecard DY1, Q3 October 1, 2015 - December Print Refuah Community Health Collaborative - Print						
Primary Care - Usual Source of Care - Q2		Pass & Ongoing	0.5			
	Total		15.00			



Save & Return Print Achievement Value (AV) Scorecard DY1, Q3 October 1, 2015 - December 31, 2015 Refuah Community Health Collaborative - Project 2.c.i

Project Snapshot			Payment Snapshot					
Project Domain	System Transformation Projects (Domain 2)		Payment Available (DY1)	\$	490,582.69			
Project ID	2.c.i		DY1 Initial Payment	\$	294,349.61			
	To develop a community based health payigation		DY1 Q2 Payment Earned	\$	98,116.54			
Droject Title	To develop a community based health navigation service to assist patients to access healthcare services efficiently		DY1 Payment Not Earned to Date	\$	-			
Project Title		DY1 Funding Remaining	\$	98,116.54				
		Funding Available for Distribution DY1Q3	\$	-				

	2.c.i Scoresheet																	
Domain	Component	Review Status	AVs Available	Net AVs Awarded	Percentage AV	Domain Funding % (DY1)	Domain Funding % (DY1, Q3)	Payment Available (\$)	Net Payment Earned (\$)									
	Domain 1 Organizational	Complete	5.00	5.00	100%	80%	80% 0%											
Domain 1	Project Implementation Speed	N/A	0.00	0.00	0%			0%	-	-								
	Patient Engagement Speed	Complete	0.00	0.00	0%													
	Domain 1 Subtotal		5.00	5.00	100%	80%	0%	-	-									
Domain 2	Domain 2 Pay for Reporting (P4R)	Complete	15.00	15.00	100%	20%	0%	-	-									
Domain 2	Domain 2 Pay for Performance (P4P	N/A	N/A	N/A	N/A	0%	0%	-	-									
	Domain 2 Subtotal		15.00	15.00	100%	20%	0%	-	-									
	Total	Complete	20.00	20.00	100%	100%	0%	-	-									

Total Project 2.c.i AVs Awarded: 20 out of 20

Hide Reviewer Comments

	Domain 1 Project Milestones - Project 2.c.i									
AV Driving	Project Requirement and Metric/Deliverable	Required Due Date	Committed Due Date	Milestone Status	Reviewer Status	AVs Awarded				
	Module 1 - Major risks to implementation and mitigation strategies	Ongoing	N/A	In Process	Pass & Ongoing	N/A				
	Page 2	9								



Save & Return

New York State Department of Health Delivery System Reform Incentive Payment (DSRIP) Program

Refuah Community Health Collaborative - Project 2.c.i

Achievement Value (AV) Scorecard DY1, Q3 October 1, 2015 - December 31, 2015

	Print					
	Module 3 - Patient Engagement Speed	Ongoing	N/A	Not Started	Pass & Ongoing	N/A
	Total					0.00
	Domain 1 Project Prescribed		Project 2.c.i			
AV Driving	Project Requirement and Metric/Deliverable	Required Due Date	Committed Due Date	Milestone Status	Reviewer Status	AVs Awarde
	1. Create community-based health navigation services, with the goal of assisting patients in accessing healthcare services efficiently.	3/31/2018	3/31/2018	In Process	Pass & Ongoing	N/A
			-			-
	2. Develop a community care resource guide to assist the community resources and ensure compliance with protocols, under direction from a collaborating program oversight group of medical/behavioral health, community nursing, and social support services providers.	3/31/2017	3/31/2017	In Process	Pass & Ongoing	N/A
	3. Recruit for community navigators, ideally spearheaded by residents in the targeted area to ensure community familiarity.	3/31/2017	3/31/2017	In Process	Pass & Ongoing	N/A
	4. Resource appropriately for the community navigators, evaluating placement and service type.	3/31/2017	3/31/2017	In Process	Pass & Ongoing	N/A
	5. Provide community navigators with access to non-clinical resources, such as transportation and housing services.	3/31/2017	3/31/2017	In Process	Pass & Ongoing	N/A
	6. Establish case loads and discharge processes to ensure efficiency in					
	the system for community navigators who are following patients longitudinally.	3/31/2017	3/31/2017	In Process	Pass & Ongoing	N/A




Save & Return Print

Achievement Value (AV) Scorecard DY1, Q3 October 1, 2015 - December 31, 2015 Refuah Community Health Collaborative - Project 2.c.i

7. Market the availability of community-based navigation services.	3/31/2017	3/31/2017	In Process	Pass & Ongoing	N/A	
8. Use EHRs and other technical platforms to track all patients engaged in the project.	3/31/2017	3/31/2017	In Process	Pass & Ongoing	N/A	
Total						

	Domain 2 Pay for Performance and Pay for Reporting - Project 2.c.i (all Milestones are P4R	in DY1)		
AV Driving	Measure	Reviewer Status	AVs Awarded	
	Adult Access to Preventive or Ambulatory Care - 20 to 44 years	Pass & Ongoing	0.3333333	
	Adult Access to Preventive or Ambulatory Care - 45 to 64 years	Pass & Ongoing	0.3333333	
	Adult Access to Preventive or Ambulatory Care - 65 and older	Pass & Ongoing	0.3333333	
	CAHPS Measures - Care Coordination with provider up-to-date about care received from other providers	Pass & Ongoing	1	
	Children's Access to Primary Care- 12 to 19 years	Pass & Ongoing	0.25	
	Children's Access to Primary Care- 12 to 24 months	Pass & Ongoing	0.25	
	Page 31			





Save & Return

Print

Achievement Value (AV) Scorecard DY1, Q3 October 1, 2015 - December 31, 2015 Refuah Community Health Collaborative - Project 2.c.i

 Children's Access to Primary Care- 25 months to 6 years	Pass & Ongoing	0.25
Children's Access to Primary Care- 7 to 11 years	Pass & Ongoing	0.25
Getting Timely Appointments, Care and information (Q6, 8, 10, and 12)	Pass & Ongoing	0.5
Helpful, Courteous, and Respectful Office Staff (Q24 and 25)	Pass & Ongoing	0.5
H-CAHPS – Care Transition Metrics	Pass & Ongoing	1
Medicaid Spending on ER and Inpatient Services ±	Pass & Ongoing	1
Medicaid spending on Primary Care and community based behavioral health care	Pass & Ongoing	1
PDI 90– Composite of all measures +/-	Pass & Ongoing	1
Percent of eligible providers with participating agreements with RHIOs, meeting Meaningful Use criteria and able to participate in bidirectional exchange	Pass & Ongoing	1



Save & Return Print Achievement Value (AV) Scorecard DY1, Q3 October 1, 2015 - December 31, 2015 Refuah Community Health Collaborative - Project 2.c.i

Total		15.00
 Primary Care - Usual Source of Care - Q2	Pass & Ongoing	0.5
Primary Care - Length of Relationship - Q3	Pass & Ongoing	0.5
		1
 PQI 90 – Composite of all measures +/-	Pass & Ongoing	1
Potentially Avoidable Readmissions	Pass & Ongoing	1
Potentially Avoidable Emergency Room Visits	Pass & Ongoing	1
 Percent of total Medicaid provider reimbursement received through sub-capitation or other forms of non-FFS reimbursement	Pass & Ongoing	1
Percent of PCP meeting PCMH (NCQA) or Advance Primary Care (SHIP) standards	Pass & Ongoing	1



Save & Return Print Achievement Value (AV) Scorecard DY1, Q3 October 1, 2015 - December 31, 2015 Refuah Community Health Collaborative - Project 3.a.i

Project Snapshot			Payment Snapshot					
Project Domain	Project Domain Clinical Improvement Projects (Domain 3) Payment Available (DY1)		Payment Available (DY1)	\$	487,555.13			
Project ID	3.a.i		DY1 Initial Payment	\$	292,533.08			
			DY1 Q2 Payment Earned	\$	97,511.03			
	Integration of primary care and behavioral health		DY1 Payment Not Earned to Date	\$	(0.00)			
Project Title	services		DY1 Funding Remaining	\$	97,511.03			
			Funding Available for Distribution DY1Q3	\$	-			

3.a.i Scoresheet									
Domain	Component	Review Status	AVs Available	Net AVs Awarded	Percentage AV	Domain Funding % (DY1)	Domain Funding % (DY1, Q3)	Payment Available (\$)	Net Payment Earned (\$)
	Domain 1 Organizational	Complete	5.00	5.00	100%		0%	-	
Domain 1	Project Implementation Speed	N/A	0.00	0.00	0%	80%			-
	Patient Engagement Speed	Complete	1.00	1.00	100%				
	Domain 1 Subtotal		6.00	6.00	100%	80%	0%	-	-
Domain 3	Domain 3 Pay for Reporting (P4R)	Complete	10.00	10.00	100%	20%	0%	-	-
Domain 5	Domain 3 Pay for Performance	N/A	N/A	N/A	N/A	0%	0%	-	-
	Domain 3 Subtotal			10.00	100%	20%	0%	-	-
	Total Complete				100%	100%	0%	-	-
Hide Revie	ewer Comments	Vs Awarded	: 16 out of 16						

	Domain 1 Project Milestones - Project 3.a.i									
AV Driving	Project Requirement and Metric/Deliverable	Required Due Date	Committed Due Date	Milestone Status	Reviewer Status	AVs Awarded				
	Module 1 - Major risks to implementation and mitigation strategies	Ongoing	N/A	In Process	Pass & Ongoing	N/A				
	Page 34									



Save & Return
Print
Module 3 - Patient Engagemen

Achievement Value (AV) Scorecard DY1, Q3 October 1, 2015 - December 31, 2015 Refuah Community Health Collaborative - Project 3.a.i

м	odule 3 - Pati	ent Engagement Speed	Ongoing	N/A	In Process	Pass & Ongoing	1
		Total					1
		Domain 1 Project Prescribed Mileston	os Project 2	a i Models 1	2 and 2		
				✓ 3.a.i Model 3			
Model	AV	Project Requirement and Metric/Deliverable	Required Due Date	Committed Due Date	Milestone Status	Reviewer Status	AVs Awarded
		1. Co-locate behavioral health services at primary care practice sites. All participating primary care practices must meet 2014 NCQA level 3 PCMH or Advance Primary Care Model standards by DY 3.	3/31/2018	3/31/2018	In Process	Pass & Ongoing	N/A
		2. Develop collaborative evidence-based standards of care including medication management and care engagement process.	3/31/2017	3/31/2017	In Process	Pass & Ongoing	N/A
3.a.i Model 1							
		3. Conduct preventive care screenings, including behavioral health screenings (PHQ-2 or 9 for those screening positive, SBIRT) implemented for all patients to identify unmet needs.	3/31/2017	3/31/2017	In Process	Pass & Ongoing	N/A
		4. Use EHRs or other technical platforms to track all patients		2/24/2017			

Use EHRS or other technical platforms to track all patients Pass & Ongoing 3/31/2017 3/31/2017 In Process N/A engaged in this project. 5. Co-locate primary care services at behavioral health sites. 3/31/2017 Pass & Ongoing N/A 3/31/2017 In Process



Save & Return Achievement Value (AV) Scorecard DY1, Q3 October 1, 2015 - December 31, 2015 Refuah Community Health Collaborative - Project 3.a.i Print 6. Develop collaborative evidence-based standards of care including medication management and care engagement Pass & Ongoing N/A 3/31/2017 3/31/2017 In Process process. 3.a.i Model 2 7. Conduct preventive care screenings, including behavioral health screenings (PHQ-2 or 9 for those screening positive, 3/31/2017 3/31/2017 In Process Pass & Ongoing N/A SBIRT) implemented for all patients to identify unmet needs. 8. Use EHRs or other technical platforms to track all patients 3/31/2017 3/31/2017 Pass & Ongoing In Process N/A engaged in this project. Pass & Ongoing 9. Implement IMPACT Model at Primary Care Sites. 3/31/2020 3/31/2020 On Hold N/A 10. Utilize IMPACT Model collaborative care standards, including developing coordinated evidence-based care 3/31/2020 3/31/2020 Pass & Ongoing N/A On Hold standards and policies and procedures for care engagement. 11. Employ a trained Depression Care Manager meeting 3/31/2020 3/31/2020 On Hold Pass & Ongoing N/A requirements of the IMPACT model. 12. Designate a Psychiatrist meeting requirements of the 3.a.i Model 3 3/31/2020 3/31/2020 On Hold Pass & Ongoing N/A IMPACT Model. 13. Measure outcomes as required in the IMPACT Model. Pass & Ongoing 3/31/2020 3/31/2020 On Hold N/A Page 36



Save & Return Print			Achievement Value (AV) Scorecard DY1, Q3 October 1, 2015 - December 31, 20 Refuah Community Health Collaborative - Project 3.					
		14. Provide "stepped care" as required by the IMPACT Mo	lel. 3/31/2020	3/31/2020	On Hold	Pass & Ongoing	N/A	
		15. Use EHRs or other technical platforms to track all patie engaged in this project.	nts 3/31/2020	3/31/2020	On Hold	Pass & Ongoing	N/A	
	Total							

Domain 3 Pay for Performance and Pay for Reporting - Project 3.a.i (all Milestones are P4R in DY1)						
AV Driving	Meas ure	Reviewer Status	AVs Awarded			
	Adherence to Antipsychotic Medications for People with Schizophrenia	Pass & Ongoing	1			
	Antidepressant Medication Management - Effective Acute Phase Treatment	Pass & Ongoing	0.5			
	Antidepressant Medication Management - Effective Continuation Phase Treatment	Pass & Ongoing	0.5			
	Cardiovascular Monitoring for People with Cardiovascular Disease and Schizophrenia	Pass & Ongoing	1			
	Diabetes Monitoring for People with Diabetes and Schizophrenia	Pass & Ongoing	1			
	Diabetes Screening for People with Schizophrenia or Bipolar Disease who are Using Antipsychotic Medication	Pass & Ongoing	1			
	Page 37					



Save & Return Print Achievement Value (AV) Scorecard DY1, Q3 October 1, 2015 - December 31, 2015 Refuah Community Health Collaborative - Project 3.a.i

Follow-up after hospitalization for Mental Illness - within 30 days	Pass & Ongoing	0.5		
Follow-up after hospitalization for Mental Illness - within 7 days	Pass & Ongoing	0.5		
Follow-up care for Children Prescribed ADHD Medications - Continuation Phase	Pass & Ongoing	0.5		
Follow-up care for Children Prescribed ADHD Medications - Initiation Phase	Pass & Ongoing	0.5		
Engagement of Alcohol and Other Drug Dependence Treatment (initiation and 2 visits within 44 days)	Pass & Ongoing	0.5		
Initiation of Alcohol and Other Drug Dependence Treatment (1 visit within 14 days)	Pass & Ongoing	0.5		
Potentially Preventable Emergency Department Visits (for persons with BH diagnosis) \pm	Pass & Ongoing	1		
Screening for Clinical Depression and follow-up	Pass & Ongoing	1		
Total		10		



Save & Return Print Achievement Value (AV) Scorecard DY1, Q3 October 1, 2015 - December 31, 2015 Refuah Community Health Collaborative - Project 3.a.ii

	Project Snapshot		Payment Snapshot	
Project Domain	Clinical Improvement Projects (Domain 3)	1	Payment Available (DY1)	\$ 461,140.03
Project ID	3.a.ii	1	DY1 Initial Payment	\$ 276,684.02
		1	DY1 Q2 Payment Earned	\$ 92,228.01
	Behavioral health community crisis stabilization services		DY1 Payment Not Earned to Date	\$ (0.00)
Project Title			DY1 Funding Remaining	\$ 92,228.01
			Funding Available for Distribution DY1Q3	\$ -

					3.a.ii Scoresheet					
Domain	Component	Review Status	AVs Available	Net AVs Awarded	Percentage AV	Domain Funding % (DY1)	Domain Funding % (DY1, Q3)	Payment Available (\$)	Net Payment Earned (\$)	
	Domain 1 Organizational	Complete	5.00	5.00	100%	80%	0%			
Domain 1	Project Implementation Speed	N/A	0.00	0.00	0%			-	-	
	Patient Engagement Speed	Complete	1.00	1.00	100%					
	Domain 1 Subtotal		6.00	6.00	100%	80%	0%	-	-	
Domain 3	Domain 3 Pay for Reporting (P4R)	Complete	10.00	10.00	100%	20%	0%	-	-	
Domain 5	Domain 3 Pay for Performance (P4P	N/A	N/A	N/A	N/A	0%	0%	-	-	
	Domain 2 Subtotal			10.00	100%	20%	0%	-	-	
Total Complete		16.00	16.00	100%	100%	0%	-	-		

Total Project 3.a.ii AVs Awarded: 16 out of 16

Hide Reviewer Comments

	Domain 1 Project Milestones - Project 3.a.ii						
AV Driving	Project Requirement and Metric/Deliverable	Required Due Date	Committed Due Date	Milestone Status	Reviewer Status	AVs Awarded	
	Module 1 - Major risks to implementation and mitigation strategies	Ongoing	N/A	In Process	Pass & Ongoing	N/A	
	Page 3	9					



Save & Return
Print
Module 3 - Patient Engagement

Achievement Value (AV) Scorecard DY1, Q3 October 1, 2015 - December 31, 2015 Refuah Community Health Collaborative - Project 3.a.ii

Module 3 - Patient Engagement Speed	Ongoing	N/A	In Process	Pass & Ongoing	1
Total					1.00

	Domain 1 Project Prescribed Milestones - Project 3.a.ii							
AV Driving		Required Due Date	Committed Due Date	Milestone Status	Reviewer Status	AVs Awarded		
	1. Implement a crisis intervention program that, at a minimum, includes outreach, mobile crisis, and intensive crisis services.	3/31/2017	3/31/2017	In Process	Pass & Ongoing	NA		
	2. Establish clear linkages with Health Homes, ER and hospital services							
	to develop and implement protocols for diversion of patients from emergency room and inpatient services.	3/31/2017	3/31/2017	In Process	Pass & Ongoing	N/A		
	3. Establish agreements with the Medicaid Managed Care organizations		2/24/2020					
	serving the affected population to provide coverage for the service array under this project.	3/31/2020	3/31/2020	In Process	Pass & Ongoing	NA		
	4. Develop written treatment protocols with consensus from participating providers and facilities.	3/31/2017	3/31/2017	In Process	Pass & Ongoing	NA		
	5. Include at least one hospital with specialty psychiatric services and							
	crisis-oriented psychiatric services; expansion of access to specialty	3/31/2017	3/31/2017	In Process	Pass & Ongoing	NA		
	psychiatric and crisis-oriented services.							
	6. Expand access to observation unit within hospital outpatient or at an	2/21/2017	2/21/2017		Dass & Ongoing	N 0		
	off campus crisis residence for stabilization monitoring services (up to 48 hours).	3/31/2017	3/31/2017	In Process	Pass & Ongoing	NA		
	Page 40							



Save & Return Achievement Value (AV) Scorecard DY1, Q3 October 1, 2015 - December 31, 2015 Refuah Community Health Collaborative - Project 3.a.ii Print 7. Deploy mobile crisis team(s) to provide crisis stabilization services 3/31/2017 3/31/2017 In Process Pass & Ongoing NA using evidence-based protocols developed by medical staff. 8. Ensure that all PPS safety net providers have actively connected EHR systems with local health information exchange/RHIO/SHIN-NY and share health information among clinical partners, including direct 3/31/2018 3/31/2018 In Process Pass & Ongoing NA exchange (secure messaging), alerts and patient record look up by the end of Demonstration Year (DY) 3. 9. Establish central triage service with agreements among participating psychiatrists, mental health, behavioral health, and substance abuse 3/31/2017 3/31/2017 In Process Pass & Ongoing NA providers. 10. Ensure quality committee is established for oversight and 3/31/2017 3/31/2017 In Process Pass & Ongoing NA surveillance of compliance with protocols and quality of care. 11. Use EHRs or other technical platforms to track all patients engaged 3/31/2017 3/31/2017 In Process Pass & Ongoing NA in this project. Total 0.00

 Domain 3 Pay for Performance and Pay for Reporting - Project 3.a.ii (all Milestones are P4R in DY1)

 AV Driving
 Reviewer Status
 AVs Awarded

 Adherence to Antipsychotic Medications for People with Schizophrenia
 Pass & Ongoing
 1

 Adherence to Antipsychotic Medication for People with Schizophrenia
 Pass & Ongoing
 1

 Atherence to Antipsychotic Medication for People with Schizophrenia
 Pass & Ongoing
 1

 Atherence to Antipsychotic Medication Management - Effective Acute Phase Treatment
 Pass & Ongoing
 0.5

 Page 41
 Page 41
 Page 41
 Page 41



Save & Return Print Achievement Value (AV) Scorecard DY1, Q3 October 1, 2015 - December 31, 2015 Refuah Community Health Collaborative - Project 3.a.ii

Antidepressant Medication Management - Effective Continuation Phase Treatment	Pass & Ongoing	0.5
Cardiovascular Monitoring for People with Cardiovascular Disease and Schizophrenia	Pass & Ongoing	1
Diabetes Monitoring for People with Diabetes and Schizophrenia	Pass & Ongoing	1
Diabetes Screening for People with Schizophrenia or Bipolar Disease who are Using Antipsychotic Medication	Pass & Ongoing	1
Follow-up after hospitalization for Mental Illness - within 30 days	Pass & Ongoing	0.5
		-
Follow-up after hospitalization for Mental Illness - within 7 days	Pass & Ongoing	0.5
		-
Follow-up care for Children Prescribed ADHD Medications - Continuation Phase	Pass & Ongoing	0.5
Follow-up care for Children Prescribed ADHD Medications - Initiation Phase	Pass & Ongoing	0.5
Engagement of Alcohol and Other Drug Dependence Treatment (initiation and 2 visits within 44 days)	Pass & Ongoing	0.5



 \sim

New York State Department of Health Delivery System Reform Incentive Payment (DSRIP) Program

Save & Return		Achievement Value (AV) Scorecard DY1, Q3 October 1, 2015 - December 31, 2015				
	Print	ity Health Collaborative - I	Project 3.a.ii			
	Initiation of Alcohol and Oth	er Drug Dependence Treatment (1 visit within 14 days)	Pass & Ongoing	0.5		
	Potentially Preventable Eme	ergency Department Visits (for persons with BH diagnosis) \pm	Pass & Ongoing	1		

Screening for Clinical Depression and follow-up	Pass & Ongoing	1
Total		10.00



Save & Return Print Achievement Value (AV) Scorecard DY1, Q3 October 1, 2015 - December 31, 2015 Refuah Community Health Collaborative - Project 3.a.iii

Project Snapshot			Payment Snapshot	
Project Domain	Clinical Improvement Projects (Domain 3)		Payment Available (DY1)	\$ 399,555.04
Project ID	3.a.iii		DY1 Initial Payment	\$ 239,733.02
	Implementation of Evidence-Based Medication		DY1 Q2 Payment Earned	\$ 79,911.01
Project Title	Adherence Program (MAP) in Community Based		DY1 Payment Not Earned to Date	\$ 0.00
Project fille	Sites for Behavioral Health Medication		DY1 Funding Remaining	\$ 79,911.01
	Compliance		Funding Available for Distribution DY1Q3	\$ -

	3.a.iii Scoresheet									
Domain	Component	Review Status	AVs Available	Net AVs Awarded	Percentage AV	Domain Funding % (DY1)	Domain Funding % (DY1, Q3)	Payment Available (\$)	Net Payment Earned (\$)	
	Domain 1 Organizational	Complete	5.00	5.00	100%		80% 0%			
Domain 1	Project Implementation Speed	N/A	0.00	0.00	0%	80%		-	-	
	Patient Engagement Speed	Complete	1.00	1.00	100%					
	Domain 1 Subtotal		6.00	6.00	100%	80%	0%	-	-	
Domain 3	Domain 3 Pay for Reporting (P4R)	Complete	10.00	10.00	100%	20%	0%	-	-	
Domain 5	Domain 3 Pay for Performance (P4P	N/A	N/A	N/A	N/A	0%	0%	-	-	
	Domain 2 Subtotal				100%	20%	0%	-	-	
	Total	Complete	16.00	16.00	100%	100%	0%	-	-	

Total Project 3.a.iii AVs Awarded: 16 out of 16

Hide Reviewer Comments

	Domain 1 Project Milestones - Project 3.a.iii									
AV Driving	g Project Requirement and Metric/Deliverable D		Committed Due Date	Milestone Status	Reviewer Status	AVs Awarded				
	Module 1 - Major risks to implementation and mitigation strategies	Ongoing	N/A	In Process	Pass & Ongoing	N/A				
	Page 4	4								



Save & Return
Print
Modulo 2 Dationt Engagom

Achievement Value (AV) Scorecard DY1, Q3 October 1, 2015 - December 31, 2015 Refuah Community Health Collaborative - Project 3.a.iii

Module 3 - Patient Engagement Speed	Ongoing	N/A	In Process	Pass & Ongoing	1	
	·	-				
Total					1.00	

	Domain 1 Project Prescribed M	Vilestones - F	Project 3.a.iii			
AV Driving	Project Requirement and Metric/Deliverable	Required Due Date	Committed Due Date	Milestone Status	Reviewer Status	AVs Awarded
	 Develop a medication adherence program to improve behavioral health medication adherence through culturally-competent health literacy initiatives including methods based on the Fund for Public Health NY's Medication Adherence Project (MAP). 	3/31/2018	3/31/2018	In Process	Pass & Ongoing	N/A
	2. Form care teams including practitioners, care managers including Health Home care managers, social workers and pharmacists who are	3/31/2017	3/31/2017	In Process	Pass & Ongoing	N/A
	engaged with the behavioral health population.					
	3. Use EHRs or other technical platforms to track all patients engaged in this project.	3/31/2017	3/31/2017	In Process	Pass & Ongoing	N/A
	4. Coordinate with Medicaid Managed Care Plans to improve medication adherence.	3/31/2020	3/31/2020	In Process	Pass & Ongoing	N/A
	Total					0.00

	Domain 3 Pay for Performance and Pay for Reporting - Project 3.a.iii (all Milestones are P4R in DY1)								
AV Driving	Measure	Reviewer Status	AVs Awarded						
	Adherence to Antipsychotic Medications for People with Schizophrenia	Pass & Ongoing	1						
	Page 45								



Save & Return Print Achievement Value (AV) Scorecard DY1, Q3 October 1, 2015 - December 31, 2015 Refuah Community Health Collaborative - Project 3.a.iii

Antidepressant Medication Management - Effective Acute Phase Treatment	Pass & Ongoing	0.5
Antidepressant Medication Management - Effective Continuation Phase Treatment	Pass & Ongoing	0.5
Cardiovascular Monitoring for People with Cardiovascular Disease and Schizophrenia	Pass & Ongoing	1
Diabetes Monitoring for People with Diabetes and Schizophrenia	Pass & Ongoing	1
		-
Diabetes Screening for People with Schizophrenia or Bipolar Disease who are Using Antipsychotic Medication	Pass & Ongoing	1
Follow-up after hospitalization for Mental Illness - within 30 days	Pass & Ongoing	0.5
Follow-up after hospitalization for Mental Illness - within 7 days	Pass & Ongoing	0.5
Follow-up care for Children Prescribed ADHD Medications - Continuation Phase	Pass & Ongoing	0.5
Follow-up care for Children Prescribed ADHD Medications - Initiation Phase	Pass & Ongoing	0.5



Save & Return

Print

Achievement Value (AV) Scorecard DY1, Q3 October 1, 2015 - December 31, 2015 Refuah Community Health Collaborative - Project 3.a.iii

Total		10.00
Screening for Clinical Depression and follow-up	Pass & Ongoing	1
Potentially Preventable Emergency Department Visits (for persons with BH diagnosis) ±	Pass & Ongoing	1
Initiation of Alcohol and Other Drug Dependence Treatment (1 visit within 14 days)	Pass & Ongoing	0.5
Engagement of Alcohol and Other Drug Dependence Treatment (initiation and 2 visits within 44 days)	Pass & Ongoing	0.5



Save & Return Print

Achievement Value (AV) Scorecard DY1, Q3 October 1, 2015 - December 31, 2015 Refuah Community Health Collaborative - Project 4.b.i


	Project Snapshot	Payment Snapshot	
Project Domain	Domain 4: Population-wide Projects: New York's	Payment Available (DY1)	\$ 327,148.68
Project ID	4.b.i	DY1 Initial Payment	\$ 196,289.21
	Promote Tobacco Use Cessation, especially among	DY1 Q2 Payment Earned	\$ 65,429.74
Project Title	low SES populations and those with poor mental	DY1 Payment Not Earned to Date	\$ (0.00)
Project fille	health	DY1 Funding Remaining	\$ 65,429.74
	lieaith	Funding Available for Distribution DY1Q3	\$ -

	4.b.i Scoresheet									
Domain	Component	Review Status	AVs Available	Net AVs Awarded	Percentage AV	Domain Funding % (DY1)	Domain Funding % (DY1, Q3)	Payment Available (\$)	Net Payment Earned (\$)	
	Domain 1 Organizational	Complete	5.00	5.00	100%					
Domain 1	Project Implementation Speed	N/A	0.00	0.00	0%	80%	0% 0%	0% -	-	
	Patient Engagement Speed	N/A	0.00	0.00	0%					
	Domain 1 Subtotal		5.00	5.00	100%	80%	0%	-	-	
Domain 4	Domain 4 Pay for Reporting (P4R)	Complete	9.00	9.00	100%	20%	0%	-	-	
Domain 4	Domain 4 Pay for Performance (P4P	N/A	N/A	N/A	N/A	0%	0%	-	-	
	Domain 4 Subtotal			9.00	100%	20%	0%	-	-	
	Total	Complete	14.00	14.00	100%	100%	0%	-	-	

Total Project 4.b.i AVs Awarded: 14 out of 14

Hide Reviewer Comments

	Domain 4 Pay for Performance and Pay for Reporting - Project 4.b.i (all Milestones are P4R in DY1)								
AV Driving	Measure	Reviewer Status	AVs Awarded						
	Age-adjusted preventable hospitalizations rate per 10,000 - Aged 18+ years – Ratio of Hispanics to White non- Hispanics	Pass & Ongoing	1						
	Percentage of adults with health insurance - Aged 18- 64 years	Pass & Ongoing	1						
	Page 48								





Save & Return

Print

Achievement Value (AV) Scorecard DY1, Q3 October 1, 2015 - December 31, 2015 Refuah Community Health Collaborative - Project 4.b.i

	Percentage of cigarette smoking among adults	Pass & Ongoing	1
	Percentage of premature death (before age 65 years)	Pass & Ongoing	1
	Percentage of premature death (before age 65 years) – Ratio of Black non-Hispanics to White non-Hispanics	Pass & Ongoing	1
	Percentage of premature death (before age 65 years) – Ratio of Hispanics to White non-Hispanics	Pass & Ongoing	1
	Age-adjusted percentage of adults who have a regular health care provider - Aged 18+ years	Pass & Ongoing	1
	Age-adjusted preventable hospitalizations rate per 10,000 - Aged 18+ years	Pass & Ongoing	1
	Age-adjusted preventable hospitalizations rate per 10,000 - Aged 18+ years – Ratio of Black non-Hispanics to White non-Hispanics	Pass & Ongoing	1
Total			9.00