

Achievement Value (AV) Scorecard Community Partners of Western New York

	General Instructions									
Step	Description/Link	Image								
1. Enable Content	Click "Enable Content" at the top of the screen to enable macros.	SECURITY WARNING Macros have been disabled. Enable Content								
2. Review AV Scorecard Overview	The AV scorecard Overview is a summary of the report	Click to Access AV Scorecard Overview								

	Functionality	
Step	Description/Link	Image
1. Print	All tabs include a print button in the upper left hand corner. The AV Scorecard Overview tab also includes a "Print All" button which will print all relevany reports.	Print All
2. Access Detailed Project Reports and return to AV Scorecard Overview	The AV Scorecard Overview tab is the landing page from which detailed project reports can be viewed. From the AV Scorecard Overview" click the relevant project button to access the project tab. From the project tab click "Save and Return" to access the AV Scorecard Overview	Project Link (rific on the purple finis below to access each biolividinals project report) Domain I- Organizational (All Projecto) AV Adjustments (column) 2 a 1 2 a 10 3 a 10 4 a 10 4 a 10 5 a 10
3. Show or Hide reviewer comments	Each project tab includes a Show/Hide Reviewer Comments button on the left hand side of the screen. Click "Show Reviewer Comments" to show comments and "Hide Reviewer Comments" to hide comments.	Hide Reviewer Comments



Print Summary

Print All

Achievement Value (AV) Scorecard Community Partners of Western New York

	PPS Information
Quarter	DY2, Q1 April 1, 2016 - June 30, 2016 (Non-Payment Quarter)
PPS	Community Partners of Western New York
PPS Number	46

	Achievement Value (AV) Scorecard Summary											
		AV I	Data			Payme	nt Data					
Project Link (click on the purple link below to access each individual project report)	AVs Available	AVs Awarded	AV Adjustment	Net AVs Awarded	Payment Available	Payment Earned	High Performance Funds	Total Payment Earned				
Domain I - Organizational (All Projects)	5.00	5.00	0.00	5.00	Organizati	•	e embedded w payment	ithin each				
2.a.i	19.00	19.00	0.00	19.00	\$ -	\$ -	\$ -	\$ -				
2.b.iii	20.00	20.00	0.00	20.00	\$ -	\$ -	\$ -	\$ -				
2.b.iv	20.00	20.00	0.00	20.00	\$ -	\$ -	\$ -	\$ -				
2.c.ii	20.00	20.00	0.00	20.00	\$ -	\$ -	\$ -	\$ -				
3.a.i	16.00	16.00	0.00	16.00	\$ -	\$ -	\$ -	\$ -				
3.b.i	13.00	13.00	0.00	13.00	\$ -	\$ -	\$ -	\$ -				
3.f.i	13.00	13.00	0.00	13.00	\$ -	\$ -	\$ -	\$ -				
3.g.i	7.00	7.00	0.00	7.00	\$ -	\$ -	\$ -	\$ -				
4.a.i	16.00	16.00	0.00	16.00	\$ -	\$ -	\$ -	\$ -				



Total

New York State Department of Health Delivery System Reform Incentive Payment (DSRIP) Program

- \$

- \$

- \$

Print Summary Print All					Ca			•	orecard w York
4.b.i	14.00	14.00	0.00	14.00	\$ -	\$ -	\$ -	\$	-
AV Adjustments (Column F)									

0.00

158.00 \$

158.00

158.00



Save & Return

Print

Achievement Value (AV) Scorecard DY2, Q1 April 1, 2016 - June 30, 2016 (Non-Payment Community Partners of Western New York - Domain 1 Organizational AVs

Do	main I Organizati	onal Scoresheet				
Domain I Organizational	Review Status	AVs Available	AVs Awarded	Adjustments	Net AVs	AV
Workforce Strategy	Complete	1.00	1.00	0.00	1.00	100%
Section 01 - Budget	Complete	1.00	1.00	0.00	1.00	100%
Section 02 - Governance	Complete	1.00	1.00	0.00	1.00	100%
Section 03 - Financial Sustainability	Complete	1.00	1.00	0.00	1.00	100%
Section 04 - Cultural Competency & Health Literacy	Complete	1.00	1.00	0.00	1.00	100%
Section 05 - IT Systems and Processes	Complete	N/A	N/A	N/A	N/A	N/A
Section 06 - Performance Reporting	Complete	N/A	N/A	N/A	N/A	N/A
Section 07 - Practitioner Engagement	Complete	N/A	N/A	N/A	N/A	N/A
Section 08 - Population Health Management	Complete	N/A	N/A	N/A	N/A	N/A
Section 09 - Clinical Integration	Complete	N/A	N/A	N/A	N/A	N/A
Section 10 - General Project Reporting	Complete	N/A	N/A	N/A	N/A	N/A
Total	Complete	5.00	5.00	0.00	5.00	100%

Net Organizational AVs Awarded: 5 out of 5

Hide Reviewer Comments

	Workforce Strategy									
Process Measure	AV Driving	Milestone	Required Due Date	Committed Due Date	Milestone Status	Reviewer Status	AV Awarded			
Workforce Strategy Budget Updates										



Print

	Prin	l				
		Define target workforce state (in line with DSRIP program's goals)	N/A	N/A	In Process	Pass & Ongoing
		Create a workforce transition roadmap for achieving defined target workforce	N/A	N/A	In Process	Pass & Ongoing
Additional Workforce		3. Perform detailed gap analysis between current state assessment of workforce and projected future state	N/A	N/A	In Process	Pass & Ongoing
Strategy Budget					,	
Updates (non AV- driving)		4. Produce a compensation and benefit analysis, covering impacts on both retrained and redeployed staff, as well as new hires, particularly focusing on full and	N/A	N/A	Completed	Pass & Complete
		partial placements				
		E. Davidan training strategy	NI/A	N1/A	In Dun ann	Docs 9 Ongoing
		5. Develop training strategy	N/A	N/A	In Process	Pass & Ongoing
					ı	
		Major Risks to Implementation & Risk Mitigation Strategies	N/A	N/A	In Process	Pass & Ongoing



Print

	Prin						
	•	Major Dependencies on Organizational Workstreams	N/A	N/A	In Process	Pass & Ongoing	
Additional	•	Roles and Responsibilities	N/A	N/A	In Process	Pass & Ongoing	
Workforce Strategy Topic Areas	•	Key Stakeholders	N/A	N/A	In Process	Pass & Ongoing	N/A
		IT Expectations	N/A	N/A	In Process	Pass & Ongoing	
		Progress Reporting	N/A	N/A	In Process	Pass & Ongoing	
			Total				1

	Section 01 - Budget									
Process Measure	AV Driving	Milestone	Required Due Date	Committed Due Date	Milestone Status	Reviewer Status	AV Awarded			
		Module 1.1 - PPS Budget Report (Baseline)	Ongoing	N/A	Completed	Pass & Complete				



	Print			Community	Partners of Wes	tern New York - Domain 1 Orga	nizational AVs
Quarterly		Module 1.2 - PPS Budget Report (Quarterly	Ongoing	N/A	In Process	Pass & Ongoing	
Project Reports,							
Project		Module 1.3 - PPS Flow of Funds (Baseline)	Ongoing	N/A	Completed	Pass & Complete	1
Budget and Flow of							
Funds		Module 1.4 - PPS Flow of Funds (Quarterly)	Ongoing	N/A	In Process	Pass & Ongoing	
		Quarterly Progress Reports	N/A	N/A	In Process	Pass & Ongoing	
			Total				1

Section 02 - Governance									
AV Driving	Milestone	Required Due Date	Committed Due Date	Milestone Status	Reviewer Status	AV Awarded			
•	Finalize governance structure and sub- committee structure	9/30/2015	6/30/2015	Completed	Pass & Complete				
	_	12/31/2015	12/31/2015	Completed	Pass & Complete	4			
	Driving	Driving 1. Finalize governance structure and subcommittee structure 2. Establish a clinical governance structure, including clinical quality	AV Driving Milestone Required Due Date 1. Finalize governance structure and subcommittee structure 2. Establish a clinical governance structure, including clinical quality 12/31/2015	AV Driving Milestone Required Due Date Date 1. Finalize governance structure and subcommittee structure 2. Establish a clinical governance structure, including clinical quality 12/31/2015 Committee Date Date 1. Finalize governance structure and subcommittee str	AV Driving Milestone Required Due Date Status 1. Finalize governance structure and subcommittee structure 2. Establish a clinical governance structure, including clinical quality 1. Finalize governance structure and subcommittee structure 2. Establish a clinical governance structure, including clinical quality 3. Finalize governance structure 4. Finalize governance structure 5. Finalize governance structure 6. Finalize governance structure 1. Finalize governance structure 2. Establish a clinical governance structure 1. Finalize governance structure 2. Finalize governance structure 2. Finalize governance structure 3. Finalize governance structure 4. Finalize governance structure 1. Finalize governance structure 2. Finalize governance structure 2. Finalize governance structure 3. Finalize gover	AV Driving Milestone Date Committed Due Date Status Reviewer Status 1. Finalize governance structure and subcommittee structure 2. Establish a clinical governance structure and substructure, including clinical quality 1. Finalize governance structure and substructure 9/30/2015 6/30/2015 Completed Pass & Complete Pass & Complete			



Save & Return Print

		3. Finalize bylaws and policies or Committee Guidelines where applicable	9/30/2015	9/30/2015	Completed	Pass & Complete
		Committee duidennes where applicable				
Governance Process		Establish governance structure reporting and monitoring processes	12/31/2015	9/30/2015	Completed	Pass & Complete
Update						
	•	5. Finalize community engagement plan, including communications with the public and non-provider organizations (e.g. schools, churches, homeless services,	N/A	3/31/2016	Completed	Pass & Complete
		6. Finalize partnership agreements or contracts with CBOs	N/A	3/31/2016	Completed	Pass & Complete
Additional -						
Governance Milestones (non AV-	•	7. Finalize agency coordination plan aimed at engaging appropriate public sector agencies at state and local levels (e.g. local departments of health and	N/A	12/31/2015	In Process	Pass & Ongoing
driving)						
		8. Finalize workforce communication and engagement plan	N/A	3/31/2017	In Process	Pass & Ongoing
		9. Inclusion of CBOs in PPS Implementation	N/A	3/31/2018	In Process	Pass & Ongoing



Print

ı	PIIII						
		Major Risks to Implementation & Risk Mitigation Strategies	N/A	N/A	In Process	Pass & Ongoing	
		Major Dependencies on Organizational Workstreams	N/A	N/A	In Process	Pass & Ongoing	
	•	Roles and Responsibilities	N/A	N/A	In Process	Pass & Ongoing	N/A
dditional							
opic Areas		Key Stakeholders	N/A	N/A	In Process	Pass & Ongoing	
		IT Expectations	N/A	N/A	In Process	Pass & Ongoing	
		Progress Reporting	N/A	N/A	In Process	Pass & Ongoing	
			Total				1

Section 03 - Financial Sustainability									
Process	AV	Milestone	Required Due	Committed Due	Milestone	Reviewer Status	AV Awarded		
Measure	Driving	willestone	Date	Date	Status				



Print

		1. Finalize PPS finance structure, including reporting structure	12/31/2015	12/31/2015	Completed	Pass & Complete	
Financial Stability	•	2. Perform network financial health current state assessment and develop financial sustainability strategy to address key issues.	3/31/2016	3/31/2016	Completed	Pass & Complete	1
Update							
		Finalize Compliance Plan consistent with New York State Social Services Law 363-d	12/31/2015	12/31/2015	Completed	Pass & Complete	
		Major Risks to Implementation & Risk Mitigation Strategies	N/A	N/A	In Process	Pass & Ongoing	
		Major Dependencies on Organizational Workstreams	N/A	N/A	In Process	Pass & Ongoing	
		Roles and Responsibilities	N/A	N/A	In Process	Pass & Ongoing	
Additional Financial							N/A
Stability Topic Areas		Key Stakeholders	N/A	N/A	In Process	Pass & Ongoing	IN/A



Prir	ot .		,		
	IT Expectations	N/A	N/A	In Process	Pass & Ongoing
	Progress Reporting	N/A	N/A	In Process	Pass & Ongoing
		•			
		Total			

		Section 04	- Cultural Compe	tency & Health I	Literacy		
Process Measure	AV Driving	Milestone	Required Due Date	Committed Due Date	Milestone Status	Reviewer Status	AV Awarded
		1. Finalize cultural competency / health literacy strategy.	12/31/2015	12/31/2015	Completed	Pass & Complete	
Cultural							
Competency /Health Literacy	•	2. Develop a training strategy focused on addressing the drivers of health disparities (beyond the availability of language-appropriate material).	6/30/2016	12/31/2015	In Process	Pass & Ongoing	1
		Major Risks to Implementation & Risk Mitigation Strategies	N/A	N/A	In Process	Pass & Ongoing	
		Major Dependencies on Organizational Workstreams	N/A	N/A	In Process	Pass & Ongoing	



<i>?</i>	Print								
Additional Cultural Competency		Roles and Responsibilities	N/A	N/A	In Process	Pass & Ongoing			
							N/A		
/Health Literacy		Key Stakeholders	N/A	N/A	In Process	Pass & Ongoing	14/7		
Topic Areas									
		IT Expectations	N/A	N/A	In Process	Pass & Ongoing			
		Progress Reporting	N/A	N/A	In Process	Pass & Ongoing			
	Total								

	Section 05 - IT Systems and Processes									
Process Measure	AV Driving	Milestone	Required Due Date	Committed Due Date	Milestone Status	Reviewer Status	AV Awarded			
	•	1. Perform current state assessment of IT capabilities across network, identifying any critical gaps, including readiness for data sharing and the implementation of interoperable IT platform(s).	N/A	9/30/2016	In Process	Pass & Ongoing				
		Develop an IT Change Management Strategy.	N/A	9/30/2015	In Process	Pass & Ongoing				



Print

IT Swatana						
IT Systems and Processes	•	3. Develop roadmap to achieving clinical data sharing and interoperable systems across PPS network	N/A	6/30/2017	In Process	Pass & Ongoing
		4. Develop a specific plan for engaging attributed members in Qualifying Entities	N/A	6/30/2016	In Process	Pass & Ongoing
		5. Develop a data security and confidentiality plan.	N/A	9/30/2015	In Process	Pass & Ongoing
		Major Risks to Implementation & Risk Mitigation Strategies	N/A	N/A	In Process	Pass & Ongoing
		Major Dependencies on Organizational Workstreams	N/A	N/A	In Process	Pass & Ongoing
Additional						
IT Systems and		Roles and Responsibilities	N/A	N/A	In Process	Pass & Ongoing
Processes Topic Areas						
Topic Areas		Key Stakeholders	N/A	N/A	In Process	Pass & Ongoing

0

Save & Return		Achievement Value (AV) Scorecard DY2, Q1 April 1, 2016 - June 30, 2016 (Non-Paymen						
	Print				Community I	Partners of Wes	tern New York - Domain 1 Orga	nizational AVs
		Progress Reporting		N/A	N/A	In Process	Pass & Ongoing	

Total

Section 06 - Performance Reporting									
Process Measure	AV Driving	Milestone	Required Due Date	Committed Due Date	Milestone Status	Reviewer Status	AV Awarded		
		Establish reporting structure for PPS-wide performance reporting and communication.	N/A	3/31/2016	Completed	Pass & Complete	N/A		
Dorformans									
Performanc e Reporting	•	2. Develop training program for organizations and individuals throughout the network, focused on clinical quality and performance reporting.	N/A	3/31/2016	Completed	Pass & Complete	N/A		
		Major Risks to Implementation & Risk Mitigation Strategies	N/A	N/A	In Process	Pass & Ongoing			
		Major Dependencies on Organizational Workstreams	N/A	N/A	In Process	Pass & Ongoing			
		Roles and Responsibilities	N/A	N/A	In Process	Pass & Ongoing			



Achievement Value (AV) Scorecard DY2, O1 April 1, 2016 - June 30, 2016 (Non-Payment

36	ive & Re	eturri	Acnievement value (AV) Scorecara DY2, Q1 April 1, 2016 - June 30, 2016 (No Community Partners of Western New York - Domain 1 Organiz						
	Print			Community	Partners of Wes	tern New York - Domain 1 Orga	inizational AVs		
Additional Performanc							N/A		
e Reporting Topic Areas		Key Stakeholders	N/A	N/A	In Process	Pass & Ongoing	1977		
			1						
		IT Expectations	N/A	N/A	In Process	Pass & Ongoing			
		Progress Reporting	N/A	N/A	In Process	Pass & Ongoing			
			Total				0		

	Section 07 - Practitioner Engagement								
Process Measure	AV Driving	Milestone	Required Due Date	Committed Due Date	Milestone Status	Reviewer Status	AV Awarded		
		1. Develop Practitioners communication and engagement plan.	N/A	3/31/2016	Completed	Pass & Complete			
Practitioner Engagement	•	2. Develop training / education plan targeting practioners and other professional groups, designed to educate them about the DSRIP program and your PPS-specific quality improvement agenda.	N/A	6/30/2016	Completed	Pass & Complete	N/A		



Save & Return Print

	Major Risks to Implementation & Risk Mitigation Strategies	N/A	N/A	In Process	Pass & Ongoing		
	Major Dependencies on Organizational Workstreams	N/A	N/A	In Process	Pass & Ongoing	N/A	
	Roles and Responsibilities	N/A	N/A	In Process	Pass & Ongoing		
lditional actitioner							
gagement ppic Areas	Key Stakeholders	N/A	N/A	In Process	Pass & Ongoing		
	IT Expectations	N/A	N/A	In Process	Pass & Ongoing		
	Progress Reporting	N/A	N/A	In Process	Pass & Ongoing		
		Total				0	

Section 08 - Population Health Management								
Process	AV Milestone		Required Due	Committed Due	Milestone	Reviewer Status	AV Awarded	
Measure	Driving	Milestone	Date	Date	Status	Reviewer Status	AV Awarded	
		Develop population health management roadmap.	N/A	6/30/2015	Completed	Pass & Complete	N/A	



Save & Return

Print

Population						IV/M		
Health	2. Finalize PPS-wide bed reduction plan.	N/A	12/31/2017	In Process	Pass & Ongoing	N/A		
						N/A		
	Major Risks to Implementation & Risk Mitigation Strategies	N/A	N/A	In Process	Pass & Ongoing			
	Major Dependencies on Organizational Workstreams	N/A	N/A	In Process	Pass & Ongoing			
	Roles and Responsibilities	N/A	N/A	In Process	Pass & Ongoing			
Additional Population						N/A		
Health Topic Areas	Key Stakeholders	N/A	N/A	In Process	Pass & Ongoing	N/A		
	IT Expectations	N/A	N/A	In Process	Pass & Ongoing			
	Progress Reporting	N/A	N/A	In Process	Pass & Ongoing			
		Total				0		



Print

Section 09 - Clinical Integration										
Process Measure	AV Driving	Milestone	Required Due Date	Committed Due Date	Milestone Status	Reviewer Status	AV Awarded			
		1. Perform a clinical integration 'needs assessment'.	N/A	6/30/2017	Completed	Pass & Complete	N/A			
Clinical							N/A			
Integration	•	2. Develop a Clinical Integration strategy.	N/A	9/30/2016	In Process	Pass & Ongoing	N/A			
							IN/A			
	•	Major Risks to Implementation & Risk Mitigation Strategies	N/A	N/A	In Process	Pass & Ongoing				
		Major Dependencies on Organizational Workstreams	N/A	N/A	In Process	Pass & Ongoing				
		Roles and Responsibilities	N/A	N/A	In Process	Pass & Ongoing				
Additional Clinical							N/A			
Integration Topic Areas		Key Stakeholders	N/A	N/A	In Process	Pass & Ongoing	14/75			
·										
		IT Expectations	N/A	N/A	In Process	Pass & Ongoing				



Save & Re		Achievem			Q1 April 1, 2016 - June 30, 2016 tern New York - Domain 1 Orga
Print			,		
	Progress Reporting	N/A	N/A	In Process	Pass & Ongoing
	•	Total			



Save & Return

Print

Achievement Value (AV) Scorecard DY2, Q1 April 1, 2016 - June 30, 2016 (Non-Payment Quarter)

Community Partners of Western New York AV Adjustmer

AV Adjustment Scoresheet									
	AVs Per	Total	Total AVs	Total AVs	Awarded	Adjusted	Net A	AVs Awarded	
Adjustment	Project	Projects	ects Available	Net	Percentage	Aujusteu AVs	Net	Doverntone AV	
		Selected		Awarded	AV	AVS	Awarded	Percentage AV	
Organizational Adjustments (applied to all projects)	5.00	10.00	50.00	50.00	100%	0.00	50.00	100%	
Project Adjustments (applied to one project only)	Various	10.00	108.00	108.00	100%	0.00	108.00	100%	
Total			158.00	158.00	100%	0.00	158.00	100%	

Hide Reviewer Comments

Organizational

Project Adjustments

No AV Adjustments

Please note that there are no AV adjustments for Community Partners of Western New York in DY2, Q1



Print

Achievement Value (AV) Scorecard DY2, Q1 April 1, 2016 - June 30, 2016 (Non-Payment Quarter)

Community Partners of Western New York - Project 2.a.i

Project Snapshot							
Project Domain System Transformation Projects (Domain 2)							
Project ID	2.a.i						
Project Title	Create an Integrated Delivery System focused on Evidence Based Medicine and Population Health Management						


Payment Snapshot	
Payment Available (DY2)	\$ 1,180,753.93
Funding Available for Distribution DY2Q1	-
Dollars Earned to Date (DY1)	\$ 1,107,895.61

			2.a.i Scoresheet						
Domain	Component	Review Status	AVs Available	Net AVs Awarded	Percentage AV	Domain Funding % (DY2)	Domain Funding % (DY2, Q1)	Payment Available (\$)	Net Payment Earned (\$)
	Domain 1 Organizational	Complete	5.00	5.00	100%		0%		
Domain 1	Project Implementation Speed	N/A	0.00	0.00	0%	60%		-	-
	Patient Engagement Speed	N/A	0.00	0.00	0%				
	Domain 1 Subtotal		5.00	5.00	100%	60%	0%	-	-
Domain 2	Domain 2 Pay for Reporting (P4R)	Complete	14.00	14.00	100%	40%	0%	-	-
Domain 2	Domain 2 Pay for Performance (P4P)	N/A	N/A	N/A	N/A	0%	0%	-	-
	Domain 2 Subtotal			14.00	100%	40%	0%	-	-
	Total Complete			19.00	100%	100%	0%	-	-

Total Project 2.a.i AVs Awarded: 19 out of 19

Hide Reviewer Comments

	Domain 1 Project Milestones - Project 2.a.i								
AV Driving	Project Requirement and Metric/Deliverable	Required Due Date	Committed Due Date	Milestone Status	Reviewer Status	AVs Awarded			
	Module 1 - Major risks to implementation and mitigation strategies	Ongoing	N/A	In Process	Pass & Ongoing	N/A			





	Print		Comi	nunity Partne	ers of Western New York -	Project 2.a.i
Total						0.00
	Domain 1 Project Prescribed	Milestones -	Project 2 a i			
AV Driving		Required Due Date	Committed Due Date	Milestone Status	Reviewer Status	AVs Awarded
•	1. All PPS providers must be included in the Integrated Delivery System. The IDS should include all medical, behavioral, post-acute, long-term care, and community-based service providers within the PPS network; additionally, the IDS structure must include payers and social service organizations, as necessary to support its strategy.	9/30/2018	3/31/2020	In Process	Pass & Ongoing	N/A
	2. Utilize partnering HH and ACO population health management systems and capabilities to implement the PPS' strategy towards evolving into an IDS.	3/31/2017	3/31/2017	In Process	Pass & Ongoing	N/A
	3. Ensure patients receive appropriate health care and community support, including medical and behavioral health, post-acute care, long term care and public health services.	3/31/2017	3/31/2017	In Process	Pass & Ongoing	N/A



Save & Return Print

•	4. Ensure that all PPS safety net providers are actively sharing EHR systems with local health information exchange/RHIO/SHIN-NY and sharing health information among clinical partners, including directed exchange (secure messaging), alerts and patient record look up, by the end of Demonstration Year (DY) 3.	3/31/2018	3/31/2018	In Process	Pass & Ongoing	N/A	
	5. Ensure that EHR systems used by participating safety net providers						
	meet Meaningful Use and PCMH Level 3 standards and/or APCM by the end of Demonstration Year 3.	3/31/2018	3/31/2018	In Process	Pass & Ongoing	N/A	
	6. Perform population health management by actively using EHRs and other IT platforms, including use of targeted patient registries, for all participating safety net providers.	3/31/2018	3/31/2017	In Process	Pass & Ongoing	N/A	
	7. Achieve 2014 Level 3 PCMH primary care certification and/or meet state-determined criteria for Advanced Primary Care Models for all participating PCPs, expand access to primary care providers, and meet EHR Meaningful Use standards by the end of DY 3.	3/31/2018	3/31/2018	In Process	Pass & Ongoing	N/A	
	8. Contract with Medicaid Managed Care Organizations and other payers, as appropriate, as an integrated system and establish value-based payment arrangements.	9/30/2018	3/31/2020	In Process	Pass & Ongoing	N/A	
	9. Establish monthly meetings with Medicaid MCOs to discuss utilization trends, performance issues, and payment reform.	3/31/2017	6/30/2016	Completed	Pass & Ongoing	N/A	
	The PPS did not provide evidence of DY2 Q1 meetings that were requested by the IA as part of sampling. Since this is not a required AV, the PPS should mark this as "In Process" and future date the milestone completion date.						



Print		Comi	munity Partne	ers of Western New York -	Project 2.a.i
10. Re-enforce the transition towards value-based payment reform by aligning provider compensation to patient outcomes.	3/31/2017	9/30/2017	In Process	Pass & Ongoing	N/A
11. Engage patients in the integrated delivery system through outreach and navigation activities, leveraging community health workers, peers, and culturally competent community-based organizations, as	9/30/2018	3/31/2017	In Process	Pass & Ongoing	N/A
Total					0.00

	Domain 2 Pay for Performance and Pay for Reporting - Project 2.a.i (all Milestones are P4R in DY1)							
AV Driving	Measure	Reviewer Status	AVs Awarded					
	Adult Access to Preventive or Ambulatory Care - 20 to 44 years	Pass & Ongoing	0.3333333					
	Adult Access to Preventive or Ambulatory Care - 45 to 64 years	Pass & Ongoing	0.3333333					
	Adult Access to Preventive or Ambulatory Care - 65 and older	Pass & Ongoing	0.3333333					
	CAHPS Measures - Care Coordination with provider up-to-date about care received from other providers	Pass & Ongoing	1					
	Children's Access to Primary Care- 12 to 24 months	Pass & Ongoing	0.25					



Save & Return
Print

Children's Access to Primary Care- 25 months to 6 years	Pass & Ongoing	0.25
Children's Access to Primary Care- 7 to 11 years	Pass & Ongoing	0.25
Children's Access to Primary Care- 12 to 19 years	Pass & Ongoing	0.25
Getting Timely Appointments, Care and information (Q6, 8, 10, and 12)	Pass & Ongoing	0.5
Helpful, Courteous, and Respectful Office Staff (Q24 and 25)	Pass & Ongoing	0.5
H-CAHPS – Care Transition Metrics	Pass & Ongoing	1
Medicaid Spending on ER and Inpatient Services ±	Pass & Ongoing	1
Medicaid spending on Primary Care and community based behavioral health care	Pass & Ongoing	1



Save & Return
Print

PDI 90– Composite of all measures +/-	Pass & Ongoing	1
Percent of eligible providers with participating agreements with RHIOs, meeting Meaningful Use criteria and able to participate in bidirectional exchange	Pass & Ongoing	1
Percent of PCP meeting PCMH (NCQA) or Advance Primary Care (SHIP) standards	Pass & Ongoing	1
Percent of total Medicaid provider reimbursement received through sub-capitation or other forms of non-FFS reimbursement	Pass & Ongoing	N/A
Potentially Avoidable Emergency Room Visits	Pass & Ongoing	1
Potentially Avoidable Readmissions	Pass & Ongoing	1
PQI 90 – Composite of all measures +/-	Pass & Ongoing	1
Primary Care - Length of Relationship - Q3	Pass & Ongoing	0.5



Save & Return Achievement Value (AV) Scorecard DY2, Q1 April 1, 2016 - June 30, 2016 (Non-Payment Qu Community Partners of Western New York - Project					
Primary Care - Usual Source of Care - Q2		Pass & Ongoing	0.5		
	Total		14.00		



Print

Achievement Value (AV) Scorecard DY2, Q1 April 1, 2016 - June 30, 2016 (Non-Payment Quarter)

Community Partners of Western New York - Project 2.b.iii

	Project Snapshot						
Project Domain	System Transformation Projects						
Project ID	2.b.iii						
Project Title	ED care triage for at-risk populations						

Payment Snapshot					
Payment Available (DY2)	\$	942,458.95			
Funding Available for Distribution DY2Q1		-			
Dollars Earned to Date (DY1)	\$	869,566.19			

2.b.iii Scoresheet																					
Domain	Component	Review Status	AVs Available	Net AVs Awarded	Percentage AV	Domain Funding % (DY2)	Domain Funding % (DY2, Q1)	Payment Available (\$)	Net Payment Earned (\$)												
	Domain 1 Organizational	Complete	5.00	5.00	100%	60%	60%	60% 0													
Domain 1	Project Implementation Speed	N/A	0.00	0.00	0%				60% 0%	-	-										
	Patient Engagement Speed	Complete	1.00	1.00	100%																
	Domain 1 Subtotal		6.00	6.00	100%	60%	0%	-	-												
Domain 2	Domain 2 Pay for Reporting (P4R)	Complete	14.00	14.00	100%	40%	0%	-	-												
Domain 2	Domain 2 Pay for Performance (P4P	N/A	N/A	N/A	N/A	0%	0%	-	-												
	Domain 2 Subtotal		14.00	14.00	100%	40%	0%	-	-												
	Total	Complete	20.00	20.00	100%	100%	0%	-	-												

Total Project 2.b.iii AVs Awarded: 20 out of 20

Hide Reviewer Comments

Domain 1 Project Milestones - Project 2.b.iii							
AV Driving	Oriving Project Requirement and Metric/Deliverable		Committed Due Date	Milestone Status	Reviewer Status	AVs Awarded	
	Module 1 - Major risks to implementation and mitigation strategies	Ongoing	N/A	In Process	Pass & Ongoing	N/A	




Print		Comm	unity Partnei	rs of Western New York - P	Project 2.b.iii
Module 3 - Patient Engagement Speed	Ongoing	N/A	In Process	Pass (with Exception) & Ongoing	1
The Actively Engaged data submitted with your DY2 Q1 quarterly reports is under review by the IA, and was not subject to remediation as part of this quarterly review. The DY2 Q1 Actively Engaged data will be subject to remediation in DY2 Q2 along with the Actively Engaged data reported in DY2 Q2.					
Total					

Domain 1 Project Prescribed Milestones - Project 2.b.iii						
AV Driving	/ Driving Project Requirement and Metric/Deliverable		Committed Due Date	Milestone Status	Reviewer Status	AVs Awarded
	1. Establish ED care triage program for at-risk populations	3/31/2018	3/31/2018	In Process	Pass & Ongoing	N/A
•	 Participating EDs will establish partnerships to community primary care providers with an emphasis on those that are PCMHs and have open access scheduling. Achieve NCQA 2014 Level 3 Medical Home standards or NYS Advanced Primary Care Model standards by the end of DSRIP Year 3. Develop process and procedures to establish connectivity between the emergency department and community primary care providers. 	3/31/2018	3/31/2018	In Process	Pass & Ongoing	N/A



	Print		Comm	unity Partnei	rs of Western New York - P	roject 2.b.iii
•	3. For patients presenting with minor illnesses who do not have a primary care provider: a. Patient navigators will assist the presenting patient to receive an immediate appointment with a primary care provider, after required medical screening examination, to validate a non-emergency need. b. Patient navigator will assist the patient with identifying and accessing needed community support resources. c. Patient navigator will assist the member in receiving a timely appointment with that provider's office (for patients with a primary care	3/31/2018	3/31/2018	In Process	Pass & Ongoing	N/A
•	4. Established protocols allowing ED and first responders - under supervision of the ED practitioners - to transport patients with non-acute disorders to alternate care sites including the PCMH to receive more appropriate level of care. (This requirement is optional.)	3/31/2017	3/31/2017	On Hold	Pass & Ongoing	N/A
	5. Use EHRs and other technical platforms to track all patients engaged in the project.	3/31/2017	3/31/2017	In Process	Pass & Ongoing	N/A
	Total					

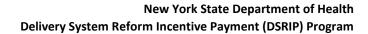
	Domain 2 Pay for Performance and Pay for Reporting - Project 2.b.iii (all Milestones are P4R in DY1)								
AV Driving	Measure	Reviewer Status	AVs Awarded						
	Adult Access to Preventive or Ambulatory Care - 20 to 44 years		0.3333333						





Print

Print		
Adult Access to Preventive or Ambulatory Care - 45 to 64 years	Pass & Ongoing	0.3333333
Adult Access to Preventive or Ambulatory Care - 65 and older	Pass & Ongoing	0.3333333
CAHPS Measures - Care Coordination with provider up-to-date about care received from other providers	Pass & Ongoing	1
Children's Access to Primary Care- 12 to 19 years	Pass & Ongoing	0.25
Children's Access to Primary Care- 12 to 24 months	Pass & Ongoing	0.25
Children's Access to Primary Care- 25 months to 6 years	Pass & Ongoing	0.25
Children's Access to Primary Care- 7 to 11 years	Pass & Ongoing	0.25
Getting Timely Appointments, Care and information (Q6, 8, 10, and 12)	Pass & Ongoing	0.5





Print

 Print		
Helpful, Courteous, and Respectful Office Staff (Q24 and 25)	Pass & Ongoing	0.5
H-CAHPS – Care Transition Metrics	Pass & Ongoing	1
Medicaid Spending on ER and Inpatient Services ±	Pass & Ongoing	1
Medicaid spending on Primary Care and community based behavioral health care	Pass & Ongoing	1
PDI 90– Composite of all measures +/-	Pass & Ongoing	1
Percent of eligible providers with participating agreements with RHIOs, meeting Meaningful Use criteria and able to participate in bidirectional exchange	Pass & Ongoing	1
Percent of PCP meeting PCMH (NCQA) or Advance Primary Care (SHIP) standards	Pass & Ongoing	1



Achievement Value (AV) Scorecard DY2, Q1 April 1, 2016 - June 30, 2016 (Non-Payment Quarter) Community Partners of Western New York - Project 2.b.iii

Print Percent of total Medicaid provider reimbursement received through sub-capitation or other forms of non-FFS Pass & Ongoing N/A reimbursement Potentially Avoidable Emergency Room Visits Pass & Ongoing 1 Potentially Avoidable Readmissions Pass & Ongoing 1 PQI 90 - Composite of all measures +/-Pass & Ongoing 1 Primary Care - Length of Relationship - Q3 Pass & Ongoing 0.5 Primary Care - Usual Source of Care - Q2 Pass & Ongoing 0.5 Total 14.00



Print

Achievement Value (AV) Scorecard DY2, Q1 April 1, 2016 - June 30, 2016 (Non-Payment Quarter)

Community Partners of Western New York - Project 2.b.iv

Project Snapshot					
Project Domain	System Transformation Projects (Domain 2)				
Project ID	2.b.iv				
Project Title	Care transitions intervention patients with a care transition plan developed prior to discharge.				

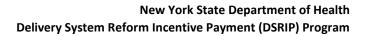
Payment Snapshot					
Payment Available (DY2)	\$	904,786.65			
Funding Available for Distribution DY2Q1		-			
Dollars Earned to Date (DY1)	\$	848,956.86			

			2.b.iv Score	esheet										
Domain	Component	Review Status	AVs Available	Net AVs Awarded	Percentage AV	Domain Funding % (DY2)	Domain Funding % (DY2, Q1)	Payment Available (\$)	Net Payment Earned (\$)					
	Domain 1 Organizational	Complete	5.00	5.00	100%	60%								
Domain 1	Project Implementation Speed	N/A	0.00	0.00	0%		60% 0%	-	-					
	Patient Engagement Speed	Complete	1.00	1.00	100%									
	Domain 1 Subtotal		6.00	6.00	100%	60%	0%	-	-					
Domain 2	Domain 2 Pay for Reporting (P4R)	Complete	14.00	14.00	100%	40%	0%	-	-					
Domain 2	Domain 2 Pay for Performance (P4P	N/A	N/A	N/A	N/A	0%	0%	-	-					
	Domain 2 Subtotal			14.00	100%	40%	0%	-	-					
	Total Complete		20.00	20.00	100%	100%	0%	-	-					

Total Project 2.b.iv AVs Awarded: 20 out of 20

Hide Reviewer Comments

Domain 1 Project Milestones - Project 2.b.iv							
AV Driving	Project Requirement and Metric/Deliverable	Required Due Date	Committed Due Date	Milestone Status	Reviewer Status	AVs Awarded	
	Module 1 - Major risks to implementation and mitigation strategies	Ongoing	N/A	In Process	Pass & Ongoing	N/A	






Print		Comm	unity Partnei	rs of Western New York - P	roject 2.b.iv
Module 3 - Patient Engagement Speed	Ongoing	N/A	In Process	Pass (with Exception) & Ongoing	1
The Actively Engaged data submitted with your DY2 Q1 quarterly reports quarterly review. The DY2 Q1 Actively Engaged data will be subject to reach the property of the propert		•		·	
Total					

	Domain 1 Project Prescribed Milestones - Project 2.b.iv						
AV Driving	Project Requirement and Metric/Deliverable	Required Due Date	Committed Due Date	Milestone Status	Reviewer Status	AVs Awarded	
	1. Develop standardized protocols for a Care Transitions Intervention Model with all participating hospitals, partnering with a home care service or other appropriate community agency.	3/31/2017	3/31/2017	In Process	Pass & Ongoing	N/A	
	2. Engage with the Medicaid Managed Care Organizations and Health Homes to develop transition of care protocols that will ensure appropriate post-discharge protocols are followed.	3/31/2017	3/31/2018	In Process	Pass & Ongoing	N/A	
	3. Ensure required social services participate in the project.	3/31/2017	3/31/2018	In Process	Pass & Ongoing	N/A	



	Print		Comm	unity Partnei	rs of Western New York - F	roject 2.b.iv
	4. Transition of care protocols will include early notification of planned discharges and the ability of the transition care manager to visit the patient in the hospital to develop the transition of care services.	3/31/2017	3/31/2017	In Process	Pass & Ongoing	N/A
	5. Protocols will include care record transitions with timely updates provided to the members' providers, particularly primary care provider.	3/31/2017	3/31/2017	In Process	Pass & Ongoing	N/A
	6. Ensure that a 30-day transition of care period is established.	3/31/2017	3/31/2017	In Process	Pass & Ongoing	N/A
	7. Use EHRs and other technical platforms to track all patients engaged in the project.	3/31/2017	3/31/2017	In Process	Pass & Ongoing	N/A
Total						0.00

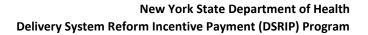
	Domain 2 Pay for Performance and Pay for Reporting - Project 2.b.iv (all Milestones are P4R in DY1)						
AV Driving	Measure	Reviewer Status	AVs Awarded				
	Adult Access to Preventive or Ambulatory Care - 20 to 44 years	Pass & Ongoing	0.3333333				
	Adult Access to Preventive or Ambulatory Care - 45 to 64 years	Pass & Ongoing	0.3333333				





Print

Adult Access to Preventive or Ambulatory Care - 65 and older	Pass & Ongoing	0.3333333
CAHPS Measures - Care Coordination with provider up-to-date about care received from other providers	Pass & Ongoing	1
Children's Access to Primary Care- 12 to 19 years	Pass & Ongoing	0.25
Children's Access to Primary Care- 12 to 24 months	Pass & Ongoing	0.25
Children's Access to Primary Care- 25 months to 6 years	Pass & Ongoing	0.25
Children's Access to Primary Care- 7 to 11 years	Pass & Ongoing	0.25
Getting Timely Appointments, Care and information (Q6, 8, 10, and 12)	Pass & Ongoing	0.5
Helpful, Courteous, and Respectful Office Staff (Q24 and 25)	Pass & Ongoing	0.5





Print		
H-CAHPS – Care Transition Metrics	Pass & Ongoing	1
Medicaid Spending on ER and Inpatient Services ±	Pass & Ongoing	1
Medicaid spending on Primary Care and community based behavioral health care	Pass & Ongoing	1
PDI 90– Composite of all measures +/-	Pass & Ongoing	1
Percent of eligible providers with participating agreements with RHIOs, meeting Meaningful Use criteria and able to participate in bidirectional exchange	Pass & Ongoing	1
Percent of PCP meeting PCMH (NCQA) or Advance Primary Care (SHIP) standards	Pass & Ongoing	1
Percent of total Medicaid provider reimbursement received through sub-capitation or other forms of non-FFS reimbursement	Pass & Ongoing	N/A



Save & Return

Achievement Value (AV) Scorecard DY2, Q1 April 1, 2016 - June 30, 2016 (Non-Payment Quarter)

Community Partners of Western New York - Project 2.b.iv

Print

mary Care - Usual Source of Care - Q2	Pass & Ongoing	0.5
mary Care - Usual Source of Care - Q2	Pass & Ongoing	0.5
mary Care - Length of Relationship - Q3	Pass & Ongoing	0.5
I 90 – Composite of all measures +/-	Pass & Ongoing	1
tentially Avoidable Readmissions	Pass & Ongoing	1
tentially Avoidable Emergency Room Visits	Pass & Ongoing	1
t	centially Avoidable Readmissions	tentially Avoidable Readmissions Pass & Ongoing



Print

Achievement Value (AV) Scorecard DY2, Q1 April 1, 2016 - June 30, 2016 (Non-Payment Quarter)

Community Partners of Western New York - Project 2.c.ii

	Project Snapshot					
Project Domain System Transformation Projects (Domain 2)						
Project ID	2.c.ii					
Project Title	Expand Usage of Telemedicine in Underserved Areas to Provide Access to otherwise Scarce Services					

Payment Snapshot				
Payment Available (DY2)	\$	737,223.61		
Funding Available for Distribution DY2Q1		-		
Dollars Earned to Date (DY1)	\$	668,675.51		

	2.c.ii Scoresheet								
Domain	Component	Review Status	AVs Available	Net AVs Awarded	Percentage AV	Domain Funding % (DY2)	Domain Funding % (DY2, Q1)	Payment Available (\$)	Net Payment Earned (\$)
	Domain 1 Organizational	Complete	5.00	5.00	100%	60%	60% 0%		
Domain 1	Project Implementation Speed	N/A	0.00	0.00	0%			-	-
	Patient Engagement Speed	Complete	1.00	1.00	100%				
	Domain 1 Subtotal		6.00	6.00	100%	60%	0%	-	-
Domain 2	Domain 2 Pay for Reporting (P4R)	Complete	14.00	14.00	100%	40%	0%	-	-
Domain 2	Domain 2 Pay for Performance (P4P	N/A	N/A	N/A	N/A	0%	0%	-	-
	Domain 2 Subtotal			14.00	100%	40%	0%	-	-
	Total	Complete	20.00	20.00	100%	100%	0%	-	-

Total Project 2.c.ii AVs Awarded: 20 out of 20

Hide Reviewer Comments

Domain 1 Project Milestones - Project 2.c.ii						
AV Driving	Project Requirement and Metric/Deliverable	Required Due Date	Committed Due Date	Milestone Status	Reviewer Status	AVs Awarded
	Module 1 - Major risks to implementation and mitigation strategies	Ongoing	N/A	In Process	Pass & Ongoing	N/A



Save &	Return

Print		Comi	numity Partine	ers of western New York - I	Project Z.C.II
Module 3 - Patient Engagement Speed	Ongoing	N/A	In Process	Pass (with Exception) & Ongoing	1
The Actively Engaged data submitted with your DY2 Q1 quarterly reports is under review by the IA, and was not subject to remediation as part of this quarterly review. The DY2 Q1 Actively Engaged data will be subject to remediation in DY2 Q2 along with the Actively Engaged data reported in DY2 Q2.					
Total				, 5.5	1.00

	Domain 1 Project Prescribed	Milestones - I	Project 2.c.ii			
AV Driving	Project Requirement and Metric/Deliverable	Required Due Date	Committed Due Date	Milestone Status	Reviewer Status	AVs Awarded
•	1. Implement telemedicine services, aimed at reducing avoidable hospital use by increasing patient access to services not otherwise available and/or increasing specialty expertise of primary care providers and their staff in order to increase availability of scarce specialty	3/31/2018	3/31/2018	In Process	Pass & Ongoing	N/A
	2. Provide equipment specifications and rationale for equipment choice (including cost of acquisition, maintenance and sustainability of service).	3/31/2017	3/31/2017	In Process	Pass & Ongoing	N/A
	3. Define service area and participating providers, with clear delineation between telemedicine hub sites versus spoke sites.	3/31/2017	3/31/2017	In Process	Pass & Ongoing	N/A



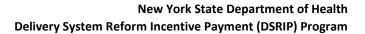
Print		Comn	nunity Partne	ers of Western New York - I	Project 2.c.ii	
4. Procure service agreements for provision of telemedicine services such as specialty services, participating primary care and nurse triage monitoring.	3/31/2017	3/31/2017	In Process	Pass & Ongoing	N/A	
5. Develop standard service protocols, as well as consent and confidentiality standards meeting all federal and state requirements.	3/31/2017	3/31/2017	In Process	Pass & Ongoing	N/A	
6. Coordinate with Medicaid Managed Care Organizations to develop and ensure service authorization and payment strategies are in place to support sustainability of patient care uses.	3/31/2018	3/31/2017	In Process	Pass & Ongoing	N/A	
7. Use EHRs and other technical platforms to track all patients engaged in the project.	3/31/2017	3/31/2017	In Process	Pass & Ongoing	N/A	
Total					0.00	

	Domain 2 Pay for Performance and Pay for Reporting - Project 2.c.ii (all Milestones are P4R in DY1)							
AV Driving	Measure	Reviewer Status	AVs Awarded					
	Adult Access to Preventive or Ambulatory Care - 20 to 44 years	Pass & Ongoing	0.3333333					
	Adult Access to Preventive or Ambulatory Care - 45 to 64 years	Pass & Ongoing	0.3333333					



Save & Return
Print

Adult Access to Preventive or Ambulatory Care - 65 and older	Pass & Ongoing	0.3333333
CAHPS Measures - Care Coordination with provider up-to-date about care received from other providers	Pass & Ongoing	1
Children's Access to Primary Care- 12 to 19 years	Pass & Ongoing	0.25
Children's Access to Primary Care- 12 to 24 months	Pass & Ongoing	0.25
Children's Access to Primary Care- 25 months to 6 years	Pass & Ongoing	0.25
Children's Access to Primary Care- 7 to 11 years	Pass & Ongoing	0.25
Getting Timely Appointments, Care and information (Q6, 8, 10, and 12)	Pass & Ongoing	0.5
Helpful, Courteous, and Respectful Office Staff (Q24 and 25)	Pass & Ongoing	0.5





Print	•	•
H-CAHPS – Care Transition Metrics	Pass & Ongoing	1
Medicaid Spending on ER and Inpatient Services ±	Pass & Ongoing	1
Medicaid spending on Primary Care and community based behavioral health care	Pass & Ongoing	1
PDI 90– Composite of all measures +/-	Pass & Ongoing	1
Percent of eligible providers with participating agreements with RHIOs, meeting Meaningful Use criteria and able to participate in bidirectional exchange	Pass & Ongoing	1
Percent of PCP meeting PCMH (NCQA) or Advance Primary Care (SHIP) standards	Pass & Ongoing	1
Percent of total Medicaid provider reimbursement received through sub-capitation or other forms of non-FFS reimbursement	Pass & Ongoing	N/A



Save & Return

Achievement Value (AV) Scorecard DY2, Q1 April 1, 2016 - June 30, 2016 (Non-Payment Quarter) Community Partners of Western New York - Project 2.c.ii

Print Potentially Avoidable Emergency Room Visits Pass & Ongoing 1 Potentially Avoidable Readmissions Pass & Ongoing 1 PQI 90 – Composite of all measures +/-Pass & Ongoing 1 Primary Care - Length of Relationship - Q3 Pass & Ongoing 0.5 Primary Care - Usual Source of Care - Q2 Pass & Ongoing 0.5 Total 14.00



Print

Achievement Value (AV) Scorecard DY2, Q1 April 1, 2016 - June 30, 2016 (Non-Payment Quarter)

Community Partners of Western New York - Project 3.a.i

	Project Snapshot				
Project Domain	Clinical Improvement Projects (Domain 3)				
Project ID	3.a.i				
Project Title	Integration of primary care and behavioral health services				

Payment Snapshot	
Payment Available (DY2)	\$ 837,171.84
Funding Available for Distribution DY2Q1	-
Dollars Earned to Date (DY1)	\$ 759,330.41

		3.a.i Score	sheet									
Domain	Component	Review Status	AVs Available	Net AVs Awarded	Percentage AV	Domain Funding % (DY2)	Domain Funding % (DY2, Q1)	Payment Available (\$)	Net Payment Earned (\$)			
	Domain 1 Organizational	Complete	5.00	5.00	100%	60%						
Domain 1	Project Implementation Speed	N/A	0.00	0.00	0%		0%	-	-			
	Patient Engagement Speed	Complete	1.00	1.00	100%							
	Domain 1 Subtotal	•	6.00	6.00	100%	60%	0%	-	-			
Domain 3	Domain 3 Pay for Reporting (P4R)	Complete	10.00	10.00	100%	16%	0%	-	-			
Domain 5	Domain 3 Pay for Performance	N/A	N/A	N/A	N/A	24%	0%	-	-			
	Domain 3 Subtotal			10.00	100%	40%	0%	-	-			
Total Complete			16.00	16.00	100%	100%	0%	-	-			

Hide Reviewer Comments

Total Project 3.a.i AVs Awarded: 16 out of 16

Domain 1 Project Milestones - Project 3.a.i						
AV Driving	Project Requirement and Metric/Deliverable	Required Due Date	Committed Due Date	Milestone Status	Reviewer Status	AVs Awarded
	Module 1 - Major risks to implementation and mitigation strategies	Ongoing	N/A	In Process	Pass & Ongoing	N/A



Save & Return		Achievement Value (AV) Scorecard DY2, Q1 April 1, 2016 - June 30, 2016 (Non-Payment Quarte Community Partners of Western New York - Project 3.					
	Print			Comi	nunity Partn	ers of Western New York -	Project 3.a.i
	Module 3 - Patient Engager	nent Speed	Ongoing	N/A	In Process	Pass (with Exception) & Ongoing	1
		ubmitted with your DY2 Q1 quarterly reports 1 Actively Engaged data will be subject to rei		•		·	
		Total					1

Domain 1 Project Prescribed Milestones - Project 3.a.i Models 1, 2 and 3 ✓ 3.a.i Model 3 ✓ 3.a.i Model 2 ✓ 3.a.i Model 1 ΑV Committed Required Milestone **Project Requirement and Metric/Deliverable** Model **Reviewer Status** AVs Awarded Driving **Due Date Due Date** Status 1. Co-locate behavioral health services at primary care practice sites. All participating primary care practices must Pass & Ongoing 3/31/2018 3/31/2018 In Process N/A meet 2014 NCQA level 3 PCMH or Advance Primary Care Model standards by DY 3. 2. Develop collaborative evidence-based standards of care including medication management and care engagement 3/31/2017 3/31/2017 In Process Pass & Ongoing N/A process. 3.a.i Model 1



	Print				-	•	
		3. Conduct preventive care screenings, including behavioral health screenings (PHQ-2 or 9 for those screening positive, SBIRT) implemented for all patients to identify unmet needs.	3/31/2018	3/31/2018	In Process	Pass & Ongoing	N/A
		4. Use EHRs or other technical platforms to track all patients engaged in this project.	3/31/2017	3/31/2017	In Process	Pass & Ongoing	N/A
		5. Co-locate primary care services at behavioral health sites.	3/31/2018	3/31/2018	In Process	Pass & Ongoing	N/A
		6. Develop collaborative evidence-based standards of care including medication management and care engagement process.	3/31/2017	3/31/2017	In Process	Pass & Ongoing	N/A
3.a.i Model 2		7. Conduct preventive care screenings, including behavioral health screenings (PHQ-2 or 9 for those screening positive, SBIRT) implemented for all patients to identify unmet needs.	3/31/2018	3/31/2018	In Process	Pass & Ongoing	N/A
		8. Use EHRs or other technical platforms to track all patients engaged in this project.	3/31/2017	3/31/2017	In Process	Pass & Ongoing	N/A
		9. Implement IMPACT Model at Primary Care Sites.	3/31/2018	3/31/2020	On Hold	Pass & Ongoing	N/A

	Print				•	•	•
	•	10. Utilize IMPACT Model collaborative care standards, including developing coordinated evidence-based care standards and policies and procedures for care engagement.	3/31/2017	3/31/2017	On Hold	Pass & Ongoing	N/A
		11. Employ a trained Depression Care Manager meeting requirements of the IMPACT model.	3/31/2017	3/31/2017	On Hold	Pass & Ongoing	N/A
3.a.i Model 3		12. Designate a Psychiatrist meeting requirements of the IMPACT Model.	3/31/2017	3/31/2017	On Hold	Pass & Ongoing	N/A
		13. Measure outcomes as required in the IMPACT Model.	3/31/2018	3/31/2018	On Hold	Pass & Ongoing	N/A
		14. Provide "stepped care" as required by the IMPACT Model.	3/31/2018	3/31/2020	On Hold	Pass & Ongoing	N/A
		15. Use EHRs or other technical platforms to track all patients engaged in this project.	3/31/2017	3/31/2017	On Hold	Pass & Ongoing	N/A
		Total					0



Print

AV Driving	Meas ure	Reviewer Status	AVs Awarded
	Adherence to Antipsychotic Medications for People with Schizophrenia	Pass & Ongoing	1
	Antidepressant Medication Management - Effective Acute Phase Treatment	Pass & Ongoing	0.5
	Antidepressant Medication Management - Effective Continuation Phase Treatment	Pass & Ongoing	0.5
	Cardiovascular Monitoring for People with Cardiovascular Disease and Schizophrenia	Pass & Ongoing	1
	Diabetes Monitoring for People with Diabetes and Schizophrenia	Pass & Ongoing	1
	Diabetes Screening for People with Schizophrenia or Bipolar Disease who are Using Antipsychotic Medication	Pass & Ongoing	1
	Follow-up after hospitalization for Mental Illness - within 30 days	Pass & Ongoing	0.5



Print

Follow-up after hospitalization for Mental Illness - within 7 days	Pass & Ongoing	0.5
Follow-up care for Children Prescribed ADHD Medications - Continuation Phase	Pass & Ongoing	0.5
Follow-up care for Children Prescribed ADHD Medications - Initiation Phase	Pass & Ongoing	0.5
Engagement of Alcohol and Other Drug Dependence Treatment (initiation and 2 visits within 44 days)	Pass & Ongoing	0.5
Initiation of Alcohol and Other Drug Dependence Treatment (1 visit within 14 days)	Pass & Ongoing	0.5
Potentially Preventable Emergency Department Visits (for persons with BH diagnosis) ±	Pass & Ongoing	1
Screening for Clinical Depression and follow-up	Pass & Ongoing	1
Total		10



Print

Achievement Value (AV) Scorecard DY2, Q1 April 1, 2016 - June 30, 2016 (Non-Payment Quarter)

Community Partners of Western New York - Project 3.b.i

	Project Snapshot					
Project Domain	Clinical Improvement Projects (Domain 3)					
Project ID	3.b.i					
Project Title	Evidence-based strategies for disease management in high risk/affected populations. (adult only)					


Payment Snapshot	
Payment Available (DY2)	\$ 603,471.68
Funding Available for Distribution DY2Q1	-
Dollars Earned to Date (DY1)	\$ 556,797.27

			3.b.i Score	sheet					
Domain	Component	Review Status	AVs Available	Net AVs Awarded	Percentage AV	Domain Funding % (DY2)	Domain Funding % (DY2, Q1)	Payment Available (\$)	Net Payment Earned (\$)
	Domain 1 Organizational	Complete	5.00	5.00	100%				
Domain 1	Project Implementation Speed	N/A	0.00	0.00	0%	60%	0%	-	-
	Patient Engagement Speed	Complete	1.00	1.00	100%				
	Domain 1 Subtotal		6.00	6.00	100%	60%	0%	-	-
Domain 3	Domain 3 Pay for Reporting (P4R)	Complete	7.00	7.00	100%	16%	0%	-	-
Domain 5	Domain 3 Pay for Performance (P4P	N/A	N/A	N/A	N/A	24%	0%	-	-
	Domain 2 Subtotal		7.00	7.00	100%	40%	0%	-	-
	Total	Complete	13.00	13.00	100%	100%	0%	-	-

Total Project 3.b.i AVs Awarded: 13 out of 13

Hide Reviewer Comments

	Domain 1 Project Milestones - Project 3.b.i								
AV Driving	Project Requirement and Metric/Deliverable	Required Due Date	Committed Due Date	Milestone Status	Reviewer Status	AVs Awarded			
	Module 1 - Major risks to implementation and mitigation strategies	Ongoing	N/A	In Process	Pass & Ongoing	N/A			





Print			Comi	nunity Partne	ers of western New York -	Project 3.b.i
Module 3 - Patient Engager	ment Speed	Ongoing	N/A	In Process	Pass (with Exception) & Ongoing	1
, , ,	ubmitted with your DY2 Q1 quarterly reports 21 Actively Engaged data will be subject to re		•		•	
	Total					1.00

	Domain 1 Project Prescribed	Milestones -	Project 3.b.i			
AV Driving	Project Requirement and Metric/Deliverable	Required Due Date	Committed Due Date	Milestone Status	Reviewer Status	AVs Awarded
	Implement program to improve management of cardiovascular disease using evidence-based strategies in the ambulatory and community care setting.	3/31/2018	3/31/2018	In Process	Pass & Ongoing	N/A
•	2. Ensure that all PPS safety net providers are actively connected to EHR systems with local health information exchange/RHIO/SHIN-NY and share health information among clinical partners, including direct exchange (secure messaging), alerts and patient record look up, by the	3/31/2018	3/31/2018	In Process	Pass & Ongoing	N/A
	3. Ensure that EHR systems used by participating safety net providers meet Meaningful Use and PCMH Level 3 standards and/or APCM by the end of Demonstration Year 3.	3/31/2018	3/31/2018	In Process	Pass & Ongoing	N/A



Print

this project.	3/31/2017	3/31/2017	In Process	Pass & Ongoing	N/A
5. Use the EHR to prompt providers to complete the 5 A's of tobacco control (Ask, Assess, Advise, Assist, and Arrange).	3/31/2017	3/31/2017	In Process	Pass & Ongoing	N/A
6. Adopt and follow standardized treatment protocols for hypertension and elevated cholesterol.	3/31/2017	3/31/2017	In Process	Pass & Ongoing	N/A
7. Develop care coordination teams including use of nursing staff,					
pharmacists, dieticians and community health workers to address lifestyle changes, medication adherence, health literacy issues, and	3/31/2017	3/31/2017	In Process	Pass & Ongoing	N/A
patient self-efficacy and confidence in self-management.					
8. Provide opportunities for follow-up blood pressure checks without a	3/31/2018	3/31/2018	In Process	Pass & Ongoing	N/A
copayment or advanced appointment.	3/31/2010	3/31/2010			.,,,
O. Francisch hat all shoff involved in recognition and recording blood					
9. Ensure that all staff involved in measuring and recording blood pressure are using correct measurement techniques and equipment.	3/31/2017	3/31/2017	In Process	Pass & Ongoing	N/A
10. Identify patients who have repeated elevated blood pressure	2/24/2043	2/24/2043		Dani 8 Oversia	81/2
readings in the medical record but do not have a diagnosis of hypertension and schedule them for a hypertension visit.	3/31/2018	3/31/2018	In Process	Pass & Ongoing	N/A



Print

11. 'Prescribe once-daily regimens or fixed-dose combination pills when appropriate.	3/31/2017	3/31/2017	In Process	Pass & Ongoing	N/A
12. Document patient driven self-management goals in the medical record and review with patients at each visit.	3/31/2018	3/31/2018	In Process	Pass & Ongoing	N/A
13. Follow up with referrals to community based programs to document participation and behavioral and health status changes.	3/31/2018	3/31/2018	In Process	Pass & Ongoing	N/A
14. Develop and implement protocols for home blood pressure monitoring with follow up support.	3/31/2017	3/31/2017	In Process	Pass & Ongoing	N/A
15. Generate lists of patients with hypertension who have not had a recent visit and schedule a follow up visit.	3/31/2017	3/31/2017	In Process	Pass & Ongoing	N/A
16. Facilitate referrals to NYS Smoker's Quitline.	3/31/2017	3/31/2017	In Process	Pass & Ongoing	N/A
17. Perform additional actions including "hot spotting" strategies in high risk neighborhoods, linkages to Health Homes for the highest risk	3/31/2018	3/31/2018	In Process	Pass & Ongoing	N/A
18. Adopt strategies from the Million Hearts Campaign.	3/31/2017	3/31/2017	In Process	Pass & Ongoing	N/A



Print		Comi	numey Furthe	ers of western New York -	rioject 3.b.i
19. Form agreements with the Medicaid Managed Care organizations serving the affected population to coordinate services under this	3/31/2018	3/31/2018	In Process	Pass & Ongoing	N/A
20. Engage a majority (at least 80%) of primary care providers in this project.	3/31/2017	3/31/2017	In Process	Pass & Ongoing	N/A
Total					0.00

	Domain 3 Pay for Performance and Pay for Reporting - Project 3.b.i (all Milestones are P4R in DY1)								
AV Driving	Measure	Reviewer Status	AVs Awarded						
	Aspirin Use	Pass & Ongoing	0.5						
	Discussion of Risks and Benefits of Aspirin Use	Pass & Ongoing	0.5						
	Controlling High Blood Pressure	Pass & Ongoing	1						
	Flu Shots for Adults Ages 18 – 64	Pass & Ongoing	1						



Save & Return

Achievement Value (AV) Scorecard DY2, Q1 April 1, 2016 - June 30, 2016 (Non-Payment Quarter)

Community Partners of Western New York - Project 3.b.i

Print Health Literacy (QHL13, 14, and 16) Pass & Ongoing 1 Medical Assistance with Smoking and Tobacco Use Cessation - Advised to Quit Pass & Ongoing 0.3333333 Medical Assistance with Smoking and Tobacco Use Cessation - Discussed Cessation Medication Pass & Ongoing 0.3333333 Medical Assistance with Smoking and Tobacco Use Cessation - Discussed Cessation Strategies Pass & Ongoing 0.3333333 Prevention Quality Indicator # 13 (Angina without procedure) ± Pass & Ongoing 1 Prevention Quality Indicator # 7 (HTN) ± Pass & Ongoing 1 **Total** 7.00



Print

Achievement Value (AV) Scorecard DY2, Q1 April 1, 2016 - June 30, 2016 (Non-Payment Quarter)

Community Partners of Western New York - Project 3.f.i

Project Snapshot								
Project Domain Clinical Improvement Projects (Domain 3)								
Project ID	3.f.i							
Project Title	Increase support programs for maternal and child health (including high risk pregnancies)							

Payment Snapshot	
Payment Available (DY2)	\$ 662,812.12
Funding Available for Distribution DY2Q1	-
Dollars Earned to Date (DY1)	\$ 621,913.35

	3.f.i Scoresheet								
Domain	Component	Review Status	AVs Available	Net AVs Awarded	Percentage AV	Domain Funding % (DY2)	Domain Funding % (DY2, Q1)	Payment Available (\$)	Net Payment Earned (\$)
	Domain 1 Organizational	Complete	5.00	5.00	100%				
Domain 1	Project Implementation Speed	N/A	0.00	0.00	0%	60%	0%	-	-
	Patient Engagement Speed	Complete	1.00	1.00	100%				
	Domain 1 Subtotal		6.00	6.00	100%	60%	0%	-	-
Domain 3	Domain 3 Pay for Reporting (P4R)	Complete	7.00	7.00	100%	16%	0%	-	-
Domain 5	Domain 3 Pay for Performance	N/A	N/A	N/A	N/A	24%	0%	-	-
	Domain 3 Subtotal		7.00	7.00	100%	40%	0%	-	-
	Total	Complete	13.00	13.00	100%	100%	0%	-	-

Hide Reviewer Comments

Total Project 3.f.i AVs Awarded: 13 out of 13

	Domain 1 Project Milestones - Project 3.f.i								
AV Driving	Project Requirement and Metric/Deliverable	Required Due Date	Committed Due Date	Milestone Status	Reviewer Status	AVs Awarded			
	Module 1 - Major risks to implementation and mitigation strategies	Ongoing	N/A	In Process	Pass & Ongoing	N/A			



	Save & Return	Achievement Value	e (AV) Scorecard DY2, Q1 April 1, 2016 - June 30, 2016 (Non-Payment Qu				
	Print	1		Com	munity Partn	ers of Western New York -	Project 3.f.
_							
	Module 3 - Patient Engage	ment Speed	Ongoing	N/A	In Process	Pass (with Exception) & Ongoing	1
		submitted with your DY2 Q1 quarterly reports Q1 Actively Engaged data will be subject to re		•		•	
	quarterly review. The B12 (Total	Treatation in L	ore QE diong	THE FICE	ier, Engagea data reported	1

	Domain 1 Project Prescribed Milestones - Project 3.f.i Models 1, 2 and 3								
		✓ 3.f.i Model 1 ✓ 3.f.i	Model 2	✓ 3.f.i Model 3					
Model	Model AV Project Requirement and Metric/Deliverable			Committed Due Date	Milestone Status	Reviewer Status	AVs Awarded		
1. Implement an evidence-based home visitation model, such as the Nurse Family Partnership, for pregnant high-risk mothers including high-risk first time mothers.		3/31/2018	3/31/2018	In Process	Pass & Ongoing	N/A			
		2. Develop a referral system for early identification of women who are or may be at high-risk.	3/31/2017	3/31/2017	In Process	Pass & Ongoing	N/A		
3.f.i Model 1									
3.1.1 Wodel 1		3. Establish a quality oversight committee of OB/GYN and primary care providers to monitor quality outcomes and implement new or change activities as appropriate.	3/31/2017	3/31/2017	In Process	Pass & Ongoing	N/A		



Print

	Print						
		4. Use EHRs or other IT platforms to track all patients engaged in this project.	3/31/2017	3/31/2017	In Process	Pass & Ongoing	N/A
	•	5. Identify and engage a regional medical center with expertise in management of high-risk pregnancies and infants (must have Level 3 NICU services or Regional Perinatal Center).	3/31/2018	3/31/2020	On Hold	Pass & Ongoing	N/A
	6. Develop a multidisciplinary team of exper and social support expertise who will co-mar high-risk mother and infant with local comm obstetricians and pediatric providers.		3/31/2017	In Process	On Hold	Pass & Ongoing	N/A
		7. Develop service MOUs between multidisciplinary team and OB/GYN providers.	3/31/2018	3/31/2020	On Hold	Pass & Ongoing	N/A
3.f.i Model 2		8. Utilize best evidence care guidelines for management of high risk pregnancies and newborns and implement uniform clinical protocols based upon evidence-based guidelines.	3/31/2017	3/31/2017	On Hold	Pass & Ongoing	N/A
5.1.1 Model 2							



	Print						
	•	9. Ensure that all PPS safety net providers are actively sharing EHR systems or other IT platforms with local health information exchange/RHIO/SHIN-NY and sharing health information among clinical partners, including direct exchange (secure messaging), alerts and patient record look up, by the end of DY 3.	3/31/2018	3/31/2018	On Hold	Pass & Ongoing	N/A
	•	10. Ensure that EHR systems or other IT platforms used by participating safety net providers meet Meaningful Use and PCMH Level 3 standards and/or APCM by the end of Demonstration Year 3.	3/31/2018	3/31/2018	On Hold	Pass & Ongoing	N/A
		11. Use EHRs or other IT platforms to track all patients engaged in this project.	3/31/2017	3/31/2017	On Hold	Pass & Ongoing	N/A
		the model of the Maternal and Infant Community Health Collaboratives (MICHC) program: access NYSDOH funded CHW	3/31/2018	3/31/2020	On Hold	Pass & Ongoing	N/A
	•	13. Employ a Community Health Worker Coordinator responsible for supervision of 4 – 6 community health workers. Duties and qualifications are per NYS DOH criteria.	3/31/2018	3/31/2020	On Hold	Pass & Ongoing	N/A
		Workers who meet criteria such as cultural competence,	3/31/2017	3/31/2020	On Hold	Pass & Ongoing	N/A



	Print			Comi	munity Partn	ers of Western New York -	Project 3.f.i
3.f.i Model 3							
		15. Establish protocols for deployment of CHW.	3/31/2017	3/31/2020	On Hold	Pass & Ongoing	N/A
		16. Coordinate with the Medicaid Managed Care organizations serving the target population.	3/31/2018	3/31/2020	On Hold	Pass & Ongoing	N/A
		17. Use EHRs or other IT platforms to track all patients engaged in this project.	3/31/2017	3/31/2017	On Hold	Pass & Ongoing	N/A
		Total					0

	Domain 3 Pay for Performance and Pay for Reporting - Project 3.f.i (all Milestones are P4R	in DY1)	
AV Driving	Measure	Reviewer Status	AVs Awarded
	Childhood Immunization Status (Combination 3 – 4313314)	Pass & Ongoing	1
	Early Elective Deliveries ±	Pass & Ongoing	1
	Frequency of Ongoing Prenatal Care (81% or more)	Pass & Ongoing	1



Save & Return

Achievement Value (AV) Scorecard DY2, Q1 April 1, 2016 - June 30, 2016 (Non-Payment Quarter)

Community Partners of Western New York - Project 3.f.i

Print Lead Screening in Children Pass & Ongoing 1 Prenatal and Postpartum Care - Postpartum Visits Pass & Ongoing 0.5 Prenatal and Postpartum Care - Timeliness of Prenatal Care Pass & Ongoing 0.5 Prevention Quality Indicator # 9 Low Birth Weight ± Pass & Ongoing 1 Well Care Visits in the first 15 months (5 or more Visits) Pass & Ongoing 1 Total 7



Print

Achievement Value (AV) Scorecard DY2, Q1 April 1, 2016 - June 30, 2016 (Non-Payment Quarter)

Community Partners of Western New York - Project 3.g.i

Project Snapshot								
Project Domain	Clinical Improvement Projects (Domain 3)							
Project ID	3.g.i							
Project Title	Integration of palliative care into the PCMH model							

Payment Snapshot	
Payment Available (DY2)	\$ 452,270.58
Funding Available for Distribution DY2Q1	-
Dollars Earned to Date (DY1)	\$ 410,217.82

			3.g.i Score	sheet					
Domain	Component	Review Status	AVs Available	Net AVs Awarded	Percentage AV	Domain Funding % (DY2)	Domain Funding % (DY2, Q1)	Payment Available (\$)	Net Payment Earned (\$)
	Domain 1 Organizational	Complete	5.00	5.00	100%		0%		-
Domain 1	Project Implementation Speed	N/A	0.00	0.00	0%	60%		-	-
	Patient Engagement Speed	Complete	1.00	1.00	100%				
	Domain 1 Subtotal		6.00	6.00	100%	60%	0%	-	-
Domain 3	Domain 3 Pay for Reporting (P4R)	Complete	1.00	1.00	100%	16%	0%	-	-
Domain 5	Domain 3 Pay for Performance (P4P	N/A	N/A	N/A	N/A	24%	0%	-	-
	Domain 2 Subtotal Total Complete			1.00	100%	40%	0%	-	-
				7.00	100%	100%	0%	-	-

Total Project 3.g.i AVs Awarded: 7 out of 7

Hide Reviewer Comments

	Domain 1 Project Milestones - Project 3.g.i								
AV Driving	Project Requirement and Metric/Deliverable	Required Due Date	Committed Due Date	Milestone Status	Reviewer Status	AVs Awarded			
	Module 1 - Major risks to implementation and mitigation strategies	Ongoing	N/A	In Process	Pass & Ongoing	N/A			



Print		Comi	munity Partne	ers of Western New York -	Project 3.g.i				
Module 3 - Patient Engagement Speed	Ongoing	N/A	In Process	Pass (with Exception) & Ongoing	1				
The Actively Engaged data submitted with your DY2 Q1 quarterly reports quarterly review. The DY2 Q1 Actively Engaged data will be subject to re-									
Total					1.00				

	Domain 1 Project Prescribed	Milestones -	Project 3.g.i			
AV Driving	Project Requirement and Metric/Deliverable	Required Due Date	Committed Due Date	Milestone Status	Reviewer Status	AVs Awarded
	1. Integrate Palliative Care into appropriate participating PCPs that have, or will have, achieved NCQA PCMH and/or APCM certification.	3/31/2018	3/31/2018	In Process	Pass & Ongoing	N/A
	2. Develop partnerships with community and provider resources including Hospice to bring the palliative care supports and services into	3/31/2017	3/31/2017	In Process	Pass & Ongoing	N/A
	3. Develop and adopt clinical guidelines agreed to by all partners including services and eligibility.	3/31/2017	3/31/2017	In Process	Pass & Ongoing	N/A
	4. Engage staff in trainings to increase role-appropriate competence in palliative care skills and protocols developed by the PPS.	3/31/2017	3/31/2017	In Process	Pass & Ongoing	N/A



Save & Return

Print		Comr	nunity Partne	ers of Western New York -	Project 3.g.i
5. Engage with Medicaid Managed Care to address coverage of services.	3/31/2018	3/31/2018	In Process	Pass & Ongoing	N/A
6. Use EHRs or other IT platforms to track all patients engaged in this project.	3/31/2017	3/31/2017	In Process	Pass & Ongoing	N/A
Total					0.00

	Domain 3 Pay for Performance and Pay for Reporting - Project 3.g.i (all Milestones are P4R in DY1)							
AV Driving	Measure	Reviewer Status	AVs Awarded					
	Proxy Palliative Care Measure	Pass & Ongoing	1					
	Total		1.00					



Print

Achievement Value (AV) Scorecard DY2, Q1 April 1, 2016 - June 30, 2016 (Non-Payment Quarter)

Community Partners of Western New York - Project 4.a.i

Project Snapshot						
Project Domain Domain 4: Population-wide Projects: New York's						
Project ID 4.a.i						
Project Title	Promote mental, emotional and behavioral (MEB) well-being in communities					


Payment Snapshot				
Payment Available (DY2)	\$	455,276.35		
Funding Available for Distribution DY2Q1		-		
Dollars Earned to Date (DY1)	\$	427,183.56		

	4.a.i Scoresheet								
Domain	Component	Review Status	AVs Available	Net AVs Awarded	Percentage AV	Domain Funding % (DY2)	Domain Funding % (DY2, Q1)	Payment Available (\$)	Net Payment Earned (\$)
	Domain 1 Organizational	Complete	5.00	5.00	100%	60%	0%		
Domain 1	Project Implementation Speed	N/A	0.00	0.00	0%			-	-
	Patient Engagement Speed	N/A	0.00	0.00	0%				
	Domain 1 Subtotal		5.00	5.00	100%	60%	0%	-	-
Domain 4	Domain 4 Pay for Reporting (P4R)	Complete	11.00	11.00	100%	40%	0%	-	-
Domain 4	Domain 4 Pay for Performance (P4P	N/A	N/A	N/A	N/A	0%	0%	-	-
	Domain 4 Subtotal			11.00	100%	40%	0%	-	-
	Total	Complete	16.00	16.00	100%	100%	0%	-	-

Total Project 4.a.i AVs Awarded: 16 out of 16

Hide Reviewer Comments

	Domain 4 Pay for Performance and Pay for Reporting - Project 4.a.i (all Milestones are P4R in DY1)							
AV Driving	Measure	Reviewer Status	AVs Awarded					
	Age-adjusted preventable hospitalizations rate per 10,000 - Aged 18+ years – Ratio of Hispanics to White non-Hispanics	Pass & Ongoing	1					





Print	-	-
Age-adjusted suicide death rate per 100,000	Pass & Ongoing	1
Percentage of adults with health insurance - Aged 18- 64 years	Pass & Ongoing	1
Percentage of premature death (before age 65 years)	Pass & Ongoing	1
Percentage of premature death (before age 65 years) – Ratio of Black non-Hispanics to White non-Hispanics	Pass & Ongoing	1
Percentage of premature death (before age 65 years) – Ratio of Hispanics to White non-Hispanics	Pass & Ongoing	1
Age-adjusted percentage of adult binge drinking during the past month	Pass & Ongoing	1
Age-adjusted percentage of adults who have a regular health care provider - Aged 18+ years	Pass & Ongoing	1



Save & Return

Achievement Value (AV) Scorecard DY2, Q1 April 1, 2016 - June 30, 2016 (Non-Payment Quarter)

Community Partners of Western New York - Project 4.a.i

Print

Age-adjusted percentage of adults with poor mental health for 14 or more days in the last month	Pass & Ongoing	1
Age-adjusted preventable hospitalizations rate per 10,000 - Aged 18+ years	Pass & Ongoing	1
Age-adjusted preventable hospitalizations rate per 10,000 - Aged 18+ years – Ratio of Black non-Hispanics to White non-Hispanics	Pass & Ongoing	1
Total		11.00



Print

Achievement Value (AV) Scorecard DY2, Q1 April 1, 2016 - June 30, 2016 (Non-Payment Quarter)

Community Partners of Western New York - Project 4.b.i

Project Snapshot					
Project Domain Domain 4: Population-wide Projects: New York					
Project ID	4.b.i				
Project Title	Promote Tobacco Use Cessation, especially among low SES populations and those with poor mental health				

Payment Snapshot					
Payment Available (DY2)	\$	546,972.36			
Funding Available for Distribution DY2Q1		-			
Dollars Earned to Date (DY1)	\$	513,221.47			

	4.b.i Scoresheet									
Domain	Component	Review Status	AVs Available	Net AVs Awarded	Percentage AV	Domain Funding % (DY2)	Domain Funding % (DY2, Q1)	Payment Available (\$)	Net Payment Earned (\$)	
	Domain 1 Organizational	Complete	5.00	5.00	100%					
Domain 1	Project Implementation Speed	N/A	0.00	0.00	0%	60%	0%	-	-	
	Patient Engagement Speed	N/A	0.00	0.00	0%					
	Domain 1 Subtotal		5.00	5.00	100%	60%	0%	-	-	
Domain 4	Domain 4 Pay for Reporting (P4R)	Complete	9.00	9.00	100%	40%	0%	-	-	
Domain 4	Domain 4 Pay for Performance (P4P)	N/A	N/A	N/A	N/A	0%	0%	-	-	
	Domain 4 Subtotal			9.00	100%	40%	0%	-	-	
	Total	Complete	14.00	14.00	100%	100%	0%	-	-	

Total Project 4.b.i AVs Awarded: 14 out of 14

Hide Reviewer Comments

Domain 4 Pay for Performance and Pay for Reporting - Project 4.b.i (all Milestones are P4R in DY1)						
AV Driving	Measure	Reviewer Status	AVs Awarded			
	Age-adjusted preventable hospitalizations rate per 10,000 - Aged 18+ years – Ratio of Hispanics to White non-Hispanics	Pass & Ongoing	1			



Print		
Percentage of adults with health insurance - Aged 18- 64 years	Pass & Ongoing	1
Percentage of cigarette smoking among adults	Pass & Ongoing	1
Percentage of premature death (before age 65 years)	Pass & Ongoing	1
Percentage of premature death (before age 65 years) – Ratio of Black non-Hispanics to White non-Hispanics	Pass & Ongoing	1
Percentage of premature death (before age 65 years) – Ratio of Hispanics to White non-Hispanics	Pass & Ongoing	1
Age-adjusted percentage of adults who have a regular health care provider - Aged 18+ years	Pass & Ongoing	1
Age-adjusted preventable hospitalizations rate per 10,000 - Aged 18+ years	Pass & Ongoing	1



Save & Return	
---------------	--

Print

•	Age-adjusted preventable hospitalizations rate per 10,000 - Aged 18+ years – Ratio of Black non-Hispanics to White non-Hispanics	Pass & Ongoing	1
Total			9.00