

### Achievement Value (AV) Scorecard Montefiore Hudson Valley Collaborative

	General Instructions									
Step	Description/Link	Image								
1. Enable Content	Click "Enable Content" at the top of the screen to enable macros.	SECURITY WARNING Macros have been disabled. Enable Content								
2. Review AV Scorecard Overview	The AV scorecard Overview is a summary of the report	Click to Access AV Scorecard Overview								

	Functionality	
Step	Description/Link	Image
1. Print	All tabs include a print button in the upper left hand corner. The AV Scorecard Overview tab also includes a "Print All" button which will print all relevany reports.	Print All
Scorecard Overview	Ine AV Scorecard Overview tab is the landing page from which detailed project reports can be viewed. From the AV Scorecard Overview" click the relevant project button to access the project tab. From the project tab click "Save and Return" to access the AV Scorecard Overview	Project Link (rick on the purple that helicit is access each behindular project expert    Demail: \(\text{Oranizations fold Projectal}\)
3. Show or Hide reviewer comments	Scorecard Overview Each project tab includes a Show/Hide Reviewer Comments button on the left hand side of the screen. Click "Show Reviewer Comments" to show comments and "Hide Reviewer Comments" to hide comments.	Hide Reviewer Comments



Print Summary

Print All

Achievement Value (AV) Scorecard Montefiore Hudson Valley Collaborative

PPS Information					
Quarter	DY4, Q2 July 1, 2018 - September 30, 2018 (Payment Quarter)				
PPS	Montefiore Hudson Valley Collaborative				
PPS Number	19				

Achievement Value (AV) Scorecard Summary										
Project Link (click on the purple link below to access		AV I				ent Data				
each individual project report)	AVs Available	AVs Awarded	AV Adjustment	Net AVs Awarded	DY2 Q4 Payment Available	DY2 Q4 Payment Earned				
Domain I - Organizational (All Projects)	5.00	5.00	0.00	5.00		nds are embedded oject's payment				
2.a.i	28.00	24.00	0.00	24.00	\$ 2,080,019	\$ 1,331,212				
2.a.iii	29.00	24.00	0.00	24.00	\$ 1,775,918	\$ 1,077,390				
2.a.iv	30.00	24.00	0.00	24.00	\$ 2,081,876	\$ 1,213,436				
2.b.iii	29.00	24.00	0.00	24.00	\$ 1,506,009	\$ 913,645				
3.a.i	15.00	11.00	0.00	11.00	\$ 1,459,700	\$ 973,133				
3.a.ii	15.00	11.00	0.00	11.00	\$ 1,404,263	\$ 936,175				
3.b.i	14.00	13.00	0.00	13.00	\$ 314,977	\$ 279,980				
3.d.iii	12.00	11.50	0.00	11.50	\$ 1,125,027	\$ 928,147				
4.b.i	22.00	22.00	0.00	22.00	\$ 892,158	\$ 892,158				
4.b.ii	22.00	22.00	0.00	22.00	\$ 664,603	\$ 664,603				



Print Summary
Print All

Achievement Value (AV) Scorecard Montefiore Hudson Valley Collaborative

AV Adjustments (Column F)						
Total	216.00	186.50	0.00	186.50 \$	13,304,550 \$	9,209,881



Print

Achievement Value (AV) Scorecard DY4, Q2 July 1, 2018 - September 30, 2018 (Payment Montefiore Hudson Valley Collaborative - Domain 1 Organizational AVs

Domain I Organizational Scoresheet											
Domain I Organizational	Review Status	AVs Available	AVs Awarded	Adjustments	Net AVs	AV					
Workforce Strategy	Complete	1.00	1.00	0.00	1.00	100%					
Section 01 - Budget	Complete	1.00	1.00	0.00	1.00	100%					
Section 02 - Governance	Complete	1.00	1.00	0.00	1.00	100%					
Section 03 - Financial Sustainability	Complete	1.00	1.00	0.00	1.00	100%					
Section 04 - Cultural Competency & Health Literacy	Complete	1.00	1.00	0.00	1.00	100%					
Section 05 - IT Systems and Processes	Complete	N/A	N/A	N/A	N/A	N/A					
Section 06 - Performance Reporting	Complete	N/A	N/A	N/A	N/A	N/A					
Section 07 - Practitioner Engagement	Complete	N/A	N/A	N/A	N/A	N/A					
Section 08 - Population Health Management	Complete	N/A	N/A	N/A	N/A	N/A					
Section 09 - Clinical Integration	Complete	N/A	N/A	N/A	N/A	N/A					
Section 10 - General Project Reporting	Complete	N/A	N/A	N/A	N/A	N/A					
Total	Complete	5.00	5.00	0.00	5.00	100%					

Net Organizational AVs Awarded: 5 out of 5

### **Hide Reviewer Comments**

			Workforce S	Strategy			
Process Measure	AV Driving	Milestone	Required Due Date	Committed Due Date	Milestone Status	Reviewer Status	AV
Workforce Strategy		Workforce Strategy Spending (Baseline)	Ongoing	N/A	Completed	Pass & Complete	
Budget Updates							



		Define target workforce state (in line with DSRIP program's goals)	3/31/2016	N/A	Completed	Pass & Complete
		Create a workforce transition roadmap for achieving defined target workforce	6/30/2016	N/A	Completed	Pass & Complete
dditional /orkforce trategy	•	Perform detailed gap analysis between current state assessment of workforce and projected future state	6/30/2016	N/A	Completed	Pass & Complete
Judget Jpdates non AV- riving)		4. Produce a compensation and benefit analysis, covering impacts on both retrained and redeployed staff, as well as new hires, particularly focusing on full and partial placements	6/30/2016	N/A	Completed	Pass & Complete
	•	5. Develop training strategy	6/30/2016	N/A	Completed	Pass & Complete
	•	Major Risks to Implementation & Risk Mitigation Strategies	N/A	N/A	In Process	Pass & Ongoing
		Major Dependencies on Organizational Workstreams	N/A	N/A	In Process	Pass & Ongoing



	Roles and Responsibilities	N/A	N/A	In Process	Pass & Ongoing	
Additional Workforce						N/A
Strategy Topic Areas	Key Stakeholders	N/A	N/A	In Process	Pass & Ongoing	IN/A
·						
	IT Expectations	N/A	N/A	In Process	Pass & Ongoing	
	Progress Reporting	N/A	N/A	In Process	Pass & Ongoing	
		Total				1

			Section 01 -	Budget			
Process Measure	AV Driving	Milestone	Required Due Date	Committed Due Date	Milestone Status	Reviewer Status	AV Awarded
		Module 1.1 - PPS Budget Report (Baseline)	Ongoing	N/A	Completed	Pass & Complete	
Quartarly		Module 1.2 - PPS Budget Report (Quarterly	Ongoing	N/A	In Process	Pass & Ongoing	
Quarterly Project							
Reports, Project		Module 1.3 - PPS Flow of Funds (Baseline)	Ongoing	N/A	Completed	Pass & Complete	1

1



# Save & Return Print

Achievement Value (AV) Scorecard DY4, Q2 July 1, 2018 - September 30, 2018 (Payment Montefiore Hudson Valley Collaborative - Domain 1 Organizational AVs

Budget and Flow of					
Funds	Module 1.4 - PPS Flow of Funds (Quarterly)	Ongoing	N/A	In Process	Pass & Ongoing
	Quarterly Progress Reports	N/A	N/A	In Process	Pass & Ongoing

Total

			Section 02 - Go	vernance			
Process Measure	AV Driving	Milestone	Required Due Date	Committed Due Date	Milestone Status	Reviewer Status	AV Awarded
		1. Finalize governance structure and subcommittee structure	9/30/2015	N/A	Completed	Pass & Complete	
Governance Structure		Establish a clinical governance structure, including clinical quality committees for each DSRIP project	12/31/2015	N/A	Completed	Pass & Complete	
Updates							1
		3. Finalize bylaws and policies or Committee Guidelines where applicable	9/30/2015	N/A	Completed	Pass & Complete	
Governance Process		Establish governance structure reporting and monitoring processes	12/31/2015	N/A	Completed	Pass & Complete	
Update							



	•	5. Finalize community engagement plan, including communications with the public and non-provider organizations (e.g. schools, churches, homeless services,	3/31/2016	N/A	Completed	Pass & Complete	
		6. Finalize partnership agreements or contracts with CBOs	N/A	N/A	Completed	Pass & Complete	
dditional				'	'		
Governance Milestones non AV-	•	7. Finalize agency coordination plan aimed at engaging appropriate public sector agencies at state and local levels (e.g. local departments of health and	N/A	N/A	Completed	Pass & Complete	N/A
riving)							
		8. Finalize workforce communication and engagement plan	6/30/2016	N/A	Completed	Pass & Complete	
		9. Inclusion of CBOs in PPS Implementation	N/A	N/A	Completed	Pass & Complete	
		Major Risks to Implementation & Risk Mitigation Strategies	N/A	N/A	In Process	Pass & Ongoing	
		Major Dependencies on Organizational Workstreams	N/A	N/A	In Process	Pass & Ongoing	
		Roles and Responsibilities	N/A	N/A	In Process	Pass & Ongoing	
1							



	Print Print								
Additional Governance							N/A		
Topic Areas		Key Stakeholders	N/A	N/A	In Process	Pass & Ongoing	N/A		
		IT Expectations	N/A	N/A	In Process	Pass & Ongoing			
		Progress Reporting	N/A	N/A	In Process	Pass & Ongoing			
			Total				1		

	Section 03 - Financial Sustainability								
Process Measure	AV Driving	Milestone	Required Due Date	Committed Due Date	Milestone Status	Reviewer Status	AV Awarded		
		1. Finalize PPS finance structure, including reporting structure	12/31/2015	N/A	Completed	Pass & Complete			
		2. Perform network financial health current state assessment and develop financial sustainability strategy to address key issues.	3/31/2016	N/A	Completed	Pass & Complete			
Financial									
Stability Update		3. Finalize Compliance Plan consistent with New York State Social Services Law 363-d	12/31/2015	N/A	Completed	Pass & Complete	1		



	4. Develop a Value Based Needs Assessment "VNA"	3/31/2017	N/A	Completed	Pass & Complete	
	Major Risks to Implementation & Risk Mitigation Strategies	N/A	N/A	In Process	Pass & Ongoing	
	Major Dependencies on Organizational Workstreams	N/A	N/A	In Process	Pass & Ongoing	
Additional	Roles and Responsibilities	N/A	N/A	In Process	Pass & Ongoing	
inancial						
tability opic Areas	Key Stakeholders	N/A	N/A	In Process	Pass & Ongoing	
	IT Expectations	N/A	N/A	In Process	Pass & Ongoing	
	Progress Reporting	N/A	N/A	In Process	Pass & Ongoing	
		Total				



Section 04 - Cultural Competency & Health Literacy							
Process Measure	AV Driving	Milestone	Required Due Date	Committed Due Date	Milestone Status	Reviewer Status	AV Awarded
		Finalize cultural competency / health literacy strategy.	12/31/2015	N/A	Completed	Pass & Complete	
Cultural							
Competency /Health Literacy		2. Develop a training strategy focused on addressing the drivers of health disparities (beyond the availability of language-appropriate material).	6/30/2016	N/A	Completed	Pass & Complete	1
		Major Risks to Implementation & Risk Mitigation Strategies	N/A	N/A	In Process	Pass & Ongoing	
		Major Dependencies on Organizational Workstreams	N/A	N/A	In Process	Pass & Ongoing	
Additional		Roles and Responsibilities	N/A	N/A	In Process	Pass & Ongoing	
Cultural Competency /Health Literacy Topic Areas							N1/A
		Key Stakeholders	N/A	N/A	In Process	Pass & Ongoing	N/A
				,			
		IT Expectations	N/A	N/A	In Process	Pass & Ongoing	



-					
	Progress Reporting	N/A	N/A	In Process	Pass & Ongoing
		Total			

	Section 05 - IT Systems and Processes								
Process Measure	AV Driving	Milestone	Required Due Date	Committed Due Date	Milestone Status	Reviewer Status	AV Awarded		
	•	1. Perform current state assessment of IT capabilities across network, identifying any critical gaps, including readiness for data sharing and the implementation of interoperable IT platform(s).	6/30/2016	N/A	Complete	Pass & Complete			
	•	Develop an IT Change Management     Strategy.	12/31/2016	N/A	Complete	Pass & Complete			
and Processes	•	3. Develop roadmap to achieving clinical data sharing and interoperable systems across PPS network	3/31/2017	N/A	Complete	Pass & Complete	N/A		
	•	4. Develop a specific plan for engaging attributed members in Qualifying Entities	12/31/2016	N/A	Complete	Pass & Complete			
		5. Develop a data security and confidentiality plan.	6/30/2016	N/A	Complete	Pass & Complete			



	Major Risks to Implementation & Risk Mitigation Strategies	N/A	N/A	In Process	Pass & Ongoing	
	Major Dependencies on Organizational Workstreams	N/A	N/A	In Process	Pass & Ongoing	
Additional IT Systems and	Roles and Responsibilities	N/A	N/A	In Process	Pass & Ongoing	
Processes Topic Areas						N/A
	Key Stakeholders	N/A	N/A	In Process	Pass & Ongoing	
	Progress Reporting	N/A	N/A	In Process	Pass & Ongoing	
		Total				0

Section 06 - Performance Reporting								
Process	AV	Milestone	Required Due	Committed Due	Milestone	Reviewer Status	AV Awarded	
Measure	Driving	ivillestorie	Date	Date	Status	Reviewei Status		
		1. Establish reporting structure for PPS-						
		wide performance reporting and	9/30/2016	N/A	Completed	Pass & Complete		
		communication.					N/A	
Derformanc								



Print

e Reporting	•	2. Develop training program for organizations and individuals throughout the network, focused on clinical quality and performance reporting.	12/31/2016	N/A	Completed	Pass & Complete	N/A	
		Major Risks to Implementation & Risk Mitigation Strategies	N/A	N/A	In Process	Pass & Ongoing		
		Major Dependencies on Organizational Workstreams	N/A	N/A	In Process	Pass & Ongoing		
		Roles and Responsibilities	N/A	N/A	In Process	Pass & Ongoing		
Additional Performanc							N/A	
e Reporting Topic Areas		Key Stakeholders	N/A	N/A	In Process	Pass & Ongoing	N/A	
		IT Expectations	N/A	N/A	In Process	Pass & Ongoing		
		Progress Reporting	N/A	N/A	In Process	Pass & Ongoing		
	Total							



Process Measure	AV Driving	Milestone	Required Due Date	Committed Due Date	Milestone Status	Reviewer Status	AV Awarded
		1. Develop Practitioners communication and engagement plan.	6/30/2016	N/A	Completed	Pass & Complete	
						·	
Practitioner Engagement	•	2. Develop training / education plan targeting practioners and other professional groups, designed to educate them about the DSRIP program and your PPS-specific quality improvement agenda.	12/31/2016	N/A	Completed	Pass & Complete	N/A
		Major Risks to Implementation & Risk	N/A	N/A	In Process	Pass & Ongoing	
		Mitigation Strategies	1471	14/7	111100033	1 000 00 011801118	
		Major Dependencies on Organizational Workstreams	N/A	N/A	In Process	Pass & Ongoing	
		Roles and Responsibilities	N/A	N/A	In Process	Pass & Ongoing	
Additional Practitioner							N/A
Engagement Topic Areas		Key Stakeholders	N/A	N/A	In Process	Pass & Ongoing	,
-		IT Expectations	N/A	N/A	In Process	Pass & Ongoing	



	Save & Return	
_	Print	

	Progress Reporting	N/A	N/A	In Process	Pass & Ongoing	
Total						

	Section 08 - Population Health Management									
Process Measure	AV Driving	Milestone	Required Due Date	Committed Due Date	Milestone Status	Reviewer Status	AV Awarde			
		Develop population health management roadmap.	12/31/2016	N/A	Completed	Pass & Complete	N/A			
Population							1477			
Health		2. Finalize PPS-wide bed reduction plan.	N/A	N/A	In Process	Pass & Ongoing	N/A			
							,,.			
		Major Risks to Implementation & Risk Mitigation Strategies	N/A	N/A	In Process	Pass & Ongoing				
		Major Dependencies on Organizational Workstreams	N/A	N/A	In Process	Pass & Ongoing				
		Roles and Responsibilities	N/A	N/A	In Process	Pass & Ongoing				
Additional Population							N/A			
Health Topic Areas		Key Stakeholders	N/A	N/A	In Process	Pass & Ongoing	NA			



Print			,		<b>.</b>
	IT Expectations	N/A	N/A	In Process	Pass & Ongoing
	Progress Reporting	N/A	N/A	In Process	Pass & Ongoing
		Total			

			Section 09 - Clinic	al Integration			
Process Measure	AV Driving	Milestone	Required Due Date	Committed Due Date	Milestone Status	Reviewer Status	AV Awarded
		1. Perform a clinical integration 'needs assessment'.	12/31/2016	N/A	Completed	Pass & Complete	N/A
Clinical							IN/A
Integration	•	2. Develop a Clinical Integration strategy.	3/31/2017	N/A	Completed	Pass & Complete	N/A
							N/A
		Major Risks to Implementation & Risk Mitigation Strategies	N/A	N/A	In Process	Pass & Ongoing	
		Major Dependencies on Organizational Workstreams	N/A	N/A	In Process	Pass & Ongoing	
		Roles and Responsibilities	N/A	N/A	In Process	Pass & Ongoing	
Additional Clinical							NI/A



# Save & Return Print

Integration Topic Areas		Key Stakeholders	N/A	N/A	In Process	Pass & Ongoing	IN/A
·							
		IT Expectations	N/A	N/A	In Process	Pass & Ongoing	
		Progress Reporting	N/A	N/A	In Process	Pass & Ongoing	
			Total				0



Save & Return

Print

AV Adjustment Scoresheet									
	AVs Per	Total	Total AVs	Total AV	Awarded	Adjusted	Net A	AVs Awarded	
Adjustment		Projects	Available	Net	Percentage	· •	Net	Percentage AV	
	Project	Selected	Available	Awarded	AV	AVs	Awarded		
Organizational Adjustments (applied to all projects)	5.00	10.00	50.00	50.00	100%	0.00	50.00	100%	
Project Adjustments (applied to one project only)	Various	10.00	166.00	136.50	82%	0.00	136.50	82%	
Total			216.00	186.50	86%	0.00	186.50	86%	

Hic	de Reviewer Comments	$\square$ Organizational	☐ Project Adjustments					
	No AV Adjustments							
	Please note that there are no AV adjustments for Montefiore Hudson Valley Collaborative in DY2, Q1							



Print

Achievement Value (AV) Scorecard DY4, Q2 July 1, 2018 - September 30, 2018 (Payment Quarter)

Montefiore Hudson Valley Collaborative - Project 2.a.i

	Project Snapshot							
<b>Project Domain</b>	System Transformation Projects (Domain 2)							
Project ID	2.a.i							
	Create an Integrated Delivery System focused on							
Project Title	Evidence Based Medicine and Population Health							
	Management							

Payment Snapsho	ot	
DY4, Q2 Payment Available	\$	2,080,019
DY4, Q2 Payment Earned	\$	1,331,212

			2.a.i Scores	heet					
Domain	Component	Review Status	AVs Available	Net AVs Awarded	Percentage AV	Domain Funding % (DY4)	Domain Funding % (DY4, Q2)	Payment Available (\$)	Net Payment Earned (\$)
	Domain 1 Organizational	Complete	5.00	5.00	100%				
Domain 1	Project Implementation Speed	N/A	0.00	0.00	0%	20%	20%	416,004	
	Patient Engagement Speed	N/A	0.00	0.00	0%				
	Domain 1 Subtotal		5.00	5.00	100%	20%	20%	416,004	416,004
Domain 2	Domain 2 Pay for Reporting (P4R)	Complete	15.00	15.00	100%	8%	8%	166,402	166,402
Domain 2	Domain 2 Pay for Performance (P4P)	Complete	8.00	4.00	50%	72%	72%	1,497,614	748,807
	Domain 2 Subtotal			19.00	83%	80%	80%	1,664,015	915,209
	Total Complete			24.00	86%	100%	100%	2,080,019	1,331,212

Total Project 2.a.i AVs Awarded: 24 out of 28

### **Hide Reviewer Comments**

	Domain 1 Project Milestones - Project 2.a.i									
AV Driving	Project Requirement and Metric/Deliverable	Required Due Date	Committed Due Date	Milestone Status	Reviewer Status	AVs Awarded				
	Module 1 - Major risks to implementation and mitigation strategies	Ongoing	N/A		Pass & Ongoing	N/A				
	Enter Revie	wer Commen	t							
	Module 2 - Project Implementation Speed	Ongoing	N/A	In Process	Pass & Ongoing	0.00				



Print

Achievement Value (AV) Scorecard DY4, Q2 July 1, 2018 - September 30, 2018 (Payment Quarter)

Montefiore Hudson Valley Collaborative - Project 2.a.i

### Enter Reviewer Comment

Total 0.00

	Domain 1 Project Prescribed M	lilestones - P	roject 2.a.i						
AV Driving	i i	Required Due Date	Committed Due Date	Milestone Status	Reviewer Status	AVs Awarded			
	1. All PPS providers must be included in the Integrated Delivery System. The IDS should include all medical, behavioral, post-acute, long-term care, and community-based service providers within the PPS network; additionally, the IDS structure must include payers and social service organizations, as necessary to support its strategy.	3/31/2018	3/31/2018	Completed	Pass & Complete	N/A			
	Enter Reviewer Comment								
	2. Utilize partnering HH and ACO population health management systems and capabilities to implement the PPS' strategy towards evolving into an IDS.	3/31/2017	3/31/2017	Completed	Pass & Complete	N/A			
	Enter Revie	wer Commen	t						
	3. Ensure patients receive appropriate health care and community support, including medical and behavioral health, post-acute care, long term care and public health services.	3/31/2017	3/31/2017	Completed	Pass & Complete	N/A			
	Enter Reviewer Comment								
	4. Ensure that all PPS safety net providers are actively sharing EHR systems with local health information exchange/RHIO/SHIN-NY and sharing health information among clinical partners, including directed exchange (secure messaging), alerts and patient record look up, by the end of Demonstration Year (DY) 3.	3/31/2018	3/31/2018	Completed	Fail	N/A			
	Enter Reviewer Comment								
	5. Ensure that EHR systems used by participating safety net providers meet Meaningful Use and PCMH Level 3 standards and/or APCM by the end of Demonstration Year 3.	3/31/2018	3/31/2018	Completed	Fail	N/A			



Enter Reviewer Comment						
6. Perform population health management by actively using EHRs and other IT platforms, including use of targeted patient registries, for all participating safety net providers.	3/31/2018	3/31/2018	Completed	Pass & Complete	N/A	
Enter Revie	wer Commen	t				
7. Achieve 2014 Level 3 PCMH primary care certification and/or meet state-determined criteria for Advanced Primary Care Models for all participating PCPs, expand access to primary care providers, and meet EHR Meaningful Use standards by the end of DY 3.	3/31/2018	3/31/2018	Completed	Fail	N/A	
Enter Revie	wer Commen	t				
8. Contract with Medicaid Managed Care Organizations and other payers, as appropriate, as an integrated system and establish value-based payment arrangements.			In Process	Pass & Ongoing	N/A	
Enter Reviewer Comment						
9. Establish monthly meetings with Medicaid MCOs to discuss utilization trends, performance issues, and payment reform.	3/31/2017	3/31/2017	Completed	Pass & Complete	N/A	
Enter Revie	wer Commen	t				
10. Re-enforce the transition towards value-based payment reform by aligning provider compensation to patient outcomes.	3/31/2018	3/31/2018	Completed	Pass & Complete	N/A	
Enter Revie	wer Commen	t				
11. Engage patients in the integrated delivery system through outreach and navigation activities, leveraging community health workers, peers, and culturally competent community-based organizations, as	3/31/2018	3/31/2018	Completed	Pass & Complete	N/A	
Enter Revie	wer Commen	t				
Total						



Print

AV Driving	Measure	Reviewer Status	AVs Awarded
	Adult Access to Preventive or Ambulatory Care - 20 to 44 years	Pass & Ongoing	0.3333333
	Enter Reviewer Comment		
	Adult Access to Preventive or Ambulatory Care - 45 to 64 years	Pass & Ongoing	0.3333333
	Enter Reviewer Comment		
	Adult Access to Preventive or Ambulatory Care - 65 and older	Pass & Ongoing	0.3333333
	Enter Reviewer Comment		
	CAHPS Measures - Care Coordination with provider up-to-date about care received from other providers	Pass & Ongoing	1
	Enter Reviewer Comment		
	Children's Access to Primary Care- 12 to 24 months	Pass & Ongoing	0.25
	Enter Reviewer Comment		
	Children's Access to Primary Care- 25 months to 6 years	Pass & Ongoing	0.25
	Enter Reviewer Comment		
	Children's Access to Primary Care- 7 to 11 years	Pass & Ongoing	0.25
	Enter Reviewer Comment		
	Children's Access to Primary Care- 12 to 19 years	Pass & Ongoing	0.25
	Enter Reviewer Comment		



	Getting Timely Appointments, Care and information (Q6, 8, 10, and 12)	Pass & Ongoing	1
	Enter Reviewer Comment		
	H-CAHPS – Care Transition Metrics	Pass & Ongoing	1
	Enter Reviewer Comment		
	Medicaid Spending on ER and Inpatient Services ±	Pass & Ongoing	1
)	Enter Reviewer Comment		
	Medicaid spending on Primary Care and community based behavioral health care	Pass & Ongoing	1
	Enter Reviewer Comment		
	PDI 90– Composite of all measures +/-	Pass & Ongoing	1
	Enter Reviewer Comment		
	Percent of eligible providers with participating agreements with RHIOs, meeting Meaningful Use criteria and able to participate in bidirectional exchange	Pass & Ongoing	1
	Enter Reviewer Comment		
	Percent of PCP meeting PCMH (NCQA) or Advance Primary Care (SHIP) standards	Pass & Ongoing	1
	Enter Reviewer Comment	'	
	Percent of total Medicaid provider reimbursement received through sub-capitation or other forms of non-FFS reimbursement	Pass & Ongoing	1
,	Enter Reviewer Comment		
	Potentially Avoidable Emergency Room Visits	Pass & Ongoing	1



Enter Reviewer Comment		
Potentially Avoidable Readmissions	Pass & Ongoing	1
Enter Reviewer Comment		
PQI 90 – Composite of all measures +/-	Pass & Ongoing	1
Enter Reviewer Comment		
Primary Care - Length of Relationship - Q3	Pass & Ongoing	0.5
Enter Reviewer Comment		
Primary Care - Usual Source of Care - Q2	Pass & Ongoing	0.5
Enter Reviewer Comment		
Total		15.00

Domain 2 Pay for Performance - Project 2.a.i				
<b>AV Driving</b>	Measure	Reviewer Status	Avardad	
	Adult Access to Preventive or Ambulatory Care - 20 to 44 years	Pass & Ongoing	0.3333333	
	Enter Reviewer Comment			
	Adult Access to Preventive or Ambulatory Care - 45 to 64 years	Pass & Ongoing	0.3333333	
	Enter Reviewer Comment			
	Adult Access to Preventive or Ambulatory Care - 65 and older	Pass & Ongoing	0.3333333	
	Enter Reviewer Comment			
	CAHPS Measures - Care Coordination with provider up-to-date about care received from other providers	Pass & Ongoing	1	
	Enter Reviewer Comment			
	Children's Access to Primary Care- 12 to 24 months	Please Select	0	
	Enter Reviewer Comment			
	Children's Access to Primary Care- 25 months to 6 years	Please Select	0	



# Save & Return Print

Enter Reviewer Comment		
Children's Access to Primary Care- 7 to 11 years	Please Select	0
Enter Reviewer Comment		
Children's Access to Primary Care- 12 to 19 years	Please Select	0
Enter Reviewer Comment		
Getting Timely Appointments, Care and information (Q6, 8, 10, and 12)	Pass & Ongoing	1
Enter Reviewer Comment		
H-CAHPS – Care Transition Metrics	Fail	0
Enter Reviewer Comment		
Potentially Avoidable Emergency Room Visits	Please Select	0
Enter Reviewer Comment		
Potentially Avoidable Readmissions	Fail	0
Enter Reviewer Comment		
Primary Care - Length of Relationship - Q3	Pass & Ongoing	0.5
Enter Reviewer Comment		
Primary Care - Usual Source of Care - Q2	Pass & Ongoing	0.5
Enter Reviewer Comment		
Total		4.00



Print

Achievement Value (AV) Scorecard DY4, Q2 July 1, 2018 - September 30, 2018 (Payment Quarter)

Montefiore Hudson Valley Collaborative - Project 2.a.iii

Project Snapshot					
Project Domain   System Transformation Projects (Domain 2)					
Project ID	2.a.iii				
	Health Home At-Risk Intervention Program:				
Project Title	Proactive management of higher risk patients not				
	currently eligible for Health Homes through access				

Payment Snapshot	
DY4, Q2 Payment Available	\$ 1,775,918
DY4, Q2 Payment Earned	\$ 1,077,390

	2.a.iii Scoresheet								
Domain	Component	Review Status	AVs Available	Net AVs Awarded	Percentage AV	Domain Funding % (DY4)	Domain Funding % (DY4, Q2)	Payment Available (\$)	Net Payment Earned (\$)
	Domain 1 Organizational	Complete	5.00	5.00	100%	20%		355,184	
Domain 1	Project Implementation Speed	N/A	0.00	0.00	0%		20%		295,986
	Patient Engagement Speed	Complete	1.00	0.00	0%				
	Domain 1 Subtotal		6.00	5.00	83%	20%	20%	355,184	295,986
Domain 2	Domain 2 Pay for Reporting (P4R)	Complete	15.00	15.00	100%	8%	8%	142,073	142,073
Domain 2	Domain 2 Pay for Performance (P4P)	Complete	8.00	4.00	50%	72%	72%	1,278,661	639,331
	Domain 2 Subtotal			19.00	83%	80%	80%	1,420,735	781,404
	Total Complete		29.00	24.00	83%	100%	100%	1,775,918	1,077,390

Total Project 2.a.iii AVs Awarded: 24 out of 29

### **Hide Reviewer Comments**

	Domain 1 Project Milestones - Project 2.a.iii						
AV Driving	Project Requirement and Metric/Deliverable	Required Due Date			Reviewer Status	AVs	
			Due Date	Status		Awarded	
•	Module 1 - Major risks to implementation and mitigation strategies	Ongoing	N/A	Completed	Pass & Ongoing	N/A	
	Enter Reviewer Comment						



Print

	Module 2 - Project Implementation Speed	Ongoing	N/A	Completed	Pass & Ongoing	0.00	
	Enter Reviewer Comment						
•	Module 3 - Patient Engagement Speed	Ongoing	N/A	Completed	Fail	0	
	Enter Reviewer Comment						
Total						0.00	

	Domain 1 Project Prescribed M	lilestones - Pr	oject 2.a.iii				
AV Driving	Project Requirement and Metric/Deliverable	Required Due Date	Committed Due Date	Milestone Status	Reviewer Status	AVs Awarded	
	1. Develop a Health Home At-Risk Intervention Program, utilizing participating HHs as well as PCMH/APC PCPs in care coordination within the program.	3/31/2017	3/31/2017	Completed	Pass & Complete	N/A	
	Enter Revie	ewer Commen	nt				
•	2. Ensure all primary care providers participating in the project meet NCQA (2011) accredited Patient Centered Medical Home, Level 3 standards and will achieve NCQA 2014 Level 3 PCMH and/or Advanced Primary Care accreditation by Demonstration Year (DY) 3.	3/31/2018	3/31/2018	Completed	Fail	N/A	
	Enter Reviewer Comment						
	3. Ensure that all participating safety net providers are actively sharing EHR systems with local health information exchange/RHIO/SHIN-NY and sharing health information among clinical partners, including direct exchange (secure messaging), alerts and patient record look up.	3/31/2018	3/31/2018	Completed	Pass & Complete	N/A	
	Enter Reviewer Comment						
	4. Ensure that EHR systems used by participating safety net providers meet Meaningful Use and PCMH Level 3 standards and/or APCM.	3/31/2018	3/31/2018	Completed	Fail	N/A	



	Print		Mon	tefiore Hudso	on Valley Collaborative - P	roject 2.a.iii	
	Enter Revie	wer Commer	nt				
	5. Perform population health management by actively using EHRs and other IT platforms, including use of targeted patient registries, for all participating safety net providers.	3/31/2018	3/31/2018	Completed	Pass & Complete	N/A	
	Enter Revie	wer Commen	nt				
	6. Develop a comprehensive care management plan for each patient to engage him/her in care and to reduce patient risk factors.	3/31/2018	3/31/2018	Completed	Pass & Complete	N/A	
	Enter Revie	wer Commer	nt				
	7. Establish partnerships between primary care providers and the local Health Home for care management services. This plan should clearly delineate roles and responsibilities for both parties.	3/31/2017	3/31/2017	Completed	Fail	N/A	
	Enter Revie	wer Commen	nt				
	8. Establish partnerships between the primary care providers, in concert with the Health Home, with network resources for needed services. Where necessary, the provider will work with local government units (such as SPOAs and public health departments).	3/31/2017	3/31/2017	Completed	Fail	N/A	
	Enter Reviewer Comment						
	9. Implement evidence-based practice guidelines to address risk factor reduction as well as to ensure appropriate management of chronic diseases. Develop educational materials consistent with cultural and linguistic needs of the population.	3/31/2017	3/31/2017	Completed	Fail	N/A	
	Enter Reviewer Comment						
	Total						
	Domain 2 Pay for Reporting - Project 2.a.iii						
AV <b>Dri</b> ving	Measure				Reviewer Status	AVs Awarded	



Adult Access to Preventive or Ambulatory Care - 20 to 44 years	Pass & Ongoing	0.3333333
Enter Reviewer Comment		-
Adult Access to Preventive or Ambulatory Care - 45 to 64 years	Pass & Ongoing	0.3333333
Enter Reviewer Comment		
Adult Access to Preventive or Ambulatory Care - 65 and older	Pass & Ongoing	0.3333333
Enter Reviewer Comment		
CAHPS Measures - Care Coordination with provider up-to-date about care received from other providers	Pass & Ongoing	1
Enter Reviewer Comment		
Children's Access to Primary Care- 12 to 24 months	Pass & Ongoing	0.25
Enter Reviewer Comment		
Children's Access to Primary Care- 25 months to 6 years	Pass & Ongoing	0.25
Enter Reviewer Comment		
Children's Access to Primary Care- 7 to 11 years	Pass & Ongoing	0.25
Enter Reviewer Comment		
Children's Access to Primary Care- 12 to 19 years	Pass & Ongoing	0.25
Enter Reviewer Comment		
Getting Timely Appointments, Care and information (Q6, 8, 10, and 12)	Pass & Ongoing	1



Pilit		
Enter Reviewer Comment		
H-CAHPS – Care Transition Metrics	Pass & Ongoing	1
Enter Reviewer Comment		
Medicaid Spending on ER and Inpatient Services ±	Pass & Ongoing	1
Enter Reviewer Comment		
Medicaid spending on Primary Care and community based behavioral health care	Pass & Ongoing	1
Enter Reviewer Comment		
PDI 90– Composite of all measures +/-	Pass & Ongoing	1
Enter Reviewer Comment		
Percent of eligible providers with participating agreements with RHIOs, meeting Meaningful Use criteria and able to participate in bidirectional exchange	Pass & Ongoing	1
Enter Reviewer Comment		
Percent of PCP meeting PCMH (NCQA) or Advance Primary Care (SHIP) standards	Pass & Ongoing	1
Enter Reviewer Comment		
Percent of total Medicaid provider reimbursement received through sub-capitation or other forms of non-FFS reimbursement	Pass & Ongoing	1
Enter Reviewer Comment		
Potentially Avoidable Emergency Room Visits	Pass & Ongoing	1
Enter Reviewer Comment		



Potentially Avoidable Readmissions	Pass & Ongoing	1		
Enter Reviewer Comment				
PQI 90 – Composite of all measures +/-	Pass & Ongoing	1		
Enter Reviewer Comment				
Primary Care - Length of Relationship - Q3	Pass & Ongoing	0.5		
Enter Reviewer Comment				
Primary Care - Usual Source of Care - Q2	Pass & Ongoing	0.5		
Enter Reviewer Comment				
Total				

	Domain 2 Pay for Performance - Project 2.a.iii					
<b>AV Driving</b>	Measure	Reviewer Status	Avs			
	Adult Access to Preventive or Ambulatory Care - 20 to 44 years	Pass & Ongoing	0.3333333			
	Enter Reviewer Comment					
	Adult Access to Preventive or Ambulatory Care - 45 to 64 years	Pass & Ongoing	0.3333333			
	Enter Reviewer Comment					
	Adult Access to Preventive or Ambulatory Care - 65 and older	Pass & Ongoing	0.3333333			
	Enter Reviewer Comment					
	CAHPS Measures - Care Coordination with provider up-to-date about care received from other providers	Pass & Ongoing	1			
	Enter Reviewer Comment					
	Children's Access to Primary Care- 12 to 24 months	Please Select	0			
	Enter Reviewer Comment					
	Children's Access to Primary Care- 25 months to 6 years	Please Select	0			
	Enter Reviewer Comment					



Print

Children's Access to Primary Care- 7 to 11 years	Please Select	0
Enter Reviewer Comment		
Children's Access to Primary Care- 12 to 19 years	Please Select	0
Enter Reviewer Comment		
Getting Timely Appointments, Care and information (Q6, 8, 10, and 12)	Pass & Ongoing	1
Enter Reviewer Comment		
H-CAHPS – Care Transition Metrics	Fail	0
Enter Reviewer Comment		
Potentially Avoidable Emergency Room Visits	Please Select	0
Enter Reviewer Comment		
Potentially Avoidable Readmissions	Fail	0
Enter Reviewer Comment		
Primary Care - Length of Relationship - Q3	Pass & Ongoing	0.5
Enter Reviewer Comment		
Primary Care - Usual Source of Care - Q2	Pass & Ongoing	0.5
Enter Reviewer Comment		
Total		4.00



Print

Achievement Value (AV) Scorecard DY4, Q2 July 1, 2018 - September 30, 2018 (Payment Quarter)

Montefiore Hudson Valley Collaborative - Project 2.a.iv

Project Snapshot				
<b>Project Domain</b>	System Transformation Projects (Domain 2)			
Project ID	2.a.iv			
Project Title	Create a medical village using existing hospital infrastructure			

Payment Snapshot	
DY4, Q2 Payment Available	\$ 2,081,876
DY4, Q2 Payment Earned	\$ 1,213,436

	2.a.iv Scoresheet								
Domain	Component	Review Status	AVs Available	Net AVs Awarded	Percentage AV	Domain Funding % (DY4)	Domain Funding % (DY4, Q2)	Payment Available (\$)	Net Payment Earned (\$)
	Domain 1 Organizational	Complete	5.00	5.00	100%	20%		20% 416,375	297,411
Domain 1	Project Implementation Speed	Complete	1.00	0.00	0%		20%		
	Patient Engagement Speed	Complete	1.00	0.00	0%				
	Domain 1 Subtotal		7.00	5.00	71%	20%	20%	416,375	297,411
Domain 3	Domain 2 Pay for Reporting (P4R)	Complete	15.00	15.00	100%	8%	8%	166,550	166,550
Domain 2	Domain 2 Pay for Performance (P4P)	Complete	8.00	4.00	50%	72%	72%	1,498,951	749,475
Domain 2 Subtotal		23.00	19.00	83%	80%	80%	1,665,501	916,026	
	Total	Complete	30.00	24.00	80%	100%	100%	2,081,876	1,213,436

Total Project 2.a.iv AVs Awarded: 24 out of 30

### **Hide Reviewer Comments**

	Domain 1 Project Milestones - Project 2.a.iv						
AV Driving	Project Requirement and Metric/Deliverable		Committed Due Date	Milestone Status	Reviewer Status	AVs Awarded	
•	Module 1 - Major risks to implementation and mitigation strategies	Ongoing	N/A	In Process	Pass & Ongoing	N/A	
	Enter Reviewer Comment						



Print

	Module 2 - Project Implementation Speed	Ongoing	N/A	In Process	Pass & Ongoing	0.00		
	Enter Reviewer Comment							
	Module 3 - Patient Engagement Speed	Ongoing	N/A	In Process	Fail	0		
	Enter Reviewer Comment							
Total						0.00		


	Domain 1 Project Prescribed Milestones - Project 2.a.iv							
AV Driving	Project Requirement and Metric/Deliverable	Required Due Date	Committed Due Date	Milestone Status	Reviewer Status	AVs Awarded		
	1. Convert outdated or unneeded hospital capacity into an outpatient							
	services center, stand-alone emergency department/urgent care center	9/30/2018	9/30/2018	In Process	Fail	0.00		
	or other healthcare-related purpose.							
	Enter Revie	wer Commer	nt					
	2. Provide a detailed timeline documenting the specifics of bed reduction							
	and rationale. Specified bed reduction proposed in the project must	3/31/2017	3/31/2017	Completed	Pass & Complete	N/A		
	include active or "staffed" beds.							
	Enter Reviewer Comment							
	3. Ensure that all participating PCPs meet NCQA 2014 Level 3 PCMH							
	accreditation and/or meet state-determined criteria for Advanced	3/31/2018	3/31/2018	Completed	Fail	0.00		
	Primary Care Models by the end of DSRIP Year 3.							
	Enter Reviewer Comment							
	4. Ensure that all safety net providers participating in Medical Villages are							
	actively sharing EHR systems with local health information							
	exchange/RHIO/SHIN-NY and sharing health information among clinical			In Process	Pass & Ongoing	N/A		
	partners, including direct exchange (secure messaging), alerts and							
	patient record look up.							



Print

	Enter Reviewer Comment					
	5. Use EHRs and other technical platforms to track all patients engaged in the project.	3/31/2017	3/31/2017	Completed	Pass & Complete	N/A
	Enter Reviewer Comment					
	6. Ensure that EHR systems used in Medical Villages meet Meaningful Use Stage 2			In Process	Pass & Ongoing	N/A
	Enter Reviewer Comment					
	7. Ensure that services which migrate to a different setting or location					
	(clinic, hospitals, etc.) are supported by the comprehensive community needs assessment.	3/31/2017	3/31/2017	Completed	Pass & Complete	N/A
	Enter Reviewer Comment					
Total						0.00

Domain 2 Pay for Reporting - Project 2.a.iv						
AV Driving	Measure	Reviewer Status	AVs Awarded			
	Adult Access to Preventive or Ambulatory Care - 20 to 44 years	Pass & Ongoing	0.3333333			
	Enter Reviewer Comment					
	Adult Access to Preventive or Ambulatory Care - 45 to 64 years	Pass & Ongoing	0.3333333			
	Enter Reviewer Comment					
	Adult Access to Preventive or Ambulatory Care - 65 and older	Pass & Ongoing	0.3333333			
	Enter Reviewer Comment					
	CAHPS Measures - Care Coordination with provider up-to-date about care received from other providers	Pass & Ongoing	1			





Enter Reviewer Comment		
Children's Access to Primary Care- 12 to 24 months	Pass & Ongoing	0.25
Enter Reviewer Comment		
Children's Access to Primary Care- 25 months to 6 years	Pass & Ongoing	0.25
Enter Reviewer Comment		
Children's Access to Primary Care- 7 to 11 years	Pass & Ongoing	0.25
Enter Reviewer Comment		
Children's Access to Primary Care- 12 to 19 years	Pass & Ongoing	0.25
Enter Reviewer Comment		
Getting Timely Appointments, Care and information (Q6, 8, 10, and 12)	Pass & Ongoing	1
Enter Reviewer Comment		
H-CAHPS – Care Transition Metrics	Pass & Ongoing	1
Enter Reviewer Comment		
Medicaid Spending on ER and Inpatient Services ±	Pass & Ongoing	1
Enter Reviewer Comment		
Medicaid spending on Primary Care and community based behavioral health care	Pass & Ongoing	1
Enter Reviewer Comment		



PDI 90– Composite of all measures +/-	Pass & Ongoing	1
Enter Reviewer Comment		
Percent of eligible providers with participating agreements with RHIOs, meeting Meaningful Use criteria and able to participate in bidirectional exchange	Pass & Ongoing	1
Enter Reviewer Comment		
Percent of PCP meeting PCMH (NCQA) or Advance Primary Care (SHIP) standards	Pass & Ongoing	1
Enter Reviewer Comment		
Percent of total Medicaid provider reimbursement received through sub-capitation or other forms of non-FFS reimbursement	Pass & Ongoing	1
Enter Reviewer Comment		
Potentially Avoidable Emergency Room Visits	Pass & Ongoing	1
Enter Reviewer Comment		
Potentially Avoidable Readmissions	Pass & Ongoing	1
Enter Reviewer Comment		
PQI 90 – Composite of all measures +/-	Pass & Ongoing	1
Enter Reviewer Comment		
Primary Care - Length of Relationship - Q3	Pass & Ongoing	0.5
Enter Reviewer Comment		
Primary Care - Usual Source of Care - Q2	Pass & Ongoing	0.5



Achievement Value (AV) Scorecard DY4, Q2 July 1, 2018 - September 30, 2018 (Payment Quarter)

Montefiore Hudson Valley Collaborative - Project 2.a.iv

Enter Reviewer Comment

Total 15.00

	Domain 2 Pay for Performance - Project 2.a.iv		
<b>AV Driving</b>	Measure	Reviewer Status	Avs
	Adult Access to Preventive or Ambulatory Care - 20 to 44 years	Pass & Ongoing	0.3333333
	Enter Reviewer Comment		
	Adult Access to Preventive or Ambulatory Care - 45 to 64 years	Pass & Ongoing	0.3333333
	Enter Reviewer Comment		
	Adult Access to Preventive or Ambulatory Care - 65 and older	Pass & Ongoing	0.3333333
	Enter Reviewer Comment		
	CAHPS Measures - Care Coordination with provider up-to-date about care received from other providers	Pass & Ongoing	1
	Enter Reviewer Comment		
	Children's Access to Primary Care- 12 to 24 months	Please Select	0
	Enter Reviewer Comment		
	Children's Access to Primary Care- 25 months to 6 years	Please Select	0
	Enter Reviewer Comment		
	Children's Access to Primary Care- 7 to 11 years	Please Select	0
	Enter Reviewer Comment		
	Children's Access to Primary Care- 12 to 19 years	Please Select	0
	Enter Reviewer Comment		
	Getting Timely Appointments, Care and information (Q6, 8, 10, and 12)	Pass & Ongoing	1
	Enter Reviewer Comment		
	H-CAHPS – Care Transition Metrics	Fail	0
	Enter Reviewer Comment		
	Potentially Avoidable Emergency Room Visits	Please Select	0
	Enter Reviewer Comment		
	Potentially Avoidable Readmissions	Fail	0
	Enter Reviewer Comment		



New York State Department of Health Delivery System Reform Incentive Payment (DSRIP) Program

Save & Return

Print

Primary Care - Length of Relationship - Q3	Pass & Ongoing	0.5
Enter Reviewer Comment		
Primary Care - Usual Source of Care - Q2	Pass & Ongoing	0.5
Enter Reviewer Comment		
Total		4.00



Print

Achievement Value (AV) Scorecard DY4, Q2 July 1, 2018 - September 30, 2018 (Payment Quarter)

Montefiore Hudson Valley Collaborative - Project 2.b.iii

Project Snapshot					
<b>Project Domain</b>	System Transformation Projects				
Project ID	2.b.iii				
Project Title	ED care triage for at-risk populations				

Payment Snapshot	
DY4, Q2 Payment Available	\$ 1,506,009
DY4, Q2 Payment Earned	\$ 913,645

	2.b.iii Scoresheet															
Domain	Component	Review Status	AVs Available	Net AVs Awarded	Percentage AV	Domain Funding % (DY4)	Domain Funding % (DY4, Q2)	Payment Available (\$)	Net Payment Earned (\$)							
	Domain 1 Organizational	Complete	5.00	5.00	100%	20%										
Domain 1	Project Implementation Speed	N/A	0.00	0.00	0%		20%	301,202	251,001							
	Patient Engagement Speed	Complete	1.00	0.00	0%											
	Domain 1 Subtotal		6.00	5.00	83%	20%	20%	301,202	251,001							
Domain 2	Domain 2 Pay for Reporting (P4R)	Complete	15.00	15.00	100%	8%	8%	120,481	120,481							
Domain 2	Domain 2 Pay for Performance (P4P)	Complete	8.00	4.00	50%	72%	72%	1,084,326	542,163							
	Domain 2 Subtotal			19.00	83%	80%	80%	1,204,807	662,644							
	Total	Complete	29.00	24.00	83%	100%	100%	1,506,009	913,645							

Total Project 2.b.iii AVs Awarded: 24 out of 29

#### **Hide Reviewer Comments**

	Domain 1 Project Milestones - Project 2.b.iii						
AV Driving	Project Requirement and Metric/Deliverable	Required Due Date	Committed Due Date	Milestone Status	Reviewer Status	AVs Awarded	
	Module 1 - Major risks to implementation and mitigation strategies	Ongoing	N/A	In Process	Pass & Ongoing	N/A	
	Enter Reviewer Comment						



	Module 2 - Project Implementation Speed	Ongoing	N/A	In Process	Pass & Ongoing	0.00
	Enter Reviewer Comment					
	Module 3 - Patient Engagement Speed	Ongoing	N/A	In Process	Fail	0
	Enter Reviewer Comment					
Total					0.00	

	Domain 1 Project Prescribed M	ilestones - Pr	oject 2.b.iii				
AV Driving	Project Requirement and Metric/Deliverable	Required Due Date	Committed Due Date	Milestone Status	Reviewer Status	AVs Awarded	
	1. Establish ED care triage program for at-risk populations	9/30/2017	9/30/2017	Completed	Pass & Complete	N/A	
	Enter Reviewer Comment						
	care providers with an emphasis on those that are PCMHs and have open access scheduling.  a. Achieve NCQA 2014 Level 3 Medical Home standards or NYS Advanced Primary Care Model standards by the end of DSRIP Year 3.  b. Develop process and procedures to establish connectivity between the emergency department and community primary care providers	9/30/2017	9/30/2017	Completed	Fail	N/A	
	Enter Reviewer Comment						



Print Montefiore Hudson Valley Collaborative - Project 2.b.iii						
•	care provider:  a. Patient navigators will assist the presenting patient to receive an immediate appointment with a primary care provider, after required medical screening examination, to validate a non-emergency need.  b. Patient navigator will assist the patient with identifying and accessing needed community support resources.  c. Patient navigator will assist the member in receiving a timely	9/30/2017	9/30/2017	Completed	Pass & Complete	N/A
	Enter Reviewer Comment					
	4. Established protocols allowing ED and first responders - under supervision of the ED practitioners - to transport patients with non-acute disorders to alternate care sites including the PCMH to receive more appropriate level of care. (This requirement is optional.)	3/31/2017	3/31/2017	Completed	Pass (with Exception) & Complete	N/A
	Enter Reviewer Comment					
	5. Use EHRs and other technical platforms to track all patients engaged in the project.	3/31/2017	3/31/2017	Completed	Pass & Complete	N/A
	Enter Reviewer Comment					
	Total					0.00

	Domain 2 Pay for Reporting - Project 2.b.iii					
AV Driving	Measure	Reviewer Status	AVs Awarded			
	Adult Access to Preventive or Ambulatory Care - 20 to 44 years	Pass & Ongoing	0.3333333			
	Enter Reviewer Comment					
	Adult Access to Preventive or Ambulatory Care - 45 to 64 years	Pass & Ongoing	0.3333333			



Enter Reviewer Comment		
Adult Access to Preventive or Ambulatory Care - 65 and older	Pass & Ongoing	0.3333333
Enter Reviewer Comment		
CAHPS Measures - Care Coordination with provider up-to-date about care received from other providers	Pass & Ongoing	1
Enter Reviewer Comment		
Children's Access to Primary Care- 12 to 24 months	Pass & Ongoing	0.25
Enter Reviewer Comment		
Children's Access to Primary Care- 25 months to 6 years	Pass & Ongoing	0.25
Enter Reviewer Comment		
Children's Access to Primary Care- 7 to 11 years	Pass & Ongoing	0.25
Enter Reviewer Comment		
Children's Access to Primary Care- 12 to 19 years	Pass & Ongoing	0.25
Enter Reviewer Comment		
Getting Timely Appointments, Care and information (Q6, 8, 10, and 12)	Pass & Ongoing	1
Enter Reviewer Comment		
H-CAHPS – Care Transition Metrics	Pass & Ongoing	1



Enter Reviewer Comment		
Medicaid Spending on ER and Inpatient Services ±	Pass & Ongoing	1
Enter Reviewer Comment		
Medicaid spending on Primary Care and community based behavioral health care	Pass & Ongoing	1
Enter Reviewer Comment		
PDI 90– Composite of all measures +/-	Pass & Ongoing	1
Enter Reviewer Comment		
Percent of eligible providers with participating agreements with RHIOs, meeting Meaningful Use criteria and able to participate in bidirectional exchange		1
Enter Reviewer Comment		
Percent of PCP meeting PCMH (NCQA) or Advance Primary Care (SHIP) standards	Pass & Ongoing	1
Enter Reviewer Comment		
Percent of total Medicaid provider reimbursement received through sub-capitation or other forms of non-FFS reimbursement	Pass & Ongoing	1
Enter Reviewer Comment		
Potentially Avoidable Emergency Room Visits	Pass & Ongoing	1
Enter Reviewer Comment		
Potentially Avoidable Readmissions	Pass & Ongoing	1



	Enter Reviewer Comment				
	PQI 90 – Composite of all measures +/-	Pass & Ongoing	1		
	Enter Reviewer Comment				
	Primary Care - Length of Relationship - Q3	Pass & Ongoing	0.5		
	Enter Reviewer Comment				
	Primary Care - Usual Source of Care - Q2	Pass & Ongoing	0.5		
	Enter Reviewer Comment				
Total					


	Domain 2 Pay for Performance - Project 2.b.iii		
<b>AV Driving</b>	Measure	Reviewer Status	Avs
	Adult Access to Preventive or Ambulatory Care - 20 to 44 years	Pass & Ongoing	0.3333333
	Enter Reviewer Comment		
	Adult Access to Preventive or Ambulatory Care - 45 to 64 years	Pass & Ongoing	0.3333333
	Enter Reviewer Comment		
	Adult Access to Preventive or Ambulatory Care - 65 and older	Pass & Ongoing	0.3333333
	Enter Reviewer Comment		
	CAHPS Measures - Care Coordination with provider up-to-date about care received from other providers	Pass & Ongoing	1
	Enter Reviewer Comment		
	Children's Access to Primary Care- 12 to 24 months	Please Select	0
	Enter Reviewer Comment		
	Children's Access to Primary Care- 25 months to 6 years	Please Select	0
	Enter Reviewer Comment		
	Children's Access to Primary Care- 7 to 11 years	Please Select	0



### New York State Department of Health Delivery System Reform Incentive Payment (DSRIP) Program

### Save & Return

	Enter Reviewer Comment		
	Children's Access to Primary Care- 12 to 19 years	Please Select	0
	Enter Reviewer Comment		
	Getting Timely Appointments, Care and information (Q6, 8, 10, and 12)	Pass & Ongoing	1
	Enter Reviewer Comment		
	H-CAHPS – Care Transition Metrics	Fail	0
	Enter Reviewer Comment		
P	Potentially Avoidable Emergency Room Visits	Please Select	0
	Enter Reviewer Comment		
	Potentially Avoidable Readmissions	Fail	0
	Enter Reviewer Comment		
	Primary Care - Length of Relationship - Q3	Pass & Ongoing	0.5
	Enter Reviewer Comment		
	Primary Care - Usual Source of Care - Q2	Pass & Ongoing	0.5
	Enter Reviewer Comment		
	Total		4.00





Print

Achievement Value (AV) Scorecard DY4, Q2 July 1, 2018 - September 30, 2018 (Payment Quarter)

Montefiore Hudson Valley Collaborative - Project 3.a.i

Project Snapshot							
<b>Project Domain</b>	Clinical Improvement Projects (Domain 3)						
Project ID	3.a.i						
Project Title	Integration of primary care and behavioral health services						

Payment Snapshot	
DY4, Q2 Payment Available	\$ 1,459,700
DY4, Q2 Payment Earned	\$ 973,133

	3.a.i Scoresheet											
Domain	Component	Review Status	AVs Available	Net AVs Awarded	Percentage AV	Domain Funding % (DY4)	Domain Funding % (DY4, Q2)	Payment Available (\$)	Net Payment Earned (\$)			
	Domain 1 Organizational	Complete	5.00	5.00	100%	20%						
Domain 1	Project Implementation Speed	N/A	0.00	0.00	0%		20%	291,940	243,283			
	Patient Engagement Speed	Complete	1.00	0.00	0%							
	Domain 1 Subtotal		6.00	5.00	83%	20%	20%	291,940	243,283			
Domain 3	Domain 3 Pay for Reporting (P4R)	Complete	2.00	2.00	100%	10%	10%	145,970	145,970			
Domain 3	Domain 3 Pay for Performance	Complete	7.00	4.00	57%	70%	70%	1,021,790	583,880			
	Domain 3 Subtotal			6.00	67%	80%	80%	1,167,760	729,850			
Total Complete			15.00	11.00	73%	100%	100%	1,459,700	973,133			

Total Project 3.a.i AVs Awarded: 11 out of 15

#### Hide Reviewer Comments

	Domain 1 Project Milestones - Project 3.a.i								
AV Driving	Project Requirement and Metric/Deliverable Required Due Date Due Date Status		Milestone Status	Reviewer Status	AVs Awarded				
	Module 1 - Major risks to implementation and mitigation strategies	Ongoing	N/A	In Process	Pass & Ongoing	N/A			
	Enter Reviewer Comment								



Print

	Module 2 - Project Implementation Speed	Ongoing	N/A	In Process	Pass & Ongoing	0.00		
	Enter Reviewer Comment							
	Module 3 - Patient Engagement Speed	Ongoing	N/A	In Process	Fail	0		
	Enter Reviewer Comment							
Total								

Domain 1 Project Prescribed Milestones - Project 3.a.i Models 1, 2 and 3										
	☑ 3.a.i Model 1 ☑ 3.a.i Model 2 ☑ 3.a.i Model 3									
Model	AV Driving	Project Requirement and Metric/Deliverable	Required Due Date	Committed Due Date	Milestone Status	Reviewer Status	AVs Awarded			
	•	1. Co-locate behavioral health services at primary care practice sites. All participating primary care practices must meet 2014 NCQA level 3 PCMH or Advance Primary Care Model standards by DY 3.	3/31/2018	3/31/2018	Completed	Fail	N/A			
		Enter Reviewer Comment								
		Develop collaborative evidence-based standards of care including medication management and care engagement process.	3/31/2017	3/31/2017	Completed	Pass & Complete	N/A			
3.a.i Model 1		Enter Reviewer Comment								
	•	3. Conduct preventive care screenings, including behavioral health screenings (PHQ-2 or 9 for those screening positive, SBIRT) implemented for all patients to identify unmet needs.	3/31/2018	3/31/2018	Completed	Pass & Complete	N/A			
		Enter Reviewer Comment								
		4. Use EHRs or other technical platforms to track all patients engaged in this project.	3/31/2017	3/31/2017	Completed	Pass & Complete	N/A			



Print

		Enter Reviewer Comment					
		5. Co-locate primary care services at behavioral health sites.	3/31/2018	3/31/2018	Completed	Fail	N/A
		En	ter Reviewer	Comment			
		6. Develop collaborative evidence-based standards of care including medication management and care engagement process.	3/31/2017	3/31/2017	Completed	Pass & Complete	N/A
		Ent	ter Reviewer	Comment			
3.a.i Model 2	•	7. Conduct preventive care screenings, including behavioral health screenings (PHQ-2 or 9 for those screening positive, SBIRT) implemented for all patients to identify unmet needs.	3/31/2018	3/31/2018	Completed	Pass & Complete	N/A
		Enter Reviewer Comment					
		8. Use EHRs or other technical platforms to track all patients engaged in this project.	3/31/2017	3/31/2017	Completed	Pass & Complete	N/A
		Enter Reviewer Comment					
		9. Implement IMPACT Model at Primary Care Sites.	3/31/2018	3/31/2018	Completed	Pass & Complete	N/A
		Enter Reviewer Comment					
		10. Utilize IMPACT Model collaborative care standards, including developing coordinated evidence-based care standards and policies and procedures for care engagement.	3/31/2017	3/31/2017	Completed	Pass & Complete	N/A
		En	ter Reviewer	Comment			
		11. Employ a trained Depression Care Manager meeting requirements of the IMPACT model.	3/31/2017	3/31/2017	Completed	Pass & Complete	N/A



		Ent	Enter Reviewer Comment					
3.a.i Model 3		12. Designate a Psychiatrist meeting requirements of the IMPACT Model.	3/31/2017	3/31/2017	Completed	Pass & Complete	N/A	
		Ent	ter Reviewer	Comment				
		13. Measure outcomes as required in the IMPACT Model.	3/31/2018	3/31/2018	Completed	Fail	N/A	
		Enter Reviewer Comment						
		14. Provide "stepped care" as required by the IMPACT Model.	3/31/2018	3/31/2018	Completed	Pass & Complete	N/A	
	Enter Reviewer Comment							
		15. Use EHRs or other technical platforms to track all patients engaged in this project.	3/31/2017	3/31/2017	Completed	Pass & Complete	N/A	
	Enter Reviewer Comment							
Total								

	Domain 3 Pay for Performance and Pay for Reporting					
AV Driving	Measure	Reviewer Status	AVs Awarded			
	Follow-up care for Children Prescribed ADHD Medications - Continuation Phase	Pass & Ongoing	0.5			
	P4R Measure DY4, Q2					
	Follow-up care for Children Prescribed ADHD Medications - Initiation Phase	Pass & Ongoing	0.5			
	P4R Measure DY4, Q2					
	Screening for Clinical Depression and follow-up	Pass & Ongoing	1			



Achievement Value (AV) Scorecard DY4, Q2 July 1, 2018 - September 30, 2018 (Payment Quarter)

Montefiore Hudson Valley Collaborative - Project 3.a.i

P4R Measure DY4, Q2

Total 2.00

	Domain 3 Pay for Performance		
AV Driving	Measure	Reviewer Status	Avardod
	Adherence to Antipsychotic Medications for People with Schizophrenia	Pass & Ongoing	1
	P4P Measure DY4, Q2		
	Antidepressant Medication Management - Effective Acute Phase Treatment	Pass & Ongoing	0.5
	P4P Measure DY4, Q2		
	Antidepressant Medication Management - Effective Continuation Phase Treatment	Pass & Ongoing	0.5
	P4P Measure DY4, Q2		
	Cardiovascular Monitoring for People with Cardiovascular Disease and Schizophrenia	Fail	0
	P4P Measure DY4, Q2		
	Diabetes Monitoring for People with Diabetes and Schizophrenia	Fail	0
	P4P Measure DY4, Q2		
	Diabetes Screening for People with Schizophrenia or Bipolar Disease who are Using Antipsychotic Medication	Pass & Ongoing	1
	P4P Measure DY4, Q2		
	Follow-up after hospitalization for Mental Illness - within 30 days	Pass & Ongoing	0.5
	P4P Measure DY4, Q2		
	Follow-up after hospitalization for Mental Illness - within 7 days	Pass & Ongoing	0.5
	P4P Measure DY4, Q2		
	Engagement of Alcohol and Other Drug Dependence Treatment (initiation and 2 visits within 44 days)	N/A	N/A
	P4P Measure DY4, Q2		
	Initiation of Alcohol and Other Drug Dependence Treatment (1 visit within 14 days)	N/A	N/A
	P4P Measure DY4, Q2		
	Potentially Preventable Emergency Department Visits (for persons with BH diagnosis) ±	Please Select	0
	P4P Measure DY4, Q2		
	Total		4.00



Print

Achievement Value (AV) Scorecard DY4, Q2 July 1, 2018 - September 30, 2018 (Payment Quarter)

Montefiore Hudson Valley Collaborative - Project 3.a.ii

Project Snapshot						
<b>Project Domain</b>	Clinical Improvement Projects (Domain 3)					
Project ID	3.a.ii					
Project Title	Behavioral health community crisis stabilization services					

Payment Snapshot	
DY4, Q2 Payment Available	\$ 1,404,263
DY4, Q2 Payment Earned	\$ 936,175

			3.a.ii Scores	heet						
Domain	Component	Review Status	AVs Available	Net AVs Awarded	Percentage AV	Domain Funding % (DY4)	Domain Funding % (DY4, Q2)	Payment Available (\$)	Net Payment Earned (\$)	
	Domain 1 Organizational	Complete	5.00	5.00	100%	20%				
Domain 1	Project Implementation Speed	N/A	0.00	0.00	0%		20%	280,853	234,044	
	Patient Engagement Speed	Complete	1.00	0.00	0%					
	Domain 1 Subtotal		6.00	5.00	83%	20%	20%	280,853	234,044	
Domain 2	Domain 3 Pay for Reporting (P4R)	Complete	2.00	2.00	100%	10%	10%	140,426	140,426	
Domain 3	Domain 3 Pay for Performance (P4P)	Complete	7.00	4.00	57%	70%	70%	982,984	561,705	
	Domain 3 Subtotal			6.00	67%	80%	80%	1,123,410	702,131	
Total Complete		15.00	11.00	73%	100%	100%	1,404,263	936,175		

Total Project 3.a.ii AVs Awarded: 11 out of 15

#### Hide Reviewer Comments

	Domain 1 Project Milestones - Project 3.a.ii							
AV Driving	Project Requirement and Metric/Deliverable	Required Due Date	Committed Due Date	Milestone Status	Reviewer Status	AVs Awarded		
•	Module 1 - Major risks to implementation and mitigation strategies	Ongoing	N/A	In Process	Pass & Ongoing	N/A		
	Enter Reviewer Comment							



Print

	Module 2 - Project Implementation Speed	3/31/2017	3/31/2017	Completed	Pass & Complete	0.00	
	Enter Reviewer Comment						
	Module 3 - Patient Engagement Speed	Ongoing	N/A	In Process	Fail	0	
	Enter Reviewer Comment						
Total						0.00	

	Domain 1 Project Prescribed N	lilestones - P	roject 3.a.ii				
AV Driving	Project Requirement and Metric/Deliverable	Required Due Date	Committed Due Date	Milestone Status	Reviewer Status	AVs Awarded	
	1. Implement a crisis intervention program that, at a minimum, includes outreach, mobile crisis, and intensive crisis services.	3/31/2017	3/31/2017	Completed	Pass & Complete	N/A	
	Enter Revie	wer Commer	nt				
	2. Establish clear linkages with Health Homes, ER and hospital services to develop and implement protocols for diversion of patients from emergency room and inpatient services.	3/31/2017	3/31/2017	Completed	Pass & Complete	N/A	
	Enter Reviewer Comment						
	3. Establish agreements with the Medicaid Managed Care organizations serving the affected population to provide coverage for the service array under this project.	3/31/2017	3/31/2017	Completed	Pass & Complete	N/A	
	Enter Reviewer Comment						
	4. Develop written treatment protocols with consensus from participating providers and facilities.	3/31/2017	3/31/2017	Completed	Pass & Complete	N/A	
	Enter Reviewer Comment						
	5. Include at least one hospital with specialty psychiatric services and crisis-oriented psychiatric services; expansion of access to specialty psychiatric and crisis-oriented services.	3/31/2017	3/31/2017	Completed	Fail	N/A	



Print

Enter Reviewer Comment							
6. Expand access to observation unit within hospital outpatient or at an off campus crisis residence for stabilization monitoring services (up to 48 hours).	3/31/2017	3/31/2017	Completed	Fail	N/A		
Enter Revie	wer Commer	nt					
7. Deploy mobile crisis team(s) to provide crisis stabilization services using evidence-based protocols developed by medical staff.	3/31/2017	3/31/2017	Completed	Pass & Complete	N/A		
Enter Revie	wer Commer	nt					
8. Ensure that all PPS safety net providers have actively connected EHR systems with local health information exchange/RHIO/SHIN-NY and share health information among clinical partners, including direct exchange (secure messaging), alerts and patient record look up by the end of Demonstration Year (DY) 3.	3/31/2017	3/31/2017	Completed	Fail	N/A		
Enter Revie	wer Commer	nt					
9. Establish central triage service with agreements among participating psychiatrists, mental health, behavioral health, and substance abuse providers.	3/31/2017	3/31/2017	Completed	Pass & Complete	N/A		
Enter Revie	wer Commer	nt					
10. Ensure quality committee is established for oversight and surveillance of compliance with protocols and quality of care.	3/31/2017	3/31/2017	Completed	Pass & Complete	N/A		
Enter Revie	Enter Reviewer Comment						
11. Use EHRs or other technical platforms to track all patients engaged in this project.	3/31/2017	3/31/2017	Completed	Pass & Complete	N/A		
Enter Reviewer Comment							
Total					0.00		



Print

AV Driving	Measure	Reviewer Status	AVs Awarded		
	Follow-up care for Children Prescribed ADHD Medications - Continuation Phase	Pass & Ongoing	0.5		
	P4R Measure DY4, Q2				
•	Follow-up care for Children Prescribed ADHD Medications - Initiation Phase	Pass & Ongoing	0.5		
	P4R Measure DY4, Q2				
	Screening for Clinical Depression and follow-up	Pass & Ongoing	1		
	P4R Measure DY4, Q2				
Total					

	Domain 3 Pay for Performance						
AV Driving	Measure	Reviewer Status	AVs Awarded				
	Adherence to Antipsychotic Medications for People with Schizophrenia	Pass & Ongoing	1				
	P4P Measure DY4, Q2						
	Antidepressant Medication Management - Effective Acute Phase Treatment	Pass & Ongoing	0.5				
	P4P Measure DY4, Q2						
	Antidepressant Medication Management - Effective Continuation Phase Treatment	Pass & Ongoing	0.5				
	P4P Measure DY4, Q2						



Print

Cardiovascular Monitoring for People with Cardiovascular Disease and Schizophrenia	Fail	0				
P4P Measure DY4, Q2						
Diabetes Monitoring for People with Diabetes and Schizophrenia	Fail	0				
P4P Measure DY4, Q2						
Diabetes Screening for People with Schizophrenia or Bipolar Disease who are Using Antipsychotic Medication	Pass & Ongoing	1				
P4P Measure DY4, Q2						
Follow-up after hospitalization for Mental Illness - within 30 days	Pass & Ongoing	0.5				
P4P Measure DY4, Q2						
Follow-up after hospitalization for Mental Illness - within 7 days	Pass & Ongoing	0.5				
P4P Measure DY4, Q2						
Engagement of Alcohol and Other Drug Dependence Treatment (initiation and 2 visits within 44 days)	N/A	N/A				
P4P Measure DY4, Q2						
Initiation of Alcohol and Other Drug Dependence Treatment (1 visit within 14 days)	N/A	N/A				
P4P Measure DY4, Q2						
Potentially Preventable Emergency Department Visits (for persons with BH diagnosis) ±	Please Select	0				
P4P Measure DY4, Q2						
Total		4.00				



Print

Achievement Value (AV) Scorecard DY4, Q2 July 1, 2018 - September 30, 2018 (Payment Quarter)

Montefiore Hudson Valley Collaborative - Project 3.b.i

Project Snapshot						
<b>Project Domain</b>	Clinical Improvement Projects (Domain 3)					
Project ID	3.b.i					
Project Title	Evidence-based strategies for disease management in high risk/affected populations. (adult only)					

Payment Snapshot	
DY4, Q2 Payment Available	\$ 314,977
DY4, Q2 Payment Earned	\$ 279,980

	3.b.i Scoresheet									
Domain	Component	Review Status	AVs Available	Net AVs Awarded	Percentage AV	Domain Funding % (DY4)	Domain Funding % (DY4, Q2)	Payment Available (\$)	Net Payment Earned (\$)	
	Domain 1 Organizational	Complete	5.00	5.00	100%	20%				
Domain 1	Project Implementation Speed	N/A	0.00	0.00	0%		67%	209,985	174,987	
	Patient Engagement Speed	Complete	1.00	0.00	0%					
	Domain 1 Subtotal		6.00	5.00	83%	20%	67%	209,985	174,987	
Domain 3	Domain 3 Pay for Reporting (P4R)	Complete	8.00	8.00	100%	10%	33%	104,992	104,992	
Domain 3	Domain 3 Pay for Performance (P4P)	Complete	0.00	0.00	N/A	70%	0%	-	-	
	Domain 3 Subtotal			8.00	100%	80%	33%	104,992	104,992	
Total Complete		14.00	13.00	93%	100%	100%	314,977	279,980		

Total Project 3.b.i AVs Awarded: 13 out of 14

#### **Hide Reviewer Comments**

	Domain 1 Project Milestones - Project 3.b.i							
AV Driving	Project Requirement and Metric/Deliverable		Committed	Milestone	Reviewer Status	AVs		
			Due Date	Status		Awarded		
	Module 1 - Major risks to implementation and mitigation strategies	Ongoing	N/A	In Process	Pass & Ongoing	N/A		
	Enter Reviewer Comment							



Print

	Module 2 - Project Implementation Speed	Ongoing	N/A	In Process	Pass & Ongoing	0.00	
	Enter Reviewer Comment						
	Module 3 - Patient Engagement Speed	Ongoing	N/A	In Process	Fail	0	
	Enter Reviewer Comment						
Total					0.00		

	Domain 1 Project Prescribed N	lilestones - P	roject 3.b.i					
AV Driving	Project Requirement and Metric/Deliverable	Required Due Date	Committed Due Date	Milestone Status	Reviewer Status	AVs Awarded		
	1. Implement program to improve management of cardiovascular disease using evidence-based strategies in the ambulatory and community care setting.	3/31/2018	3/31/2018	Completed	Pass & Complete	N/A		
	Enter Revie	wer Commer	nt					
	2. Ensure that all PPS safety net providers are actively connected to EHR systems with local health information exchange/RHIO/SHIN-NY and share health information among clinical partners, including direct exchange (secure messaging), alerts and patient record look up, by the end of DY 3.	3/31/2018	3/31/2018	Completed	Fail	N/A		
	Enter Reviewer Comment							
	3. Ensure that EHR systems used by participating safety net providers meet Meaningful Use and PCMH Level 3 standards and/or APCM by the end of Demonstration Year 3.	3/31/2018	3/31/2018	Completed	Fail	N/A		
	Enter Reviewer Comment							
	4. Use EHRs or other technical platforms to track all patients engaged in this project.	3/31/2017	3/31/2017	Completed	Pass & Complete	N/A		
	Enter Reviewer Comment							



5. Use the EHR to prompt providers to complete the 5 A's of tobacco control (Ask, Assess, Advise, Assist, and Arrange).	3/31/2018	3/31/2018	Completed	Pass & Complete	N/A		
Enter Revie	wer Commen	nt					
6. Adopt and follow standardized treatment protocols for hypertension and elevated cholesterol.	3/31/2017	3/31/2017	Completed	Pass & Complete	N/A		
Enter Revie	wer Commen	nt					
7. Develop care coordination teams including use of nursing staff, pharmacists, dieticians and community health workers to address lifestyle changes, medication adherence, health literacy issues, and patient self-efficacy and confidence in self-management.	3/31/2017	3/31/2017	Completed	Pass & Complete	N/A		
Enter Revie	wer Commer	nt					
8. Provide opportunities for follow-up blood pressure checks without a copayment or advanced appointment.	3/31/2018	3/31/2018	Completed	Pass & Complete	N/A		
Enter Reviewer Comment							
9. Ensure that all staff involved in measuring and recording blood pressure are using correct measurement techniques and equipment.	3/31/2017	3/31/2017	Completed	Pass & Complete	N/A		
Enter Reviewer Comment							
10. Identify patients who have repeated elevated blood pressure readings in the medical record but do not have a diagnosis of hypertension and schedule them for a hypertension visit.	3/31/2018	3/31/2018	Completed	Pass & Complete	N/A		
Enter Reviewer Comment							
11. 'Prescribe once-daily regimens or fixed-dose combination pills when appropriate.	3/31/2017	3/31/2017	Completed	Pass & Complete	N/A		
Enter Reviewer Comment							
12. Document patient driven self-management goals in the medical record and review with patients at each visit.	3/31/2018	3/31/2018	Completed	Pass & Complete	N/A		



111110						
Enter Revie	ewer Commen	t				
13. Follow up with referrals to community based programs to document participation and behavioral and health status changes.	3/31/2018	3/31/2018	Completed	Pass & Complete	N/A	
Enter Revie	wer Commen	t				
14. Develop and implement protocols for home blood pressure monitoring with follow up support.	3/31/2017	3/31/2017	Completed	Pass & Complete	N/A	
Enter Revie	wer Commen	t				
15. Generate lists of patients with hypertension who have not had a recent visit and schedule a follow up visit.	3/31/2017	3/31/2017	Completed	Pass & Complete	N/A	
Enter Revie	wer Commen	t				
16. Facilitate referrals to NYS Smoker's Quitline.	3/31/2017	3/31/2017	Completed	Pass & Complete	N/A	
Enter Reviewer Comment						
17. Perform additional actions including "hot spotting" strategies in high risk neighborhoods, linkages to Health Homes for the highest risk	3/31/2018	3/31/2018	Completed	Pass & Complete	N/A	
Enter Reviewer Comment						
18. Adopt strategies from the Million Hearts Campaign.	3/31/2017	3/31/2017	Completed	Fail	N/A	
Enter Reviewer Comment						
19. Form agreements with the Medicaid Managed Care organizations serving the affected population to coordinate services under this project.	3/31/2018	3/31/2018	Completed	Pass & Complete	N/A	
Enter Reviewer Comment						
20. Engage a majority (at least 80%) of primary care providers in this project.	3/31/2017	3/31/2017	Completed	Fail	N/A	



Enter Reviewer Comment	
Total	0.00

AV Driving	Domain 3 Pay for Performance and Pay for Reporting  Measure	Reviewer Status	AVs Awarded
	Aspirin Use	Pass & Ongoing	0.5
	P4R Measure in DY4, Q2		
	Discussion of Risks and Benefits of Aspirin Use	Pass & Ongoing	0.5
	P4R Measure in DY4, Q2		
	Controlling High Blood Pressure	Pass & Ongoing	1
	P4R Measure in DY4, Q2		
	Flu Shots for Adults Ages 18 – 64	Pass & Ongoing	1
	P4R Measure in DY4, Q2		
	Health Literacy (QHL13, 14, and 16)	Pass & Ongoing	1
	P4R Measure in DY4, Q2		
	Medical Assistance with Smoking and Tobacco Use Cessation - Advised to Quit	Pass & Ongoing	0.3333333
	P4R Measure in DY4, Q2		
_	Medical Assistance with Smoking and Tobacco Use Cessation - Discussed Cessation Medication	Pass & Ongoing	0.3333333



	P4R Measure in DY4, Q2				
	Medical Assistance with Smoking and Tobacco Use Cessation - Discussed Cessation Strategies	Pass & Ongoing	0.3333333		
	P4R Measure in DY4, Q2				
	Statin Therapy for Patients with Cardiovascular Disease - Received Statin Therapy	Pass & Ongoing	0.5		
	P4R Measure DY4, Q2				
	Statin Therapy for Patients with Cardiovascular Disease - Statin Adherence 80%	Pass & Ongoing	0.5		
	P4R Measure DY4, Q2				
	Prevention Quality Indicator # 8 (Heart Failure) ±	Pass & Ongoing	1		
	P4R Measure in DY4, Q2				
	Prevention Quality Indicator # 7 (HTN) ±	Pass & Ongoing	1		
	P4R Measure in DY4, Q2				
Total 8.0					



Print

Achievement Value (AV) Scorecard DY4, Q2 July 1, 2018 - September 30, 2018 (Payment Quarter)

Montefiore Hudson Valley Collaborative - Project 3.d.iii

	Project Snapshot							
Project Domain   Clinical Improvement Projects (Domain 3)								
Project ID	3.d.iii							
Project Title	Implementation of evidence-based medicine guidelines for asthma management							

Payment Snapshot	
DY4, Q2 Payment Available	\$ 1,125,027
DY4, Q2 Payment Earned	\$ 928,147

	3.d.iii Scoresheet								
Domain	Component	Review Status	AVs Available	Net AVs Awarded	Percentage AV	Domain Funding % (DY4)	Domain Funding % (DY4, Q2)	Payment Available (\$)	Net Payment Earned (\$)
	Domain 1 Organizational	Complete	5.00	5.00	100%	20%	20% 20%	225,005	225,005
Domain 1	Project Implementation Speed	N/A	0.00	0.00	0%				
	Patient Engagement Speed	Complete	1.00	1.00	100%				
	Domain 1 Subtotal		6.00	6.00	100%	20%	20%	225,005	225,005
Domain 3	Domain 3 Pay for Reporting (P4R)	Complete	4.00	4.00	100%	10%	10%	112,503	112,503
Domain 3	Domain 3 Pay for Performance (P4P)	Complete	2.00	1.50	75%	70%	70%	787,519	590,639
	Domain 3 Subtotal			5.50	92%	80%	80%	900,021	703,142
	Total	Complete	12.00	11.50	96%	100%	100%	1,125,027	928,147

Total Project 3.d.iii AVs Awarded: 11.5 out of 12

#### **Hide Reviewer Comments**

	Domain 1 Project Milestones - Project 3.d.iii						
AV Driving	Project Requirement and Metric/Deliverable	Required Due Date	Committed Due Date	Milestone Status	Reviewer Status	AVs Awarded	
	Module 1 - Major risks to implementation and mitigation strategies	Ongoing	N/A	In Process	Pass & Ongoing	N/A	
	Enter Reviewer Comment						



•	Module 2 - Project Implementation Speed	3/31/2017	3/31/2017	Completed	Pass & Complete	0.00
	Enter Reviewer Comment					
	Module 3 - Patient Engagement Speed	Ongoing	N/A	In Process	Pass & Ongoing	1
	Enter Reviewer Comment					
	Total					1.00

	Domain 1 Project Prescribed M	ilestones - Pr	oject 3.d.iii			
AV Driving		Required Due Date	Committed Due Date	Milestone Status	Reviewer Status	AVs Awarded
	1. Implement evidence-based asthma management guidelines between primary care practitioners, specialists, and community-based asthma programs (e.g., NYS Regional Asthma Coalitions) to ensure a regional population based approach to asthma management.	3/31/2017	3/31/2017	Completed	Pass & Complete	N/A
	Enter Revie	wer Commen	nt			
	2. Establish agreements to adhere to national guidelines for asthma management and protocols for access to asthma specialists, including EHR-HIE connectivity and telemedicine.	3/31/2017	3/31/2017	Completed	Pass & Complete	N/A
	Enter Reviewer Comment					
	3. Deliver educational activities addressing asthma management to participating primary care providers.	3/31/2017	3/31/2017	Completed	Pass & Complete	N/A
	Enter Reviewer Comment					
	4. Ensure coordination with the Medicaid Managed Care organizations and Health Homes serving the affected population.	3/31/2017	3/31/2017	Completed	Pass & Complete	N/A
	Enter Revie	wer Commen	nt			



•	5. Use EHRs or other technical platforms to track all patients engaged in this project.	3/31/2017	3/31/2017	Completed	Pass & Complete	N/A
	Enter Reviewer Comment					
	Total					0.00

	Domain 3 Pay for Performance and Pay for Reporting					
AV Driving	Measure Reviewer Status		AVs Awarded			
	Asthma Medication Ratio (5 – 64 Years)	Pass & Ongoing	1			
	P4R Measure DY4, Q2					
	Medication Management for People with Asthma (5 - 64 years) - 50% of Treatment days covered	Pass & Ongoing	0.5			
	P4R Measure DY4, Q2					
	Medication Management for People with Asthma (5 - 64 years) - 75% of Treatment days covered	Pass & Ongoing	0.5			
	P4R Measure DY4, Q2					
	Pediatric Quality Indicator # 14 Pediatric Asthma ±	Pass & Ongoing	1			
	P4R Measure DY4, Q2					
	Prevention Quality Indicator # 15 Younger Adult Asthma ±	Pass & Ongoing	1			
P4R Measure DY4, Q2						
Total 4						

	Domain 3 Pay for Performance					
<b>AV Driving</b>	Measure	Reviewer Status	AVS Awardad			
	Asthma Medication Ratio (5 – 64 Years)	Pass & Ongoing	1			
	P4P Measure DY4, Q2					
	Medication Management for People with Asthma (5 - 64 years) - 50% of Treatment days covered	Pass & Ongoing	0.5			
	P4P Measure DY4, Q2					
	Medication Management for People with Asthma (5 - 64 years) - 75% of Treatment days covered	Fail	0			
	P4P Measure DY4, Q2					
	Total					



Save & Return

Print

Achievement Value (AV) Scorecard DY4, Q2 July 1, 2018 - September 30, 2018 (Payment Quarter)

Montefiore Hudson Valley Collaborative - Project 4.b.i

	Project Snapshot				
Project Domain   Domain 4: Population-wide Projects: New York'					
Project ID	4.b.i				
	Promote Tobacco Use Cessation, especially among				
Project Title	low SES populations and those with poor mental				
	health				

Payment Snapshot	
DY4, Q2 Payment Available	\$ 892,158
DY4, Q2 Payment Earned	\$ 892,158

			4.b.i Scores	heet								
Domain	Component	Review Status	AVs Available	Net AVs Awarded	Percentage AV	Domain Funding % (DY4)	Domain Funding % (DY4, Q2)	Payment Available (\$)	Net Payment Earned (\$)			
	Domain 1 Organizational	Complete	5.00	5.00	100%							
Domain 1	Project Implementation Speed	N/A	0.00	0.00	0%	20%	20%	178,432	178,432			
	Patient Engagement Speed	N/A	0.00	0.00	0%							
	Domain 1 Subtotal		5.00	5.00	100%	20%	20%	178,432	178,432			
Domain 4	Domain 4 Pay for Reporting (P4R)	Complete	17.00	17.00	100%	80%	80%	713,726	713,726			
Domain 4	Domain 4 Pay for Performance (P4P)	N/A	N/A	N/A	N/A	0%	0%	-	-			
	Domain 4 Subtotal			17.00	100%	80%	80%	713,726	713,726			
	Total	Complete	22.00	22.00	100%	100%	100%	892,158	892,158			

Total Project 4.b.i AVs Awarded: 22 out of 22

#### **Hide Reviewer Comments**

	Domain 4 Pay for Performance and Pay for Reporting - Project 4.b.i (all Milestones are P4R in DY2)					
AV Driving	Measure	Reviewer Status	AVs Awarded			
	Percentage of premature death (before age 65 years)	Pass & Ongoing	1			
	Enter Reviewer Comment					



# Save & Return Print

## Achievement Value (AV) Scorecard DY4, Q2 July 1, 2018 - September 30, 2018 (Payment Quarter) Montefiore Hudson Valley Collaborative - Project 4.b.i

Percentage of premature death (before age 65 years) – Ratio of Black non-Hispanics to White non-Hispanics	Pass & Ongoing	1
Enter Reviewer Comment		
Percentage of premature death (before age 65 years) – Ratio of Hispanics to White non-Hispanics	Pass & Ongoing	1
Enter Reviewer Comment		
Age-adjusted preventable hospitalizations rate per 10,000 - Aged 18+ years	Pass & Ongoing	1
Enter Reviewer Comment		
Age-adjusted preventable hospitalizations rate per 10,000 - Aged 18+ years – Ratio of Black non-Hispanics to White non-Hispanics	Pass & Ongoing	1
Enter Reviewer Comment		
Age-adjusted preventable hospitalizations rate per 10,000 - Aged 18+ years – Ratio of Hispanics to White non-Hispanics	Pass & Ongoing	1
Enter Reviewer Comment		
Percentage of adults with health insurance - Aged 18- 64 years	Pass & Ongoing	1
Enter Reviewer Comment		
Age-adjusted percentage of adults who have a regular health care provider - Aged 18+ years	Pass & Ongoing	1
Enter Reviewer Comment		
Percentage of adults who are obese	Pass & Ongoing	1
Enter Reviewer Comment		




## Save & Return

Print

## Achievement Value (AV) Scorecard DY4, Q2 July 1, 2018 - September 30, 2018 (Payment Quarter) Montefiore Hudson Valley Collaborative - Project 4.b.i

Percentage of children and adolescents who are obese	Pass & Ongoing	1
Enter Reviewer Comment		
Percentage of cigarette smoking among adults	Pass & Ongoing	1
Enter Reviewer Comment		
Percentage of adults who receive a colorectal cancer screening based on the most recent guidelines - Aged 50-75 years	Pass & Ongoing	1
Enter Reviewer Comment		
Asthma emergency department visit rate per 10,000	Pass & Ongoing	1
Enter Reviewer Comment		
Asthma emergency department visit rate per 10,000 - Aged 0-4 years	Pass & Ongoing	1
Enter Reviewer Comment		
Age-adjusted heart attack hospitalization rate per 10,000	Pass & Ongoing	1
Enter Reviewer Comment		
Rate of hospitalizations for short-term complications of diabetes per 10,000 - Aged 6- 17 years	Pass & Ongoing	1
Enter Reviewer Comment		
Rate of hospitalizations for short-term complications of diabetes per 10,000 – Aged 18+ years	Pass & Ongoing	1
Enter Reviewer Comment		
Total		17.00





Save & Return

Print

Achievement Value (AV) Scorecard DY4, Q2 July 1, 2018 - September 30, 2018 (Payment Quarter)

Montefiore Hudson Valley Collaborative - Project 4.b.ii

	Project Snapshot				
<b>Project Domain</b>	Domain 4: Population-wide Projects: New York's				
Project ID	4.b.ii				
	Increase Access to High Quality Chronic Disease				
Project Title	Preventive Care and Management in Both Clinical				
	and Community Settings				

Payment Snapshot	
DY4, Q2 Payment Available	\$ 664,603
DY4, Q2 Payment Earned	\$ 664,603

			4.b.ii Scores	heet															
Domain	Component	Review Status	AVs Available	Net AVs Awarded	Percentage AV	Domain Funding % (DY4)	Domain Funding % (DY4, Q2)	Payment Available (\$)	Net Payment Earned (\$)										
	Domain 1 Organizational	Complete	5.00	5.00	100%														
Domain 1	Project Implementation Speed	N/A	0.00	0.00	0%	20%	20%	132,921	132,921										
	Patient Engagement Speed	N/A	0.00	0.00	0%														
	Domain 1 Subtotal		5.00	5.00	100%	20%	20%	132,921	132,921										
Domain 4	Domain 4 Pay for Reporting (P4R)	Complete	17.00	17.00	100%	80%	80%	531,683	531,683										
Domain 4	Domain 4 Pay for Performance (P4P)	N/A	N/A	N/A	N/A	0%	0%	-	-										
	Domain 4 Subtotal			17.00	100%	80%	80%	531,683	531,683										
	Total	Complete	22.00	22.00	100%	100%	100%	664,603	664,603										

Total Project 4.b.ii AVs Awarded: 22 out of 22

#### **Hide Reviewer Comments**

	Domain 4 Pay for Performance and Pay for Reporting					
AV Driving	Measure	Reviewer Status	AVs Awarded			
	Percentage of premature death (before age 65 years)	Pass & Ongoing	1			
	Enter Reviewer Comment					



## Save & Return

Print

Achievement Value (AV) Scorecard DY4, Q2 July 1, 2018 - September 30, 2018 (Payment Quarter)

Montefiore Hudson Valley Collaborative - Project 4.b.ii

	Percentage of premature death (before age 65 years) – Ratio of Black non-Hispanics to White non-Hispanics	Pass & Ongoing	1
	Enter Reviewer Comment		
	Percentage of premature death (before age 65 years) – Ratio of Hispanics to White non-Hispanics	Pass & Ongoing	1
	Enter Reviewer Comment		
	Age-adjusted preventable hospitalizations rate per 10,000 - Aged 18+ years	Pass & Ongoing	1
)	Enter Reviewer Comment		
	Age-adjusted preventable hospitalizations rate per 10,000 - Aged 18+ years – Ratio of Black non-Hispanics to White non-Hispanics	Pass & Ongoing	1
)	Enter Reviewer Comment		
	Age-adjusted preventable hospitalizations rate per 10,000 - Aged 18+ years – Ratio of Hispanics to White non-Hispanics	Pass & Ongoing	1
)	Enter Reviewer Comment		
	Percentage of adults with health insurance - Aged 18- 64 years	Pass & Ongoing	1
)	Enter Reviewer Comment		
	Age-adjusted percentage of adults who have a regular health care provider - Aged 18+ years	Pass & Ongoing	1
)	Enter Reviewer Comment		
	Percentage of adults who are obese	Pass & Ongoing	1
	Enter Reviewer Comment		
	Percentage of children and adolescents who are obese	Pass & Ongoing	1



### Save & Return Print

Achievement Value (AV) Scorecard DY4, Q2 July 1, 2018 - September 30, 2018 (Payment Quarter)

Montefiore Hudson Valley Collaborative - Project 4.b.ii

Enter Reviewer Comment		
Percentage of cigarette smoking among adults	Pass & Ongoing	1
Enter Reviewer Comment		
Percentage of adults who receive a colorectal cancer screening based on the most recent guidelines - Aged 75 years	d 50- Pass & Ongoing	1
Enter Reviewer Comment		
Asthma emergency department visit rate per 10,000	Pass & Ongoing	1
Enter Reviewer Comment		
Asthma emergency department visit rate per 10,000 - Aged 0-4 years	Pass & Ongoing	1
Enter Reviewer Comment		
Age-adjusted heart attack hospitalization rate per 10,000	Pass & Ongoing	1
Enter Reviewer Comment		
Rate of hospitalizations for short-term complications of diabetes per 10,000 - Aged 6- 17 years	Pass & Ongoing	1
Enter Reviewer Comment		
Rate of hospitalizations for short-term complications of diabetes per 10,000 – Aged 18+ years	Pass & Ongoing	1
Enter Reviewer Comment		-
Total		17.0