

Achievement Value (AV) Scorecard OneCity Health

General Instructions							
Step	Description/Link	Image					
1. Enable Content	Click "Enable Content" at the top of the screen to enable macros.	SECURITY WARNING Macros have been disabled. Enable Content					
2. Review AV Scorecard Overview	The AV scorecard Overview is a summary of the report	Click to Access AV Scorecard Overview					

	Functionality	
Step	Description/Link	Image
1. Print	All tabs include a print button in the upper left hand corner. The AV Scorecard Overview tab also includes a "Print All" button which will print all relevany reports.	Print All
Scorecard Overview	The AV Scorecard Overview tab is the landing page from which detailed project reports can be viewed. From the AV Scorecard Overview" click the relevant project button to access the project tab. From the project tab click "Save and Return" to access the AV Scorecard Overview	Project bill jölds in för uppgeför belover träcens etter Buddatar project raverti Rowent - Organizional (RV hypebbl AV/Adjustensis actions 1) 2.4 2.4 2.4 2.4 2.4 Print
3. Show or Hide reviewer comments	Scorecard Overview Each project tab includes a Show/Hide Reviewer Comments button on the left hand side of the screen. Click "Show Reviewer Comments" to show comments and "Hide Reviewer Comments" to hide comments.	Hide Reviewer Comments



Print Summary Print All Achievement Value (AV) Scorecard OneCity Health

PPS Information						
Quarter	DY4, Q2 July 1, 2018 - September 30, 2018 (Payment Quarter)					
PPS	OneCity Health					
PPS Number	52					

Achievement Value (AV) Scorecard Summary								
Project Link (click on the purple link below to access		AV I	Data	Paym	ent Data			
each individual project report)	AVs Available	AVs Awarded	AV Adjustment	Net AVs Awarded	DY4, Q2 Payment Available	DY4, Q2 Payment Earned		
Domain I - Organizational (All Projects)	5.00	5.00	0.00	5.00		inds are embedded oject's payment		
2.a.i	29.00	22.67	0.00	22.67	\$ 19,099,000	\$ 8,212,570		
2.a.iii	29.00	22.67	0.00	22.67	\$ 15,308,685	\$ 6,582,735		
2.b.iii	30.00	23.67	0.00	23.67	\$ 14,413,002	\$ 6,197,591		
2.b.iv	29.00	22.67	0.00	22.67	\$ 14,257,246	\$ 6,130,616		
2.d.i	14.00	11.25	0.00	11.25	\$ 17,117,994	\$ 11,155,226		
3.a.i	16.00	12.50	0.00	12.50	\$ 12,801,041	\$ 8,880,722		
3.b.i	14.00	14.00	0.00	14.00	\$ 2,919,102	\$ 2,919,102		
3.d.ii	12.00	10.00	0.00	10.00	\$ 10,026,983	\$ 6,183,306		
3.g.i	11.00	11.00	0.00	11.00	\$ 2,204,510	\$ 2,204,510		
4.a.iii	16.00	16.00	0.00	16.00	\$ 6,821,071	\$ 6,821,071		

YORK STATE Of Health Medicaid Redesign Team	New York State Department of Health Delivery System Reform Incentive Payment (DSRIP) Program									
Print Summary Print All					Ļ	Achievement V		(AV) Scorecard OneCity Health		
4.c.ii	16.00	16.00	0.00	16.00	\$	6,480,018	\$	6,480,018		
AV Adjustments (Column F)										
Total	216.00	182.42	0.00	182.42	\$	121,448,653	\$	71,767,468		



-	Save & Return	
	Print	
	Print	

Achievement Value (AV) Scorecard DY4, Q2 July 1, 2018 - September 30, 2018 (Payment OneCity Health - Domain 1 Organizational AVs

Do	Domain I Organizational Scoresheet									
Domain I Organizational	Review Status	AVs Available	AVs Awarded	Adjustments	Net AVs	AV				
Workforce Strategy	Complete	1.00	1.00	0.00	1.00	100%				
Section 01 - Budget	Complete	1.00	1.00	0.00	1.00	100%				
Section 02 - Governance	Complete	1.00	1.00	0.00	1.00	100%				
Section 03 - Financial Sustainability	Complete	1.00	1.00	0.00	1.00	100%				
Section 04 - Cultural Competency & Health Literacy	Complete	1.00	1.00	0.00	1.00	100%				
Section 05 - IT Systems and Processes	Complete	N/A	N/A	N/A	N/A	N/A				
Section 06 - Performance Reporting	Complete	N/A	N/A	N/A	N/A	N/A				
Section 07 - Practitioner Engagement	Complete	N/A	N/A	N/A	N/A	N/A				
Section 08 - Population Health Management	Complete	N/A	N/A	N/A	N/A	N/A				
Section 09 - Clinical Integration	Complete	N/A	N/A	N/A	N/A	N/A				
Section 10 - General Project Reporting	Complete	N/A	N/A	N/A	N/A	N/A				
Total	Complete	5.00	5.00	0.00	5.00	100%				

Net Organizational AVs Awarded: 5 out of 5

Hide Reviewer Comments

Workforce Strategy									
Process	AV	Milestone	Required Due	Committed Due	Milestone	Reviewer Status	AV Awarded		
Measure	Driving	Whiestone	Date	Date	Status	Reviewer Status	AV Awarueu		
Workforce Strategy		Workforce Strategy Spending (Baseline)	Ongoing	N/A	Completed	Pass & Complete			
Budget Updates									



odates 4. Produce a compensation and benefit on AV- analysis, covering impacts on both	Sa	Save & Return Achievement Value (AV) Scorecard DY4, Q2 July 1, 2018 - September 30, 2								
 A Perform detailed gap analysis between current state assessment of workforce and projected future state Produce a compensation and benefit analysis, covering impacts on both retrained and redeployed staff, as well as new hires, particularly focusing on full and partial placements S. Develop training strategy S. Develop training strategy Major Risks to Implementation & Risk N/A N/A In Process Pass & Ongoing Major Dependencies on Organizational N/A N/A In Process Pass & Ongoing 		Print Print								
with DSRIP program's goals) N/A N/A In Process Pass & Ongoing • 2. Create a workforce transition roadmap for achieving defined target workforce N/A N/A In Process Pass & Ongoing • 2. Create a workforce transition roadmap for achieving defined target workforce N/A N/A N/A In Process Pass & Ongoing • 3. Perform detailed gap analysis between current state assessment of workforce and proiected future state N/A N/A N/A In Process Pass & Ongoing • 3. Perform detailed gap analysis between current state assessment of workforce and proiected future state N/A N/A N/A In Process Pass & Ongoing • 4. Produce a compensation and benefit analysis, covering impacts on both retrained and redeployed staff, as well as new hires, particularly focusing on full and partial placements 6/30/2016 N/A Completed Pass & Complete • 5. Develop training strategy 3/31/2017 N/A In Process Pass & Ongoing • Major Risks to Implementation & Risk N/A N/A In Process Pass & Ongoing • Major Dependencies on Organizational N/A N/A In Process Pass & Ongoing										
Iditional orkforce ategy defined target workforce N/A N/A N/A In Process Pass & Ongoing 3. Perform detailed gap analysis between current state assessment of workforce and projected future state N/A N/A N/A In Process Pass & Ongoing • 4. Produce a compensation and benefit analysis, covering impacts on both retrained and redeployed staff, as well as new hires, particularly focusing on full and partial placements 6/30/2016 N/A Completed Pass & Complete • 5. Develop training strategy 3/31/2017 N/A Completed Pass & Complete • Major Risks to Implementation & Risk N/A N/A In Process Pass & Ongoing • Major Dependencies on Organizational N/A N/A In Process Pass & Ongoing		•		N/A	N/A	In Process	Pass & Ongoing			
Current state assessment of workforce and projected future state N/A N/A In Process Pass & Ongoing Current state assessment of workforce and projected future state N/A N/A N/A In Process Pass & Ongoing In Process A. Produce a compensation and benefit analysis, covering impacts on both retrained and redeployed staff, as well as new hires, particularly focusing on full and nartial placements 6/30/2016 N/A Completed Pass & Complete In Process 5. Develop training strategy 3/31/2017 N/A Completed Pass & Complete Major Risks to Implementation & Risk N/A N/A N/A In Process Pass & Ongoing Major Dependencies on Organizational N/A N/A N/A In Process Pass & Ongoing	-	•		N/A	N/A	In Process	Pass & Ongoing			
dates dates dates on AV- ving) • • • • • • • • •	orkforce	•	current state assessment of workforce and	N/A	N/A	In Process	Pass & Ongoing			
Image: Second AV-iving) Image: Second performance of the second performance	udget			•						
Major Risks to Implementation & Risk Mitigation Strategies Major Dependencies on Organizational N/A N/A In Process Pass & Ongoing	non AV- Iriving)		analysis, covering impacts on both retrained and redeployed staff, as well as new hires, particularly focusing on full and	6/30/2016	N/A	Completed	Pass & Complete			
Major Risks to Implementation & Risk Mitigation Strategies Major Dependencies on Organizational N/A N/A In Process Pass & Ongoing										
Mitigation Strategies N/A N/A In Process Pass & Ongoing Major Dependencies on Organizational N/A N/A In Process Pass & Ongoing	-		5. Develop training strategy	3/31/2017	N/A	Completed	Pass & Complete			
Mitigation Strategies N/A N/A In Process Pass & Ongoing Major Dependencies on Organizational N/A N/A In Process Pass & Ongoing										
N/A N/A In Process Pass & Ungoing				N/A	N/A	In Process	Pass & Ongoing			
N/A N/A In Process Pass & Ungoing	-	_	Maiar Danan danaing an Orregiantian d							
				N/A	N/A	In Process	Pass & Ongoing			



NEW YORK STATE Department Medicaid Redesign Team

> Achievement Value (AV) Scorecard DY4, Q2 July 1, 2018 - September 30, 2018 (Payment OneCity Health - Domain 1 Organizational AVs

	Roles and Responsibilities	N/A	N/A	In Process	Pass & Ongoing	
Additional Workforce						N/A
Strategy Topic Areas	Key Stakeholders	N/A	N/A	In Process	Pass & Ongoing	N/A
	IT Expectations	N/A	N/A	In Process	Pass & Ongoing	
	Progress Reporting	N/A	N/A	In Process	Pass & Ongoing	
		Total				1

	Section 01 - Budget								
Process Measure	AV Driving	Milestone	Required Due Date	Committed Due Date	Milestone Status	Reviewer Status	AV Awarded		
iviedsure	Driving		Date	Date	Status				
		Module 1.1 - PPS Budget Report (Baseline)	Ongoing	N/A	Completed	Pass & Complete			
		Module 1.2 - PPS Budget Report (Quarterly	Ongoing	N/A	In Process	Pass & Ongoing			
Quarterly Project									
Reports, Project		Module 1.3 - PPS Flow of Funds (Baseline)	Ongoing	N/A	Completed	Pass & Complete	1		

Save & Return Print



Sa	ive & Re	turn	Achieveme	ent Value (AV) S		2 July 1, 2018 - September 30, . DneCity Health - Domain 1 Orgo
Budget and	Print					
Flow of Funds		Module 1.4 - PPS Flow of Funds (Quarterly)	Ongoing	N/A	In Process	Pass & Ongoing
		Quarterly Progress Reports	N/A	N/A	In Process	Pass & Ongoing
			Total			

			Section 02 - Go	overnance			
Process Measure	AV Driving	Milestone	Required Due Date	Committed Due Date	Milestone Status	Reviewer Status	AV Awarded
Governance Structure		1. Finalize governance structure and sub- committee structure	6/30/2015	N/A	Completed	Pass & Complete	
		 Establish a clinical governance structure, including clinical quality committees for each DSRIP project 	12/31/2015	N/A	Completed	Pass & Complete	1
Updates							
		3. Finalize bylaws and policies or Committee Guidelines where applicable	9/30/2015	N/A	Completed	Pass & Complete	
Governance Process Update		4. Establish governance structure reporting and monitoring processes	12/31/2015	N/A	Completed	Pass & Complete	



Save & Return

New York State Department of Health Delivery System Reform Incentive Payment (DSRIP) Program

Achievement Value (AV) Scorecard DY4, Q2 July 1, 2018 - September 30, 2018 (Payment

	Print				C	OneCity Health - Domain 1 Orga	nizational A
Additional Governance Milestones (non AV- driving)	•	5. Finalize community engagement plan, including communications with the public and non-provider organizations (e.g. schools, churches, homeless services,	3/31/2016	N/A	Completed	Pass & Complete	
	•	6. Finalize partnership agreements or contracts with CBOs	N/A	N/A	In Process	Pass & Ongoing	
	•	7. Finalize agency coordination plan aimed at engaging appropriate public sector agencies at state and local levels (e.g. local departments of health and	N/A	N/A	In Process	Pass & Ongoing	N/A
	•	8. Finalize workforce communication and engagement plan	6/30/2016	N/A	Completed	Pass & Complete	
-		9. Inclusion of CBOs in PPS Implementation	N/A	N/A	In Process	Pass & Ongoing	
	•	Major Risks to Implementation & Risk Mitigation Strategies	N/A	N/A	In Process	Pass & Ongoing	
-	•	Major Dependencies on Organizational Workstreams	N/A	N/A	In Process	Pass & Ongoing	
	-	Roles and Responsibilities	N/A	N/A	In Process	Pass & Ongoing	



Sa Sa	Save & Return		Achievement Value (AV) Scorecard DY4, Q2 July 1, 2018 - September 30, 2				
	Print				Ĺ	DneCity Health - Domain 1 Orgo	anıza
Additional Governance Topic Areas	-						
		Key Stakeholders	N/A	N/A	In Process	Pass & Ongoing	
		IT Expectations	N/A	N/A	In Process	Pass & Ongoing	
		Progress Reporting	N/A	N/A	In Process	Pass & Ongoing	
			Total				

		Sec	ction 03 - Financia	al Sustainability			
Process Measure	AV Driving	Milestone	Required Due Date	Committed Due Date	Milestone Status	Reviewer Status	AV Awarded
		1. Finalize PPS finance structure, including reporting structure	12/31/2015	N/A	Completed	Pass & Complete	
		2. Perform network financial health current state assessment and develop financial sustainability strategy to address key issues.	3/31/2016	N/A	Completed	Pass & Complete	
Financial							
Stability Update		 Finalize Compliance Plan consistent with New York State Social Services Law 363-d 	12/31/2015	N/A	Completed	Pass & Complete	1



Save & Return
Print

Achievement Value (AV) Scorecard DY4, Q2 July 1, 2018 - September 30, 2018 (Payment OneCity Health - Domain 1 Organizational AVs

	4. Develop a Value Based Needs Assessment "VNA"	3/31/2017	N/A	Completed	Pass & Complete	
	Major Risks to Implementation & Risk Mitigation Strategies	N/A	N/A	In Process	Pass & Ongoing	
	Major Dependencies on Organizational Workstreams	N/A	N/A	In Process	Pass & Ongoing	
	Roles and Responsibilities	N/A	N/A	In Process	Pass & Ongoing	
dditional inancial						N/A
tability opic Areas	Key Stakeholders	N/A	N/A	In Process	Pass & Ongoing	
	IT Expectations	N/A	N/A	In Process	Pass & Ongoing	
	Progress Reporting	N/A	N/A	In Process	Pass & Ongoing	
		Total				





Achievement Value (AV) Scorecard DY4, Q2 July 1, 2018 - September 30, 2018 (Payment OneCity Health - Domain 1 Organizational AVs

Section 04 - Cultural Competency & Health Literacy								
Process Measure	AV Driving	Milestone	Required Due Date	Committed Due Date	Milestone Status	Reviewer Status	AV Awarded	
		 Finalize cultural competency / health literacy strategy. 	12/31/2015	N/A	Completed	Pass & Complete		
Cultural								
Competency /Health Literacy		 Develop a training strategy focused on addressing the drivers of health disparities (beyond the availability of language- appropriate material). 	6/30/2016	N/A	Completed	Pass & Complete	1	
		Major Risks to Implementation & Risk Mitigation Strategies	N/A	N/A	In Process	Pass & Ongoing		
		Major Dependencies on Organizational Workstreams	N/A	N/A	In Process	Pass & Ongoing		
Additional		Roles and Responsibilities	N/A	N/A	In Process	Pass & Ongoing		
Cultural Competency							N/A	
/Health Literacy Topic Areas		Key Stakeholders	N/A	N/A	In Process	Pass & Ongoing	N/A	
		IT Expectations	N/A	N/A	In Process	Pass & Ongoing		



Save a	Save & Return		Achieveme	Achievement Value (AV) Scorecard DY4, Q2 July 1, 2018 - September 30, 2018 (Payme OneCity Health - Domain 1 Organizational A				
F	Print				L	inecity Health - Domain 1 Orga	nizational A	
	- [
		Progress Reporting	N/A	N/A	In Process	Pass & Ongoing		
					•			
			Total				1	

		Sect	ion 05 - IT Syster	ns and Processes	5		
Process Measure	AV Driving	Milestone	Required Due Date	Committed Due Date	Milestone Status	Reviewer Status	AV Awarded
	•	1. Perform current state assessment of IT capabilities across network, identifying any critical gaps, including readiness for data sharing and the implementation of interoperable IT platform(s).	3/31/2016	N/A	Complete	Pass & Complete	
		 Develop an IT Change Management Strategy. 	9/30/2016	N/A	Complete	Pass & Complete	
IT Systems							
and Processes		 Develop roadmap to achieving clinical data sharing and interoperable systems across PPS network 	9/30/2016	N/A	Complete	Pass & Complete	N/A
		4. Develop a specific plan for engaging attributed members in Qualifying Entities	N/A	N/A	In Process	Pass & Ongoing	
		Develop a data security and confidentiality plan.	6/30/2016	N/A	Complete	Pass & Complete	



Sa	Save & Return Print		Achieveme	Achievement Value (AV) Scorecard DY4, Q2 July 1, 2018 - September 30, 20 OneCity Health - Domain 1 Organi				
<u>1</u>	Print							
		Major Risks to Implementation & Risk Mitigation Strategies	N/A	N/A	In Process	Pass & Ongoing		
		Major Dependencies on Organizational Workstreams	N/A	N/A	In Process	Pass & Ongoing		
Additional IT Systems and		Roles and Responsibilities	N/A	N/A	In Process	Pass & Ongoing	N/A	
Processes Topic Areas							N/A	
		Key Stakeholders	N/A	N/A	In Process	Pass & Ongoing		
		Progress Reporting	N/A	N/A	In Process	Pass & Ongoing		
			Total				0	

Section 06 - Performance Reporting									
Process	AV	Milestone	Required Due	Committed Due	Milestone	Reviewer Status	AV Awarded		
Measure	Driving		Date	Date	Status	Reviewer Status	AV Awarueu		
		1. Establish reporting structure for PPS-							
		wide performance reporting and	9/30/2016	N/A	Completed	Pass & Complete			
		communication.					N/A		
Derformanc									



Save & Return		Achievement Value (AV) Scorecard DY4, Q2 July 1, 2018 - September 30, 2018 (Payment					
	Print				C	DneCity Health - Domain 1 Orgo	inizational AVs
e Reporting	•	2. Develop training program for organizations and individuals throughout the network, focused on clinical quality and performance reporting.	3/31/2017	N/A	Completed	Pass & Complete	N/A
		Major Risks to Implementation & Risk Mitigation Strategies	N/A	N/A	In Process	Pass & Ongoing	
	•	Major Dependencies on Organizational Workstreams	N/A	N/A	In Process	Pass & Ongoing	
	•	Roles and Responsibilities	N/A	N/A	In Process	Pass & Ongoing	
Additional Performanc							N/A
e Reporting Topic Areas		Key Stakeholders	N/A	N/A	In Process	Pass & Ongoing	N/A
		IT Expectations	N/A	N/A	In Process	Pass & Ongoing	
		Progress Reporting	N/A	N/A	In Process	Pass & Ongoing	
			Total				0

Section 07 - Practitioner Engagement



Save & Return Print

Achievement Value (AV) Scorecard DY4, Q2 July 1, 2018 - September 30, 2018 (Payment OneCity Health - Domain 1 Organizational AVs

Process Measure	AV Driving	Milestone	Required Due Date	Committed Due Date	Milestone Status	Reviewer Status	AV Awarded
		1. Develop Practitioners communication and engagement plan.	6/30/2016	N/A	Completed	Pass & Complete	
Practitioner Engagement	•	2. Develop training / education plan targeting practioners and other professional groups, designed to educate them about the DSRIP program and your PPS-specific quality improvement agenda.	6/30/2016	N/A	Completed	Pass & Complete	N/A
	•	Major Risks to Implementation & Risk Mitigation Strategies	N/A	N/A	In Process	Pass & Ongoing	
	•	Major Dependencies on Organizational Workstreams	N/A	N/A	In Process	Pass & Ongoing	
Additional Practitioner	•	Roles and Responsibilities	N/A	N/A	In Process	Pass & Ongoing	
Engagement Topic Areas	•	Key Stakeholders	N/A	N/A	In Process	Pass & Ongoing	N/A
		IT Expectations	N/A	N/A	In Process	Pass & Ongoing	

Save & F Prir		Achieveme	nt Value (AV) S		2 July 1, 2018 - September 30, 2 DneCity Health - Domain 1 Orga	• •
	Progress Reporting	N/A	N/A	In Process	Pass & Ongoing	
		Total				0

YORK STATE Of Health Medicaid Redesign Team

		Section	08 - Population H	lealth Managem	ient		
Process Measure	AV Driving	Milestone	Required Due Date	Committed Due Date	Milestone Status	Reviewer Status	
		 Develop population health management roadmap. 	9/30/2016	N/A	Complete	Pass & Complete	
Population							
Health		2. Finalize PPS-wide bed reduction plan.	N/A	N/A	In Process	Pass & Ongoing	N/A
		Major Risks to Implementation & Risk Mitigation Strategies	N/A	N/A	In Process	Pass & Ongoing	
		Major Dependencies on Organizational Workstreams	N/A	N/A	In Process	Pass & Ongoing	
		Roles and Responsibilities	N/A	N/A	In Process	Pass & Ongoing	
Additional Population							
lealth Topic Areas		Key Stakeholders	N/A	N/A	In Process	Pass & Ongoing	
				· /			



	•	IT Expectations	N/A	N/A	In Process	Pass & Ongoing
			-		-	-
		Progress Reporting	N/A	N/A	In Process	Pass & Ongoing
			Total			

Section 09 - Clinical Integration Process AV **Required Due** Committed Due Milestone Milestone **Reviewer Status** AV Awarded Driving Date Measure Date Status 1. Perform a clinical integration 'needs 6/30/2016 N/A Completed Pass & Complete assessment'. N/A Clinical Integration 2. Develop a Clinical Integration strategy. Pass & Ongoing N/A N/A In Process N/A Major Risks to Implementation & Risk N/A N/A Pass & Ongoing In Process Mitigation Strategies Major Dependencies on Organizational N/A N/A In Process Pass & Ongoing Workstreams Roles and Responsibilities N/A Pass & Ongoing N/A In Process Additional Clinical Ν/Δ



Save & Return

Print

Achievement Value (AV) Scorecard DY4, Q2 July 1, 2018 - September 30, 2018 (Payment **OneCity Health - Domain 1 Organizational AVs**



Save & Return			Achieveme	Achievement Value (AV) Scorecard DY4, Q2 July 1, 2018 - September 30, 20						
	Print OneCity Health - Domain 1 Organia									
Integration Topic Areas		Key Stakeholders	N/A	N/A	In Process	Pass & Ongoing	N/ A			
		IT Expectations	N/A	N/A	In Process	Pass & Ongoing				
		Progress Reporting	N/A	N/A	In Process	Pass & Ongoing				
			Total				0			





Achievement Value (AV) Scorecard DY4, Q2 July 1, 2018 - September 30, 2018 (Payment Quarter) OneCity Health AV Adjustments

AV Adjustment Scoresheet											
	AVs Per	Total	Total AVs Available	Total AVs Awarded		Adjusted	Net AVs Awarded				
Adjustment		Projects		Net	Percentage		Net				
	Project	Selected		Awarded	AV	AVs	Awarded	Percentage AV			
Organizational Adjustments (applied to all projects)	5.00	11.00	55.00	55.00	100%	0.00	55.00	100%			
Project Adjustments (applied to one project only)	Various	11.00	161.00	127.42	79%	0.00	127.42	79%			
Total				182.42	84%	0.00	182.42	84%			

Hide Reviewer	Comments
---------------	----------

No AV Adjustments
Please note that there are no AV adjustments for OneCity Health in DY2, Q1

Project Adjustments

Organizational



Print

New York State Department of Health Delivery System Reform Incentive Payment (DSRIP) Program

OneCity Health - Project 2.a.i

	Project Snapshot							
Project Domain System Transformation Projects (Domain 2)								
Project ID 2.a.i								
	Create an Integrated Delivery System focused on							
Project Title	Evidence Based Medicine and Population Health							
	Management							

Payment Sna	pshot	
DY4, Q2 Payment Available	\$	19,099,000
DY4, Q2 Payment Earned	\$	8,212,570

Achievement Value (AV) Scorecard DY4, Q2 July 1, 2018 - September 30, 2018 (Payment Quarter)

			2.a.i Scores	heet					
Domain	Component	Review Status	AVs Available	Net AVs Awarded	Percentage AV	Domain Funding % (DY4)	Domain Funding % (DY4, Q2)	Payment Available (\$)	Net Payment Earned (\$)
	Domain 1 Organizational	Complete	5.00	5.00	100%		20%		
Domain 1	Project Implementation Speed	Complete	1.00	1.00	100%	20%		3,819,800	3,819,800
	Patient Engagement Speed	N/A	0.00	0.00	0%				
	Domain 1 Subtotal		6.00	6.00	100%	20%	20%	3,819,800	3,819,800
Domain 2	Domain 2 Pay for Reporting (P4R)	Complete	15.00	15.00	100%	8%	8%	1,527,920	1,527,920
Domain 2	Domain 2 Pay for Performance (P4P)	Complete	8.00	1.67	21%	72%	72%	13,751,280	2,864,850
	Domain 2 Subtotal			16.67	72%	80%	80%	15,279,200	4,392,770
	Total Complete			22.67	78%	100%	100%	19,099,000	8,212,570

Total Project 2.a.i AVs Awarded: 22.67 out of 29

Hide Reviewer Comments

	Domain 1 Project Milestones - Project 2.a.i										
AV Driving	Project Requirement and Metric/Deliverable	Required Due Date	Committed Due Date	Milestone Status	Reviewer Status	AVs Awarded					
	Module 1 - Major risks to implementation and mitigation strategies	Ongoing	N/A		Pass & Ongoing	N/A					
	Enter Revie	wer Commer	nt								
	Module 2 - Project Implementation Speed	Ongoing	N/A	In Process	Pass & Ongoing	1.00					



Save & Return	
Print	

Achievement Value (AV) Scorecard DY4, Q2 July 1, 2018 - September 30, 2018 (Payment Quarter) OneCity Health - Project 2.a.i

Enter Reviewer Comment	
Total	1.00

	Domain 1 Project Prescribed N	lilestones - P	roject 2.a.i						
AV Driving		Required Due Date	Committed Due Date	Milestone Status	Reviewer Status	AVs Awarded			
	1. All PPS providers must be included in the Integrated Delivery System. The IDS should include all medical, behavioral, post-acute, long-term care, and community-based service providers within the PPS network; additionally, the IDS structure must include payers and social service organizations. as necessary to support its strategy.	9/30/2018	9/30/2018	Completed	Pass & Complete	1.00			
	Enter Revie	wer Commer	nt						
	2. Utilize partnering HH and ACO population health management systems and capabilities to implement the PPS' strategy towards evolving into an IDS.	3/31/2017	3/31/2017	Completed	Pass & Complete	N/A			
	Enter Reviewer Comment								
	3. Ensure patients receive appropriate health care and community support, including medical and behavioral health, post-acute care, long term care and public health services.	3/31/2017	3/31/2017	Completed	Pass & Complete	N/A			
	Enter Reviewer Comment								
	4. Ensure that all PPS safety net providers are actively sharing EHR systems with local health information exchange/RHIO/SHIN-NY and sharing health information among clinical partners, including directed exchange (secure messaging), alerts and patient record look up, by the end of Demonstration Year (DY) 3.	3/31/2018	3/31/2018	Completed	Fail	N/A			
	Enter Reviewer Comment								
	5. Ensure that EHR systems used by participating safety net providers meet Meaningful Use and PCMH Level 3 standards and/or APCM by the end of Demonstration Year 3.	3/31/2018	3/31/2018	Completed	Pass & Complete	N/A			



Save & Return Print Achievement Value (AV) Scorecard DY4, Q2 July 1, 2018 - September 30, 2018 (Payment Quarter) OneCity Health - Project 2.a.i

	Enter Reviewer Comment							
	 Perform population health management by actively using EHRs and other IT platforms, including use of targeted patient registries, for all participating safety net providers. 	3/31/2017	3/31/2017	Completed	Pass & Complete	N/A		
	Enter Revie	wer Commen	t					
	7. Achieve 2014 Level 3 PCMH primary care certification and/or meet state-determined criteria for Advanced Primary Care Models for all participating PCPs, expand access to primary care providers, and meet EHR Meaningful Use standards by the end of DY 3.	3/31/2018	3/31/2018	Completed	Pass & Complete	N/A		
	Enter Revie	wer Commen	t					
	8. Contract with Medicaid Managed Care Organizations and other payers, as appropriate, as an integrated system and establish value-based payment arrangements.			In Process	Pass & Ongoing	N/A		
	Enter Revie	wer Commen	t					
	9. Establish monthly meetings with Medicaid MCOs to discuss utilization trends, performance issues, and payment reform.	3/31/2017	3/31/2017	Completed	Pass & Complete	N/A		
	Enter Reviewer Comment							
	10. Re-enforce the transition towards value-based payment reform by aligning provider compensation to patient outcomes.	3/31/2017	3/31/2017	Completed	Pass & Complete	N/A		
	Enter Reviewer Comment							
	11. Engage patients in the integrated delivery system through outreach and navigation activities, leveraging community health workers, peers, and culturally competent community-based organizations, as	3/31/2017	3/31/2017	Completed	Pass & Complete	N/A		
_		wer Commen	t					
	Total					1.00		

Domain 2 Pay for Reporting - Project 2.a.i



Delivery System Reform Incentive Payment (DSRIP) Program

NEW YORK STATE Department of Health Medicaid Redesign Team

> Achievement Value (AV) Scorecard DY4, Q2 July 1, 2018 - September 30, 2018 (Payment Quarter) OneCity Health - Project 2.a.i

AV Driving	Measure	Reviewer Status	AVs Awarded
	Adult Access to Preventive or Ambulatory Care - 20 to 44 years	Pass & Ongoing	0.3333333
	Enter Reviewer Comment		
	Adult Access to Preventive or Ambulatory Care - 45 to 64 years	Pass & Ongoing	0.3333333
	Enter Reviewer Comment		
	Adult Access to Preventive or Ambulatory Care - 65 and older	Pass & Ongoing	0.3333333
	Enter Reviewer Comment		
	CAHPS Measures - Care Coordination with provider up-to-date about care received from other providers	Pass & Ongoing	1
	Enter Reviewer Comment		
	Children's Access to Primary Care- 12 to 24 months	Pass & Ongoing	0.25
	Enter Reviewer Comment		
	Children's Access to Primary Care- 25 months to 6 years	Pass & Ongoing	0.25
	Enter Reviewer Comment		
	Children's Access to Primary Care- 7 to 11 years	Pass & Ongoing	0.25
	Enter Reviewer Comment	·	
	Children's Access to Primary Care- 12 to 19 years	Pass & Ongoing	0.25
	Enter Reviewer Comment		

Save & Return Print



Achievement Value (AV) Scorecard DY4, Q2 July 1, 2018 - September 30, 2018 (Payment Quarter) OneCity Health - Project 2.a.i

•	Getting Timely Appointments, Care and information (Q6, 8, 10, and 12)	Pass & Ongoing	1
	Enter Reviewer Comment		
	H-CAHPS – Care Transition Metrics	Pass & Ongoing	1
	Enter Reviewer Comment		
	Medicaid Spending on ER and Inpatient Services ±	Pass & Ongoing	1
	Enter Reviewer Comment		
	Medicaid spending on Primary Care and community based behavioral health care	Pass & Ongoing	1
	Enter Reviewer Comment		
	PDI 90– Composite of all measures +/-	Pass & Ongoing	1
	Enter Reviewer Comment		
	Percent of eligible providers with participating agreements with RHIOs, meeting Meaningful Use criteria and able to participate in bidirectional exchange	Pass & Ongoing	1
	Enter Reviewer Comment		
	Percent of PCP meeting PCMH (NCQA) or Advance Primary Care (SHIP) standards	Pass & Ongoing	1
	Enter Reviewer Comment		
	Percent of total Medicaid provider reimbursement received through sub-capitation or other forms of non-FFS reimbursement	Pass & Ongoing	1
	Enter Reviewer Comment		
	Potentially Avoidable Emergency Room Visits	Pass & Ongoing	1

Save & Return Print



Save & Return

New York State Department of Health Delivery System Reform Incentive Payment (DSRIP) Program

Print	OneCity Health -	Project 2.a.
Enter Reviewer Comment		
Potentially Avoidable Readmissions	Pass & Ongoing	1
Enter Reviewer Comment		
PQI 90 – Composite of all measures +/-	Pass & Ongoing	1
Enter Reviewer Comment		
Primary Care - Length of Relationship - Q3	Pass & Ongoing	0.5
Enter Reviewer Comment		
Primary Care - Usual Source of Care - Q2	Pass & Ongoing	0.5
Enter Reviewer Comment	-	-
Total		15.00

	Domain 2 Pay for Performance - Project 2.a.i		
AV Driving	Measure	Reviewer Status	Avs
	Adult Access to Preventive or Ambulatory Care - 20 to 44 years	Fail	0
	Enter Reviewer Comment		
	Adult Access to Preventive or Ambulatory Care - 45 to 64 years	Pass & Ongoing	0.3333333
	Enter Reviewer Comment		
	Adult Access to Preventive or Ambulatory Care - 65 and older	Pass & Ongoing	0.3333333
	Enter Reviewer Comment		
	CAHPS Measures - Care Coordination with provider up-to-date about care received from other providers	Fail	0
	Enter Reviewer Comment		
	Children's Access to Primary Care- 12 to 24 months	Please Select	0
	Enter Reviewer Comment		
	Children's Access to Primary Care- 25 months to 6 years	Please Select	0

Achievement Value (AV) Scorecard DY4, Q2 July 1, 2018 - September 30, 2018 (Payment Quarter) OneCity Health - Project 2.a.i



Save & Return Achievement Value (AV) Scorecard DY4, Q2 July 1, 2018 - Se		
Print	OneCity Health - I	Project 2.a.
Enter Reviewer Comment		
Children's Access to Primary Care- 7 to 11 years	Please Select	0
Enter Reviewer Comment		
Children's Access to Primary Care- 12 to 19 years	Please Select	0
Enter Reviewer Comment		
Getting Timely Appointments, Care and information (Q6, 8, 10, and 12)	Fail	0
Enter Reviewer Comment		
H-CAHPS – Care Transition Metrics	Fail	0
Enter Reviewer Comment		
Potentially Avoidable Emergency Room Visits	Please Select	0
Enter Reviewer Comment		
Potentially Avoidable Readmissions	Fail	0
Enter Reviewer Comment		
Primary Care - Length of Relationship - Q3	Pass & Ongoing	0.5
Enter Reviewer Comment		
Primary Care - Usual Source of Care - Q2	Pass & Ongoing	0.5
Enter Reviewer Comment		
Total		1.67



Save & Return Print Achievement Value (AV) Scorecard DY4, Q2 July 1, 2018 - September 30, 2018 (Payment Quarter) OneCity Health - Project 2.a.iii

Project Snapshot						
Project Domain	Project Domain System Transformation Projects (Domain 2)					
Project ID 2.a.iii						
	Health Home At-Risk Intervention Program:					
Project Title	Proactive management of higher risk patients not					
	currently eligible for Health Homes through access					

Payment Snapshot	
DY4, Q2 Payment Earned	\$ 15,308,685
DY4, Q2 Payment Earned	\$ 6,582,735

	2.a.iii Scoresheet									
Domain	Component	Review Status	AVs Available	Net AVs Awarded	Percentage AV	Domain Funding % (DY4)	Domain Funding % (DY4, Q2)	Payment Available (\$)	Net Payment Earned (\$)	
	Domain 1 Organizational	Complete	5.00	5.00	100%	20%				
Domain 1	Project Implementation Speed	N/A	0.00	0.00	0%		20%	3,061,737	3,061,737	
	Patient Engagement Speed	Complete	1.00	1.00	100%					
	Domain 1 Subtotal		6.00	6.00	100%	20%	20%	3,061,737	3,061,737	
Domain 2	Domain 2 Pay for Reporting (P4R)	Complete	15.00	15.00	100%	8%	8%	1,224,695	1,224,695	
Domain 2	Domain 2 Pay for Performance (P4P)	Complete	8.00	1.67	21%	72%	72%	11,022,253	2,296,303	
	Domain 2 Subtotal			16.67	72%	80%	80%	12,246,948	3,520,998	
	Total Complete			22.67	78%	100%	100%	15,308,685	6,582,735	

Total Project 2.a.iii AVs Awarded: 22.67 out of 29

Hide Reviewer Comments

	Domain 1 Project Milestones - Project 2.a.iii								
AV Driving	Project Requirement and Metric/Deliverable		Committed	Milestone	Reviewer Status	AVs			
			Due Date	Status		Awarded			
	Module 1 - Major risks to implementation and mitigation strategies	Ongoing	N/A	Completed	Pass & Ongoing	N/A			
	Enter Reviewer Comment								

Achievement Value (AV) Scorecard DY4, Q2 July 1, 2018 - September 30, 2018 (Payment Quarter) OneCity Health - Project 2.a.iii

	Module 2 - Project Implementation Speed	Ongoing	N/A	Completed	Pass & Ongoing	0.00	
	Enter Reviewer Comment						
•	Module 3 - Patient Engagement Speed	Ongoing	N/A	Completed	Pass & Ongoing	1	
	Enter Reviewer Comment						
Total							

	Domain 1 Project Prescribed Milestones - Project 2.a.iii							
AV Driving			Committed Milestone Due Date Status		Reviewer Status	AVs Awarded		
	1. Develop a Health Home At-Risk Intervention Program, utilizing participating HHs as well as PCMH/APC PCPs in care coordination within the program.		3/31/2017	Completed	Pass & Complete	N/A		
	Enter Revie	ewer Commer	nt					
	2. Ensure all primary care providers participating in the project meet NCQA (2011) accredited Patient Centered Medical Home, Level 3 standards and will achieve NCQA 2014 Level 3 PCMH and/or Advanced Primary Care accreditation by Demonstration Year (DY) 3.	3/31/2018	3/31/2018	Completed	Pass & Complete	N/A		
	Enter Reviewer Comment							
•	3. Ensure that all participating safety net providers are actively sharing EHR systems with local health information exchange/RHIO/SHIN-NY and sharing health information among clinical partners, including direct exchange (secure messaging), alerts and patient record look up.	3/31/2018	3/31/2018	Completed	Pass & Complete	N/A		
	Enter Reviewer Comment							
	4. Ensure that EHR systems used by participating safety net providers meet Meaningful Use and PCMH Level 3 standards and/or APCM.	3/31/2018	3/31/2018	Completed	Pass & Complete	N/A		



Save & Return

Print



Save & Return Print Achievement Value (AV) Scorecard DY4, Q2 July 1, 2018 - September 30, 2018 (Payment Quarter) OneCity Health - Project 2.a.iii

Enter Reviewer Comment							
5. Perform population health management by actively using EHRs and other IT platforms, including use of targeted patient registries, for all participating safety net providers.	3/31/2018	3/31/2018	Completed	Pass & Complete	N/A		
Enter Revie	wer Commer	nt					
6. Develop a comprehensive care management plan for each patient to engage him/her in care and to reduce patient risk factors.	3/31/2018	3/31/2018	Completed	Pass & Complete	N/A		
Enter Revie	wer Commen	nt					
7. Establish partnerships between primary care providers and the local Health Home for care management services. This plan should clearly delineate roles and responsibilities for both parties.	3/31/2017	3/31/2017	Completed	Pass & Complete	N/A		
Enter Reviewer Comment							
 8. Establish partnerships between the primary care providers, in concert with the Health Home, with network resources for needed services. Where necessary, the provider will work with local government units (such as SPOAs and public health departments). 	3/31/2017	3/31/2017	Completed	Pass & Complete	N/A		
Enter Reviewer Comment							
 Implement evidence-based practice guidelines to address risk factor reduction as well as to ensure appropriate management of chronic diseases. Develop educational materials consistent with cultural and linguistic needs of the population. 	3/31/2017	3/31/2017	Completed	Pass & Ongoing	N/A		
Enter Revie	ewer Commer	nt					
Total					0.00		

Domain 2 Pay for Reporting - Project 2.a.iii					
AV Dri ving	Measure	Reviewer Status	AVs		
	iviedsul e	Neviewei Status	Awarded		

New York State Department of Health m

New TOTK Stat	e Department of Health
Delivery System Reform Incentive Pa	yment (DSRIP) Program



Print

Achievement Value (AV) Scorecard DY4, Q2 July 1, 2018 - September 30, 2018 (Payment Quarter) OneCity Health - Project 2.a.iii

	Adult Access to Preventive or Ambulatory Care - 20 to 44 years	Pass & Ongoing	0.3333333
	Enter Reviewer Comment		
	Adult Access to Preventive or Ambulatory Care - 45 to 64 years	Pass & Ongoing	0.3333333
	Enter Reviewer Comment		
	Adult Access to Preventive or Ambulatory Care - 65 and older	Pass & Ongoing	0.3333333
	Enter Reviewer Comment		
_	CAHPS Measures - Care Coordination with provider up-to-date about care received from other providers	Pass & Ongoing	1
	Enter Reviewer Comment		
	Children's Access to Primary Care- 12 to 24 months	Pass & Ongoing	0.25
	Enter Reviewer Comment		
	Children's Access to Primary Care- 25 months to 6 years	Pass & Ongoing	0.25
	Enter Reviewer Comment		
	Children's Access to Primary Care- 7 to 11 years	Pass & Ongoing	0.25
	Enter Reviewer Comment		
	Children's Access to Primary Care- 12 to 19 years	Pass & Ongoing	0.25
	Enter Reviewer Comment		
	Getting Timely Appointments, Care and information (Q6, 8, 10, and 12)	Pass & Ongoing	1
		Pass & Ongoing	



Save & Return Achievement Value (AV) Scorecard DY4, Q2 July 1, 2018 - September 30, 2018 (Payment Quarter) OneCity Health - Project 2.a.iii Print Enter Reviewer Comment H-CAHPS – Care Transition Metrics Pass & Ongoing 1 Enter Reviewer Comment Medicaid Spending on ER and Inpatient Services ± Pass & Ongoing 1 Enter Reviewer Comment Medicaid spending on Primary Care and community based behavioral health care Pass & Ongoing 1 Enter Reviewer Comment PDI 90– Composite of all measures +/-Pass & Ongoing 1 Enter Reviewer Comment Percent of eligible providers with participating agreements with RHIOs, meeting Meaningful Use criteria and able Pass & Ongoing 1 to participate in bidirectional exchange Enter Reviewer Comment Percent of PCP meeting PCMH (NCQA) or Advance Primary Care (SHIP) standards Pass & Ongoing 1 Enter Reviewer Comment Percent of total Medicaid provider reimbursement received through sub-capitation or other forms of non-FFS Pass & Ongoing 1 reimbursement Enter Reviewer Comment Pass & Ongoing Potentially Avoidable Emergency Room Visits 1 Enter Reviewer Comment



Save & Return

Print

Achievement Value (AV) Scorecard DY4, Q2 July 1, 2018 - September 30, 2018 (Payment Quarter) OneCity Health - Project 2.a.iii

Potentially Avoidable Readmissions	Pass & Ongoing	1
Enter Reviewer Comment		
PQI 90 – Composite of all measures +/-	Pass & Ongoing	1
Enter Reviewer Comment		
Primary Care - Length of Relationship - Q3	Pass & Ongoing	0.5
Enter Reviewer Comment		
Primary Care - Usual Source of Care - Q2	Pass & Ongoing	0.5
Enter Reviewer Comment		
Total		15.00

	Domain 2 Pay for Performance - Project 2.a.iii		
AV Driving	Measure	Reviewer Status	Avs
	Adult Access to Preventive or Ambulatory Care - 20 to 44 years	Fail	0
	Enter Reviewer Comment		
	Adult Access to Preventive or Ambulatory Care - 45 to 64 years	Pass & Ongoing	0.3333333
	Enter Reviewer Comment		
	Adult Access to Preventive or Ambulatory Care - 65 and older	Pass & Ongoing	0.3333333
	Enter Reviewer Comment		
	CAHPS Measures - Care Coordination with provider up-to-date about care received from other providers	Fail	0
	Enter Reviewer Comment		
	Children's Access to Primary Care- 12 to 24 months	Please Select	0
	Enter Reviewer Comment		
	Children's Access to Primary Care- 25 months to 6 years	Please Select	0



Save & Return Print Achievement Value (AV) Scorecard DY4, Q2 July 1, 2018 - September 30, 2018 (Payment Quarter) OneCity Health - Project 2.a.iii

Enter Reviewer Comment		
Children's Access to Primary Care- 7 to 11 years	Please Select	0
Enter Reviewer Comment		
Children's Access to Primary Care- 12 to 19 years	Please Select	0
Enter Reviewer Comment		
Getting Timely Appointments, Care and information (Q6, 8, 10, and 12)	Fail	0
Enter Reviewer Comment		
H-CAHPS – Care Transition Metrics	Fail	0
Enter Reviewer Comment		
Potentially Avoidable Emergency Room Visits	Please Select	0
Enter Reviewer Comment		
Potentially Avoidable Readmissions	Fail	0
Enter Reviewer Comment		
Primary Care - Length of Relationship - Q3	Pass & Ongoing	0.5
Enter Reviewer Comment		
Primary Care - Usual Source of Care - Q2	Pass & Ongoing	0.5
Enter Reviewer Comment		
Total		1.67



Save & Return Print Achievement Value (AV) Scorecard DY4, Q2 July 1, 2018 - September 30, 2018 (Payment Quarter) OneCity Health - Project 2.b.iii

	Project Snapshot	Payment Snapshot	
Project Domain	System Transformation Projects	DY4, Q2 Payment Earned	\$ 14,413,002
Project ID	2.b.iii	DY4, Q2 Payment Earned	\$ 6,197,591
Project Title	ED care triage for at-risk populations		

2.b.iii Scoresheet									
Domain	Component	Review Status	AVs Available	Net AVs Awarded	Percentage AV	Domain Funding % (DY4)	Domain Funding % (DY4, Q2)	Payment Available (\$)	Net Payment Earned (\$)
	Domain 1 Organizational	Complete	5.00	5.00	100%	20% 20%		20% 2,882,600	
Domain 1	Project Implementation Speed	Complete	1.00	1.00	100%		20%		2,882,600
	Patient Engagement Speed	Complete	1.00	1.00	100%				
	Domain 1 Subtotal		7.00	7.00	100%	20%	20%	2,882,600	2,882,600
Domain 2	Domain 2 Pay for Reporting (P4R)	Complete	15.00	15.00	100%	8%	8%	1,153,040	1,153,040
Domain 2	Domain 2 Pay for Performance (P4P)	Complete	8.00	1.67	21%	72%	72%	10,377,362	2,161,950
	Domain 2 Subtotal			16.67	72%	80%	80%	11,530,402	3,314,991
	Total Complete		30.00	23.67	79%	100%	100%	14,413,002	6,197,591

Total Project 2.b.iii AVs Awarded: 23.67 out of 30

Hide Reviewer Comments

Domain 1 Project Milestones - Project 2.b.iii							
AV Driving	Project Requirement and Metric/Deliverable	Required	Committed	Milestone	Reviewer Status	AVs	
		Due Date	Due Date	Status		Awarded	
•	Module 1 - Major risks to implementation and mitigation strategies	Ongoing	N/A	In Process	Pass & Ongoing	N/A	
	Enter Reviewer Comment						

Achievement Value (AV) Scorecard DY4, Q2 July 1, 2018 - September 30, 2018 (Payment Quarter) OneCity Health - Project 2.b.iii

Module 2 - Project Implementation Speed N/A Pass & Ongoing 1.00 Ongoing In Process Enter Reviewer Comment Module 3 - Patient Engagement Speed Ongoing N/A In Process Pass & Ongoing 1 Enter Reviewer Comment Total 2.00

	Domain 1 Project Prescribed M	ilestones - Pr	oject 2.b.iii			
AV Driving	Project Requirement and Metric/Deliverable	Required Due Date	Committed Due Date	Milestone Status	Reviewer Status	AVs Awarded
	1. Establish ED care triage program for at-risk populations	9/30/2018	9/30/2018	Completed	Pass & Complete	0.50
	Enter Reviewer Comment					
	 Participating EDS will establish partnerships to community primary care providers with an emphasis on those that are PCMHs and have open access scheduling. a. Achieve NCQA 2014 Level 3 Medical Home standards or NYS Advanced Primary Care Model standards by the end of DSRIP Year 3. b. Develop process and procedures to establish connectivity between the emergency department and community primary care providers. 	3/31/2018	3/31/2018	Completed	Fail	N/A
	Enter Reviewer Comment					



Save & Return Print



E.	Save & Return Achievement Va	lue (AV) Scorecard	l DY4, Q2 Jul	y 1, 2018 - Se	ptember 30, 2018 (Payme	-	
	Print				OneCity Health - P	roject 2.b.ili	
	 5. For patients presenting with minor minesses who do not have a pricare provider: a. Patient navigators will assist the presenting patient to receive an immediate appointment with a primary care provider, after required medical screening examination, to validate a non-emergency need. b. Patient navigator will assist the patient with identifying and access needed community support resources. c. Patient navigator will assist the member in receiving a timely appointment with that provider's office (for patients with a primary care). 	9/30/2018 ing	9/30/2018	Completed	Pass & Complete	0.50	
	Enter Reviewer Comment						
•	4. Established protocols allowing ED and first responders - under supervision of the ED practitioners - to transport patients with non-ad disorders to alternate care sites including the PCMH to receive more appropriate level of care. (This requirement is optional.)	cute 3/31/2017	3/31/2017	Completed	Pass (with Exception) & Complete	N/A	
	Enter Reviewer Comment						
	5. Use EHRs and other technical platforms to track all patients engag the project.	ed in 3/31/2017	3/31/2017	Completed	Pass & Complete	N/A	
	Enter Reviewer Comment						
Total					1.00		

Domain 2 Pay for Reporting - Project 2.b.iii						
AV Driving	Measure	Reviewer Status	AVs Awarded			
	Adult Access to Preventive or Ambulatory Care - 20 to 44 years	Pass & Ongoing	0.3333333			
	Enter Reviewer Comment					
	Adult Access to Preventive or Ambulatory Care - 45 to 64 years	Pass & Ongoing	0.3333333			

Enter Reviewer Comment

Enter Reviewer Comment

Pass & Ongoing

0.3333333

1

0.25

0.25

0.25

0.25

1

1

New York State Department of Health
Delivery System Reform Incentive Payment (DSRIP) Program

	Adult Access to Preventive or Ambulatory Care - 65 and older	
		Enter Reviewer Comment
	CAHPS Measures - Care Coordination with provider up-to-date	e about care received from other providers
		Enter Reviewer Comment
	Children's Access to Primary Care- 12 to 24 months	
		Enter Reviewer Comment
	Children's Access to Primary Care- 25 months to 6 years	
		Enter Reviewer Comment
	Children's Access to Primary Care- 7 to 11 years	
		Enter Reviewer Comment

Children's Access to Primary Care- 12 to 19 years

H-CAHPS – Care Transition Metrics

Getting Timely Appointments, Care and information (Q6, 8, 10, and 12)

Achievement Value (AV) Scorecard DY4, Q2 July 1, 2018 - September 30, 2018 (Payment Quarter) OneCity Health - Project 2.b.iii

Enter Reviewer Comment Pass & Ongoing

NEW YORK STATE Medicaid Redesign Team Department of Health

Save & Return

Print

Achievement Value (AV) Scorecard DY4, Q2 July 1, 2018 - September 30, 2018 (Payment Quarter) OneCity Health - Project 2.b.iii

Enter Reviewer Comment		
Medicaid Spending on ER and Inpatient Services ±	Pass & Ongoing	1
Enter Reviewer Comment		
Medicaid spending on Primary Care and community based behavioral health care	Pass & Ongoing	1
Enter Reviewer Comment		
PDI 90– Composite of all measures +/-	Pass & Ongoing	1
Enter Reviewer Comment		
Percent of eligible providers with participating agreements with RHIOs, meeting Meaningful Use criteria and able to participate in bidirectional exchange	Pass & Ongoing	1
Enter Reviewer Comment		
Percent of PCP meeting PCMH (NCQA) or Advance Primary Care (SHIP) standards	Pass & Ongoing	1
Enter Reviewer Comment		
Percent of total Medicaid provider reimbursement received through sub-capitation or other forms of non-FFS reimbursement	Pass & Ongoing	1
Enter Reviewer Comment		
Potentially Avoidable Emergency Room Visits	Pass & Ongoing	1
Enter Reviewer Comment		
Potentially Avoidable Readmissions	Pass & Ongoing	1



Save & Return



Save & Return	
Print	

Achievement Value (AV) Scorecard DY4, Q2 July 1, 2018 - September 30, 2018 (Payment Quarter) OneCity Health - Project 2.b.iii

Enter Reviewer Comment		
PQI 90 – Composite of all measures +/-	Pass & Ongoing	1
Enter Reviewer Comment		
Primary Care - Length of Relationship - Q3	Pass & Ongoing	0.5
Enter Reviewer Comment		
Primary Care - Usual Source of Care - Q2	Pass & Ongoing	0.5
Enter Reviewer Comment		
Total		15.00

	Domain 2 Pay for Performance - Project 2.b.iii		
AV Driving	Measure	Reviewer Status	Avardad
	Adult Access to Preventive or Ambulatory Care - 20 to 44 years	Fail	0
	Enter Reviewer Comment		
	Adult Access to Preventive or Ambulatory Care - 45 to 64 years	Pass & Ongoing	0.3333333
	Enter Reviewer Comment		
	Adult Access to Preventive or Ambulatory Care - 65 and older	Pass & Ongoing	0.3333333
	Enter Reviewer Comment		
	CAHPS Measures - Care Coordination with provider up-to-date about care received from other providers	Fail	0
	Enter Reviewer Comment		
	Children's Access to Primary Care- 12 to 24 months	Please Select	0
	Enter Reviewer Comment		
	Children's Access to Primary Care- 25 months to 6 years	Please Select	0
	Enter Reviewer Comment		



Save & Return

Print

Achievement Value (AV) Scorecard DY4, Q2 July 1, 2018 - September 30, 2018 (Payment Quarter) OneCity Health - Project 2.b.iii

Children's Access to Primary Care- 7 to 11 years	Please Select	0
Enter Reviewer Comment		
Children's Access to Primary Care- 12 to 19 years	Please Select	0
Enter Reviewer Comment		
Getting Timely Appointments, Care and information (Q6, 8, 10, and 12)	Fail	0
Enter Reviewer Comment		
H-CAHPS – Care Transition Metrics	Fail	0
Enter Reviewer Comment		
Potentially Avoidable Emergency Room Visits	Please Select	0
Enter Reviewer Comment		
Potentially Avoidable Readmissions	Fail	0
Enter Reviewer Comment		
Primary Care - Length of Relationship - Q3	Pass & Ongoing	0.5
Enter Reviewer Comment		
Primary Care - Usual Source of Care - Q2	Pass & Ongoing	0.5
Enter Reviewer Comment		
Total		1.67



Save & Return Print Achievement Value (AV) Scorecard DY4, Q2 July 1, 2018 - September 30, 2018 (Payment Quarter) OneCity Health - Project 2.b.iv

	Project Snapshot	Payment Snapsh	ot	
Project Domain	System Transformation Projects (Domain 2)	DY4, Q2 Payment Earned	\$	14,257,246
Project ID	2.b.iv	DY4, Q2 Payment Earned	\$	6,130,616
Project Title	Care transitions intervention patients with a care transition plan developed prior to discharge.			

	2.b.iv Scoresheet								
Domain	Component	Review Status	AVs Available	Net AVs Awarded	Percentage AV	Domain Funding % (DY4)	Domain Funding % (DY4, Q2)	Payment Available (\$)	Net Payment Earned (\$)
	Domain 1 Organizational	Complete	5.00	5.00	100%				
Domain 1	Project Implementation Speed	N/A	0.00	0.00	0%	20%	20%	2,851,449	2,851,449
	Patient Engagement Speed	Complete	1.00	1.00	100%				
	Domain 1 Subtotal		6.00	6.00	100%	20%	20%	2,851,449	2,851,449
Demain 3	Domain 2 Pay for Reporting (P4R)	Complete	15.00	15.00	100%	8%	8%	1,140,580	1,140,580
Domain 2	Domain 2 Pay for Performance (P4P)	Complete	8.00	1.67	21%	72%	72%	10,265,217	2,138,587
	Domain 2 Subtotal			16.67	72%	80%	80%	11,405,797	3,279,167
	Total Complete			22.67	78%	100%	100%	14,257,246	6,130,616

Total Project 2.b.iv AVs Awarded: 22.67 out of 29

Hide Reviewer Comments

	Domain 1 Project Milestones - Project 2.b.iv							
AV Driving	Project Requirement and Metric/Deliverable		Committed	Milestone	Reviewer Status	AVs		
		Due Date	Due Date	Status		Awarded		
	Module 1 - Major risks to implementation and mitigation strategies	Ongoing	N/A	In Process	Pass & Ongoing	N/A		
	Enter Reviewer Comment							

0.00

1

1.00

Achievement Value (AV) Scorecard DY4, Q2 July 1, 2018 - September 30, 2018 (Payment Quarter) OneCity Health - Project 2.b.iv

Module 2 - Project Implementation Speed	Ongoing	N/A	Completed	Pass & Complete	
Enter Reviewer Comment					
Module 3 - Patient Engagement Speed	Ongoing	N/A	In Process	Pass & Ongoing	
Enter Reviewer Comment					
Total					

	Domain 1 Project Prescribed Milestones - Project 2.b.iv						
AV Driving	Project Requirement and Metric/Deliverable	Required Due Date	Committed Due Date	Milestone Status	Reviewer Status	AVs Awarded	
	1. Develop standardized protocols for a Care Transitions Intervention Model with all participating hospitals, partnering with a home care	3/31/2017	3/31/2017	Completed	Pass & Complete	N/A	
	service or other appropriate community agency.	3/31/2017	5/51/2017	completed			
	Enter Revie	wer Commer	nt				
	 Engage with the Medicaid Managed Care Organizations and Health Homes to develop transition of care protocols that will ensure appropriate post-discharge protocols are followed. 	3/31/2018	3/31/2018	Completed	Pass & Complete	N/A	
	Enter Reviewer Comment						
	3. Ensure required social services participate in the project.	3/31/2018	3/31/2018	Completed	Pass & Complete	N/A	
	Enter Revie	wer Commer	nt			·	
	4. Transition of care protocols will include early notification of planned discharges and the ability of the transition care manager to visit the patient in the hospital to develop the transition of care services.	3/31/2017	3/31/2017	Completed	Pass & Complete	N/A	
	Enter Revie	wer Commer	nt				

NEW YORK STATE Department Medicaid Redesign Team

Save & Return



Save & Return Print

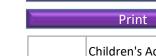
Achievement Value (AV) Scorecard DY4, Q2 July 1, 2018 - September 30, 2018 (Payment Quarter) OneCity Health - Project 2.b.iv

	5. Protocols will include care record transitions with timely updates provided to the members' providers, particularly primary care provider.	3/31/2017	3/31/2017	Completed	Pass & Complete	N/A		
	Enter Reviewer Comment							
	6. Ensure that a 30-day transition of care period is established.	3/31/2017	3/31/2017	Completed	Pass & Complete	N/A		
	Enter Reviewer Comment							
	7. Use EHRs and other technical platforms to track all patients engaged in the project.	3/31/2017	3/31/2017	Completed	Pass & Complete	N/A		
	Enter Reviewer Comment							
	Total 0.00							

	Domain 2 Pay for Reporting - Project 2.b.iv					
AV Driving	Measure	Reviewer Status	AVs Awarded			
	Adult Access to Preventive or Ambulatory Care - 20 to 44 years	Pass & Ongoing	0.3333333			
	Enter Reviewer Comment					
	Adult Access to Preventive or Ambulatory Care - 45 to 64 years	Pass & Ongoing	0.3333333			
	Enter Reviewer Comment					
	Adult Access to Preventive or Ambulatory Care - 65 and older	Pass & Ongoing	0.3333333			
	Enter Reviewer Comment					
	CAHPS Measures - Care Coordination with provider up-to-date about care received from other providers	Pass & Ongoing	1			
	Enter Reviewer Comment					

:h m

New York State Department of Health
Delivery System Reform Incentive Payment (DSRIP) Program



Achievement Value (AV) Scorecard DY4, Q2 July 1, 2018 - September 30, 2018 (Payment Quarter) OneCity Health - Project 2.b.iv

Children's Access to Primary Care- 12 to 24 months	Pass & Ongoing	0.25
Enter Reviewer Comment		
Children's Access to Primary Care- 25 months to 6 years	Pass & Ongoing	0.25
Enter Reviewer Comment		
Children's Access to Primary Care- 7 to 11 years	Pass & Ongoing	0.25
Enter Reviewer Comment		
Children's Access to Primary Care- 12 to 19 years	Pass & Ongoing	0.25
Enter Reviewer Comment		
Getting Timely Appointments, Care and information (Q6, 8, 10, and 12)	Pass & Ongoing	1
Enter Reviewer Comment		
H-CAHPS – Care Transition Metrics	Pass & Ongoing	1
Enter Reviewer Comment		
Medicaid Spending on ER and Inpatient Services ±	Pass & Ongoing	1
Enter Reviewer Comment		
Medicaid spending on Primary Care and community based behavioral health care	Pass & Ongoing	1
Enter Reviewer Comment		

Save & Return

NEW YORK STATE of Health	Medicaid Redesign Team	
Save & Return		Achievement V

Print

Delivery System Reform Incentive Payment (DSRIP) Program Achievement Value (AV) Scorecard DY4, Q2 July 1, 2018 - September 30, 2018 (Payment Quarter)

New York State Department of Health Delivery System Reform Incentive Payment (DSRIP) Program

OneCity Health - Project 2.b.iv

PDI 90– Composite of all measures +/-	Pass & Ongoing	1
Enter Reviewer Comment		
Percent of eligible providers with participating agreements with RHIOs, meeting Meaningful Use criteria and able to participate in bidirectional exchange	Pass & Ongoing	1
Enter Reviewer Comment		
Percent of PCP meeting PCMH (NCQA) or Advance Primary Care (SHIP) standards	Pass & Ongoing	1
Enter Reviewer Comment		
Percent of total Medicaid provider reimbursement received through sub-capitation or other forms of non-FFS reimbursement	Pass & Ongoing	1
Enter Reviewer Comment		
Potentially Avoidable Emergency Room Visits	Pass & Ongoing	1
Enter Reviewer Comment		
Potentially Avoidable Readmissions	Pass & Ongoing	1
Enter Reviewer Comment		
PQI 90 – Composite of all measures +/-	Pass & Ongoing	1
Enter Reviewer Comment		
Primary Care - Length of Relationship - Q3	Pass & Ongoing	0.5
Enter Reviewer Comment		



Save & Return	Achievement Value (AV) Scorecard DY4, Q2 July 1, 2018 - Se	Achievement Value (AV) Scorecard DY4, Q2 July 1, 2018 - September 30, 2018 (Payment				
Print		OneCity Health - Project				
Primary Care - Usual Source	of Care - Q2	Pass & Ongoing	0.5			
	Enter Reviewer Comment					
	Total		15.00			

	Domain 2 Pay for Performance - Project 2.b.iv		
AV Driving	Measure	Reviewer Status	Ava
	Adult Access to Preventive or Ambulatory Care - 20 to 44 years	Fail	0
	Enter Reviewer Comment		
	Adult Access to Preventive or Ambulatory Care - 45 to 64 years	Pass & Ongoing	0.3333333
	Enter Reviewer Comment		
	Adult Access to Preventive or Ambulatory Care - 65 and older	Pass & Ongoing	0.3333333
	Enter Reviewer Comment		
	CAHPS Measures - Care Coordination with provider up-to-date about care received from other providers	Fail	0
	Enter Reviewer Comment		
	Children's Access to Primary Care- 12 to 24 months	Please Select	0
	Enter Reviewer Comment		
	Children's Access to Primary Care- 25 months to 6 years	Please Select	0
	Enter Reviewer Comment		
	Children's Access to Primary Care- 7 to 11 years	Please Select	0
	Enter Reviewer Comment		
	Children's Access to Primary Care- 12 to 19 years	Please Select	0
	Enter Reviewer Comment		
	Getting Timely Appointments, Care and information (Q6, 8, 10, and 12)	Fail	0
	Enter Reviewer Comment		
	H-CAHPS – Care Transition Metrics	Fail	0
	Enter Reviewer Comment		
	Potentially Avoidable Emergency Room Visits	Please Select	0
	Enter Reviewer Comment		

	Image: Normal State Department Medicaid OTATE of Health Redesign Team		New York State Departme m Incentive Payment (DSI			
Save & Return Achievement Value (AV) Scorecard DY4, Q2 July 1, 2018 - September 30, 2018 (Payment Quarte						
	Print		OneCity Health - F	Project 2.b.iv		
	Potentially Avoidable Readmissions		Fail	0		
		Enter Reviewer Comment				
	Primary Care - Length of Relationship - Q3		Pass & Ongoing	0.5		
		Enter Reviewer Comment				
	Primary Care - Usual Source of Care - Q2		Pass & Ongoing	0.5		
		Enter Reviewer Comment		-		
		Total		1.67		



Save & Return

New York State Department of Health Delivery System Reform Incentive Payment (DSRIP) Program

Print

Achievement Value (AV) Scorecard DY4, Q2 July 1, 2018 - September 30, 2018 (Payment Quarter) OneCity Health - Project 2.d.i

Project Snapshot				
Project Domain	Project Domain System Transformation Projects (Domain 2)			
Project ID	Project ID 2.d.i			
	Implementation of Patient Activation Activities to			
Project Title	Engage, Educate and Integrate the uninsured and			
	low/non-utilizing Medicaid populations into			


Payment Snapshot	
DY4, Q2 Payment Earned	\$ 17,117,994
DY4, Q2 Payment Earned	\$ 11,155,226

	2.d.i Scoresheet								
Domain	Component	Review Status	AVs Available	Net AVs Awarded	Percentage AV	Domain Funding % (DY4)	Domain Funding % (DY4, Q2)	Payment Available (\$)	Net Payment Earned (\$)
	Domain 1 Organizational	Complete	5.00	5.00	100%		20% 20%	3,423,599	
Domain 1	Project Implementation Speed	N/A	0.00	0.00	0%	20%			2,852,999
	Patient Engagement Speed	Complete	1.00	0.00	0%				
	Domain 1 Subtotal		6.00	5.00	83%	20%	20%	3,423,599	2,852,999
Domain 2	Domain 2 Pay for Reporting (P4R)	Complete	4.00	4.00	100%	8%	8%	1,369,440	1,369,440
Domain 2	Domain 2 Pay for Performance (P4P)	Complete	4.00	2.25	56%	72%	72%	12,324,956	6,932,788
	Domain 2 Subtotal		8.00	6.25	78%	80%	80%	13,694,395	8,302,227
	Total Complete			11.25	80%	100%	100%	17,117,994	11,155,226

Total Project 2.d.i AVs Awarded: 11.25 out of 14

Hide Reviewer Comments

	Domain 1 Project Milestones - Project 2.d.i									
AV Driving	Project Requirement and Metric/Deliverable		Committed	Milestone	Reviewer Status	AVs				
			Due Date	Status	Neviewei Status	Awarded				
	Module 1 - Major risks to implementation and mitigation strategies	Ongoing	N/A	In Process	Pass & Ongoing	N/A				
	Enter Reviewer Comment									



NEW YORK STATE Of Health Medicaid Redesign Team

> Achievement Value (AV) Scorecard DY4, Q2 July 1, 2018 - September 30, 2018 (Payment Quarter) OneCity Health - Project 2.d.i

Module 2 - Project Implementation Speed N/A Pass & Ongoing 0.00 Ongoing In Process Module 3 - Patient Engagement Speed Ongoing N/A Fail In Process 0 Enter Reviewer Comment Total 0.00

	Domain 1 Project Prescribed N	1ilestones - P	roject 2.d.i					
AV Driving		Required Due Date	Committed Due Date	Milestone Status	Reviewer Status	AVs Awarded		
	 Contract or partner with community-based organizations (CBOs) to engage target populations using PAM[®] and other patient activation techniques. The PPS must provide oversight and ensure that engagement is sufficient and appropriate. 	9/30/2017	9/30/2017	Completed	Pass & Complete	N/A		
	Enter Revie	wer Commer	nt					
	2. Establish a PPS-wide training team, comprised of members with training in PAM [®] and expertise in patient activation and engagement.	3/31/2017	3/31/2017	Completed	Pass & Complete	N/A		
	Enter Reviewer Comment							
	3. Identify UI, NU, and LU "hot spot" areas (e.g., emergency rooms). Contract or partner with CBOs to perform outreach within the identified "hot spot" areas.	3/31/2017	3/31/2017	Completed	Pass & Complete	N/A		
	Enter Reviewer Comment							
	 Survey the targeted population about healthcare needs in the PPS' region. 	3/31/2017	3/31/2017	Completed	Pass & Complete	N/A		
	Enter Reviewer Comment							

Save & Return



1	Save & Return Achievement Value (AV) Scorecard DY4, Q2 July 1, 2018 - September 30, 2018 (Payment Quarter)								
	Print				OneCity Health -	Project 2.d.i			
	5. Train providers located within "hot spots" on patient activation techniques, such as shared decision-making, measurements of health literacy, and cultural competency.	9/30/2017	9/30/2017	Completed	Pass & Complete	N/A			
		wer Commer	nt .						
	6. Obtain list of PCPs assigned to NU and LU enrollees from MCOs. Along with the member's MCO and assigned PCP, reconnect beneficiaries to his/her designated PCP (see outcome measurements in #10).	3/31/2017	3/31/2017	Completed	Pass & Complete	N/A			
	Enter Revie	wer Commer	nt						
•	7. Baseline each beneficiary cohort (per method developed by state) to appropriately identify cohorts using PAM® during the first year of the project and again, at set intervals. Baselines, as well as intervals towards improvement, must be set for each cohort at the beginning of each performance period.	9/30/2017	9/30/2017	Completed	Pass & Complete	N/A			
	Enter Reviewer Comment								
	8. Include beneficiaries in development team to promote preventive care.	3/31/2017	3/31/2017	Completed	Pass & Complete	N/A			
	Enter Reviewer Comment								
	9. Measure PAM [®] components	9/30/2017	9/30/2017	Completed	Pass & Complete	N/A			
	Enter Revie	wer Commer	nt						
	10. Increase the volume of non-emergent (primary, behavioral, dental) care provided to UI, NU, and LU persons.	9/30/2017	9/30/2017	Completed	Pass & Complete	N/A			
	Enter Reviewer Comment								
	11. Contract or partner with CBOs to develop a group of community navigators who are trained in connectivity to healthcare coverage, community healthcare resources (including for primary and preventive services) and patient education.	9/30/2017	9/30/2017	Completed	Pass & Complete	N/A			



Save & Return Print Achievement Value (AV) Scorecard DY4, Q2 July 1, 2018 - September 30, 2018 (Payment Quarter) OneCity Health - Project 2.d.i

Enter Reviewer Comment							
12. Develop a process for Medicaid recipients and project participants to report complaints and receive customer service.	3/31/2017	3/31/2017	Completed	Pass & Complete	N/A		
Enter Revie	wer Commer	t					
13. Train community navigators in patient activation and education, including how to appropriately assist project beneficiaries using the PAM [®] .	3/31/2017	3/31/2017	Completed	Pass & Complete	N/A		
Enter Revie	wer Commer	t					
14. Ensure direct hand-offs to navigators who are prominently placed at "hot spots," partnered CBOs, emergency departments, or community events, so as to facilitate education regarding health insurance coverage, age-appropriate primary and preventive healthcare services and	9/30/2017	9/30/2017	Completed	Pass & Complete	N/A		
Enter Revie	wer Commer	t					
15. Inform and educate navigators about insurance options and healthcare resources available to UI, NU, and LU populations.	9/30/2017	9/30/2017	Completed	Pass & Complete	N/A		
Enter Reviewer Comment							
16. Ensure appropriate and timely access for navigators when attempting to establish primary and preventive services for a community	9/30/2017	9/30/2017	Completed	Pass & Complete	N/A		
Enter Reviewer Comment							
17. Perform population health management by actively using EHRs and other IT platforms, including use of targeted patient registries, to track all patients engaged in the project.	3/31/2017	3/31/2017	Completed	Pass & Complete	N/A		
Enter Revie	wer Commer	t					
Total					0.00		

Domain 2 Pay for Reporting - Project 2.d.i




AV Driving	Measure	Reviewer Status	AVs Awarded
	C&G CAHPS by PPS for uninsured- Getting timely appointments, care, and information	Pass & Ongoing	0.25
	Enter Reviewer Comment		
	C&G CAHPS by PPS for uninsured- Patients' rating of the provider (or doctor)	Pass & Ongoing	0.25
	Enter Reviewer Comment		
	C&G CAHPS by PPS for uninsured- How well providers (or doctors) communicate with patients	Pass & Ongoing	0.25
	Enter Reviewer Comment		
	C&G CAHPS by PPS for uninsured- Helpful, courteous, and respectful office staff	Pass & Ongoing	0.25
	Enter Reviewer Comment		
	ED use by uninsured	Pass & Ongoing	1
	Enter Reviewer Comment		
	PAM Level	Pass & Ongoing	1
	Enter Reviewer Comment		
	Use of primary and preventive care services Percent of attributed Medicaid members with no claims history for primary care and preventive services in measurement year compared to same in baseline year	Pass & Ongoing	1
	Enter Reviewer Comment		
	Total		4.00

Achievement Value (AV) Scorecard DY4, Q2 July 1, 2018 - September 30, 2018 (Payment Quarter) OneCity Health - Project 2.d.i

Domain 2 Pay for Performance - Project 2.d.i

Save & Return



Achievement Value (AV) Scorecard DY4, Q2 July 1, 2018 - September 30, 2018 (Payment Quarter)

OneCity Health - Project 2.d.i

AV Driving	Measure	Reviewer Status	Avs Awardod
	C&G CAHPS by PPS for uninsured- Getting timely appointments, care, and information	Fail	0
	Enter Reviewer Comment		
	C&G CAHPS by PPS for uninsured- Patients' rating of the provider (or doctor)	Fail	0
	Enter Reviewer Comment		
	C&G CAHPS by PPS for uninsured- How well providers (or doctors) communicate with patients	Pass & Ongoing	0.25
	Enter Reviewer Comment		
	C&G CAHPS by PPS for uninsured- Helpful, courteous, and respectful office staff	Fail	0
	Enter Reviewer Comment		
	ED use by uninsured	Pass & Ongoing	1
	Enter Reviewer Comment		
	PAM Level	Pass & Ongoing	1
	Enter Reviewer Comment		
	Use of primary and preventive care services Percent of attributed Medicaid members with no claims history	Fail	0
	Enter Reviewer Comment		
	Total		2.25



Save & Return Print



Save & Return Print Achievement Value (AV) Scorecard DY4, Q2 July 1, 2018 - September 30, 2018 (Payment Quarter) OneCity Health - Project 3.a.i

Project Snapshot							
Project Domain Clinical Improvement Projects (Domain 3)							
Project ID	3.a.i						
Project Title	Integration of primary care and behavioral health services						


Payment Snapshot	
DY4, Q2 Payment Earned	\$ 12,801,041
DY4, Q2 Payment Earned	\$ 8,880,722

	3.a.i Scoresheet																	
Domain	Component	Review Status	AVs Available	Net AVs Awarded	Percentage AV	Domain Funding % (DY4)	Domain Funding % (DY4, Q2)	Payment Available (\$)	Net Payment Earned (\$)									
	Domain 1 Organizational	Complete	5.00	5.00	100%	20%												
Domain 1	Project Implementation Speed	N/A	0.00	0.00	100%		20%	2,560,208	2,560,208									
	Patient Engagement Speed	Complete	1.00	1.00	100%													
	Domain 1 Subtotal		6.00	6.00	100%	20%	20%	2,560,208	2,560,208									
Domain 2	Domain 3 Pay for Reporting (P4R)	Complete	2.00	2.00	100%	10%	10%	1,280,104	1,280,104									
Domain 3	Domain 3 Pay for Performance	Complete	8.00	4.50	56%	70%	70%	8,960,728	5,040,410									
	Domain 3 Subtotal			6.50	65%	80%	80%	10,240,832	6,320,514									
	Total Complete			12.50	78%	100%	100%	12,801,041	8,880,722									

Total Project 3.a.i AVs Awarded: 12.5 out of 16

Hide Reviewer Comments

	Domain 1 Project Milestones - Project 3.a.i								
AV Driving	Project Requirement and Metric/Deliverable		Committed	Milestone	Reviewer Status	AVs			
			Due Date	Status		Awarded			
	Module 1 - Major risks to implementation and mitigation strategies	Ongoing	N/A	In Process	Pass & Ongoing	N/A			
	Enter Reviewer Comment								



1

1

Achievement Value (AV) Scorecard DY4, Q2 July 1, 2018 - September 30, 2018 (Payment Quarter)

OneCity Health - Project 3.a.i Print Module 2 - Project Implementation Speed N/A Pass & Ongoing 0.00 Ongoing In Process Enter Reviewer Comment Pass & Ongoing Module 3 - Patient Engagement Speed Ongoing N/A In Process Enter Reviewer Comment Total

		Domain 1 Project Prescribed Milestones	- Project 3.a	.i Models 1,	2 and 3					
		🗹 3.a.i Model 1 🛛 🗹 3.a.i N	Model 2	3.a.i Model 3						
Model	AV Driving	Project Requirement and Metric/Deliverable Reviewer Stati								
	•	1. Co-locate behavioral health services at primary care practice sites. All participating primary care practices must meet 2014 NCQA level 3 PCMH or Advance Primary Care Model standards by DY 3.	3/31/2018	3/31/2018	Completed	Pass & Complete	N/A			
		Enter Reviewer Comment								
	•	2. Develop collaborative evidence-based standards of care including medication management and care engagement process.	3/31/2017	3/31/2017	Completed	Pass & Complete	N/A			
3.a.i Model 1		Enter Reviewer Comment								
		3. Conduct preventive care screenings, including behavioral health screenings (PHQ-2 or 9 for those screening positive, SBIRT) implemented for all patients to identify unmet needs.	3/31/2019	3/31/2019	In Process	Pass & Ongoing	N/A			
		Ent	er Reviewer	Comment						
		4. Use EHRs or other technical platforms to track all patients engaged in this project.	3/31/2017	3/31/2017	Completed	Pass & Complete	N/A			

Save & Return

NEW YORK STATE Medicaid Redesign Team Department of Health



Save & Return

Print

New York State Department of Health Delivery System Reform Incentive Payment (DSRIP) Program

Enter Reviewer Comment 5. Co-locate primary care services at behavioral health sites. 3/31/2019 3/31/2019 In Process Pass & Ongoing N/A Enter Reviewer Comment 6. Develop collaborative evidence-based standards of care Pass & Complete including medication management and care engagement Completed 3/31/2017 3/31/2017 N/A process. Enter Reviewer Comment 3.a.i Model 2 7. Conduct preventive care screenings, including behavioral health screenings (PHQ-2 or 9 for those screening positive, 3/31/2019 3/31/2019 In Process Pass & Ongoing N/A SBIRT) implemented for all patients to identify unmet needs. Enter Reviewer Comment 8. Use EHRs or other technical platforms to track all patients 3/31/2017 Pass & Complete 3/31/2017 Completed N/A engaged in this project. Enter Reviewer Comment 9. Implement IMPACT Model at Primary Care Sites. 3/31/2019 3/31/2019 In Process Pass & Ongoing N/A Enter Reviewer Comment 10. Utilize IMPACT Model collaborative care standards, including developing coordinated evidence-based care Pass & Complete 3/31/2017 3/31/2017 Completed N/A standards and policies and procedures for care engagement. Enter Reviewer Comment 11. Employ a trained Depression Care Manager meeting 3/31/2017 3/31/2017 Completed Pass & Complete N/A requirements of the IMPACT model.

Achievement Value (AV) Scorecard DY4, Q2 July 1, 2018 - September 30, 2018 (Payment Quarter) OneCity Health - Project 3.a.i



Save & Return

Print

New York State Department of Health Delivery System Reform Incentive Payment (DSRIP) Program

Enter Reviewer Comment 12. Designate a Psychiatrist meeting requirements of the 3.a.i Model 3 Completed Pass & Complete 3/31/2017 3/31/2017 N/A IMPACT Model. Enter Reviewer Comment 13. Measure outcomes as required in the IMPACT Model. 3/31/2019 3/31/2019 In Process Pass & Ongoing N/A Enter Reviewer Comment 14. Provide "stepped care" as required by the IMPACT Model. 3/31/2019 3/31/2019 In Process Pass & Ongoing N/A Enter Reviewer Comment 15. Use EHRs or other technical platforms to track all patients 3/31/2017 Pass & Complete 3/31/2017 Completed N/A engaged in this project. Enter Reviewer Comment Total 0.00

	Domain 3 Pay for Reporting							
AV Driving	Measure	Reviewer Status	AVs Awarded					
	Follow-up care for Children Prescribed ADHD Medications - Continuation Phase	Pass & Ongoing	0.5					
	P4R Measure DY3Q4							
	Follow-up care for Children Prescribed ADHD Medications - Initiation Phase	Pass & Ongoing	0.5					
	P4R Measure DY3Q4							
	Screening for Clinical Depression and follow-up	Pass & Ongoing	1					

Achievement Value (AV) Scorecard DY4, Q2 July 1, 2018 - September 30, 2018 (Payment Quarter) OneCity Health - Project 3.a.i



1	Save & Return	Achievement Value (AV) Scorecard DY4, Q2 July 1, 2018 - September 30, 2018 (Payme	-
Contractor State	Print	OneCity Health -	Project 3.a.i
		P4R Measure DY3Q4	
		Total	2.00

	Domain 3 Pay for Performance		
AV Driving	Measure	Reviewer Status	Avs
	Adherence to Antipsychotic Medications for People with Schizophrenia	Pass & Ongoing	1
	P4P Measure DY3Q4	·	
	Antidepressant Medication Management - Effective Acute Phase Treatment	Fail	0
	P4P Measure DY3Q4		
	Antidepressant Medication Management - Effective Continuation Phase Treatment	Pass & Ongoing	0.5
	P4P Measure DY3Q4		
	Cardiovascular Monitoring for People with Cardiovascular Disease and Schizophrenia	Fail	0
	P4P Measure DY3Q4		
	Diabetes Monitoring for People with Diabetes and Schizophrenia	Pass & Ongoing	1
	P4P Measure DY3Q4		
	Diabetes Screening for People with Schizophrenia or Bipolar Disease who are Using Antipsychotic Medication	Fail	0
	P4P Measure DY3Q4		
	Follow-up after hospitalization for Mental Illness - within 30 days	Pass & Ongoing	0.5
	P4P Measure DY3Q4		
	Follow-up after hospitalization for Mental Illness - within 7 days	Pass & Ongoing	0.5
	P4P Measure DY3Q4		
	Engagement of Alcohol and Other Drug Dependence Treatment (initiation and 2 visits within 44 days)	Pass & Ongoing	0.5
	P4P Measure DY3Q4		
	Initiation of Alcohol and Other Drug Dependence Treatment (1 visit within 14 days)	Pass & Ongoing	0.5
	P4P Measure DY3Q4		
	Potentially Preventable Emergency Department Visits (for persons with BH diagnosis) \pm	Please Select	0
	P4P Measure DY3Q4		
	Total		4.50



Save & Return Print Achievement Value (AV) Scorecard DY4, Q2 July 1, 2018 - September 30, 2018 (Payment Quarter) OneCity Health - Project 3.b.i

	Project Snapshot	Payment Snapsh	ot	
Project Domain	Clinical Improvement Projects (Domain 3)	DY4, Q2 Payment Earned	\$	2,919,102
Project ID	3.b.i	DY4, Q2 Payment Earned	\$	2,919,102
Project Title	Evidence-based strategies for disease management in high risk/affected populations. (adult only)			

			3.b.i Scores	heet								
Domain	Component	Review Status	AVs Available	Net AVs Awarded	Percentage AV	Domain Funding % (DY4)	Domain Funding % (DY4, Q2)	Payment Available (\$)	Net Payment Earned (\$)			
	Domain 1 Organizational	Complete	5.00	5.00	100%							
Domain 1	Project Implementation Speed	N/A	0.00	0.00	0%	20%	67%	1,946,068	1,946,068			
	Patient Engagement Speed	Complete	1.00	1.00	100%							
	Domain 1 Subtotal		6.00	6.00	100%	20%	67%	1,946,068	1,946,068			
Demain 2	Domain 3 Pay for Reporting (P4R)	Comulato	8.00	8.00	100%	10%	33%	973,034	973,034			
Domain 3	Domain 3 Pay for Performance (P4P)	Complete	0.00	0.00	N/A	70%	0%	-	-			
Domain 2 Subtotal			8.00	8.00	100%	80%	33%	973,034	973,034			
Total Complete		14.00	14.00	100%	100%	100%	2,919,102	2,919,102				

Total Project 3.b.i AVs Awarded: 14 out of 14

Hide Reviewer Comments

	Domain 1 Project Milestones - Project 3.b.i							
AV Driving	Project Requirement and Metric/Deliverable		Committed	Milestone	Reviewer Status	AVs		
			Due Date	Status		Awarded		
	Module 1 - Major risks to implementation and mitigation strategies	Ongoing	N/A	In Process	Pass & Ongoing	N/A		
	Enter Reviewer Comment							

0.00

1

1.00

Achievement Value (AV) Scorecard DY4, Q2 July 1, 2018 - September 30, 2018 (Payment Quarter) OneCity Health - Project 3.b.i

	Module 2 - Project Implementation Speed	Ongoing	N/A	In Process	Pass & Ongoing	
	Enter Reviewer Comment					
	Module 3 - Patient Engagement Speed	Ongoing	N/A	In Process	Pass & Ongoing	
	Enter Reviewer Comment					
	Total					

	Domain 1 Project Prescribed N	1ilestones - P	roject 3.b.i				
AV Driving	Project Requirement and Metric/Deliverable	Required Due Date	Committed Due Date	Milestone Status	Reviewer Status	AVs Awarded	
	1. Implement program to improve management of cardiovascular disease using evidence-based strategies in the ambulatory and community care setting.	3/31/2018	3/31/2018	Completed	Pass & Complete	N/A	
	Enter Revie	wer Commer	nt				
	2. Ensure that all PPS safety net providers are actively connected to EHR systems with local health information exchange/RHIO/SHIN-NY and share health information among clinical partners, including direct exchange (secure messaging), alerts and patient record look up, by the end of DY 3.	3/31/2018	3/31/2018	Completed	Pass & Complete	N/A	
	Enter Reviewer Comment						
	3. Ensure that EHR systems used by participating safety net providers meet Meaningful Use and PCMH Level 3 standards and/or APCM by the end of Demonstration Year 3.	3/31/2018	3/31/2018	Completed	Pass & Complete	N/A	
	Enter Reviewer Comment						
	4. Use EHRs or other technical platforms to track all patients engaged in this project.	3/31/2017	3/31/2017	Completed	Pass & Complete	N/A	
	Enter Revie	wer Commer	nt				



Save & Return



	Save & Return Achievement Value (A	AV) Scorecard	d DY4, Q2 July	y 1, 2018 - Se	ptember 30, 2018 (Payme			
i i	Print				OneCity Health -	Project 3.b.		
	5. Use the EHR to prompt providers to complete the 5 A's of tobacco control (Ask, Assess, Advise, Assist, and Arrange).	3/31/2018	3/31/2018	Completed	Pass & Complete	N/A		
	Enter Revie	wer Commen	t					
	6. Adopt and follow standardized treatment protocols for hypertension and elevated cholesterol.	3/31/2017	3/31/2017	Completed	Pass & Complete	N/A		
	Enter Revie	wer Commen	t					
	7. Develop care coordination teams including use of nursing staff, pharmacists, dieticians and community health workers to address lifestyle changes, medication adherence, health literacy issues, and patient self- efficacy and confidence in self-management.	3/31/2017	3/31/2017	Completed	Pass & Complete	N/A		
	Enter Reviewer Comment							
	8. Provide opportunities for follow-up blood pressure checks without a copayment or advanced appointment.	3/31/2018	3/31/2018	Completed	Pass & Complete	N/A		
	Enter Reviewer Comment							
	9. Ensure that all staff involved in measuring and recording blood pressure are using correct measurement techniques and equipment.	3/31/2017	3/31/2017	Completed	Pass & Complete	N/A		
	Enter Reviewer Comment							
	10. Identify patients who have repeated elevated blood pressure readings in the medical record but do not have a diagnosis of hypertension and schedule them for a hypertension visit.	3/31/2018	3/31/2018	Completed	Pass & Complete	N/A		
	Enter Reviewer Comment							
	11. 'Prescribe once-daily regimens or fixed-dose combination pills when appropriate.	3/31/2017	3/31/2017	Completed	Pass & Complete	N/A		
	Enter Revie	Enter Reviewer Comment						
	12. Document patient driven self-management goals in the medical record and review with patients at each visit.	3/31/2018	3/31/2018	Completed	Pass & Complete	N/A		

Achievement Value (AV) Scorecard DY4, Q2 July 1, 2018 - September 30, 2018 (Payment Quarter)

OneCity Health - Project 3.b.i

New York State Department of Health

Delivery System Reform Incentive Payment (DSRIP) Program

Enter Reviewer Comment							
13. Follow up with referrals to community based programs to document participation and behavioral and health status changes.	3/31/2018	3/31/2018	Completed	Pass & Complete	N/A		
Enter Revie	wer Commer	t					
14. Develop and implement protocols for home blood pressure monitoring with follow up support.	3/31/2017	3/31/2017	Completed	Pass & Complete	N/A		
Enter Revie	wer Commer	t					
15. Generate lists of patients with hypertension who have not had a recent visit and schedule a follow up visit.	3/31/2017	3/31/2017	Completed	Pass & Complete	N/A		
Enter Reviewer Comment							
16. Facilitate referrals to NYS Smoker's Quitline.	3/31/2017	3/31/2017	Completed	Pass & Complete	N/A		
Enter Reviewer Comment							
17. Perform additional actions including "hot spotting" strategies in high risk neighborhoods, linkages to Health Homes for the highest risk	3/31/2018	3/31/2018	Completed	Fail	N/A		
Enter Reviewer Comment							
18. Adopt strategies from the Million Hearts Campaign.	3/31/2017	3/31/2017	Completed	Pass & Ongoing	N/A		
Enter Reviewer Comment							
19. Form agreements with the Medicaid Managed Care organizations serving the affected population to coordinate services under this project.	3/31/2018	3/31/2018	Completed	Pass & Complete	N/A		
Enter Reviewer Comment							
20. Engage a majority (at least 80%) of primary care providers in this project.	3/31/2017	3/31/2017	Completed	Pass & Ongoing	N/A		

NEW YORK STATE of Health Medicaid Redesign Team

Save & Return

Print

Achievement Value (AV) Scorecard DY4, Q2 July 1, 2018 - September 30, 2018 (Payment Quarter) OneCity Health - Project 3.b.i

Enter Reviewer Comment	
Total	0.00

	Domain 3 Pay for Performance and Pay for Reporting		
AV Driving	Measure	Reviewer Status	AVs Awarded
	Aspirin Use	Pass & Ongoing	0.5
	P4R Measure DY3Q4		
	Discussion of Risks and Benefits of Aspirin Use	Pass & Ongoing	0.5
	P4R Measure DY3Q4		
	Controlling High Blood Pressure	Pass & Ongoing	1
	P4R Measure DY3Q4		
	Flu Shots for Adults Ages 18 – 64	Pass & Ongoing	1
	P4R Measure DY3Q4		
	Health Literacy (QHL13, 14, and 16)	Pass & Ongoing	1
	P4R Measure DY3Q4		
	Medical Assistance with Smoking and Tobacco Use Cessation - Advised to Quit	Pass & Ongoing	0.3333333
	P4R Measure DY3Q4		
	Medical Assistance with Smoking and Tobacco Use Cessation - Discussed Cessation Medication	Pass & Ongoing	0.3333333



Save & Return

Achievement Value (AV) Scorecard DY4, Q2 July 1, 2018 - September 30, 2018 (Payment Quarter)

Print	OneCity Health -	Project 3.b.i
P4R Measure DY3Q4		
Medical Assistance with Smoking and Tobacco Use Cessation - Discussed Cessation Strategies	Pass & Ongoing	0.3333333
P4R Measure DY3Q4		
Statin Therapy for Patients with Cardiovascular Disease - Received Statin Therapy	Pass & Ongoing	0.5
P4R Measure DY3Q4		
Statin Therapy for Patients with Cardiovascular Disease - Statin Adherence 80%	Pass & Ongoing	0.5
P4R Measure DY3Q4		
Prevention Quality Indicator # 8 (Heart Failure) ±	Pass & Ongoing	1
P4R Measure in DY3Q4		
Prevention Quality Indicator # 7 (HTN) ±	Pass & Ongoing	1
P4R Measure DY3Q4		
Total		8.00

NEW YORK STATE Department Medicaid of Health Redesign Team



Save & Return Print Achievement Value (AV) Scorecard DY4, Q2 July 1, 2018 - September 30, 2018 (Payment Quarter) OneCity Health - Project 3.d.ii

	Project Snapshot	Payment Snaps	hot	
Project Domain	Clinical Improvement Projects (Domain 3)	DY4, Q2 Payment Earned	\$	10,026,983
Project ID	3.d.ii	DY4, Q2 Payment Earned	\$	6,183,306
Project Title	Expansion of asthma home-based self- management program			

3.d.ii Scoresheet									
Domain	Component	Review Status	AVs Available	Net AVs Awarded	Percentage AV	Domain Funding % (DY4)	Domain Funding % (DY4, Q2)	Payment Available (\$)	Net Payment Earned (\$)
	Domain 1 Organizational	Complete	5.00	5.00	100%	20%	20%	2,005,397	1,671,164
Domain 1	Project Implementation Speed	N/A	0.00	0.00	0%				
	Patient Engagement Speed	Complete	1.00	0.00	0%				
Domain 1 Subtotal		6.00	5.00	83%	20%	20%	2,005,397	1,671,164	
Demein 2	Domain 3 Pay for Reporting (P4R)	Complete	4.00	4.00	100%	10%	10%	1,002,698	1,002,698
Domain 3	Domain 3 Pay for Performance (P4P)		2.00	1.00	50%	70%	70%	7,018,888	3,509,444
Domain 3 Subtotal		6.00	5.00	83%	80%	80%	8,021,586	4,512,142	
Total Complete		12.00	10.00	83%	100%	100%	10,026,983	6,183,306	

Total Project 3.d.ii AVs Awarded: 10 out of 12

Hide Reviewer Comments

Domain 1 Project Milestones - Project 3.d.ii								
AV Driving Project Requirement and Metric/Deliverable		Required Due Date	Committed	Milestone	Reviewer Status	AVs Avvaridad		
			Due Date	Status		Awarded		
	Module 1 - Major risks to implementation and mitigation strategies	Ongoing	N/A	In Process	Pass & Ongoing	N/A		
	Enter Reviewer Comment							

Achievement Value (AV) Scorecard DY4, Q2 July 1, 2018 - September 30, 2018 (Payment Quarter) OneCity Health - Project 3.d.ii

 Module 2 - Project Implementation Speed
 3/31/2017
 3/31/2017
 Completed
 Pass & Ongoing
 0.00

 Module 3 - Patient Engagement Speed
 Ongoing
 N/A
 In Process
 Fail
 0

 Total
 0.00

	Domain 1 Project Prescribed M	lilestones - P	roject 3.d.ii					
AV Driving	Project Requirement and Metric/Deliverable	Required Due Date	Committed Due Date	Milestone Status	Reviewer Status	AVs Awarded		
	1. Expand asthma home-based self-management program to include							
	home environmental trigger reduction, self-monitoring, medication use,	3/31/2018	3/31/2018	Completed	Pass & Complete	N/A		
	and medical follow-up.							
	Enter Reviewer Comment							
	2. Establish procedures to provide, coordinate, or link the client to							
	resources for evidence-based trigger reduction interventions. Specifically,	3/31/2017	3/31/2017	Completed	Pass & Complete	N/A		
	change the patient's indoor environment to reduce exposure to asthma							
	Enter Reviewer Comment							
	3. Develop and implement evidence-based asthma management	3/31/2017	3/31/2017	Completed	Pass & Complete	N/A		
	guidelines.							
Ŭ	Enter Reviewer Comment							
	4. Implement training and asthma self-management education services,							
	including basic facts about asthma, proper medication use, identification							
	and avoidance of environmental exposures that worsen asthma, self-	3/31/2017	3/31/2017	Completed	Pass & Complete	N/A		
	monitoring of asthma symptoms and asthma control, and using written							
	asthma action plans.							

NEW YORK STATE Of Health Medicaid Redesign Team

> Save & Return Print



Save & Return Print Achievement Value (AV) Scorecard DY4, Q2 July 1, 2018 - September 30, 2018 (Payment Quarter) OneCity Health - Project 3.d.ii

Enter Reviewer Comment							
Ensure coordinated care for asthma patients includes social services and support.	3/31/2018	3/31/2018	Completed	Pass & Complete	N/A		
	wer Commen	t					
6. Implement periodic follow-up services, particularly after ED or hospital visit occurs, to provide patients with root cause analysis of what happened and how to avoid future events.	3/31/2017	3/31/2017	Completed	Fail	N/A		
Enter Reviewer Comment							
7. Ensure communication, coordination, and continuity of care with Medicaid Managed Care plans, Health Home care managers, primary care providers, and specialty providers.	3/31/2018	3/31/2018	Completed	Pass & Complete	N/A		
Enter Reviewer Comment							
8. Use EHRs or other technical platforms to track all patients engaged in this project.	3/31/2017	3/31/2017	Completed	Pass & Complete	N/A		
Enter Reviewer Comment							
Total 0.00							

	Domain 3 Pay for Reporting					
AV Driving	Measure	Reviewer Status	AVs Awarded			
	Asthma Medication Ratio (5 – 64 Years)	Pass & Ongoing	1			
	P4R Measure DY3Q4					
	Medication Management for People with Asthma (5 - 64 years) - 50% of Treatment days covered	Pass & Ongoing	0.5			
	P4R Measure DY3Q4					
	Medication Management for People with Asthma (5 - 64 years) - 75% of Treatment days covered	Pass & Ongoing	0.5			

1

1

4.00

Achievement Value (AV) Scorecard DY4, Q2 July 1, 2018 - September 30, 2018 (Payment Quarter) OneCity Health - Project 3.d.ii

	Print	Onecity Health - Pro
Print Pediatric Quality Indicator # 14 Pediatric Asthma ± Pediatric Quality Indicator # 14 Pediatric Asthma ± Pervention Quality Indicator # 15 Younger Adult Asthma ± Pervention Quality Indicator # 15 Younger Adult Asthma ± Pervention Quality Indicator # 15 Younger Adult Asthma ± Pervention Quality Indicator # 15 Younger Adult Asthma ± Pass 8		
	Pediatric Quality Indicator #14 Pediatric Asthma ±	Pass & Ongoing
	P4R Measure DY3Q4	
	Prevention Quality Indicator # 15 Younger Adult Asthma ±	Pass & Ongoing
	P4R Measure DY3Q4	
	Total	

	Domain 3 Pay for Performance						
AV Driving	Measure	Reviewer Status	Avs				
	Asthma Medication Ratio (5 – 64 Years)	Fail	0				
	P4P Measure DY3Q4						
	Medication Management for People with Asthma (5 - 64 years) - 50% of Treatment days covered	Pass & Ongoing	0.5				
	P4P Measure DY3Q4						
	Medication Management for People with Asthma (5 - 64 years) - 75% of Treatment days covered	Pass & Ongoing	0.5				
	P4P Measure DY3Q4						
	Total						

NEW YORK STATE Department Medicaid of Health Redesign Team

Save & Return



Save & Return Print Achievement Value (AV) Scorecard DY4, Q2 July 1, 2018 - September 30, 2018 (Payment Quarter) OneCity Health - Project 3.g.i

Project Snapshot					
Project Domain	Clinical Improvement Projects (Domain 3)				
Project ID	3.g.i				
Project Title	Integration of palliative care into the PCMH model				

Payment Snapshot	
DY4, Q2 Payment Earned	\$ 2,204,510
DY4, Q2 Payment Earned	\$ 2,204,510

	3.g.i Scoresheet									
Domain Component		Review Status	AVs Available	Net AVs Awarded	Percentage AV	Domain Funding % (DY4)	Domain Funding % (DY4, Q2)	Payment Available (\$)	Net Payment Earned (\$)	
	Domain 1 Organizational	Complete	5.00	5.00	100%	20%				
Domain 1	Project Implementation Speed	N/A	0.00	0.00	0%		67%	1,469,673	1,469,673	
	Patient Engagement Speed	Complete	1.00	1.00	100%					
	Domain 1 Subtotal		6.00	6.00	100%	20%	67%	1,469,673	1,469,673	
Demeire 2	Domain 3 Pay for Reporting (P4R)	Complete	5.00	5.00	1000/	10%	33%	734,837	734,837	
Domain 3	Domain 3 Pay for Performance (P4P N/A		N	/A	100%	70%	0%	-	-	
	Domain 3 Subtotal		5.00	5.00	100%	80%	33%	734,837	734,837	
	Total Complete		11.00	11.00	100%	100%	100%	2,204,510	2,204,510	

Total Project 3.g.i AVs Awarded: 11 out of 11

Hide Reviewer Comments

	Domain 1 Project Milestones - Project 3.g.i							
AV Driving	Project Requirement and Metric/Deliverable		Committed	Milestone	Reviewer Status	AVs		
AV DIIVIIIg			Due Date	Status	Neviewei Status	Awarded		
	Module 1 - Major risks to implementation and mitigation strategies	Ongoing	N/A	In Process	Pass & Ongoing	N/A		
Enter Reviewer Comment								



Save & Return Print Achievement Value (AV) Scorecard DY4, Q2 July 1, 2018 - September 30, 2018 (Payment Quarter) OneCity Health - Project 3.g.i

Module 2 - Project Implementation Speed	3/17/2017	N/A	Completed	Pass & Ongoing	0.00	
Enter Reviewer Comment						
Module 3 - Patient Engagement Speed	Ongoing	N/A	In Process	Pass & Ongoing	1	
Enter Reviewer Comment						
Total						

	Domain 1 Project Prescribed N	lilestones - P	roject 3.g.i			
AV Driving	Project Requirement and Metric/Deliverable	Required Due Date	Committed Due Date	Milestone Status	Reviewer Status	AVs Awarded
	1. Integrate Palliative Care into appropriate participating PCPs that have, or will have, achieved NCQA PCMH and/or APCM certification.	3/31/2018	3/31/2018	Completed	Pass & Complete	N/A
	Develop partnerships with community and provider resources including Hospice to bring the palliative care supports and services into	3/31/2017	3/31/2017	Completed	Pass & Complete	N/A
	Develop and adopt clinical guidelines agreed to by all partners including services and eligibility.	3/31/2017	3/31/2017	Completed	Pass & Complete	N/A
	Engage staff in trainings to increase role-appropriate competence in palliative care skills and protocols developed by the PPS.	3/31/2017	3/31/2017	Completed	Pass & Complete	N/A
	5. Engage with Medicaid Managed Care to address coverage of services.	3/31/2018	3/31/2018	Completed	Pass & Complete	N/A



0.00

Save & Return	Achievement Value (A	V) Scorecard	DY4, Q2 July	1, 2018 - Sep	otember 30, 2018 (Payme	
Print					OneCity Health -	Project 3.g.i
6. Use EHRs or other IT plat project.	forms to track all patients engaged in this	3/31/2017	3/31/2017	Completed	Pass & Complete	N/A

Total

	Domain 3 Pay for Performance and Pay for Reporting - Project 3.g.i		
AV Driving	Measure	Reviewer Status	AVs Awarded
	Percentage of members who remained stable or demonstrated improvement in pain	Pass & Ongoing	1
	Advanced Directives – Talked about Appointing for Health Decisions	Pass & Ongoing	1
	Percentage of members whose pain was not controlled ±	Pass & Ongoing	1
	Depressive feelings - percentage of members who experienced some depression feeling \pm	Pass & Ongoing	1
	Percentage of members who had severe or more intense daily pain ±	Pass & Ongoing	1
			1
	Total		5.00



Save & Return

Print

New York State Department of Health Delivery System Reform Incentive Payment (DSRIP) Program

OneCity Health - Project 4.a.iii

\$

\$

6,821,071

6,821,071

 Project Snapshot

 Project Domain
 Domain 4: Population-wide Projects: New York's

 Project ID
 4.a.iii

 Project Title
 Strengthen Mental Health and Substance Abuse Infrastructure Across Systems

Payment Snapshot

Achievement Value (AV) Scorecard DY4, Q2 July 1, 2018 - September 30, 2018 (Payment Quarter)

	4.a.iii Scoresheet								
Domain	Component	Review Status	AVs Available	Net AVs Awarded	Percentage AV	Domain Funding % (DY4)	Domain Funding % (DY4, Q2)	Payment Available (\$)	Net Payment Earned (\$)
	Domain 1 Organizational	Complete	5.00	5.00	100%	20%	20%	1,364,214	
Domain 1	Project Implementation Speed	N/A	0.00	0.00	0%				1,364,214
	Patient Engagement Speed	N/A	0.00	0.00	0%				
	Domain 1 Subtotal		5.00	5.00	100%	20%	20%	1,364,214	1,364,214
Domain 4	Domain 4 Pay for Reporting (P4R)	Complete	11.00	11.00	100%	80%	80%	5,456,857	5,456,857
Domain 4	Domain 4 Pay for Performance (P4P)	N/A	N/A	N/A	N/A	0%	0%	-	-
	Domain 4 Subtotal			11.00	100%	80%	80%	5,456,857	5,456,857
	Total	Complete	16.00	16.00	100%	100%	100%	6,821,071	6,821,071

DY4, Q2 Payment Earned

DY4, Q2 Payment Earned

Total Project 4.a.iii AVs Awarded: 16 out of 16

Hide Reviewer Comments

	Domain 4 Pay for Performance and Pay for Reporting - Project 4.a.iii (all Milestones are P4R in DY2)						
AV Driving	Measure	Reviewer Status	AVs Awarded				
	Age-adjusted preventable hospitalizations rate per 10,000 - Aged 18+ years – Ratio of Hispanics to White non- Hispanics	Pass & Ongoing	1				
	Enter Reviewer Comment						



Save & Return Print Achievement Value (AV) Scorecard DY4, Q2 July 1, 2018 - September 30, 2018 (Payment Quarter) OneCity Health - Project 4.a.iii

	Age-adjusted suicide death rate per 100,000	Pass & Ongoing	1
	Enter Reviewer Comment		
	Percentage of adults with health insurance - Aged 18- 64 years	Pass & Ongoing	1
	Enter Reviewer Comment		
	Percentage of premature death (before age 65 years)	Pass & Ongoing	1
	Enter Reviewer Comment		
	Percentage of premature death (before age 65 years) – Ratio of Black non-Hispanics to White non-Hispanics	Pass & Ongoing	1
	Enter Reviewer Comment		
	Percentage of premature death (before age 65 years) – Ratio of Hispanics to White non-Hispanics	Pass & Ongoing	1
	Enter Reviewer Comment		
	Age-adjusted percentage of adult binge drinking during the past month	Pass & Ongoing	1
	Enter Reviewer Comment		
	Age-adjusted percentage of adults who have a regular health care provider - Aged 18+ years	Pass & Ongoing	1
	Enter Reviewer Comment		
	Age-adjusted percentage of adults with poor mental health for 14 or more days in the last month	Pass & Ongoing	1
	Enter Reviewer Comment		
	Age-adjusted preventable hospitalizations rate per 10,000 - Aged 18+ years	Pass & Ongoing	1

NYS-			New York State Departme n Incentive Payment (DSR	
	Save & Return Print	Achievement Value (AV) Scorecard DY4, Q2 July 1, 2018 - Se	ptember 30, 2018 (Payme OneCity Health - P	-
		Enter Reviewer Comment		
	Age-adjusted preventab White non-Hispanics	ole hospitalizations rate per 10,000 - Aged 18+ years – Ratio of Black non-Hispanics to	Pass & Ongoing	1
		Enter Reviewer Comment		
		Total		11.00



Save & Return Print Achievement Value (AV) Scorecard DY4, Q2 July 1, 2018 - September 30, 2018 (Payment Quarter) OneCity Health - Project 4.c.ii

	Project Snapshot		Payment Snapshot	
Project Domain	Domain 4: Population-wide Projects: New York's]	DY4, Q2 Payment Earned	\$ 6,480,018
Project ID	4.c.ii		DY4, Q2 Payment Earned	\$ 6,480,018
Project Title	Increase early access to, and retention in, HIV care			

	4.c.ii Scoresheet								
Domain	Component	Review Status	AVs Available	Net AVs Awarded	Percentage AV	Domain Funding % (DY4)	Domain Funding % (DY4, Q2)	Payment Available (\$)	Net Payment Earned (\$)
	Domain 1 Organizational	Complete	5.00	5.00	100%	20%		1,296,004	
Domain 1	Project Implementation Speed	N/A	0.00	0.00	0%		20%		1,296,004
	Patient Engagement Speed	N/A	0.00	0.00	0%				
	Domain 1 Subtotal		5.00	5.00	100%	20%	20%	1,296,004	1,296,004
Demain 4	Domain 4 Pay for Reporting (P4R)	Complete	11.00	11.00	100%	80%	80%	5,184,014	5,184,014
Domain 4	Domain 4 Pay for Performance (P4P) N/A		N/A	N/A	N/A	0%	0%	-	-
	Domain 4 Subtotal			11.00	100%	80%	80%	5,184,014	5,184,014
	Total	Complete	16.00	16.00	100%	100%	100%	6,480,018	6,480,018

Total Project 4.c.ii AVs Awarded: 16 out of 16

Hide Reviewer Comments

	Domain 4 Pay for Performance and Pay for Reporting - Project 4.c.ii (all Milestones are P4R in DY2)						
AV Driving	Measure	Reviewer Status	AVs Awarded				
	Age-adjusted preventable hospitalizations rate per 10,000 - Aged 18+ years – Ratio of Hispanics to White non- Hispanics	Pass & Ongoing	1				
	Enter Reviewer Comment						

New York State Department of Health

Pass & Ongoing

Pass & Ongoing

1

1

1

1

1

1

1

1

Delivery System Reform Incentive Payment (DSRIP)	Program
Achievement Value (AV) Scorecard DY4, Q2 July 1, 2018 - September 30, 2018 (Payment	Quarter)
OneCity Health - Pro	ject 4.c.ii

	Enter Reviewer Comment	
	Newly diagnosed HIV case rate per 100,000—Difference in rates (Hispanic and White) of new HIV diagnoses	Pass & Ongoing
	Enter Reviewer Comment	
	Percentage of adults with health insurance - Aged 18- 64 years	Pass & Ongoing
	Enter Reviewer Comment	
	Percentage of premature death (before age 65 years)	Pass & Ongoing
	Enter Reviewer Comment	
	Percentage of premature death (before age 65 years) – Ratio of Black non-Hispanics to White non-Hispanics	Pass & Ongoing
	Enter Reviewer Comment	
	Percentage of premature death (before age 65 years) – Ratio of Hispanics to White non-Hispanics	Pass & Ongoing
	Enter Reviewer Comment	
	Age-adjusted percentage of adults who have a regular health care provider - Aged 18+ years	Pass & Ongoing
	Enter Reviewer Comment	
	Page 86	

Newly diagnosed HIV case rate per 100,000—Difference in rates (Black and White) of new HIV diagnoses

Enter Reviewer Comment



Newly diagnosed HIV case rate per 100,000

Save & Return

Print

