

> Achievement Value (AV) Scorecard NYU Langone Brooklyn PPS

	General Instructions	
Step	Description/Link	Image
1. Enable Content	Click "Enable Content" at the top of the screen to enable macros.	SECURITY WARNING Macros have been disabled. Enable Content
2. Review AV Scorecard Overview	The AV scorecard Overview is a summary of the report	Click to Access AV Scorecard Overview

	Functionality	
Step	Description/Link	Image
1. Print	All tabs include a print button in the upper left hand corner. The AV Scorecard Overview tab also includes a "Print All" button which will print all relevany reports.	Print All
2. Access Detailed Project Reports and return to AV Scorecard Overview	The AV Scorecard Overview tab is the landing page from which detailed project reports can be viewed. From the AV Scorecard Overview" click the relevant project button to access the project tab. From the project tab click "Save and Return" to access the AV Scorecard Overview	Project tilk (rick on the purple fink below to access each inkinklag project report) Domain (- Organizational (All Projects) All Adjustments (Column) 2.8.5 2.8.5 2.8.5 2.8.5 2.8.5 2.8.5
3. Show or Hide reviewer comments	Each project tab includes a Show/Hide Reviewer Comments button on the left hand side of the screen. Click "Show Reviewer Comments" to show comments and "Hide Reviewer Comments" to hide comments.	Hide Reviewer Comments



Print Summary Print All Achievement Value (AV) Scorecard NYU Langone Brooklyn PPS

	PPS Information
Quarter	DY4, Q4 January 1, 2019 - March 31, 2019 (Payment Quarter)
PPS	NYU Langone Brooklyn PPS
PPS Number	32

٩	Achievement V	/alue (AV) Sco	recard Summa	ary		
Project Link (click on the purple link below to access		AV [Data		Payme	ent Data
each individual project report)	AVs Available	AVs Awarded	AV Adjustment	Net AVs Awarded	DY4, Q4 Payment Available	DY4, Q4 Payment Earned
Domain I Organizational (All Projects)	5.00	5.00	0.00	5.00		nds are embedded oject's payment
2.a.i	20.00	17.00	0.00	17.00	\$ 1,433,043	\$ 1,123,506
2.b.iii	21.00	18.00	0.00	18.00	\$ 1,022,658	\$ 801,764
2.b.ix	21.00	18.00	0.00	18.00	\$ 919,078	\$ 720,557
2.c.i	21.00	18.00	0.00	18.00	\$ 962,808	\$ 754,842
3.a.i	24.50	19.50	0.00	19.50	\$ 945,344	\$ 556,085
3.c.i	18.00	16.00	0.00	16.00	\$ 1,207,696	\$ 876,172
3.d.ii	14.00	12.00	0.00	12.00	\$ 735,480	\$ 582,255
4.b.i	22.00	22.00	0.00	22.00	\$ 633,411	\$ 633,411
4.c.ii	16.00	16.00	0.00	16.00	\$ 523,402	\$ 523,402

NEW YORK STATE Of Health Medicaid Redesign Team			Delivery	ا System Reforr			-	ent of Health RIP) Program
Print Summary					Achie		•	V) Scorecard
Print All						NYU Lan	gone	Brooklyn PPS
AV Adjustments (Column F)								
Total	177.50	156.50	0.00	156.50	\$ 8	8,382,919	\$	6,571,992



Print

New York State Department of Health Delivery System Reform Incentive Payment (DSRIP) Program

Achievement Value (AV) Scorecard DY4, Q4 January 1, 2019 - March 31, 2019 (Payment NYU Langone Brooklyn PPS - Domain 1 Organizational AVs

Do	main I Organizati	onal Scoresheet	;			
Domain I Organizational	Review Status	AVs Available	AVs Awarded	Adjustments	Net AVs	AV
Workforce Strategy	Complete	1.00	1.00	0.00	1.00	100%
Section 01 - Budget	Complete	1.00	1.00	0.00	1.00	100%
Section 02 - Governance	Complete	1.00	1.00	0.00	1.00	100%
Section 03 - Financial Sustainability	Complete	1.00	1.00	0.00	1.00	100%
Section 04 - Cultural Competency & Health Literacy	Complete	1.00	1.00	0.00	1.00	100%
Section 05 - IT Systems and Processes	Complete	N/A	N/A	N/A	N/A	N/A
Section 06 - Performance Reporting	Complete	N/A	N/A	N/A	N/A	N/A
Section 07 - Practitioner Engagement	Complete	N/A	N/A	N/A	N/A	N/A
Section 08 - Population Health Management	Complete	N/A	N/A	N/A	N/A	N/A
Section 09 - Clinical Integration	Complete	N/A	N/A	N/A	N/A	N/A
Section 10 - General Project Reporting	Complete	N/A	N/A	N/A	N/A	N/A
Total	Complete	5.00	5.00	0.00	5.00	100%

Net Organizational AVs Awarded: 5 out of 5

Hide Reviewer Comments

			Workforce	Strategy			
Process Measure	AV Driving	Milestone	Required Due Date	Committed Due Date	Milestone Status	Reviewer Status	AV Awa
Workforce Strategy Budget Updates		Workforce Strategy Spending (Baseline)	Ongoing	N/A	Completed	Pass & Complete	



S	ave & R	eturn	Achievem	ent Value (AV) S		Q4 January 1, 2019 - March 31,
-	Prin	t			NYU Langon	e Brooklyn PPS - Domain 1 Org
	•	1. Define target workforce state (in line with DSRIP program's goals)	N/A	N/A	In Process	Pass & Ongoing
	•	2. Create a workforce transition roadmap for achieving defined target workforce	N/A	N/A	In Process	Pass & Ongoing
Additional Vorkforce Strategy	•	 Perform detailed gap analysis between current state assessment of workforce and projected future state 	N/A	N/A	In Process	Pass & Ongoing
Budget Updates						
(non AV- driving)	•	4. Produce a compensation and benefit analysis, covering impacts on both retrained and redeployed staff, as well as new hires, particularly focusing on full and partial placements	6/30/2016	N/A	Completed	Pass & Complete
		5. Develop training strategy	9/30/2016	N/A	Completed	Pass & Complete
		Major Risks to Implementation & Risk Mitigation Strategies	N/A	N/A	In Process	Pass & Ongoing



Sa	ve & Re	eturn	Achievem	ent Value (AV) :		4 January 1, 2019 - March 31, J	-
	Print				NYU Langone	e Brooklyn PPS - Domain 1 Orgo	inizatioi
_	•	Major Dependencies on Organizational Workstreams Roles and Responsibilities	N/A N/A	N/A N/A	In Process In Process	Pass & Ongoing Pass & Ongoing	- - -
dditional Yorkforce rategy opic Areas	•	Key Stakeholders	N/A	N/A	In Process	Pass & Ongoing	• N/
-	•	IT Expectations	N/A	N/A	In Process	Pass & Ongoing	
-		Progress Reporting	N/A	N/A	In Process	Pass & Ongoing	
			Total				1

Section 01 - Budget **Required Due Committed Due** Process AV Milestone **Reviewer Status** AV Awarded Milestone Measure Driving Date Date Status Pass & Complete Module 1.1 - PPS Budget Report (Baseline) Ongoing N/A Completed



NYU Langone Brooklyn PPS - Domain 1 Organizational AVs

Achievement Value (AV) Scorecard DY4, Q4 January 1, 2019 - March 31, 2019 (Payment

						1
	Module 1.2 - PPS Budget Report (Quarterly	Ongoing	N/A	In Process	Pass & Ongoing	
Quarterly Project			1	1		
Reports, Project	Module 1.3 - PPS Flow of Funds (Baseline)	Ongoing	N/A	Completed	Pass & Complete	ő
Budget and Flow of						
Funds	Module 1.4 - PPS Flow of Funds (Quarterly)	Ongoing	N/A	In Process	Pass & Ongoing	
	'		1	1		
	Quarterly Progress Reports	N/A	N/A	In Process	Pass & Ongoing	ő
		Total				

			Section 02 - G	overnance			
Process Measure	AV Driving	Milestone	Required Due Date	Committed Due Date	Milestone Status	Reviewer Status	AV Awarded
		1. Finalize governance structure and sub- committee structure	9/30/2015	N/A	Completed	Pass & Complete	
Governance Structure		 Establish a clinical governance structure, including clinical quality committees for each DSRIP project 	12/31/2015	N/A	Completed	Pass & Complete	

Save & Return

Save & Return

Print



Save & Return

New York State Department of Health Delivery System Reform Incentive Payment (DSRIP) Program

Achievement Value (AV) Scorecard DY4, Q4 January 1, 2019 - March 31, 2019 (Payment

	Print				NYU Langone	e Brooklyn PPS - Domain 1 Org	anizati
Updates							
		3. Finalize bylaws and policies or Committee Guidelines where applicable	9/30/2015	N/A	Completed	Pass & Complete	
Governance Process		4. Establish governance structure reporting and monitoring processes	12/31/2015	N/A	Completed	Pass & Complete	
Update							
	•	5. Finalize community engagement plan, including communications with the public and non-provider organizations (e.g. schools, churches, homeless services,		N/A	Completed	Pass & Complete	
		6. Finalize partnership agreements or contracts with CBOs	N/A	N/A	Completed	Pass & Complete	
A 1 1997 1							
Additional Governance Milestones (non AV- driving)	•	7. Finalize agency coordination plan aimed at engaging appropriate public sector agencies at state and local levels (e.g. local departments of health and	N/A	N/A	Completed	Pass & Complete	·
		8. Finalize workforce communication and engagement plan	6/30/2016	N/A	Completed	Pass & Complete	



Save & Return

New York State Department of Health Delivery System Reform Incentive Payment (DSRIP) Program

Achievement Value (AV) Scorecard DY4, Q4 January 1, 2019 - March 31, 2019 (Payment

2	Print				NYU Langone	e Brooklyn PPS - Domain 1 Orga	inizational AVs
		9. Inclusion of CBOs in PPS Implementation	N/A	N/A	Completed	Pass & Complete	
		Major Risks to Implementation & Risk Mitigation Strategies	N/A	N/A	In Process	Pass & Ongoing	
		Major Dependencies on Organizational Workstreams	N/A	N/A	In Process	Pass & Ongoing	
		Roles and Responsibilities	N/A	N/A	In Process	Pass & Ongoing	
Additional Governance							N/A
Topic Areas		Key Stakeholders	N/A	N/A	In Process	Pass & Ongoing	19/5
		IT Expectations	N/A	N/A	In Process	Pass & Ongoing	
		Progress Reporting	N/A	N/A	In Process	Pass & Ongoing	
			Total				1

Section 03 - Financial Sustainability



Save & Return

Print

Achievement Value (AV) Scorecard DY4, Q4 January 1, 2019 - March 31, 2019 (Payment NYU Langone Brooklyn PPS - Domain 1 Organizational AVs

Process Measure	AV Driving	Milestone	Required Due Date	Committed Due Date	Milestone Status	Reviewer Status	AV Awarded
		1. Finalize PPS finance structure, including reporting structure	12/31/2015	N/A	Completed	Pass & Complete	
		2. Perform network financial health current state assessment and develop financial sustainability strategy to address key issues.	3/31/2016	N/A	Completed	Pass & Complete	
Financial							
Stability Update		 Finalize Compliance Plan consistent with New York State Social Services Law 363-d 	12/31/2015	N/A	Completed	Pass & Complete	1
		4. Develop a Value Based Needs Assessment "VNA"	3/31/2017	N/A	Completed	Pass & Complete	
		Major Risks to Implementation & Risk Mitigation Strategies	N/A	N/A	In Process	Pass & Ongoing	
		Major Dependencies on Organizational Workstreams	N/A	N/A	In Process	Pass & Ongoing	



NYU Langone Brooklyn PPS - Domain 1 Organizational AVs

Achievement Value (AV) Scorecard DY4, Q4 January 1, 2019 - March 31, 2019 (Payment

Pass & Ongoing Roles and Responsibilities N/A N/A In Process Additional Financial N/A Stability N/A Pass & Ongoing Key Stakeholders N/A In Process Topic Areas IT Expectations N/A N/A In Process Pass & Ongoing N/A N/A Progress Reporting Pass & Ongoing In Process Total 1

		Section 04	- Cultural Compe	tency & Health	Literacy		
Process Measure	AV Driving	Milestone	Required Due Date	Committed Due Date	Milestone Status	Reviewer Status	AV Awarded
		 Finalize cultural competency / health literacy strategy. 	12/31/2015	N/A	Completed	Pass & Complete	
Cultural Competency /Health		2. Develop a training strategy focused on addressing the drivers of health disparities	6/30/2016	N/A	Completed	Pass & Complete	1
Literacy		(beyond the availability of language- appropriate material).					

Save & Return

Print



Save & Return

New York State Department of Health Delivery System Reform Incentive Payment (DSRIP) Program

Achievement Value (AV) Scorecard DY4, Q4 January 1, 2019 - March 31, 2019 (Payment

	Print				NYU Langone	e Brooklyn PPS - Domain 1 Orga
		Major Risks to Implementation & Risk Mitigation Strategies	N/A	N/A	In Process	Pass & Ongoing
		Major Dependencies on Organizational Workstreams	N/A	N/A	In Process	Pass & Ongoing
dditional		Roles and Responsibilities	N/A	N/A	In Process	Pass & Ongoing
ultural ompetency						
Health Iteracy		Key Stakeholders	N/A	N/A	In Process	Pass & Ongoing
opic Areas						
		IT Expectations	N/A	N/A	In Process	Pass & Ongoing
	•	Progress Reporting	N/A	N/A	In Process	Pass & Ongoing
			Total			

 Section 05 - IT Systems and Processes

 Process
 AV
 Milestone
 Required Due
 Ommitted Due
 Milestone
 Reviewer Status
 AV Awarded

 Measure
 Driving
 Milestone
 Date
 Date
 Status
 Reviewer Status
 AV Awarded



S	Save & Return Achievement Value (AV) Scorecard DY4, Q4 January 1, 2019 - March 31, 201						
	Prin	t			NYU Langon	e Brooklyn PPS - Domain 1 Orga	inizational AVs
	•	1. Perform current state assessment of IT capabilities across network, identifying any critical gaps, including readiness for data sharing and the implementation of interoperable IT platform(s).	3/31/2016	N/A	Complete	Pass & Complete	
		2. Develop an IT Change Management Strategy.	6/30/2016	N/A	Complete	Pass & Complete	
IT Sustame							
IT Systems and Processes		3. Develop roadmap to achieving clinical data sharing and interoperable systems across PPS network	3/31/2017	N/A	Complete	Pass & Complete	N/A
		4. Develop a specific plan for engaging attributed members in Qualifying Entities	3/31/2017	N/A	Complete	Pass & Complete	
		5. Develop a data security and confidentiality plan.	6/30/2016	N/A	Complete	Pass & Complete	
		Major Risks to Implementation & Risk Mitigation Strategies	N/A	N/A	In Process	Pass & Ongoing	
		Major Dependencies on Organizational Workstreams	N/A	N/A	In Process	Pass & Ongoing	



0

Sa	Save & Return			Achievement Value (AV) Scorecard DY4, Q4 January 1, 2019 - March 31,				
	Print				NYU Langone	e Brooklyn PPS - Domain 1 Orge		
dditional Systems nd rocesses		Roles and Responsibilities	N/A	N/A	In Process	Pass & Ongoing		
			'		·			
oic Areas		Key Stakeholders	N/A	N/A	In Process	Pass & Ongoing		
		Progress Reporting	N/A	N/A	In Process	Pass & Ongoing		

gone Brooklyn PPS - Domain 1 Organizational AVs

Process Measure	AV Driving	Milestone	Required Due Date	Committed Due Date	Milestone Status	Reviewer Status	AV Awarded
	•	 Establish reporting structure for PPS- wide performance reporting and communication. 	nance reporting and 3/31/2017 N/A Completed Pass & Complete	Pass & Complete	N/A		
Performanc e Reporting	•	2. Develop training program for organizations and individuals throughout the network, focused on clinical quality and performance reporting.	N/A	N/A	In Process	Pass & Ongoing	N/A

Total



Save & Return

New York State Department of Health Delivery System Reform Incentive Payment (DSRIP) Program

2	Print				NYU Langone	e Brooklyn PPS - Domain 1 Orga	nizational AVs
		Major Risks to Implementation & Risk Mitigation Strategies	N/A	N/A	In Process	Pass & Ongoing	
		Major Dependencies on Organizational Workstreams	N/A	N/A	In Process	Pass & Ongoing	
		Roles and Responsibilities	N/A	N/A	In Process	Pass & Ongoing	
Additional Performanc							N/A
e Reporting Topic Areas		Key Stakeholders	N/A	N/A	In Process	Pass & Ongoing	170
		IT Expectations	N/A	N/A	In Process	Pass & Ongoing	
		Progress Reporting	N/A	N/A	In Process	Pass & Ongoing	
			Total				0

Achievement Value (AV) Scorecard DY4, Q4 January 1, 2019 - March 31, 2019 (Payment NYU Langone Brooklyn PPS - Domain 1 Organizational AVs

		Sec	tion 07 - Practitio	ner Engagement	t		
Process Measure	AV Driving	Milestone	Required Due Date	Committed Due Date	Milestone Status	Reviewer Status	AV Awarded
		1. Develop Practitioners communication and engagement plan.	12/31/2016	N/A	Completed	Pass & Complete	



Achievement Value (AV) Scorecard DY4, Q4 January 1, 2019 - March 31, 2019 (Payment

NYU Langone Brooklyn PPS - Domain 1 Organizational AVs Print 2. Develop training / education plan Practitioner targeting practioners and other N/A Engagement professional groups, designed to educate N/A N/A In Process Pass & Ongoing them about the DSRIP program and your PPS-specific quality improvement agenda. Major Risks to Implementation & Risk N/A N/A Pass & Ongoing In Process Mitigation Strategies Major Dependencies on Organizational N/A Pass & Ongoing N/A In Process Workstreams Roles and Responsibilities N/A N/A In Process Pass & Ongoing Additional Practitioner N/A Engagement Key Stakeholders N/A N/A Pass & Ongoing In Process Topic Areas N/A Pass & Ongoing **IT Expectations** N/A In Process Pass & Ongoing Progress Reporting N/A N/A In Process

Save & Return

NEW YORK STATE of Health Redesig	id gn Team New York State Departs Delivery System Reform Incentive Payment (D	
Save & Return	Achievement Value (AV) Scorecard DY4, Q4 January 1, 2019 - March 31, 2	• •
Print	NYU Langone Brooklyn PPS - Domain 1 Orga	nizational AVs
	Total	0

Section 08 - Population Health Management							
Process Measure	AV Driving	Milestone	Required Due Date	Committed Due Date	Milestone Status	Reviewer Status	AV Awarde
		 Develop population health management roadmap. 	3/31/2017	N/A	Complete	Pass & Complete	N/A
Population							11/2
Health		2. Finalize PPS-wide bed reduction plan.	N/A	N/A	In Process	Pass & Ongoing	N/A
		Major Risks to Implementation & Risk Mitigation Strategies	N/A	N/A	In Process	Pass & Ongoing	
		Major Dependencies on Organizational Workstreams	N/A	N/A	In Process	Pass & Ongoing	
		Roles and Responsibilities	N/A	N/A	In Process	Pass & Ongoing	
Additional Population							N/A
Health Topic Areas		Key Stakeholders	N/A	N/A	In Process	Pass & Ongoing	



Save & Return

New York State Department of Health Delivery System Reform Incentive Payment (DSRIP) Program

NYU Langone Brooklyn PPS - Domain 1 Organizational AVs

Achievement Value (AV) Scorecard DY4, Q4 January 1, 2019 - March 31, 2019 (Payment

Print				NYU Langone	e Brooklyn PPS - Domain 1 Orge
	IT Expectations	N/A	N/A	In Process	Pass & Ongoing
	Progress Reporting	N/A	N/A	In Process	Pass & Ongoing
		Total			

	Section 09 - Clinical Integration						
Process Measure	AV Driving	Milestone	Required Due Date	Committed Due Date	Milestone Status	Reviewer Status	AV Awarded
		1. Perform a clinical integration 'needs assessment'.	3/31/2017	N/A	Completed	Pass & Complete	N/A
Clinical							N/A
Integration		2. Develop a Clinical Integration strategy.	N/A	N/A	In Process	Pass & Ongoing	N/A
		Major Risks to Implementation & Risk Mitigation Strategies	N/A	N/A	In Process	Pass & Ongoing	
		Major Dependencies on Organizational Workstreams	N/A	N/A	In Process	Pass & Ongoing	
		Roles and Responsibilities	N/A	N/A	In Process	Pass & Ongoing	



S	ave & Re	eturn	Achieveme	ent Value (AV) S		24 January 1, 2019 - March 31, 2	
	Print				NYU Langone	e Brooklyn PPS - Domain 1 Orga	nizational AVs
Additional Clinical							N/A
Integration Topic Areas		Key Stakeholders	N/A	N/A	In Process	Pass & Ongoing	N/A
		IT Expectations	N/A	N/A	In Process	Pass & Ongoing	
		Progress Reporting	N/A	N/A	In Process	Pass & Ongoing	
			Total				0





Achievement Value (AV) Scorecard DY4, Q4 January 1, 2019 - March 31, 2019 (Payment Quarter) NYU Langone Brooklyn PPS AV Adjustments

AV Adjustment Scoresheet									
	AVs Per Total Total AVs		AVs Per Total Total AVs Total AVs Awarded Adjusted		Total AVs Awarded		Net A	Net AVs Awarded	
Adjustment	Project	Projects	Available	Net	Percentage	AUJUSTEU	Net	Percentage AV	
	FIOJECT	Selected	Available	Awarded	AV	AVS	Awarded	Percentage AV	
Organizational Adjustments (applied to all projects)	5.00	9.00	45.00	45.00	100%	0.00	45.00	100%	
Project Adjustments (applied to one project only)	Various	9.00	132.50	111.50	84%	0.00	111.50	84%	
Total			177.50	156.50	88%	0.00	156.50	88%	

Hide Reviewer Comments

Organizational

Project Adjustments

No AV Adjustments

Please note that there are no AV adjustments for NYU Langone Brooklyn PPS in DY2, Q1



Save & Return

Print

New York State Department of Health Delivery System Reform Incentive Payment (DSRIP) Program

NYU Langone Brooklyn PPS - Project 2.a.i

 Project Snapshot

 Project Domain
 System Transformation Projects (Domain 2)

 Project ID
 2.a.i

 Project Title
 Create an Integrated Delivery System focused on Evidence Based Medicine and Population Health Management

Payment Snapsh	ot	
DY4, Q4 Payment Available	\$	1,433,043
DY4, Q4 Payment Earned	\$	1,123,506

Achievement Value (AV) Scorecard DY4, Q4 January 1, 2019 - March 31, 2019 (Payment Quarter)

Domain	Component	Review Status	AVs Available	Net AVs Awarded	Percentage AV	Domain Funding % (DY4)	Domain Funding % (DY4, Q4)	Payment Available (\$)	Net Payment Earned (\$)				
	Domain 1 Organizational	Complete	5.00	5.00	100%	20% 2							
Domain 1	Project Implementation Speed	N/A	0.00	0.00	0%		20% 20%	286,609	286,609				
	Patient Engagement Speed	N/A	0.00	0.00	0%								
	Domain 1 Subtotal		5.00	5.00	100%	20%	20%	286,609	286,609				
Domain 2	Domain 2 Pay for Reporting (P4R)	Complete	5.00	5.00	100%	8%	8%	114,643	114,643				
Domain 2	Domain 2 Pay for Performance (P4P	Complete	10.00	7.00	70%	72%	72%	1,031,791	722,254				
	Domain 2 Subtotal		15.00	12.00	80%	80%	80%	1,146,434	836,897				
	Total Complete		20.00	17.00	85%	100%	100%	1,433,043	1,123,506				

Total Project 2.a.i AVs Awarded: 17 out of 20

Hide Reviewer Comments

	Domain 1 Project Milestones Project 2.a.i								
AV Driving	Project Requirement and Metric/Deliverable	Required Due Date	Committed Due Date	Milestone Status	Reviewer Status	AVs Awarded			
	Module 1 - Major risks to implementation and mitigation strategies	Ongoing	N/A		Pass & Ongoing	N/A			
	Enter Revie	wer Commer	nt						



New York State Department of Health Delivery System Reform Incentive Payment (DSRIP) Program

Save	e & Return
	Print

Achievement Value (AV) Scorecard DY4, Q4 January 1, 2019 - March 31, 2019 (Payment Quarter) NYU Langone Brooklyn PPS - Project 2.a.i

Module 2 - Project Implementation Speed	Ongoing	N/A	In Process	Pass & Ongoing	0.00
Enter Revie	wer Commen	nt			
Total					0.00

	Domain 1 Project Prescribed M	lilestones P	roject 2.a.i						
AV Driving	Project Requirement and Metric/Deliverable	Required Due Date	Committed Due Date	Milestone Status	Reviewer Status	AVs Awarded			
	1. All PPS providers must be included in the Integrated Delivery System. The IDS should include all medical, behavioral, post-acute, long-term care, and community-based service providers within the PPS network; additionally, the IDS structure must include payers and social service organizations, as necessary to support its strategy.	9/30/2018	9/30/2018	Completed	Pass & Complete	N/A			
	Enter Revie	wer Commen	t						
	 Utilize partnering HH and ACO population health management systems and capabilities to implement the PPS' strategy towards evolving into an IDS. 	3/31/2017	3/31/2017	Completed	Pass & Complete	N/A			
	Enter Reviewer Comment								
	3. Ensure patients receive appropriate health care and community support, including medical and behavioral health, post-acute care, long term care and public health services.	3/31/2017	3/31/2017	Completed	Pass & Complete	N/A			
	Enter Reviewer Comment								
•	4. Ensure that all PPS safety net providers are actively sharing EHR systems with local health information exchange/RHIO/SHIN-NY and sharing health information among clinical partners, including directed exchange (secure messaging), alerts and patient record look up, by the end of Demonstration Year (DY) 3.	3/31/2018	3/31/2018	Completed	Pass & Complete	N/A			



Print **Enter Reviewer Comment** 5. Ensure that EHR systems used by participating safety net providers meet Meaningful Use and PCMH Level 3 standards and/or APCM by the Pass & Complete 3/31/2018 3/31/2018 Completed N/A end of Demonstration Year 3. Enter Reviewer Comment 6. Perform population health management by actively using EHRs and other IT platforms, including use of targeted patient registries, for all 3/31/2017 3/31/2017 Pass & Complete N/A Completed participating safety net providers. Enter Reviewer Comment 7. Achieve 2014 Level 3 PCMH primary care certification and/or meet state-determined criteria for Advanced Primary Care Models for all 3/31/2018 3/31/2018 Completed Fail N/A participating PCPs, expand access to primary care providers, and meet EHR Meaningful Use standards by the end of DY 3. Enter Reviewer Comment 8. Contract with Medicaid Managed Care Organizations and other payers, as appropriate, as an integrated system and establish value-In Process Pass & Ongoing N/A based payment arrangements. Enter Reviewer Comment 9. Establish monthly meetings with Medicaid MCOs to discuss utilization Pass & Complete 3/31/2017 3/31/2017 Completed N/A trends, performance issues, and payment reform. Enter Reviewer Comment 10. Re-enforce the transition towards value-based payment reform by Pass & Complete 9/30/2018 9/30/2018 Completed N/A aligning provider compensation to patient outcomes. Enter Reviewer Comment

Save & Return

Achievement Value (AV) Scorecard DY4, Q4 January 1, 2019 - March 31, 2019 (Payment Quarter) NYU Langone Brooklyn PPS - Project 2.a.i



Save & Return

Print

Achievement Value (AV) Scorecard DY4, Q4 January 1, 2019 - March 31, 2019 (Payment Quarter) NYU Langone Brooklyn PPS - Project 2.a.i

11. Engage patients in the integrated delivery system through outreach and navigation activities, leveraging community health workers, peers, and culturally competent community-based organizations, as	9/30/2018	9/30/2018	Completed	Pass & Complete	N/A
Enter Revie	wer Commen	it			
Total					0.00

Total

	Domain 2 Pay for Reporting		
AV Driving	Measure	Reviewer Status	AVs Awarded
	Medicaid Spending on ER and Inpatient Services ±	Pass & Ongoing	1
	Enter Reviewer Comment		
	Medicaid spending on Primary Care and community based behavioral health care	Pass & Ongoing	1
	Enter Reviewer Comment		
	Percent of eligible providers with participating agreements with RHIOs, meeting Meaningful Use criteria and able to participate in bidirectional exchange	Pass & Ongoing	1
	Enter Reviewer Comment		
	Percent of PCP meeting PCMH (NCQA) or Advance Primary Care (SHIP) standards	Pass & Ongoing	1
	Enter Reviewer Comment		
	Percent of total Medicaid provider reimbursement received through sub-capitation or other forms of non-FFS reimbursement	Pass & Ongoing	1
	Enter Reviewer Comment		
	Total		5.00





Achievement Value (AV) Scorecard DY4, Q4 January 1, 2019 - March 31, 2019 (Payment Quarter) NYU Langone Brooklyn PPS - Project 2.a.i

AV Driving Measure Reviewer Adult Access to Preventive or Ambulatory Care - 20 to 44 years Fai Image: Constraint of the second o	
Enter Reviewer Comment Adult Access to Preventive or Ambulatory Care - 45 to 64 years Fai Enter Reviewer Comment Fai Adult Access to Preventive or Ambulatory Care - 65 and older Fai Enter Reviewer Comment Fai CAHPS Measures - Care Coordination with provider up-to-date about care received from other providers Pass & O Enter Reviewer Comment Fai Children's Access to Primary Care- 12 to 24 months Pass & O Enter Reviewer Comment Fai Children's Access to Primary Care- 25 months to 6 years Pass & O Enter Reviewer Comment Fai Children's Access to Primary Care- 7 to 11 years Fai Enter Reviewer Comment Fai Children's Access to Primary Care- 12 to 19 years Fai Enter Reviewer Comment Fai Children's Access to Primary Care- 12 to 19 years Fai Enter Reviewer Comment Fai Enter Reviewer Comment Fai Enter Reviewer Comment Fai H-CAHPS – Care Transition Metrics Fai	(((
Adult Access to Preventive or Ambulatory Care - 45 to 64 years Fai Enter Reviewer Comment Fai Adult Access to Preventive or Ambulatory Care - 65 and older Fai CAHPS Measures - Care Coordination with provider up-to-date about care received from other providers Pass & O Children's Access to Primary Care - 12 to 24 months Pass & O Enter Reviewer Comment Pass & O Children's Access to Primary Care - 25 months to 6 years Pass & O Enter Reviewer Comment Pass & O Children's Access to Primary Care - 7 to 11 years Fai Enter Reviewer Comment Fai Children's Access to Primary Care - 12 to 19 years Fai Enter Reviewer Comment Fai <td>(</td>	(
Enter Reviewer Comment Adult Access to Preventive or Ambulatory Care - 65 and older Fai Enter Reviewer Comment Enter Reviewer Comment CAHPS Measures - Care Coordination with provider up-to-date about care received from other providers Pass & O Enter Reviewer Comment Enter Reviewer Comment Children's Access to Primary Care- 12 to 24 months Pass & O Enter Reviewer Comment Pass & O Children's Access to Primary Care- 25 months to 6 years Pass & O Enter Reviewer Comment Pass & O Children's Access to Primary Care- 7 to 11 years Fai Enter Reviewer Comment Fai Children's Access to Primary Care- 12 to 19 years Fai Enter Reviewer Comment Fai Getting Timely Appointments, Care and information (Q6, 8, 10, and 12) Pass & O Enter Reviewer Comment Fai H-CAHPS – Care Transition Metrics Fai	(
Adult Access to Preventive or Ambulatory Care - 65 and older Fai Enter Reviewer Comment Enter Reviewer Comment CAHPS Measures - Care Coordination with provider up-to-date about care received from other providers Pass & O Enter Reviewer Comment Enter Reviewer Comment Children's Access to Primary Care- 12 to 24 months Pass & O Enter Reviewer Comment Pass & O Children's Access to Primary Care- 25 months to 6 years Pass & O Children's Access to Primary Care- 7 to 11 years Pass Children's Access to Primary Care- 12 to 19 years Fai Enter Reviewer Comment Fai Getting Timely Appointments, Care and information (Q6, 8, 10, and 12) Pass & O Enter Reviewer Comment Fai H-CAHPS – Care Transition Metrics Fai	
Enter Reviewer Comment CAHPS Measures - Care Coordination with provider up-to-date about care received from other providers Pass & O Enter Reviewer Comment Pass & O Children's Access to Primary Care- 12 to 24 months Pass & O Children's Access to Primary Care- 25 months to 6 years Pass & O Children's Access to Primary Care- 7 to 11 years Pass & O Children's Access to Primary Care- 7 to 11 years Fai Children's Access to Primary Care- 12 to 19 years Fai Getting Timely Appointments, Care and information (Q6, 8, 10, and 12) Pass & O Enter Reviewer Comment Fai H-CAHPS – Care Transition Metrics Fai	
CAHPS Measures - Care Coordination with provider up-to-date about care received from other providers Pass & O Enter Reviewer Comment Children's Access to Primary Care- 12 to 24 months Children's Access to Primary Care- 25 months to 6 years Children's Access to Primary Care- 25 months to 6 years Children's Access to Primary Care- 7 to 11 years Children's Access to Primary Care- 7 to 11 years Children's Access to Primary Care- 7 to 11 years Children's Access to Primary Care- 12 to 19 years Children's Access to Primary Care- 12 to 19 years Fai Children's Access to Primary Care- 12 to 19 years Fai Children's Access to Primary Care- 12 to 19 years Fai H-CAHPS – Care Transition Metrics	zoing 1
Enter Reviewer Comment Children's Access to Primary Care- 12 to 24 months Pass & O Enter Reviewer Comment Pass & O Children's Access to Primary Care- 25 months to 6 years Pass & O Children's Access to Primary Care- 25 months to 6 years Pass & O Children's Access to Primary Care- 7 to 11 years Fai Children's Access to Primary Care- 7 to 11 years Fai Children's Access to Primary Care- 7 to 19 years Fai Children's Access to Primary Care- 12 to 19 years Fai Getting Timely Appointments, Care and information (Q6, 8, 10, and 12) Pass & O Enter Reviewer Comment Enter Reviewer Comment H-CAHPS – Care Transition Metrics Fai	zoing 1
Children's Access to Primary Care- 12 to 24 months Enter Reviewer Comment Children's Access to Primary Care- 25 months to 6 years Pass & O Children's Access to Primary Care- 25 months to 6 years Enter Reviewer Comment Children's Access to Primary Care- 7 to 11 years Enter Reviewer Comment Children's Access to Primary Care- 7 to 11 years Enter Reviewer Comment Children's Access to Primary Care- 12 to 19 years Enter Reviewer Comment Ghildren's Access to Primary Care- 12 to 19 years Enter Reviewer Comment Children's Access to Primary Care- 12 to 19 years Enter Reviewer Comment H-CAHPS – Care Transition Metrics Access Care Access Information (Q6, 8, 10, and 12) H-CAHPS – Care Transition Metrics Failer Reviewer Comment	
Enter Reviewer Comment Children's Access to Primary Care- 25 months to 6 years Pass & O Enter Reviewer Comment Pass & O Children's Access to Primary Care- 7 to 11 years Fai Children's Access to Primary Care- 7 to 11 years Fai Children's Access to Primary Care- 12 to 19 years Fai Children's Access to Primary Care- 12 to 19 years Fai Getting Timely Appointments, Care and information (Q6, 8, 10, and 12) Pass & O H-CAHPS – Care Transition Metrics Fai	
Children's Access to Primary Care- 25 months to 6 years Pass & O Enter Reviewer Comment Children's Access to Primary Care- 7 to 11 years Fai Children's Access to Primary Care- 12 to 19 years Enter Reviewer Comment Children's Access to Primary Care- 12 to 19 years Fai Getting Timely Appointments, Care and information (Q6, 8, 10, and 12) H-CAHPS – Care Transition Metrics Fai	going 0.2
Enter Reviewer Comment Children's Access to Primary Care- 7 to 11 years Fai Enter Reviewer Comment Fai Children's Access to Primary Care- 12 to 19 years Fai Children's Access to Primary Care- 12 to 19 years Fai Getting Timely Appointments, Care and information (Q6, 8, 10, and 12) Pass & O Enter Reviewer Comment Fai H-CAHPS – Care Transition Metrics Fai	
Children's Access to Primary Care- 7 to 11 years Enter Reviewer Comment Children's Access to Primary Care- 12 to 19 years Children's Access to Primary Care- 12 to 19 years Enter Reviewer Comment Getting Timely Appointments, Care and information (Q6, 8, 10, and 12) Pass & O Enter Reviewer Comment H-CAHPS – Care Transition Metrics Fai	going 0.2
Enter Reviewer Comment Children's Access to Primary Care- 12 to 19 years Fai Enter Reviewer Comment Fai Getting Timely Appointments, Care and information (Q6, 8, 10, and 12) Pass & O Enter Reviewer Comment Fai H-CAHPS – Care Transition Metrics Fai	
Children's Access to Primary Care- 12 to 19 years Enter Reviewer Comment Getting Timely Appointments, Care and information (Q6, 8, 10, and 12) H-CAHPS – Care Transition Metrics H-CAHPS – Care Transition Metrics Fai	C
Enter Reviewer Comment Getting Timely Appointments, Care and information (Q6, 8, 10, and 12) Pass & O Enter Reviewer Comment Pass & O H-CAHPS – Care Transition Metrics Fai	
Getting Timely Appointments, Care and information (Q6, 8, 10, and 12) Pass & O Enter Reviewer Comment Pase A O H-CAHPS – Care Transition Metrics Fai	C
Enter Reviewer Comment H-CAHPS – Care Transition Metrics	
H-CAHPS – Care Transition Metrics Fai	going 1
Enter Reviewer Comment	C
Potentially Avoidable Emergency Room Visits Pass & O	going 1
Enter Reviewer Comment	
Potentially Avoidable Readmissions Pass & O	going 1
Enter Reviewer Comment	
PDI 90– Composite of all measures +/- Pass & O	going 1
Enter Reviewer Comment	
PQI 90 – Composite of all measures +/- Pass & O	
Enter Reviewer Comment	going 1

NY S	Department Medicaid ORK Department Medicaid of Health Redesign Team		New York State Departme n Incentive Payment (DSF		
	Save & Return Print	Achievement Value (AV) Scorecard DY4, Q4 January 1, 2019 NYU	- March 31, 2019 (Payme I Langone Brooklyn PPS -	-	
	Drimony Core, Longth of Delationship, 02		Doss 9 Ongoing	0.5	
	Primary Care - Length of Relationship - Q3		Pass & Ongoing	0.5	
		Enter Reviewer Comment			
	Primary Care - Usual Source of Care - Q4		Fail	0	
		Enter Reviewer Comment			
	Total 7.00				



Save & Return Print Achievement Value (AV) Scorecard DY4, Q4 January 1, 2019 - March 31, 2019 (Payment Quarter) NYU Langone Brooklyn PPS - Project 2.b.iii

	Project Snapshot	Payment Snapshot	
Project Domain	System Transformation Projects	DY4, Q4 Payment Available	\$ 1,022,658
Project ID	2.b.iii	DY4, Q4 Payment Earned	\$ 801,764
Project Title	ED care triage for at-risk populations		

Domain	Component	Review Status	AVs Available	Net AVs Awarded	Percentage AV	Domain Funding % (DY4)	Domain Funding % (DY4, Q4)	Payment Available (\$)	Net Payment Earned (\$)														
	Domain 1 Organizational	Complete	5.00	5.00	100%	20%	20%	20%	20%	20%	20%												
Domain 1	Project Implementation Speed	N/A	0.00	0.00	0%							20%	20%	204,532	204,532								
	Patient Engagement Speed	Complete	1.00	1.00	100%																		
	Domain 1 Subtotal		6.00	6.00	100%	20%	20%	204,532	204,532														
Domain 2	Domain 2 Pay for Reporting (P4R)	Complete	5.00	5.00	100%	8%	8%	81,813	81,813														
Domain 2	Domain 2 Pay for Performance (P4P)	Complete	10.00	7.00	70%	72%	72%	736,314	515,420														
	Domain 2 Subtotal			12.00	80%	80%	80%	818,127	597,232														
	Total	Complete	21.00	18.00	86%	100%	100%	1,022,658	801,764														

Total Project 2.b.iii AVs Awarded: 18 out of 21

Hide Reviewer Comments

Domain 1 Project Milestones Project 2.b.iii							
AV Driving	Project Requirement and Metric/Deliverable	Required Due Date	Committed Due Date	Milestone Status	Reviewer Status	AVs Awarded	
	Module 1 - Major risks to implementation and mitigation strategies	Ongoing	N/A	In Process	Pass & Ongoing	N/A	

Achievement Value (AV) Scorecard DY4, Q4 January 1, 2019 - March 31, 2019 (Payment Quarter) NYU Langone Brooklyn PPS - Project 2.b.iii

	Enter Reviewer Comment					
•	Module 2 - Project Implementation Speed	Ongoing	N/A	In Process	Pass & Ongoing	0.00
	Enter Reviewer Comment					
•	Module 3 - Patient Engagement Speed	Ongoing	N/A	In Process	Pass & Ongoing	1
	Enter Reviewer Comment					
Total						

	Domain 1 Project Prescribed Milestones - Project 2.b.iii							
AV Driving	ving Project Requirement and Metric/Deliverable		Committed Due Date	Milestone Status	Reviewer Status	AVs Awarded		
	1. Establish ED care triage program for at-risk populations	3/31/2018	3/31/2018	Completed	Pass & Complete	N/A		
	Enter Reviewer Comment							
•	 2. Participating EDs will establish partnerships to community primary care providers with an emphasis on those that are PCMHs and have open access scheduling. a. Achieve NCQA 2014 Level 3 Medical Home standards or NYS Advanced Primary Care Model standards by the end of DSRIP Year 3. b. Develop process and procedures to establish connectivity between the emergency department and community primary care providers. 							
	Enter Reviewer Comment							



Save & Return

Print



	Save & Return Achievement Value (A	AV) Scorecard	d DY4, Q4 Jar	=) - March 31, 2019 (Payme Langone Brooklyn PPS - P	-	
10000	Print			NIO		10,000 2.0.111	
	 3. For patients presenting with minor illnesses who do not have a primary care provider: a. Patient navigators will assist the presenting patient to receive an immediate appointment with a primary care provider, after required medical screening examination, to validate a non-emergency need. b. Patient navigator will assist the patient with identifying and accessing needed community support resources. c. Patient navigator will assist the member in receiving a timely appointment with that provider's office (for patients with a primary care 	3/31/2018	3/31/2018	Completed	Pass & Complete	N/A	
	Enter Reviewer Comment						
•	4. Established protocols allowing ED and first responders - under supervision of the ED practitioners - to transport patients with non-acute disorders to alternate care sites including the PCMH to receive more appropriate level of care. (This requirement is optional.)	3/31/2017	3/31/2017	Completed	Pass (with Exception) & Complete	N/A	
	Enter Reviewer Comment						
	5. Use EHRs and other technical platforms to track all patients engaged in the project.	3/31/2017	3/31/2017	Completed	Pass & Complete	N/A	
	Enter Reviewer Comment						
	Total					0.00	

	Domain 2 Pay for Reporting						
AV Driving	Measure	Reviewer Status	Avs				
	Medicaid Spending on ER and Inpatient Services ±	Pass & Ongoing	1				
	Enter Reviewer Comment						
	Medicaid spending on Primary Care and community based behavioral health care	Pass & Ongoing	1				
	Enter Reviewer Comment						
	Percent of eligible providers with participating agreements with RHIOs, meeting Meaningful Use criteria and	Pass & Ongoing	1				

Achievement Value (AV) Scorecard DY4, Q4 January 1, 2019 - March 31, 2019 (Payment Quarter) NYU Langone Brooklyn PPS - Project 2.b.iii

	Enter Reviewer Comment					
	Percent of PCP meeting PCMH (NCQA) or Advance Primary Care (SHIP) standards	Pass & Ongoing	1			
	Enter Reviewer Comment					
	Percent of total Medicaid provider reimbursement received through sub-capitation or other forms of non-FFS	Pass & Ongoing	1			
	Enter Reviewer Comment					
	Total		5.00			

	Domain 2 Pay for Performance		
AV Driving	Measure	Reviewer Status	AV5
	Adult Access to Preventive or Ambulatory Care - 20 to 44 years	Fail	0
	Enter Reviewer Comment		
	Adult Access to Preventive or Ambulatory Care - 45 to 64 years	Fail	0
	Enter Reviewer Comment		
	Adult Access to Preventive or Ambulatory Care - 65 and older	Fail	0
	Enter Reviewer Comment		
	CAHPS Measures - Care Coordination with provider up-to-date about care received from other providers	Pass & Ongoing	1
	Enter Reviewer Comment		
	Children's Access to Primary Care- 12 to 24 months	Pass & Ongoing	0.25
	Enter Reviewer Comment		
	Children's Access to Primary Care- 25 months to 6 years	Pass & Ongoing	0.25
	Enter Reviewer Comment		
	Children's Access to Primary Care- 7 to 11 years	Fail	0
	Enter Reviewer Comment		
	Children's Access to Primary Care- 12 to 19 years	Fail	0
	Enter Reviewer Comment		
	Getting Timely Appointments, Care and information (Q6, 8, 10, and 12)	Pass & Ongoing	1
	Enter Reviewer Comment		
	H-CAHPS – Care Transition Metrics	Fail	0
	Enter Reviewer Comment		
	Potentially Avoidable Emergency Room Visits	Pass & Ongoing	1

NEW YORK STATE of Health Medicaid Redesign Team

Save & Return

Print

	New York State Department of HealthMedicaid Redesign TeamNew York State Department of Delivery System Reform Incentive Payment (DSRIP)					
·	Save & Return	Achievement Value (AV) Scorecard DY4, Q4 January 1, 20.	19 - March 31, 2019 (Payme	nt Quarter)		
	Print	NY	U Langone Brooklyn PPS - P	roject 2.b.iii		
		Enter Reviewer Comment				
	Potentially Avoidable Readmissions		Pass & Ongoing	1		
		Enter Reviewer Comment				
	PDI 90– Composite of all measures +/-		Pass & Ongoing	1		
		Enter Reviewer Comment				
	PQI 90 – Composite of all measures +/-		Pass & Ongoing	1		
		Enter Reviewer Comment				
	Primary Care - Length of Relationship - Q3		Pass & Ongoing	0.5		
		Enter Reviewer Comment				
	Primary Care - Usual Source of Care - Q4		Fail	0		
		Enter Reviewer Comment				
		Total		7.00		

Page 31



Save & Return Print Achievement Value (AV) Scorecard DY4, Q4 January 1, 2019 - March 31, 2019 (Payment Quarter) NYU Langone Brooklyn PPS - Project 2.b.ix

	Project Snapshot	Payment Snaps	hot
Project Domain	System Transformation Projects (Domain 2)	DY4, Q4 Payment Available	\$ 919,07
Project ID	2.b.ix	DY4, Q4 Payment Earned	\$ 720,55
Project Title	Implementation of observational programs in hospitals		

	2.b.ix Scoresheet									
Domain	Component	Review Status	AVs Available	Net AVs Awarded	Percentage AV	Domain Funding % (DY4)	Domain Funding % (DY4, Q4)	Payment Available (\$)	Net Payment Earned (\$)	
	Domain 1 Organizational	Complete	5.00	5.00	100%	20%				
Domain 1	Project Implementation Speed	N/A	0.00	0.00	0%		20%	183,816	183,816	
	Patient Engagement Speed	Complete	1.00	1.00	100%					
	Domain 1 Subtotal		6.00	6.00	100%	20%	20%	183,816	183,816	
Domain 2	Domain 2 Pay for Reporting (P4R)	Complete	5.00	5.00	100%	8%	8%	73,526	73,526	
Domain 2	Domain 2 Pay for Performance (P4P)	Complete	10.00	7.00	70%	72%	72%	661,736	463,215	
	Domain 2 Subtotal			12.00	80%	80%	80%	735,262	536,741	
	Total Complete			18.00	86%	100%	100%	919,078	720,557	

Total Project 2.b.ix AVs Awarded: 18 out of 21

Hide Reviewer Comments

Domain 1 Project Milestones Project 2.b.ix						
AV Driving	Project Requirement and Metric/Deliverable	Required Due Date	Committed Due Date	Milestone Status	Reviewer Status	AVs Awarded
	Module 1 - Major risks to implementation and mitigation strategies	Ongoing	N/A	In Process	Pass & Ongoing	N/A

Achievement Value (AV) Scorecard DY4, Q4 January 1, 2019 - March 31, 2019 (Payment Quarter) NYU Langone Brooklyn PPS - Project 2.b.ix

-	Enter Reviewer Comment							
	Module 2 - Project Implementation Speed	Ongoing	N/A	In Process	Pass & Ongoing	0.00		
	Enter Reviewer Comment							
	Module 3 - Patient Engagement Speed	Ongoing	N/A	In Process	Pass & Ongoing	1		
	Enter Reviewer Comment							
Total 1					1.00			

	Domain 1 Project Prescribed M	ilestones - Pr	oject 2.b.ix				
AV Driving	Project Requirement and Metric/Deliverable	Required Due Date	Committed Due Date	Milestone Status	Reviewer Status	AVs Awarded	
	1. Establish appropriately sized and staffed observation (OBS) units in close proximity to ED services, unless the services required are better provided in another unit. When the latter occurs, care coordination must still be provided.	9/30/2017	9/30/2017	Completed	Pass & Complete	N/A	
	Enter Reviewer Comment						
	2. Create clinical and financial model to support the need for the unit.	9/30/2017	9/30/2017	Completed	Pass & Complete	N/A	
	Enter Reviewer Comment						
	3. Utilize care coordination services to ensure safe discharge either to the community or a step down level of service, such as behavioral health or assisted living/SNF.	3/31/2017	3/31/2017	Completed	Pass & Complete	N/A	
	Enter Reviewer Comment						

NEW YORK STATE Of Health Medicaid Redesign Team

Save & Return Print



Save & Return

Print

Achievement Value (AV) Scorecard DY4, Q4 January 1, 2019 - March 31, 2019 (Payment Quarter) NYU Langone Brooklyn PPS - Project 2.b.ix

4. Ensure that all PPS safety net providers are actively sharing EHR systems with local health information exchange/RHIO/SHIN-NY and sharing health information among clinical partners, including Direct9/30/20179/30/2017CompletedPass & CompleteN/exchange (secure messaging), alerts and patient record look up by the end of Demonstration Year (DY) 3.9/30/20179/30/2017SourceSo							
Enter Reviewer Comment							
5. Use EHRs and other technical platforms to track all patients engaged in the project.	3/31/2017	3/31/2017	Completed	Pass & Complete	N/A		
Enter Reviewer Comment							
Total				0.00			

Domain 2 Pay for Reporting					
AV Driving	Measure	Reviewer Status	Avs		
	Medicaid Spending on ER and Inpatient Services ±	Pass & Ongoing	1		
	Enter Reviewer Comment				
	Medicaid spending on Primary Care and community based behavioral health care	Pass & Ongoing	1		
	Enter Reviewer Comment				
	Percent of eligible providers with participating agreements with RHIOs, meeting Meaningful Use criteria and	Pass & Ongoing	1		
	Enter Reviewer Comment				
	Percent of PCP meeting PCMH (NCQA) or Advance Primary Care (SHIP) standards	Pass & Ongoing	1		
	Enter Reviewer Comment				
	Percent of total Medicaid provider reimbursement received through sub-capitation or other forms of non-FFS	Pass & Ongoing	1		
	Enter Reviewer Comment				
Total					

	Domain 2 Pay for Performance			
AV Driving	Measure	Reviewer Status	Avs	
	Adult Access to Preventive or Ambulatory Care - 20 to 44 years	Fail	0	



Save & Return

Print

Achievement Value (AV) Scorecard DY4, Q4 January 1, 2019 - March 31, 2019 (Payment Quarter) NYU Langone Brooklyn PPS - Project 2.b.ix

Enter Reviewer Comment		
Adult Access to Preventive or Ambulatory Care - 45 to 64 years	Fail	0
Enter Reviewer Comment		
Adult Access to Preventive or Ambulatory Care - 65 and older	Fail	0
Enter Reviewer Comment		
CAHPS Measures - Care Coordination with provider up-to-date about care received from other providers	Pass & Ongoing	1
Enter Reviewer Comment		
Children's Access to Primary Care- 12 to 24 months	Pass & Ongoing	0.25
Enter Reviewer Comment		
Children's Access to Primary Care- 25 months to 6 years	Pass & Ongoing	0.25
Enter Reviewer Comment		
Children's Access to Primary Care- 7 to 11 years	Fail	0
Enter Reviewer Comment		
Children's Access to Primary Care- 12 to 19 years	Fail	0
Enter Reviewer Comment		
Getting Timely Appointments, Care and information (Q6, 8, 10, and 12)	Pass & Ongoing	1
Enter Reviewer Comment		
H-CAHPS – Care Transition Metrics	Fail	0
Enter Reviewer Comment	-	
Potentially Avoidable Emergency Room Visits	Pass & Ongoing	1
Enter Reviewer Comment	-	
Potentially Avoidable Readmissions	Pass & Ongoing	1
Enter Reviewer Comment		
PDI 90– Composite of all measures +/-	Pass & Ongoing	1
Enter Reviewer Comment		
PQI 90 – Composite of all measures +/-	Pass & Ongoing	1
 Enter Reviewer Comment		
Primary Care - Length of Relationship - Q3	Pass & Ongoing	0.5
Enter Reviewer Comment	F 11	-
Primary Care - Usual Source of Care - Q4	Fail	0

NEW YORK STATE of Health Medicaid Redesign Team	New York State Department of Health Delivery System Reform Incentive Payment (DSRIP) Program			
Save & Return	Achievement Value (AV) Scorecard DY4, Q4 January 1, 2019 - March 31, 2019 (Payment Quarter)			
Print	NYU Langone Brooklyn PPS - Project 2.b.ix			
	Enter Reviewer Comment			
	Total 7.00			



Save & Return Print Achievement Value (AV) Scorecard DY4, Q4 January 1, 2019 - March 31, 2019 (Payment Quarter) NYU Langone Brooklyn PPS - Project 2.c.i

	Project Snapshot		Payment Snapshot	
Project Domain	System Transformation Projects (Domain 2)		DY4, Q4 Payment Available	\$ 962,808
Project ID	2.c.i	C	DY4, Q4 Payment Earned	\$ 754,842
	To develop a community based health navigation			
Project Title	service to assist patients to access healthcare			
	services efficiently			

		2.c.i Scores	heet						
Domain	Component	Review Status	AVs Available	Net AVs Awarded	Percentage AV	Domain Funding % (DY4)	Domain Funding % (DY4, Q4)	Payment Available (\$)	Net Payment Earned (\$)
	Domain 1 Organizational	Complete	5.00	5.00	100%				
Domain 1	Project Implementation Speed	N/A	0.00	0.00	0%	20%	20%	192,562	192,562
	Patient Engagement Speed	Complete	1.00	1.00	100%				
	Domain 1 Subtotal		6.00	6.00	100%	20%	20%	192,562	192,562
Domain 2	Domain 2 Pay for Reporting (P4R)	Complete	5.00	5.00	100%	8%	8%	77,025	77,025
Domain 2	Domain 2 Pay for Performance (P4P)	Complete	10.00	7.00	70%	72%	72%	693,222	485,255
	Domain 2 Subtotal		15.00	12.00	80%	80%	80%	770,247	562,280
	Total Complete		21.00	18.00	86%	100%	100%	962,808	754,842

Total Project 2.c.i AVs Awarded: 18 out of 21

	Domain 1 Project Milestones Project 2.c.i						
AV Driving	Project Requirement and Metric/Deliverable			Milestone Status	Reviewer Status	AVs Awarded	
	Module 1 - Major risks to implementation and mitigation strategies	Ongoing	N/A	In Process	Pass & Ongoing	N/A	

Achievement Value (AV) Scorecard DY4, Q4 January 1, 2019 - March 31, 2019 (Payment Quarter) NYU Langone Brooklyn PPS - Project 2.c.i

-	Enter Reviewer Comment						
	Module 2 - Project Implementation Speed	Ongoing	N/A	Completed	Pass & Complete	0.00	
	Enter Reviewer Comment						
	Module 3 - Patient Engagement Speed	Ongoing	N/A	In Process	Pass & Ongoing	1	
	Enter Reviewer Comment						
	Total					1.00	

	Domain 1 Project Prescribed N	/lilestones - P	roject 2.c.i				
AV Driving	Project Requirement and Metric/Deliverable	Required Due Date	Committed Due Date	Milestone Status	Reviewer Status	AVs Awarded	
	1. Create community-based health navigation services, with the goal of assisting patients in accessing healthcare services efficiently.	9/30/2017	9/30/2017	Completed	Pass & Complete	N/A	
	Enter Revie	ewer Commer	nt				
	2. Develop a community care resource guide to assist the community resources and ensure compliance with protocols, under direction from a collaborating program oversight group of medical/behavioral health, community nursing, and social support services providers.	3/31/2017	3/31/2017	Completed	Pass & Complete	N/A	
•	Enter Reviewer Comment						
	3. Recruit for community navigators, ideally spearheaded by residents in the targeted area to ensure community familiarity.	3/31/2017	3/31/2017	Completed	Pass & Complete	N/A	
	Enter Reviewer Comment						
	4. Resource appropriately for the community navigators, evaluating placement and service type.	9/30/2017	9/30/2017	Completed	Pass & Complete	N/A	

NEW YORK STATE Of Health Medicaid Redesign Team

Save & Return

Print



Save & Return

Print

Achievement Value (AV) Scorecard DY4, Q4 January 1, 2019 - March 31, 2019 (Payment Quarter) NYU Langone Brooklyn PPS - Project 2.c.i

Enter Reviewer Comment							
5. Provide community navigators with access to non-clinical resources, such as transportation and housing services.	9/30/2017	9/30/2017	Completed	Pass & Complete	N/A		
Enter Reviewer Comment							
6. Establish case loads and discharge processes to ensure efficiency in the system for community navigators who are following patients longitudinally.	3/31/2017	3/31/2017	Completed	Pass & Complete	N/A		
Enter Reviewer Comment							
7. Market the availability of community-based navigation services.	3/31/2017	3/31/2017	Completed	Pass & Complete	N/A		
Enter Reviewer Comment							
8. Use EHRs and other technical platforms to track all patients engaged in the project.	3/31/2017	3/31/2017	Completed	Pass & Complete	N/A		
Enter Reviewer Comment							
Total					0.00		

	Domain 2 Pay for Reporting						
AV Driving	Measure	Reviewer Status	Avs				
	Medicaid Spending on ER and Inpatient Services ±	Pass & Ongoing	1				
	Enter Reviewer Comment						
	Medicaid spending on Primary Care and community based behavioral health care	Pass & Ongoing	1				
	Enter Reviewer Comment						
	Percent of eligible providers with participating agreements with RHIOs, meeting Meaningful Use criteria and	Pass & Ongoing	1				
	Enter Reviewer Comment						
	Percent of PCP meeting PCMH (NCQA) or Advance Primary Care (SHIP) standards	Pass & Ongoing	1				

5.00

Achievement Value (AV) Scorecard DY4, Q4 January 1, 2019 - March 31, 2019 (Payment Quarter)

	Print	NYU	J Langone Brooklyn PPS -	Project 2.c.i
		Enter Reviewer Comment		
	Percent of total Medicaid pr	ovider reimbursement received through sub-capitation or other forms of non-FFS	Pass & Ongoing	1
Enter Reviewer Comment				

Total

	Domain 2 Pay for Performance		
AV Driving	Measure	Reviewer Status	AVS
	Adult Access to Preventive or Ambulatory Care - 20 to 44 years	Fail	0
	Enter Reviewer Comment		
	Adult Access to Preventive or Ambulatory Care - 45 to 64 years	Fail	0
	Enter Reviewer Comment		
	Adult Access to Preventive or Ambulatory Care - 65 and older	Fail	0
	Enter Reviewer Comment		
	CAHPS Measures - Care Coordination with provider up-to-date about care received from other providers	Pass & Ongoing	1
	Enter Reviewer Comment		
	Children's Access to Primary Care- 12 to 24 months	Pass & Ongoing	0.25
	Enter Reviewer Comment		_
	Children's Access to Primary Care- 25 months to 6 years	Pass & Ongoing	0.25
	Enter Reviewer Comment		
	Children's Access to Primary Care- 7 to 11 years	Fail	0
	Enter Reviewer Comment		
	Children's Access to Primary Care- 12 to 19 years	Fail	0
	Enter Reviewer Comment		
	Getting Timely Appointments, Care and information (Q6, 8, 10, and 12)	Pass & Ongoing	1
	Enter Reviewer Comment		
	H-CAHPS – Care Transition Metrics	Fail	0
	Enter Reviewer Comment		
	Potentially Avoidable Emergency Room Visits	Pass & Ongoing	1
	Enter Reviewer Comment		
	Potentially Avoidable Readmissions	Pass & Ongoing	1

Save & Return

VORK STATE STATE Of Health Medicaid Redesign Team

eturn

2	New York State Department of HealthMedicaid Redesign TeamNew York State Department of HealthOf HealthMedicaid Redesign TeamDelivery System Reform Incentive Payment (DSRIP) Progr						
	Save & Return Print	Achievement Value (AV) Scorecard DY4, Q4 January 1, 2019 NY) - March 31, 2019 (Paymei U Langone Brooklyn PPS -				
		Enter Reviewer Comment					
	PDI 90– Composite of all measures +/-		Pass & Ongoing	1			
		Enter Reviewer Comment					
	PQI 90 – Composite of all measures +/-		Pass & Ongoing	1			
		Enter Reviewer Comment					
	Primary Care - Length of Relationship - Q3		Pass & Ongoing	0.5			
		Enter Reviewer Comment					
	Primary Care - Usual Source of Care - Q4		Fail	0			
		Enter Reviewer Comment					
		Total		7.00			



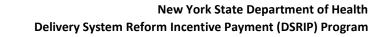
Save & Return Print Achievement Value (AV) Scorecard DY4, Q4 January 1, 2019 - March 31, 2019 (Payment Quarter) NYU Langone Brooklyn PPS - Project 3.a.i

	Project Snapshot	Payment Snapsho	ot	
Project Domain	Clinical Improvement Projects (Domain 3)	DY4, Q4 Payment Available	\$	945,344
Project ID	3.a.i	DY4, Q4 Payment Earned	\$	556,085
Project Title	Integration of primary care and behavioral health services			

			3.a.i Scores	heet					
Domain	Component	Review Status	AVs Available	Net AVs Awarded	Percentage AV	Domain Funding % (DY4)	Domain Funding % (DY4, Q4)	Payment Available (\$)	Net Payment Earned (\$)
	Domain 1 Organizational	Complete	5.00	5.00	100%				
Domain 1	Project Implementation Speed	N/A	0.00	0.00	63%	20%	20%	20% 189,069	189,069
	Patient Engagement Speed	Complete	1.00	1.00	100%				
	Domain 1 Subtotal		6.00	6.00	100%	20%	20%	189,069	189,069
Domain 3	Domain 3 Pay for Reporting (P4R)	Complete	10.00	10.00	100%	10%	10%	94,534	94,534
Domain 5	Domain 3 Pay for Performance	complete	8.50	3.50	41%	70%	70%	661,741	272,481
	Domain 3 Subtotal		18.50	13.50	73%	80%	80%	756,275	367,016
	Total	Complete	24.50	19.50	80%	100%	100%	945,344	556,085

Total Project 3.a.i AVs Awarded: 19.5 out of 24.5

Domain 1 Project Milestones Project 3.a.i							
AV	AV Driving Project Requirement and Metric/Deliverable		Required Due Date	Committed Due Date	Milestone Status	Reviewer Status	AVs Awarded
		Module 1 - Major risks to implementation and mitigation strategies	Ongoing	N/A	In Process	Pass & Ongoing	N/A



Print Enter Reviewer Comment Module 2 - Project Implementation Speed N/A Pass & Ongoing Ongoing In Process 0.00 Enter Reviewer Comment Module 3 - Patient Engagement Speed Pass & Ongoing Ongoing N/A In Process 1 Enter Reviewer Comment Total 1.00

	Domain 1 Project Prescribed Milestones - Project 3.a.i Models 1, 2 and 3 Image: State of the sta								
Model	AV Driving	Project Requirement and Metric/Deliverable	Required Due Date	Committed Due Date	Milestone Status	Reviewer Status	AVs Awarded		
		1. Co-locate behavioral health services at primary care practice sites. All participating primary care practices must meet 2014 NCQA level 3 PCMH or Advance Primary Care Model standards by DY 3.	3/31/2018	3/31/2018	Completed	Fail	N/A		
		Enter Reviewer Comment							
		2. Develop collaborative evidence-based standards of care including medication management and care engagement process.	3/31/2017	3/31/2017	Completed	Pass & Complete	N/A		
3.a.i Model 1		Enter Reviewer Comment							

Save & Return

Achievement Value (AV) Scorecard DY4, Q4 January 1, 2019 - March 31, 2019 (Payment Quarter) NYU Langone Brooklyn PPS - Project 3.a.i

NEW YORK STATE Department of Health Medicaid Redesign Team



Save & Return

Print

New York State Department of Health Delivery System Reform Incentive Payment (DSRIP) Program

Achievement Value (AV) Scorecard DY4, Q4 January 1, 2019 - March 31, 2019 (Payment Quarter) NYU Langone Brooklyn PPS - Project 3.a.i

	 Conduct preventive care screenings, including behavioral health screenings (PHQ-2 or 9 for those screening positive, SBIRT) implemented for all patients to identify unmet needs. 		3/31/2018	3/31/2018	Completed	Fail	N/A		
		Enter		Comment					
		4. Use EHRs or other technical platforms to track all patients engaged in this project.	3/31/2017	3/31/2017	Completed	Pass & Complete	N/A		
		En	ter Reviewer	Comment					
9. Implement IMPACT Model at F		9. Implement IMPACT Model at Primary Care Sites.	3/31/2018	3/31/2018	Completed	Pass & Complete	N/A		
		Enter Reviewer Comment							
		10. Utilize IMPACT Model collaborative care standards, including developing coordinated evidence-based care standards and policies and procedures for care engagement.	3/31/2017	3/31/2017	Completed	Fail	N/A		
		Enter Reviewer Comment							
		11. Employ a trained Depression Care Manager meeting requirements of the IMPACT model.	3/31/2017	3/31/2017	Completed	Fail	N/A		
		Enter Reviewer Comment							
3.a.i Model 3		12. Designate a Psychiatrist meeting requirements of the IMPACT Model.	3/31/2017	3/31/2017	Completed	Fail	N/A		
		En	ter Reviewer	Comment					
		13. Measure outcomes as required in the IMPACT Model.	3/31/2018	3/31/2018	Completed	Fail	N/A		



Save & Return Achievement Value (AV) Scorecard DY4, Q4 January 1, 2019 - March 31, 2019 (Payment Quarter) NYU Langone Brooklyn PPS - Project 3.a.i Print Enter Reviewer Comment 14. Provide "stepped care" as required by the IMPACT Model. Pass & Complete 3/31/2018 3/31/2018 Completed N/A \bigcirc Enter Reviewer Comment 15. Use EHRs or other technical platforms to track all patients Pass & Complete 3/31/2017 3/31/2017 Completed N/A engaged in this project. Enter Reviewer Comment Total 0.00

	Domain 3 Pay for Performance and Pay for Reporting							
AV Driving	Measure	Reviewer Status	AVs Awarded					
	Adherence to Antipsychotic Medications for People with Schizophrenia	Pass & Ongoing	1					
			-					
	Antidepressant Medication Management - Effective Acute Phase Treatment	Pass & Ongoing	0.5					
	Antidepressant Medication Management - Effective Continuation Phase Treatment	Pass & Ongoing	0.5					
	Cardiovascular Monitoring for People with Cardiovascular Disease and Schizophrenia	Pass & Ongoing	1					



Save &	Return

Print

Achievement Value (AV) Scorecard DY4, Q4 January 1, 2019 - March 31, 2019 (Payment Quarter) NYU Langone Brooklyn PPS - Project 3.a.i

Diabetes Monitoring for People with Diabetes and Schizophrenia	Pass & Ongoing	1
Diabetes Screening for People with Schizophrenia or Bipolar Disease who are Using Antipsychotic Medication	Pass & Ongoing	1
Follow-up after hospitalization for Mental Illness - within 30 days	Pass & Ongoing	0.5
Follow-up after hospitalization for Mental Illness - within 7 days	Pass & Ongoing	0.5
Follow-up care for Children Prescribed ADHD Medications - Continuation Phase	Pass & Ongoing	0.5
Follow-up care for Children Prescribed ADHD Medications - Initiation Phase	Pass & Ongoing	0.5
Engagement of Alcohol and Other Drug Dependence Treatment (initiation and 2 visits within 44 days)	Pass & Ongoing	0.5
Initiation of Alcohol and Other Drug Dependence Treatment (1 visit within 14 days)	Pass & Ongoing	0.5



Save & Return		Achievement Value (AV) Scorecard DY4, Q4 January 1, 2019	
	Print	NYC	J Langone Brooklyn PPS
	Potentially Preventable Emerg	gency Department Visits (for persons with BH diagnosis) \pm	Pass & Ongoing
	Screening for Clinical Depress	ion and follow-up	Pass & Ongoing
		Total	

	Domain 3 Pay for Performance								
AV Driving	Measure	Reviewer Status	Avs						
	Adherence to Antipsychotic Medications for People with Schizophrenia	Pass & Ongoing	1						
	Antidepressant Medication Management - Effective Acute Phase Treatment	Pass & Ongoing	0.5						
	Antidepressant Medication Management - Effective Continuation Phase Treatment	N/A	N/A						
	Cardiovascular Monitoring for People with Cardiovascular Disease and Schizophrenia	N/A	N/A						
	Diabetes Monitoring for People with Diabetes and Schizophrenia	Fail	0						
	Diabetes Screening for People with Schizophrenia or Bipolar Disease who are Using Antipsychotic Medication	Pass & Ongoing	1						
	Follow-up after hospitalization for Mental Illness - within 30 days	Fail	0						
	Follow-up after hospitalization for Mental Illness - within 7 days	Fail	0						

vment Quarter) PS - Project 3.a.i

1

1

10.00



Save & Return Achievement Value (AV) Scorecard DY4, Q4 January 1, 2019 - March 31, 2019 (Pay.						
)	Print	NYU Langone Brooklyn PPS -	Project 3.a.i			
	Follow-up care for Children Prescribed ADHD Medications - Continuation Phase	Fail	0			
•	Follow-up care for Children Prescribed ADHD Medications - Initiation Phase Fail					
	Engagement of Alcohol and Other Drug Dependence Treatment (initiation and 2 visits within 44 days)	Fail	0			
	Initiation of Alcohol and Other Drug Dependence Treatment (1 visit within 14 days)	Fail	0			
	Potentially Preventable Emergency Department Visits (for persons with BH diagnosis) ±	Pass & Ongoing	1			
	Screening for Clinical Depression and follow-up	Fail	0			
	Total		3.50			



Save & Return Print Achievement Value (AV) Scorecard DY4, Q4 January 1, 2019 - March 31, 2019 (Payment Quarter) NYU Langone Brooklyn PPS - Project 3.c.i

	Project Snapshot	Payment Snapshot	
Project Domain	Clinical Improvement Projects (Domain 3)	DY4, Q4 Payment Available	\$ 1,207,696
Project ID	3.c.i	DY4, Q4 Payment Earned	\$ 876,172
Project Title	Evidence-based strategies for disease management in high risk/affected populations. (adult only)		

	3.c.i Scoresheet													
Domain	Component	Review Status	AVs Available	Net AVs Awarded	Percentage AV	Domain Funding % (DY4)	Domain Funding % (DY4, Q4)	Payment Available (\$)	Net Payment Earned (\$)					
	Domain 1 Organizational	Complete	5.00	5.00	100%	20% 12%								
Domain 1	Project Implementation Speed	N/A	0.00	0.00	0%		12%	142,082	142,082					
	Patient Engagement Speed	Complete	1.00	1.00	100%									
	Domain 1 Subtotal		6.00	6.00	100%	20%	12%	142,082	142,082					
Domain 3	Domain 3 Pay for Reporting (P4R)	Complete	6.00	6.00	100%	10%	6%	71,041	71,041					
Domain 5	Domain 3 Pay for Performance (P4P)	Complete	6.00	4.00	67%	70%	82%	994,573	663,049					
	Domain 2 Subtotal			10.00	83%	80%	88%	1,065,614	734,090					
	Total Complete			16.00	89%	100%	100%	1,207,696	876,172					

Total Project 3.c.i AVs Awarded: 16 out of 18

	Domain 1 Project Milestones Project 3.c.i								
AV Driving		Project Requirement and Metric/Deliverable	Required Due Date	Committed Due Date	Milestone Status	Reviewer Status	AVs Awarded		
		Module 1 - Major risks to implementation and mitigation strategies	Ongoing	N/A	In Process	Pass & Ongoing	N/A		


Achievement Value (AV) Scorecard DY4, Q4 January 1, 2019 - March 31, 2019 (Payment Quarter) NYU Langone Brooklyn PPS - Project 3.c.i

-	Enter Reviewer Comment							
	Module 2 - Project Implementation Speed	Ongoing	N/A	In Process	Pass & Ongoing	0.00		
	Enter Reviewer Comment							
	Module 3 - Patient Engagement Speed	Ongoing	N/A	In Process	Pass & Ongoing	1		
	Enter Reviewer Comment							
Total								


	Domain 1 Project Prescribed Milestones - Project 3.c.i							
AV Driving	Project Requirement and Metric/Deliverable	Committed Due Date	Milestone Status	Reviewer Status	AVs Awarded			
	1. Implement evidence-based best practices for disease management, specific to diabetes, in community and ambulatory care settings.	3/31/2018	Completed	Pass & Complete	N/A			
	Enter Reviewer Comment							
	2. Engage at least 80% of primary care providers within the PPS in the implementation of disease management evidence-based best practices.	3/31/2017	Completed	Pass & Ongoing	N/A			
	Enter Reviewer Comment							
•	3. Develop care coordination teams (including diabetes educators, nursing staff, behavioral health providers, pharmacy, community health workers, and Health Home care managers) to improve health literacy, patient self-efficacy, and patient self-management.	3/31/2017	Completed	Fail	N/A			
	Enter Reviewer Comment							
	4. Develop "hot spotting" strategies, in concert with Health Homes, to implement programs such as the Stanford Model for chronic diseases in high risk neighborhoods.	3/31/2017	Completed	Fail	N/A			



Save & Return
Print

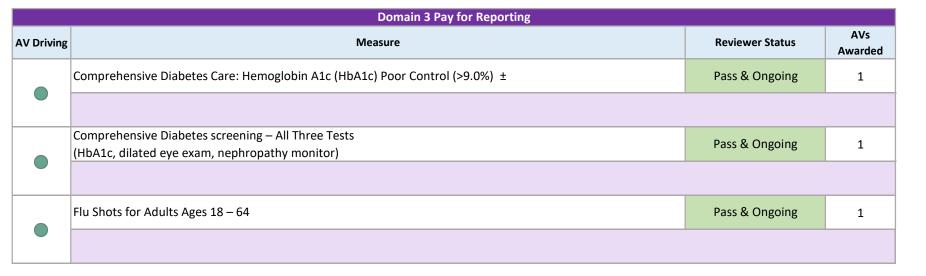


NYU Langone Brooklyn PPS - Project 3.c.i



Achievement Value (AV) Scorecard DY4, Q4 January 1, 2019 - March 31, 2019 (Payment Quarter)

	Enter Reviewer Comment							
	 5. Ensure coordination with the Medicaid Managed Care organizations serving the target population. 	3/31/2018	Completed	Pass & Complete	N/A			
	Enter Reviewer Commer	Enter Reviewer Comment						
•	6. Use EHRs or other technical platforms to track all patients engaged in this project.	3/31/2017	Completed	Pass & Complete	N/A			
	Enter Reviewer Comment							
	7. Meet Meaningful Use and PCMH Level 3 standards and/or APCM by the end of Demonstration Year 3 for EHR systems used by participating safety net providers.	3/31/2017	Completed	Fail	N/A			
	Enter Reviewer Comment							
Total								





Save & Return

Print



Save & Return Achievement Value (AV) Scorecard DY4, Q4 January 1, 2019) - March 31, 2019 (Paymo U Langone Brooklyn PPS -	
Print	o Lungone Brookiyn PPS	Project S.c.i
Health Literacy - Instructions Easy to Understand	Pass & Ongoing	0.3333333
Health Literacy - Describing How to Follow Instructions	Pass & Ongoing	0.3333333
Health Literacy - Explained What To Do If Illness Got Worse	Pass & Ongoing	0.3333333
Medical Assistance with Smoking and Tobacco Use Cessation - Advised to Quit	Pass & Ongoing	0.3333333
Medical Assistance with Smoking and Tobacco Use Cessation - Discussed Cessation Medication	Pass & Ongoing	0.3333333
Medical Assistance with Smoking and Tobacco Use Cessation - Discussed Cessation Strategies	Pass & Ongoing	0.3333333
Prevention Quality Indicator # 1 (DM Short term complication) ±	Pass & Ongoing	1
Total		6.00

Domain 3 Pay for Performance

Delivery System Reform Incentive Payment (DSRIP) Program

Achievement Value (AV) Scorecard DY4, Q4 January 1, 2019 - March 31, 2019 (Payment Quarter) NYU Langone Brooklyn PPS - Project 3.c.i

AV Driving	Measure	Reviewer Status	Avs Awardod
	Comprehensive Diabetes Care: Hemoglobin A1c (HbA1c) Poor Control (>9.0%) ±	Pass & Ongoing	1
	Comprehensive Diabetes screening – All Three Tests	Pass & Ongoing	1
	The Shiete feet Adulta Acces 10 - C4	Fail	0
	Flu Shots for Adults Ages 18 – 64	Fail	0
	Health Literacy - Instructions Easy to Understand	Pass & Ongoing	0.3333333
	Health Literacy - Describing How to Follow Instructions	Fail	0
	Health Literacy - Explained What To Do If Illness Got Worse	Fail	0
	Medical Assistance with Smoking and Tobacco Use Cessation - Advised to Quit	Pass & Ongoing	0.3333333
	Medical Assistance with Smoking and Tobacco Use Cessation - Discussed Cessation Medication	Fail	0
		1 dii	0
	Medical Assistance with Smoking and Tobacco Use Cessation - Discussed Cessation Strategies	Pass & Ongoing	0.3333333
	Prevention Quality Indicator # 1 (DM Short term complication) ±	Pass & Ongoing	1
	Total		4.00



Save & Return

Print



Save & Return Print Achievement Value (AV) Scorecard DY4, Q4 January 1, 2019 - March 31, 2019 (Payment Quarter) NYU Langone Brooklyn PPS - Project 3.d.ii

	Project Snapshot	Payment Snap	shot
Project Domain	Clinical Improvement Projects (Domain 3)	DY4, Q4 Payment Available	\$ 735,480
Project ID	3.d.ii	DY4, Q4 Payment Earned	\$ 582,255
Project Title	Expansion of asthma home-based self- management program		

			3.d.ii Scores	heet																	
Domain	Component	Review Status	AVs Available	Net AVs Awarded	Percentage AV	Domain Funding % (DY4)	Domain Funding % (DY4, Q4)	Payment Available (\$)	Net Payment Earned (\$)												
	Domain 1 Organizational	Complete	5.00	5.00	100%	20%	20%	20%													
Domain 1	Project Implementation Speed	N/A	0.00	0.00	0%				20%	147,096	122,580										
	Patient Engagement Speed	Complete	1.00	0.00	0%																
	Domain 1 Subtotal			5.00	83%	20%	20%	147,096	122,580												
Domain 3	Domain 3 Pay for Reporting (P4R)	Complete	4.00	4.00	100%	10%	10%	73,548	73,548												
Domain 5	Domain 3 Pay for Performance (P4P)	complete	4.00	3.00	75%	70%	70%	514,836	386,127												
	Domain 3 Subtotal		8.00	7.00	88%	80%	80%	588,384	459,675												
	Total Complete		14.00	12.00	86%	100%	100%	735,480	582,255												

Total Project 3.d.ii AVs Awarded: 12 out of 14

Domain 1 Project Milestones Project 3.d.ii								
AV Driving	Project Requirement and Metric/Deliverable	Required Due Date	Committed Due Date	Milestone Status	Reviewer Status	AVs Awarded		
	Module 1 - Major risks to implementation and mitigation strategies	Ongoing	N/A	In Process	Pass & Ongoing	N/A		



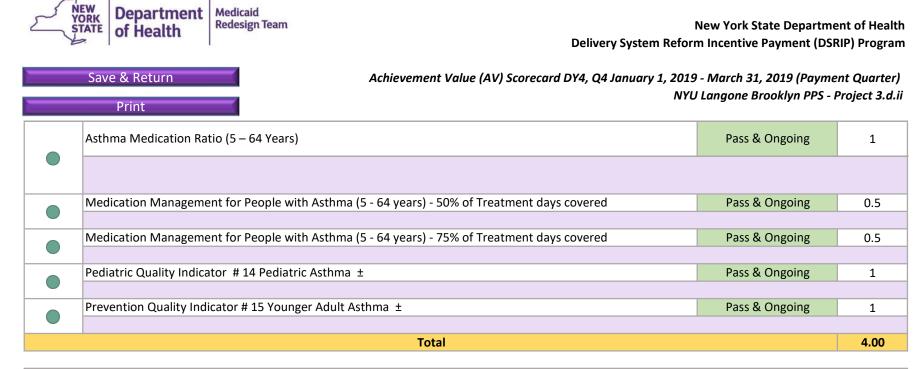
	Domain 1 Project Prescribed Milestones - Project 3.d.ii								
AV Driving	Project Requirement and Metric/Deliverable	Required Due Date	Committed Due Date	Milestone Status	Reviewer Status	AVs Awarded			
	1. Expand asthma home-based self-management program to include home environmental trigger reduction, self-monitoring, medication use, and medical follow-up.	3/31/2018	3/31/2018	Completed	Pass & Complete	N/A			
	Enter Reviewer Comment								
	 Establish procedures to provide, coordinate, or link the client to resources for evidence-based trigger reduction interventions. Specifically, change the patient's indoor environment to reduce exposure 	3/31/2017	3/31/2017	Completed	Pass & Complete	N/A			
	Enter Reviewer Comment								
	Develop and implement evidence-based asthma management guidelines.	3/31/2017	3/31/2017	Completed	Pass & Complete	N/A			
	Enter Reviewer Comment								

NYU Langone Brooklyn PPS - Project 3.d.ii



		AV) Scorecard	d DY4, Q4 Jar	-	- March 31, 2019 (Payme Langone Brooklyn PPS - I			
•	 Print 4. Implement training and asthma self-management education services, including basic facts about asthma, proper medication use, identification and avoidance of environmental exposures that worsen asthma, self-monitoring of asthma symptoms and asthma control, and using written asthma action plans. 	3/31/2017	3/31/2017	Completed	Pass & Complete	N/A		
	Enter Revie	wer Commer	nt					
	5. Ensure coordinated care for asthma patients includes social services and support.	3/31/2018	3/31/2018	Completed	Pass & Complete	N/A		
	Enter Reviewer Comment							
	6. Implement periodic follow-up services, particularly after ED or hospital visit occurs, to provide patients with root cause analysis of what happened and how to avoid future events.	3/31/2017	3/31/2017	Completed	Pass & Ongoing	N/A		
	Enter Reviewer Comment							
	7. Ensure communication, coordination, and continuity of care with Medicaid Managed Care plans, Health Home care managers, primary care providers, and specialty providers.	3/31/2018	3/31/2018	Completed	Pass & Complete	N/A		
-	Enter Reviewer Comment							
	8. Use EHRs or other technical platforms to track all patients engaged in this project.	3/31/2017	3/31/2017	Completed	Pass & Complete	N/A		
	Enter Reviewer Comment							
	Total					0.00		

Domain 3 Pay for Performance and Pay for Reporting						
AV Driving	Measure	Reviewer Status	AVs Awarded			



Domain 3 Pay for Performance and Pay for Reporting							
AV Driving	Measure	Reviewer Status	Avs				
	Asthma Medication Ratio (5 – 64 Years)	Fail	0				
	Medication Management for People with Asthma (5 - 64 years) - 50% of Treatment days covered	Pass & Ongoing	0.5				
	Medication Management for People with Asthma (5 - 64 years) - 75% of Treatment days covered	Pass & Ongoing	0.5				
	Pediatric Quality Indicator #14 Pediatric Asthma ±	Pass & Ongoing	1				
	Prevention Quality Indicator # 15 Younger Adult Asthma ±	Pass & Ongoing	1				
	Total		3.00				



Save & Return

Print

Achievement Value (AV) Scorecard DY4, Q4 January 1, 2019 - March 31, 2019 (Payment Quarter) NYU Langone Brooklyn PPS - Project 4.b.i

Project Snapshot					
Project Domain	Domain 4: Population-wide Projects: New York's				
Project ID	4.b.i				
	Promote Tobacco Use Cessation, especially among				
Project Title	low SES populations and those with poor mental				
	health				

	Payment Snapshot	
] [DY4, Q4 Payment Available	\$ 633,411
	DY4, Q4 Payment Earned	\$ 633,411

	4.b.i Scoresheet										
Domain	Component	Review Status	AVs Available	Net AVs Awarded	Percentage AV	Domain Funding % (DY4)	Domain Funding % (DY4, Q4)	Payment Available (\$)	Net Payment Earned (\$)		
	Domain 1 Organizational	Complete	5.00	5.00	100%	20%					
Domain 1	Project Implementation Speed	N/A	0.00	0.00	0%		20%	126,682	126,682		
	Patient Engagement Speed	N/A	0.00	0.00	0%						
	Domain 1 Subtotal				100%	20%	20%	126,682	126,682		
Domain 4	Domain 4 Pay for Reporting (P4R)	Complete	17.00	17.00	100%	80%	80%	506,728	506,728		
Domain 4	Domain 4 Pay for Performance (P4P) N/A		N/A	N/A	N/A	0%	0%	-	-		
	Domain 4 Subtotal			17.00	100%	80%	80%	506,728	506,728		
Total Complete			22.00	22.00	100%	100%	100%	633,411	633,411		

Total Project 4.b.i AVs Awarded: 22 out of 22

	Domain 4 Pay for Performance and Pay for Reporting - Project 4.b.i (all Milestones are P4R in DY2)						
AV Driving	Measure	Reviewer Status	AVs Awarded				
	Percentage of premature death (before age 65 years)	Pass & Ongoing	1				



Save & Return

New York State Department of Health Delivery System Reform Incentive Payment (DSRIP) Program

	YU Langone Brooklyn PPS -	Project 4.b.i
Print Enter Reviewer Comment		
Percentage of premature death (before age 65 years) – Ratio of Black non-Hispanics to White non-Hispanics	Pass & Ongoing	1
Enter Reviewer Comment		
Percentage of premature death (before age 65 years) – Ratio of Hispanics to White non-Hispanics	Pass & Ongoing	1
Enter Reviewer Comment		
Age-adjusted preventable hospitalizations rate per 10,000 - Aged 18+ years	Pass & Ongoing	1
Enter Reviewer Comment		
Age-adjusted preventable hospitalizations rate per 10,000 - Aged 18+ years – Ratio of Black non-Hispanics to White non-Hispanics	Pass & Ongoing	1
Enter Reviewer Comment		
Age-adjusted preventable hospitalizations rate per 10,000 - Aged 18+ years – Ratio of Hispanics to White non- Hispanics	Pass & Ongoing	1
Enter Reviewer Comment		
Percentage of adults with health insurance - Aged 18- 64 years	Pass & Ongoing	1
Enter Reviewer Comment		
Age-adjusted percentage of adults who have a regular health care provider - Aged 18+ years	Pass & Ongoing	1
Enter Reviewer Comment		

Achievement Value (AV) Scorecard DY4, Q4 January 1, 2019 - March 31, 2019 (Payment Quarter) NYU Lanaone Brooklvn PPS - Project 4.b.i



New York State Department of Health Delivery System Reform Incentive Payment (DSRIP) Program

Achievement Value (AV) Scorecard DY4, Q4 January 1, 2019 - March 31, 2019 (Payment Quarter) Save & Return NYU Langone Brooklyn PPS - Project 4.b.i Print Percentage of adults who are obese Pass & Ongoing 1 Enter Reviewer Comment Percentage of children and adolescents who are obese Pass & Ongoing 1 Enter Reviewer Comment Percentage of cigarette smoking among adults Pass & Ongoing 1 Enter Reviewer Comment Percentage of adults who receive a colorectal cancer screening based on the most recent guidelines - Aged 50-Pass & Ongoing 1 75 years Enter Reviewer Comment Asthma emergency department visit rate per 10,000 Pass & Ongoing 1 Enter Reviewer Comment Asthma emergency department visit rate per 10,000 - Aged 0-4 years Pass & Ongoing 1 Enter Reviewer Comment Age-adjusted heart attack hospitalization rate per 10,000 Pass & Ongoing 1 Enter Reviewer Comment Rate of hospitalizations for short-term complications of diabetes per 10,000 - Aged 6-17 years Pass & Ongoing 1

NY ST	EW DRK IATE of Health	Neucoign ream	New York State Departme n Incentive Payment (DSF				
Save & Return Achievement Value (AV) Scorecard DY4, Q4 January 1, 2019 - March 31, 2019 (Payment Qu NYU Langone Brooklyn PPS - Proje							
	Print						
		Enter Reviewer Comment					
	Rate of hospitalizations for short-term complications of diabetes per 10,000 – Aged 18+ years		Pass & Ongoing	1			
	Enter Reviewer Comment						
Total 1							



Save & Return Print Achievement Value (AV) Scorecard DY4, Q4 January 1, 2019 - March 31, 2019 (Payment Quarter) NYU Langone Brooklyn PPS - Project 4.c.ii

Project Snapshot			Payment Snapshot					
Project Domain	Domain 4: Population-wide Projects: New York's	1	DY4, Q4 Payment Available	\$		523,402		
Project ID	4.c.ii		DY4, Q4 Payment Earned	\$		523,402		
Project Title	Increase early access to, and retention in, HIV care							

	4.c.ii Scoresheet										
Domain	Component	Review Status	AVs Available	Net AVs Awarded	Percentage AV	Domain Funding % (DY4)	Domain Funding % (DY4, Q4)	Payment Available (\$)	Net Payment Earned (\$)		
	Domain 1 Organizational	Complete	5.00	5.00	100%	20%					
Domain 1	Project Implementation Speed	N/A	0.00	0.00	0%		20%	104,680	104,680		
	Patient Engagement Speed	N/A	0.00	0.00	0%						
	Domain 1 Subtotal		5.00	5.00	100%	20%	20%	104,680	104,680		
Domain 4	Domain 4 Pay for Reporting (P4R)	Complete	11.00	11.00	100%	80%	80%	418,722	418,722		
Domain 4	Domain 4 Pay for Performance (P4P) N/A		N/A	N/A	N/A	0%	0%	-	-		
	Domain 4 Subtotal			11.00	100%	80%	80%	418,722	418,722		
Total Complete			16.00	16.00	100%	100%	100%	523,402	523,402		

Total Project 4.c.ii AVs Awarded: 16 out of 16

	Domain 4 Pay for Performance and Pay for Reporting - Project 4.c.ii (all Milestones are P4R in DY2)						
AV	Driving	Measure	Reviewer Status	AVs Awarded			
		Age-adjusted preventable hospitalizations rate per 10,000 - Aged 18+ years – Ratio of Hispanics to White non- Hispanics	Pass & Ongoing	1			



	Save & Return Achievement Value (AV) Scorecard DY4, Q4 January 1, 2	019 - March 31, 2019 (Payme NYU Langone Brooklyn PPS - J	
-	Print		-
	Enter Reviewer Comment		
	Newly diagnosed HIV case rate per 100,000	Pass & Ongoing	1
	Enter Reviewer Comment		
	Newly diagnosed HIV case rate per 100,000—Difference in rates (Black and White) of new HIV diagnoses	Pass & Ongoing	1
	Enter Reviewer Comment		
	Newly diagnosed HIV case rate per 100,000—Difference in rates (Hispanic and White) of new HIV diagnoses	Pass & Ongoing	1
	Enter Reviewer Comment		
	Percentage of adults with health insurance - Aged 18- 64 years	Pass & Ongoing	1
	Enter Reviewer Comment		
	Percentage of premature death (before age 65 years)	Pass & Ongoing	1
	Enter Reviewer Comment		
	Percentage of premature death (before age 65 years) – Ratio of Black non-Hispanics to White non-Hispanics	Pass & Ongoing	1
	Enter Reviewer Comment		
	Percentage of premature death (before age 65 years) – Ratio of Hispanics to White non-Hispanics	Pass & Ongoing	1
	Enter Reviewer Comment		



j.	Save & Return	- March 31, 2019 (Payme		
	Print	NYL	J Langone Brooklyn PPS - I	Project 4.c.i
•	Age-adjusted percentage of a	dults who have a regular health care provider - Aged 18+ years	Pass & Ongoing	1
		Enter Reviewer Comment		
	Age-adjusted preventable hos	spitalizations rate per 10,000 - Aged 18+ years	Pass & Ongoing	1
		Enter Reviewer Comment		
•	Age-adjusted preventable hose White non-Hispanics	spitalizations rate per 10,000 - Aged 18+ years – Ratio of Black non-Hispanics to	Pass & Ongoing	1
	Enter Reviewer Comment			
		Total		11.00