

Achievement Value (AV) Scorecard Westchester Medical Center

	General Instructions	
Step	Description/Link	Image
1. Enable Content	Click "Enable Content" at the top of the screen to enable macros.	SECURITY WARNING Macros have been disabled. Enable Content
2. Review AV Scorecard Overview	The AV scorecard Overview is a summary of the report	Click to Access AV Scorecard Overview

	Functionality	
Step	Description/Link	Image
1. Print	All tabs include a print button in the upper left hand corner. The AV Scorecard Overview tab also includes a "Print All" button which will print all relevany reports.	Print All
Access Detailed Project Reports and return to AV Scorecard Overview	The AV Scorecard Overview tab is the landing page from which detailed project reports can be viewed. From the AV Scorecard Overview" click the relevant project button to access the project tab. From the project tab click "Save and Return" to access the AV Scorecard Overview	Project Link (click on the purple link below to access each belowfulstay project report) Domain I = Organizational [All Projects] AV Adjustments (column f) 2.81 2.81 2.81 2.81 2.84 2.84 2.84 2.84
3. Show or Hide reviewer comments	Each project tab includes a Show/Hide Reviewer Comments button on the left hand side of the screen. Click "Show Reviewer Comments" to show comments and "Hide Reviewer Comments" to hide comments.	Hide Reviewer Comments



Print Summary

Print All

Achievement Value (AV) Scorecard Westchester Medical Center

	PPS Information
Quarter	DY4, Q4 January 1, 2019 - March 31, 2019 (Payment Quarter)
PPS	Westchester Medical Center
PPS Number	21

A	Achievement V	/alue (AV) Sco	recard Summa	ary			
Project Link (click on the purple link below to access		AV [Data		Payment Data		
each individual project report)	AVs Available	AVs Awarded	AV Adjustment	Net AVs Awarded	DY4, Q4 Payment Available	DY4, Q4 Payment Earned	
Domain I Organizational (All Projects)	5.00	5.00	0.00	5.00		nds are embedded oject's payment	
2.a.i	20.00	16.00	0.00	16.00	\$ 3,966,973	\$ 2,824,485	
2.a.iii	21.00	17.00	0.00	17.00	\$ 3,258,585	\$ 2,320,112	
2.a.iv	22.00	18.00	0.00	18.00	\$ 3,825,295	\$ 2,723,610	
2.b.iv	21.00	17.00	0.00	17.00	\$ 3,046,068	\$ 2,168,801	
2.d.i	14.00	9.25	0.00	9.25	\$ 3,526,498	\$ 1,028,562	
3.a.i	25.00	21.50	0.00	21.50	\$ 2,731,147	\$ 1,987,668	
3.a.ii	25.00	21.50	0.00	21.50	\$ 2,621,036	\$ 1,907,531	
3.c.i	18.00	17.33	0.00	17.33	\$ 3,612,779	\$ 3,282,198	
3.d.iii	14.00	11.00	0.00	11.00	\$ 2,196,003	\$ 1,354,202	



Print Summary Print All					A		(AV) Scorecard Medical Center
4.b.i	22.00	22.00	0.00	22.00	\$	1,629,292	\$ 1,629,292
4.b.ii	22.00	22.00	0.00	22.00	\$	1,204,260	\$ 1,204,260
AV Adjustments (Column F)							
Total	224.00	192.58	0.00	192.58	\$	31,617,935	\$ 22,430,721



Save & Return

Print

Do	main I Organizati	onal Scoresheet	:			
Domain I Organizational	Review Status	AVs Available	AVs Awarded	Adjustments	Net AVs	AV
Workforce Strategy	Complete	1.00	1.00	0.00	1.00	100%
Section 01 - Budget	Complete	1.00	1.00	0.00	1.00	100%
Section 02 - Governance	Complete	1.00	1.00	0.00	1.00	100%
Section 03 - Financial Sustainability	Complete	1.00	1.00	0.00	1.00	100%
Section 04 - Cultural Competency & Health Literacy	Complete	1.00	1.00	0.00	1.00	100%
Section 05 - IT Systems and Processes	Complete	N/A	N/A	N/A	N/A	N/A
Section 06 - Performance Reporting	Complete	N/A	N/A	N/A	N/A	N/A
Section 07 - Practitioner Engagement	Complete	N/A	N/A	N/A	N/A	N/A
Section 08 - Population Health Management	Complete	N/A	N/A	N/A	N/A	N/A
Section 09 - Clinical Integration	Complete	N/A	N/A	N/A	N/A	N/A
Section 10 - General Project Reporting	Complete	N/A	N/A	N/A	N/A	N/A

		Workforce S	Strategy		
			ı	1	
Workforce Strategy	Workforce Strategy Spending (Baseline)	Ongoing	N/A	Completed	
Budget Updates					



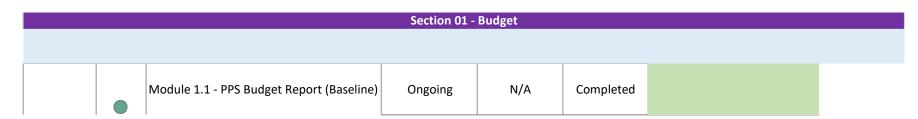
	 *				
	Define target workforce state (in line with DSRIP program's goals)	N/A	N/A	In Process	Pass & Ongoing
	Create a workforce transition roadmap for achieving defined target workforce	12/31/2016	N/A	Completed	Pass & Complete
Additional	3. Perform detailed gap analysis between current state assessment of workforce	3/31/2017	N/A	Completed	Pass & Complete
Workforce Strategy	and projected future state		,	,	·
Budget Updates					
(non AV-	4. Produce a compensation and benefit analysis, covering impacts on both				
driving)	retrained and redeployed staff, as well as new hires, particularly focusing on full and	6/30/2016	N/A	Completed	Pass & Complete
	partial placements				
			I		
	5. Develop training strategy	3/31/2017	N/A	Completed	Pass & Complete
	Major Risks to Implementation & Risk Mitigation Strategies	N/A	N/A	In Process	Pass & Ongoing



Save & Return

Print

_	•	Major Dependencies on Organizational Workstreams	N/A	N/A	In Process	
dditional	•	Roles and Responsibilities	N/A	N/A	In Process	
orkforce rategy opic Areas	•	Key Stakeholders	N/A	N/A	In Process	N/A
_	•	IT Expectations	N/A	N/A	In Process	
	•	Progress Reporting	N/A	N/A	In Process	





Save & Return Achievement Value (AV) Scorecard DY4, Q4 January 1, 2019 - March 31, 2019 (Payment Westchester Medical Center - Domain 1 Organizational AVs Print Module 1.2 - PPS Budget Report (Quarterly Ongoing N/A In Process Quarterly Project Reports, Module 1.3 - PPS Flow of Funds (Baseline) Ongoing N/A Completed Project 1 **Budget** and Flow of **Quarterly Progress Reports** N/A N/A In Process Section 02 - Governance 1. Finalize governance structure and sub-N/A 9/30/2016 Completed committee structure 2. Establish a clinical governance structure, including clinical quality 12/31/2015 N/A Completed Governance Structure committees for each DSRIP project



Updates						
•		3. Finalize bylaws and policies or Committee Guidelines where applicable	9/30/2015	N/A	Completed	Pass & Complete
Governance Process		4. Establish governance structure reporting and monitoring processes	12/31/2015	N/A	Completed	Pass & Complete
Update						
	•	5. Finalize community engagement plan, including communications with the public and non-provider organizations (e.g. schools, churches, homeless services,	6/30/2016	N/A	Completed	Pass & Complete
		6. Finalize partnership agreements or contracts with CBOs	3/31/2016	N/A	Completed	Pass & Complete
Additional -						
Governance Milestones (non AV- driving)	•	7. Finalize agency coordination plan aimed at engaging appropriate public sector agencies at state and local levels (e.g. local departments of health and	12/31/2016	N/A	Completed	Pass & Complete
unving						
		8. Finalize workforce communication and engagement plan	3/31/2017	N/A	Completed	Pass & Complete

Save & Return

Print

	9. Inclusion of CBOs in PPS Implementation	3/31/2016	N/A	Completed	
	Major Risks to Implementation & Risk Mitigation Strategies	N/A	N/A	In Process	
	Major Dependencies on Organizational Workstreams	N/A	N/A	In Process	
	Roles and Responsibilities	N/A	N/A	In Process	
dditional overnance –					
opic Areas	Key Stakeholders	N/A	N/A	In Process	
	IT Expectations	N/A	N/A	In Process	
	Progress Reporting	N/A	N/A	In Process	



Print

Process Measure	AV Driving	Milestone	Required Due Date	Committed Due Date	Milestone Status	Reviewer Status
		1. Finalize PPS finance structure, including reporting structure	12/31/2015	N/A	Completed	Pass & Complete
		2. Perform network financial health current state assessment and develop financial sustainability strategy to address key issues.	3/31/2016	N/A	Completed	Pass & Complete
Financial						
Stability Update		3. Finalize Compliance Plan consistent with New York State Social Services Law 363-d	12/31/2015	N/A	Completed	Pass & Complete
		4. Develop a Value Based Needs Assessment "VNA"	3/31/2017	N/A	Completed	Pass & Complete
		Major Risks to Implementation & Risk Mitigation Strategies	N/A	N/A	In Process	Pass & Ongoing
		Major Dependencies on Organizational Workstreams	N/A	N/A	In Process	Pass & Ongoing



	Print								
		Roles and Responsibilities	N/A	N/A	In Process	Pass & Ongoing			
Additional Financial Stability Topic Areas							N/A		
		Key Stakeholders	N/A	N/A	In Process	Pass & Ongoing	IN/F		
		IT Expectations	N/A	N/A	In Process	Pass & Ongoing			
	•	Progress Reporting	N/A	N/A	In Process	Pass & Ongoing			
	Total								

		Section 04	- Cultural Compe	tency & Health	Literacy		
Process Measure	AV Driving	Milestone	Required Due Date	Committed Due Date	Milestone Status	Reviewer Status	AV Awarded
		1. Finalize cultural competency / health literacy strategy.	12/31/2015	N/A	Completed	Pass & Complete	
Cultural Competency /Health Literacy		2. Develop a training strategy focused on addressing the drivers of health disparities (beyond the availability of language-appropriate material).	6/30/2016	N/A	Completed	Pass & Complete	1



Save & Return

Achievement Value (AV) Scorecard DY4, Q4 January 1, 2019 - March 31, 2019 (Payment Westchester Medical Center - Domain 1 Organizational AVs

	Print						
		Major Risks to Implementation & Risk Mitigation Strategies	N/A	N/A	In Process		
		Major Dependencies on Organizational Workstreams	N/A	N/A	In Process		
lditional		Roles and Responsibilities	N/A	N/A	In Process		
ultural ompetency							
lealth teracy		Key Stakeholders	N/A	N/A	In Process		,
pic Areas			I				
		IT Expectations	N/A	N/A	In Process		
			I				
		Progress Reporting	N/A	N/A	In Process		

Section 05 - IT Systems and Processes



	•	1. Perform current state assessment of IT capabilities across network, identifying any critical gaps, including readiness for data sharing and the implementation of interoperable IT platform(s).	12/31/2016	N/A	Complete	Pass & Complete	
		Develop an IT Change Management					
		Strategy.	12/31/2016	N/A	Complete	Pass & Complete	
IT Systems and Processes		3. Develop roadmap to achieving clinical data sharing and interoperable systems across PPS network	12/31/2016	N/A	Complete	Pass & Complete	N/A
		Develop a specific plan for engaging					
		attributed members in Qualifying Entities	12/31/2016	N/A	Complete	Pass & Complete	
		5. Develop a data security and confidentiality plan.	6/30/2016	N/A	Complete	Pass & Complete	
		Major Risks to Implementation & Risk Mitigation Strategies	N/A	N/A	In Process	Pass & Ongoing	
		Major Dependencies on Organizational Workstreams	N/A	N/A	In Process	Pass & Ongoing	



	Print				westcnester N	Aedical Center - Domain 1 Orga	inizationai AV
Additional							
IT Systems and		Roles and Responsibilities	N/A	N/A	In Process	Pass & Ongoing	N/A
Processes Topic Areas							IN/A
Topic Areas		Key Stakeholders	N/A	N/A	In Process	Pass & Ongoing	
		Progress Reporting	N/A	N/A	In Process	Pass & Ongoing	
			Total				0

		Sec	tion 06 - Perform	nance Reporting			
Process Measure	AV Driving	Milestone	Required Due Date	Committed Due Date	Milestone Status	Reviewer Status	AV Awarded
		Establish reporting structure for PPS-wide performance reporting and communication.	9/30/2016	N/A	Completed	Pass & Complete	N/A
Performanc e Reporting		2. Develop training program for organizations and individuals throughout the network, focused on clinical quality and performance reporting.	6/30/2016	N/A	Completed	Pass & Complete	N/A



Achievement Value (AV) Scorecard DY4, Q4 January 1, 2019 - March 31, 2019 (Payment Westchester Medical Center - Domain 1 Organizational AVs

	Major Risks to Implementation & Risk Mitigation Strategies	N/A	N/A	In Process	
_					
	Major Dependencies on Organizational Workstreams	N/A	N/A	In Process	
-	Dalas and Danas aribilities	N1/A	N1/A	La Durana	
Additional	Roles and Responsibilities	N/A	N/A	In Process	
Performanc e Reporting Topic Areas	Key Stakeholders	N/A	N/A	In Process	IV/A
				ı	
	IT Expectations	N/A	N/A	In Process	
_				I	
	Progress Reporting	N/A	N/A	In Process	

1. Develop Practitioners communication and engagement plan. 3/31/2016 N/A Completed



Print

Practitioner Engagement	•	2. Develop training / education plan targeting practioners and other professional groups, designed to educate them about the DSRIP program and your PPS-specific quality improvement agenda.	6/30/2016	N/A	Completed	Pass & Complete	N/A
	•	Major Risks to Implementation & Risk Mitigation Strategies	N/A	N/A	In Process	Pass & Ongoing	
	•	Major Dependencies on Organizational Workstreams	N/A	N/A	In Process	Pass & Ongoing	
Additional	•	Roles and Responsibilities	N/A	N/A	In Process	Pass & Ongoing	
Practitioner Engagement Topic Areas	•	Key Stakeholders	N/A	N/A	In Process	Pass & Ongoing	IV/A
	•	IT Expectations	N/A	N/A	In Process	Pass & Ongoing	
		Progress Reporting	N/A	N/A	In Process	Pass & Ongoing	



Save &	Return

Achievement Value (AV) Scorecard DY4, Q4 January 1, 2019 - March 31, 2019 (Payment Westchester Medical Center - Domain 1 Organizational AVs

Section 08 - Population Health Management 1. Develop population health N/A N/A In Process management roadmap. NI/A Population Health 2. Finalize PPS-wide bed reduction plan. N/A N/A In Process NI/A Major Risks to Implementation & Risk N/A N/A In Process Mitigation Strategies Major Dependencies on Organizational N/A N/A In Process Workstreams N/A Roles and Responsibilities N/A In Process Additional Population IN/M Health Topic Key Stakeholders N/A N/A In Process Areas



Print				Westchester I	Medical Center - Domain 1 Orgo
	IT Expectations	N/A	N/A	In Process	Pass & Ongoing
	Progress Reporting	N/A	N/A	In Process	Pass & Ongoing
		Total			

			Section 09 - Clinic	al Integration							
Process Measure	AV Driving	Milestone	Required Due Date	Committed Due Date	Milestone Status	Reviewer Status	AV Awarded				
		Perform a clinical integration 'needs assessment'.	12/31/2016	N/A	Completed	Pass & Complete	NI/A				
Clinical	inical						N/A				
Integration		2. Develop a Clinical Integration strategy.	12/31/2016	N/A	Completed	Pass & Complete	N/A				
							IN/A				
		Major Risks to Implementation & Risk Mitigation Strategies	N/A	N/A	In Process	Pass & Ongoing					
		Major Dependencies on Organizational Workstreams	N/A	N/A	In Process	Pass & Ongoing					
		Roles and Responsibilities	N/A	N/A	In Process	Pass & Ongoing					



Save & Return

	Print				Westchester I	Medical Center - Domain 1 Orga	inizational AVs
Additional Clinical							
Integration Topic Areas		Key Stakeholders	N/A	N/A	In Process	Pass & Ongoing	N/A
		IT Expectations	N/A	N/A	In Process	Pass & Ongoing	
		Progress Reporting	N/A	N/A	In Process	Pass & Ongoing	
			Total				0



Save & Return

Print	

AV Adjustment Scoresheet								
	Projects		Total Total AVs		Awarded	Adjusted	Net AVs Awarded	
Adjustment			Available	Net	Percentage		Net	Percentage AV
	Project	Selected	Available	Awarded	AV	Avs	Awarded	reiteillage AV
Organizational Adjustments (applied to all projects)	5.00	11.00	55.00	55.00	100%	0.00	55.00	100%
Project Adjustments (applied to one project only)	Various	11.00	169.00	137.58	81%	0.00	137.58	81%
Total			224.00	192.58	86%	0.00	192.58	86%

Hide	e Reviewer Comments	Organizational	Project Adjustments					
	No AV Adjustments							
	Please note that there are no AV adjustments for Westchester Medical Center in DY2, Q1							



Print

Achievement Value (AV) Scorecard DY4, Q4 January 1, 2019 - March 31, 2019 (Payment Quarter)

Westchester Medical Center - Project 2.a.i

Project Snapshot						

Payment Snapshot	
DY4, Q4 Payment Available	\$ 3,966,973
DY4, Q4 Payment Earned	\$ 2,824,485

			2.a.i Scores	heet									
Domain	Component	Review Status	AVs Available	Net AVs Awarded	Percentage AV	Domain Funding % (DY4)	Domain Funding % (DY4, Q4)	Payment Available (\$)	Net Payment Earned (\$)				
	Domain 1 Organizational	Complete	5.00	5.00	100%	20%							
Domain 1	Project Implementation Speed	N/A	0.00	0.00	0%		20%	793,395	793,395				
	Patient Engagement Speed	N/A	0.00	0.00	0%								
	Domain 1 Subtotal		5.00	5.00	100%	20%	20%	793,395	793,395				
Domain 2	Domain 2 Pay for Reporting (P4R)	Complete	5.00	5.00	100%	8%	8%	317,358	317,358				
Domain 2	Domain 2 Pay for Performance (P4P)	Complete	10.00	6.00	60%	72%	72%	2,856,220	1,713,732				
	Domain 2 Subtotal			11.00	73%	80%	80%	3,173,578	2,031,090				
	Total	Complete	20.00	16.00	80%	100%	100%	3,966,973	2,824,485				

Total Project 2.a.i AVs Awarded: 16 out of 20

Hide Reviewer Comments

	Domain 1 Project Milestones Project 2.a.i							
AV Driving	Project Requirement and Metric/Deliverable	Required Due Date	Committed Due Date	Milestone Status	Reviewer Status	AVs Awarded		
	Module 1 - Major risks to implementation and mitigation strategies	Ongoing	N/A		Pass & Ongoing	N/A		
	Enter Reviewer Comment							

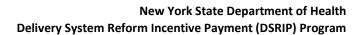


	Module 2 - Project Implementation Speed	Ongoing	N/A	In Process	Pass & Ongoing	0.00	
	Enter Reviewer Comment						
Total						0.00	

	Domain 1 Project Prescribed N	lilestones P	roject 2.a.i					
AV Driving	Project Requirement and Metric/Deliverable	Required Due Date	Committed Due Date	Milestone Status	Reviewer Status	AVs Awarded		
	1. All PPS providers must be included in the Integrated Delivery System.							
	The IDS should include all medical, behavioral, post-acute, long-term							
	care, and community-based service providers within the PPS network;	3/31/2018	3/31/2018	Completed	Pass & Complete	N/A		
	additionally, the IDS structure must include payers and social service							
	organizations, as necessary to support its strategy.							
	Enter Revie	wer Commer	nt					
	2. Utilize partnering HH and ACO population health management							
	systems and capabilities to implement the PPS' strategy towards evolving	3/31/2017	3/31/2017	Completed	Pass & Complete	N/A		
	into an IDS.							
	Enter Reviewer Comment							
	3. Ensure patients receive appropriate health care and community							
	support, including medical and behavioral health, post-acute care, long	3/31/2017	3/31/2017	Completed	Pass & Complete	N/A		
	term care and public health services.							
	Enter Revie	wer Commer	nt					
	4. Ensure that all PPS safety net providers are actively sharing EHR							
	systems with local health information exchange/RHIO/SHIN-NY and							
	sharing health information among clinical partners, including directed	3/31/2018	3/31/2018	Completed	Pass & Complete			
	exchange (secure messaging), alerts and patient record look up, by the							
	end of Demonstration Year (DY) 3.							




Enter Revie	wer Commer	nt					
5. Ensure that EHR systems used by participating safety net providers meet Meaningful Use and PCMH Level 3 standards and/or APCM by the end of Demonstration Year 3.	3/31/2018	3/31/2018	Completed	Pass & Complete	N/A		
Enter Revie	wer Commer	nt					
6. Perform population health management by actively using EHRs and other IT platforms, including use of targeted patient registries, for all participating safety net providers.	3/31/2018	3/31/2018	Completed	Pass & Complete	N/A		
Enter Revie	wer Commer	nt					
7. Achieve 2014 Level 3 PCMH primary care certification and/or meet state-determined criteria for Advanced Primary Care Models for all participating PCPs, expand access to primary care providers, and meet EHR Meaningful Use standards by the end of DY 3.	3/31/2018	3/31/2018	Completed	Fail	N/A		
Enter Reviewer Comment							
8. Contract with Medicaid Managed Care Organizations and other payers, as appropriate, as an integrated system and establish value-based payment arrangements.			In Process	Pass & Ongoing	N/A		
Enter Revie	wer Commer	nt					
9. Establish monthly meetings with Medicaid MCOs to discuss utilization trends, performance issues, and payment reform.	3/31/2017	3/31/2017	Completed	Pass & Complete	N/A		
Enter Revie	wer Commer	nt					
10. Re-enforce the transition towards value-based payment reform by aligning provider compensation to patient outcomes.	3/31/2018	3/31/2018	Completed	Fail	N/A		
Enter Reviewer Comment							





11. Engage patients in the integrated delivery system through outreach and navigation activities, leveraging community health workers, peers, and culturally competent community-based organizations, as	3/31/2018	3/31/2018	Completed	Pass & Complete	N/A

	Domain 2 Pay for Reporting		
AV Driving	Measure	Reviewer Status	AVs Awarded
	Medicaid Spending on ER and Inpatient Services ±		1
			1
	Enter Reviewer Comment		
	Percent of eligible providers with participating agreements with RHIOs, meeting Meaningful Use criteria and able to participate in bidirectional exchange		1
			1
			1





Domain 2 Pay for Performance	
	_
Adult Access to Preventive or Ambulatory Care - 20 to 44 years	0
	0
	0
	1
	0
	0
	0
	U
	0
	1
	1
	0
	1
	1
	1
	0



Save & Return

Time		
Primary Care - Length of Relationship - Q3		0.5
Enter Reviewer Comment		
	Pass & Ongoing	0.5
Enter Reviewer Comment		
Total		6.00



Print

Achievement Value (AV) Scorecard DY4, Q4 January 1, 2019 - March 31, 2019 (Payment Quarter)

Westchester Medical Center - Project 2.a.iii

Project Snapshot				
Project Domain System Transformation Projects (Domain 2)				
Project ID 2.a.iii				
	Health Home At-Risk Intervention Program:			
Project Title	Proactive management of higher risk patients not			
	currently eligible for Health Homes through access			

Payment Snapshot	
DY4, Q4 Payment Available	\$ 3,258,585
DY4, Q4 Payment Earned	\$ 2,320,112

	2.a.iii Scoresheet												
Domain	Component	Review Status	AVs Available	Net AVs Awarded	Percentage AV	Domain Funding % (DY4)	Domain Funding % (DY4, Q4)	Payment Available (\$)	Net Payment Earned (\$)				
	Domain 1 Organizational	Complete	5.00	5.00	100%	20%							
Domain 1	Project Implementation Speed	N/A	0.00	0.00	0%		20%	651,717	651,717				
	Patient Engagement Speed	Complete	1.00	1.00	100%								
	Domain 1 Subtotal		6.00	6.00	100%	20%	20%	651,717	651,717				
Domain 2	Domain 2 Pay for Reporting (P4R)	Complete	5.00	5.00	100%	8%	8%	260,687	260,687				
Domain 2	Domain 2 Pay for Performance (P4P)	Complete	10.00	6.00	60%	72%	72%	2,346,181	1,407,709				
	Domain 2 Subtotal			11.00	73%	80%	80%	2,606,868	1,668,395				
	Total	Complete	21.00	17.00	81%	100%	100%	3,258,585	2,320,112				

Total Project 2.a.iii AVs Awarded: 17 out of 21

Hide Reviewer Comments

Domain 1 Project Milestones Project 2.a.iii						
AV Driving	Project Requirement and Metric/Deliverable	Required Due Date	Committed Due Date	Milestone Status	Reviewer Status	AVs Awarded
	Module 1 - Major risks to implementation and mitigation strategies	Ongoing	N/A	Completed	Pass & Ongoing	N/A



Save & Return

Print	chester Medical Center - P	roject 2.a.iii
Enter Reviewer Comment		
	Pass & Ongoing	0.00
Enter Reviewer Comment		
	Pass & Ongoing	1
Enter Reviewer Comment		
Total		1.00

	Domain 1 Project Prescribed M	ilestones - Pr	oject 2.a.iii			
AV Driving	Project Requirement and Metric/Deliverable	Required Due Date	Committed Due Date	Milestone Status	Reviewer Status	AVs Awarded
	1. Develop a Health Home At-Risk Intervention Program, utilizing participating HHs as well as PCMH/APC PCPs in care coordination within the program.		3/31/2017	Completed	Pass & Complete	N/A
	Enter Revie	wer Commen	nt			
	2. Ensure all primary care providers participating in the project meet NCQA (2011) accredited Patient Centered Medical Home, Level 3 standards and will achieve NCQA 2014 Level 3 PCMH and/or Advanced Primary Care accreditation by Demonstration Year (DY) 3.	3/31/2018	3/31/2018	Completed	Fail	N/A
	Enter Revie	wer Commen	nt			
	3. Ensure that all participating safety net providers are actively sharing EHR systems with local health information exchange/RHIO/SHIN-NY and sharing health information among clinical partners, including direct exchange (secure messaging), alerts and patient record look up.	3/31/2018	3/31/2018	Completed	Pass & Complete	



Print

Enter Revie	wer Commen	nt			
4. Ensure that EHR systems used by participating safety net providers meet Meaningful Use and PCMH Level 3 standards and/or APCM.	3/31/2018	3/31/2018	Completed	Fail	N/A
Enter Revie	wer Commen	nt			
5. Perform population health management by actively using EHRs and other IT platforms, including use of targeted patient registries, for all participating safety net providers.	3/31/2018	3/31/2018	Completed	Pass & Complete	N/A
Enter Revie	wer Commen	nt			
6. Develop a comprehensive care management plan for each patient to engage him/her in care and to reduce patient risk factors.	3/31/2018	3/31/2018	Completed	Pass & Complete	N/A
Enter Revie	wer Commen	nt			
7. Establish partnerships between primary care providers and the local Health Home for care management services. This plan should clearly delineate roles and responsibilities for both parties.	3/31/2017	3/31/2017	Completed	Pass & Complete	N/A
Enter Revie	wer Commen	nt			
8. Establish partnerships between the primary care providers, in concert with the Health Home, with network resources for needed services. Where necessary, the provider will work with local government units (such as SPOAs and public health departments).	3/31/2017	3/31/2017	Completed	Pass & Complete	N/A
Enter Revie	wer Commen	nt			
9. Implement evidence-based practice guidelines to address risk factor reduction as well as to ensure appropriate management of chronic diseases. Develop educational materials consistent with cultural and linguistic needs of the population.	3/31/2017	3/31/2017	Completed	Pass & Complete	N/A



Save & Return	
---------------	--

Print

	Domain 2 Pay for Reporting		
AV Driving	Measure	Reviewer Status	AVs Awarded
	Medicaid Spending on ER and Inpatient Services ±		1
			1
	Enter Reviewer Comment		
	Percent of eligible providers with participating agreements with RHIOs, meeting Meaningful Use criteria and able to participate in bidirectional exchange		1
			1
			1



Save & Return

Achievement Value (AV) Scorecard DY4, Q4 January 1, 2019 - March 31, 2019 (Payment Quarter)

Westchester Medical Center - Project 2.a.iii

Print

Domain 2 Pay for Performance



Print

Achievement Value (AV) Scorecard DY4, Q4 January 1, 2019 - March 31, 2019 (Payment Quarter)

Westchester Medical Center - Project 2.a.iv

	Project Snapshot				
Project Domain System Transformation Projects (Domain 2)					
Project ID 2.a.iv					
Project Title	Create a medical village using existing hospital infrastructure				

Payment Snapshot	
DY4, Q4 Payment Available	\$ 3,825,295
DY4, Q4 Payment Earned	\$ 2,723,610

	2.a.iv Scoresheet								
Domain	Component	Review Status	AVs Available	Net AVs Awarded	Percentage AV	Domain Funding % (DY4)	Domain Funding % (DY4, Q4)	Payment Available (\$)	Net Payment Earned (\$)
	Domain 1 Organizational	Complete	5.00	5.00	100%	20%	20%	765,059	765,059
Domain 1	Project Implementation Speed	Complete	1.00	1.00	100%				
	Patient Engagement Speed	Complete	1.00	1.00	100%				
	Domain 1 Subtotal		7.00	7.00	100%	20%	20%	765,059	765,059
Domain 2	Domain 2 Pay for Reporting (P4R)	Complete	5.00	5.00	100%	8%	8%	306,024	306,024
Domain 2	Domain 2 Pay for Performance (P4P) Complete		10.00	6.00	60%	72%	72%	2,754,213	1,652,528
	Domain 2 Subtotal			11.00	73%	80%	80%	3,060,236	1,958,551
	Total	Complete	22.00	18.00	82%	100%	100%	3,825,295	2,723,610

Total Project 2.a.iv AVs Awarded: 18 out of 22

Hide Reviewer Comments

	Domain 1 Project Milestones Project 2.a.iv							
AV Driving	Project Requirement and Metric/Deliverable		Committed Due Date	Milestone Status	Reviewer Status	AVs Awarded		
	Module 1 - Major risks to implementation and mitigation strategies	Ongoing	N/A	In Process	Pass & Ongoing	N/A		



• •	Acnievement Value (AV) Scorecard DY4, Q4 January 1, 2019	Save & Return
ester Medical Center - Project 2.a.iv	Westo	Print
	Enter Reviewer Comment	
Pass & Ongoing 1.00		
	Enter Reviewer Comment	
Pass & Ongoing 1		
	Enter Reviewer Comment	
2.00	Total	

	Domain 1 Project Prescribed M	ilestones - Pr	oject 2.a.iv					
AV Driving	Project Requirement and Metric/Deliverable	Required Due Date	Committed Due Date	Milestone Status	Reviewer Status	AVs Awarded		
	1. Convert outdated or unneeded hospital capacity into an outpatient							
	services center, stand-alone emergency department/urgent care center or other healthcare-related purpose.	3/31/2019	3/31/2019	Completed	Pass & Complete	1.00		
	Enter Reviewer Comment							
	2. Provide a detailed timeline documenting the specifics of bed reduction							
	and rationale. Specified bed reduction proposed in the project must	3/31/2017	3/31/2017	Completed	Pass & Complete	N/A		
	include active or "staffed" beds.							
	Enter Reviewer Comment							
	3. Ensure that all participating PCPs meet NCQA 2014 Level 3 PCMH							
	accreditation and/or meet state-determined criteria for Advanced	3/31/2018	3/31/2018	Completed	Pass & Complete	N/A		
	Primary Care Models by the end of DSRIP Year 3.							
	Enter Reviewer Comment							



Print						
4. Ensure that all safety net providers participating in Medical Villages are actively sharing EHR systems with local health information exchange/RHIO/SHIN-NY and sharing health information among clinical partners, including direct exchange (secure messaging), alerts and patient record look up.	3/31/2018	3/31/2018	Completed		N/A	
					N/A	
Enter Reviewer Comment						
6. Ensure that EHR systems used in Medical Villages meet Meaningful Use Stage 2	3/31/2018	3/31/2018	Completed	Pass & Complete	N/A	
Enter Reviewer Comment						
7. Ensure that services which migrate to a different setting or location (clinic, hospitals, etc.) are supported by the comprehensive community needs assessment.	3/31/2017	3/31/2017	Completed	Pass & Complete	N/A	

Domain 2 Pay for Reporting Project 2.a.iv						
AV Driving	Measure	Reviewer Status	AVs Awarded			
	Medicaid Spending on ER and Inpatient Services ±		1			



Save & Return Print	Achievement Value (AV) Scorecard DY4, Q4 January 1, 2019 West) - March 31, 2019 (Payme chester Medical Center - P	
	Enter Reviewer Comment		
Percent of eligible providers able to participate in bidirec	with participating agreements with RHIOs, meeting Meaningful Use criteria and tional exchange		1
			1
			1

Domain 2 Pay for Performance Project 2.a.iv



Print

Achievement Value (AV) Scorecard DY4, Q4 January 1, 2019 - March 31, 2019 (Payment Quarter)

Westchester Medical Center - Project 2.b.iv

Payment Snapshot

Project Snapshot						
Project Domain	System Transformation Projects (Domain 2)					
Project ID	2.b.iv					
Project Title	Care transitions intervention patients with a care transition plan developed prior to discharge.					

	2.b.iv Scoresheet								
Domain	Component	Review Status	AVs Available	Net AVs Awarded	Percentage AV	Domain Funding % (DY4)	Domain Funding % (DY4, Q4)	Payment Available (\$)	Net Payment Earned (\$)
	Domain 1 Organizational	Complete	5.00	5.00	100%				
Domain 1	Project Implementation Speed	N/A	0.00	0.00	0%	20%	20%	609,214	609,214
	Patient Engagement Speed	Complete	1.00	1.00	100%				
Domain 1 Subtotal			6.00	6.00	100%	20%	20%	609,214	609,214
Domain 2	Domain 2 Pay for Reporting (P4R)	Complete	5.00	5.00	100%	8%	8%	243,685	243,685
Domain 2	Domain 2 Pay for Performance (P4P)	Complete	10.00	6.00	60%	72%	72%	2,193,169	1,315,902

	Domain 1 Project Milestones Project 2.b.iv						
A	V Driving	Driving Project Requirement and Metric/Deliverable		Committed Due Date	Milestone Status	Reviewer Status	AVs Awarded
		Module 1 - Major risks to implementation and mitigation strategies	Ongoing	N/A	In Process	Pass & Ongoing	N/A



Pass & Ongoing

1

Save & Return

Achievement Value (AV) Scorecard DY4, Q4 January 1, 2019 - March 31, 2019 (Payment Quarter)

Westchester Medical Center - Project 2.b.iv

Enter Reviewer Comment

Pass & Complete 0.00

Enter Reviewer Comment

Enter Reviewer Comment

Total 1.00

	Domain 1 Project Prescribed M	ilestones - Pr	oject 2.b.iv					
AV Driving	Project Requirement and Metric/Deliverable	Required Due Date	Committed Due Date	Milestone Status	Reviewer Status	AVs Awarded		
	1. Develop standardized protocols for a Care Transitions Intervention Model with all participating hospitals, partnering with a home care service or other appropriate community agency.	3/31/2017	3/31/2017	Completed	Pass & Complete	N/A		
	Enter Reviewer Comment							
	2. Engage with the Medicaid Managed Care Organizations and Health Homes to develop transition of care protocols that will ensure appropriate post-discharge protocols are followed.	3/31/2018	3/31/2018	Completed	Pass & Complete	N/A		
	Enter Reviewer Comment							
					Pass & Complete	N/A		
	Enter Revie	wer Commen	t					



Save & Return

Print					
4. Transition of care protocols will include early notification of planned discharges and the ability of the transition care manager to visit the patient in the hospital to develop the transition of care services.	3/31/2017	3/31/2017	Completed	Pass & Complete	N/A
Enter Revie	ewer Commen	nt			
5. Protocols will include care record transitions with timely updates provided to the members' providers, particularly primary care provider.	3/31/2017	3/31/2017	Completed	Pass & Complete	N/A
					N/A
					N/A

	Domain 2 Pay for Reporting Project 2.b.iv							
AV Driving	Measure	Reviewer Status	AVs Awarded					
	Medicaid Spending on ER and Inpatient Services ±		1					
	Enter Reviewer Comment							
			1					



	Save & Return Achievement Value (AV) Scorecard DY4, Q4 January 1, 2019 Wester	- March 31, 2019 (Paymei chester Medical Center - Pi	-
•	Percent of eligible providers with participating agreements with RHIOs, meeting Meaningful Use criteria and able to participate in bidirectional exchange		1
			1
			1

Domain 2 Pay for Performance Project 2.b.iv



Print

Achievement Value (AV) Scorecard DY4, Q4 January 1, 2019 - March 31, 2019 (Payment Quarter)

Westchester Medical Center - Project 2.d.i

	Project Snapshot							
Project Domain	Project Domain System Transformation Projects (Domain 2)							
Project ID 2.d.i								
	Implementation of Patient Activation Activities to							
Project Title	Engage, Educate and Integrate the uninsured and							
	low/non-utilizing Medicaid populations into							

Payment Snapshot	
DY4, Q4 Payment Available	\$ 3,526,498
DY4, Q4 Payment Earned	\$ 1,028,562

	2.d.i Scoresheet								
Domain	Component	Review Status	AVs Available	Net AVs Awarded	Percentage AV	Domain Funding % (DY4)	Domain Funding % (DY4, Q4)	Payment Available (\$)	Net Payment Earned (\$)
	Domain 1 Organizational	Complete	5.00	5.00	100%	20%	20% 20%	705,300	587,750
Domain 1	Project Implementation Speed	N/A	0.00	0.00	0%				
	Patient Engagement Speed	Complete	1.00	0.00	0%				
	Domain 1 Subtotal		6.00	5.00	83%	20%	20%	705,300	587,750
Domain 2	Domain 2 Pay for Reporting (P4R)	Complete	4.00	4.00	100%	8%	8%	282,120	282,120
Domain 2	Domain 2 Pay for Performance (P4P)	Complete	4.00	0.25	6%	72%	72%	2,539,078	158,692
Domain 2 Subtotal		8.00	4.25	53%	80%	80%	2,821,198	440,812	
	Total	Complete	14.00	9.25	66%	100%	100%	3,526,498	1,028,562

Total Project 2.d.i AVs Awarded: 9.25 out of 14

Hide Reviewer Comments

	Domain 1 Project Milestones Project 2.d.i								
AV Drivii	Project Requirement and Metric/Deliverable	Required Due Date	Committed Due Date	Milestone Status	Reviewer Status	AVs Awarded			
	Module 1 - Major risks to implementation and mitigation strategies	Ongoing	N/A	In Process	Pass & Ongoing	N/A			



Save & Return

Achievement Value (AV) Scorecard DY4, Q4 January 1, 2019 - March 31, 2019 (Payment Quarter)

Westchester Medical Center - Project 2.d.i Print Enter Reviewer Comment Pass & Complete 0.00 Fail 0 Enter Reviewer Comment Total 0.00

	Domain 1 Project Prescribed Milestones - Project 2.d.i							
AV Driving	Project Requirement and Metric/Deliverable	Required Due Date	Committed Due Date	Milestone Status	Reviewer Status	AVs Awarded		
•	1. Contract or partner with community-based organizations (CBOs) to engage target populations using PAM® and other patient activation techniques. The PPS must provide oversight and ensure that engagement is sufficient and appropriate.	3/31/2017	3/31/2017	Completed	Pass & Complete	N/A		
	Enter Reviewer Comment							
	2. Establish a PPS-wide training team, comprised of members with training in PAM® and expertise in patient activation and engagement.	3/31/2017	3/31/2017	Completed	Pass & Complete	N/A		
	Enter Reviewer Comment							
	3. Identify UI, NU, and LU "hot spot" areas (e.g., emergency rooms). Contract or partner with CBOs to perform outreach within the identified "hot spot" areas.	3/31/2017	3/31/2017	Completed	Pass & Complete	N/A		
	Enter Reviewer Comment							



	Print			Wes	tchester Medical Center -	Project 2.a.i
	4. Survey the targeted population about healthcare needs in the PPS' region.	3/31/2017	3/31/2017	Completed	Pass & Complete	N/A
	Enter Reviewer Comment					
	5. Train providers located within "hot spots" on patient activation techniques, such as shared decision-making, measurements of health literacy, and cultural competency.	3/31/2017	3/31/2017	Completed	Pass & Complete	N/A
	Enter Revie	wer Commer	nt			
	6. Obtain list of PCPs assigned to NU and LU enrollees from MCOs. Along with the member's MCO and assigned PCP, reconnect beneficiaries to his/her designated PCP (see outcome measurements in #10).	3/31/2017	3/31/2017	Completed	Pass & Complete	N/A
	Enter Revie	wer Commer	nt			
•	7. Baseline each beneficiary cohort (per method developed by state) to appropriately identify cohorts using PAM® during the first year of the project and again, at set intervals. Baselines, as well as intervals towards improvement, must be set for each cohort at the beginning of each performance period.	3/31/2017	3/31/2017	Completed	Pass & Complete	N/A
	Enter Revie	wer Commer	nt			
					Pass & Complete	N/A
	Enter Revie	ewer Commer	nt			
	9. Measure PAM® components	3/31/2017	3/31/2017	Completed	Pass & Complete	N/A
	Enter Revie	ewer Commer	ot			
	10. Increase the volume of non-emergent (primary, behavioral, dental) care provided to UI, NU, and LU persons.	3/31/2017	3/31/2017	Completed	Pass & Complete	



	Print			Wes	tchester Medical Center -	Project 2.d.i		
	Enter Revie	wer Commen	nt					
•	11. Contract or partner with CBOs to develop a group of community navigators who are trained in connectivity to healthcare coverage, community healthcare resources (including for primary and preventive services) and patient education.	3/31/2017	3/31/2017	Completed	Pass & Complete	N/A		
	Enter Revie	wer Commen	nt					
	12. Develop a process for Medicaid recipients and project participants to report complaints and receive customer service.	3/31/2017	3/31/2017	Completed	Pass & Complete	N/A		
	Enter Revie	wer Commen	nt					
	13. Train community navigators in patient activation and education, including how to appropriately assist project beneficiaries using the PAM®.	3/31/2017	3/31/2017	Completed	Pass & Complete	N/A		
	Enter Reviewer Comment							
	14. Ensure direct hand-offs to navigators who are prominently placed at "hot spots," partnered CBOs, emergency departments, or community events, so as to facilitate education regarding health insurance coverage, age-appropriate primary and preventive healthcare services and	3/31/2017	3/31/2017	Completed	Pass & Complete	N/A		
	Enter Reviewer Comment							
	15. Inform and educate navigators about insurance options and healthcare resources available to UI, NU, and LU populations.	3/31/2017	3/31/2017	Completed	Pass & Complete	N/A		
	Enter Revie	wer Commen	nt					
	16. Ensure appropriate and timely access for navigators when attempting to establish primary and preventive services for a community member.	3/31/2017	3/31/2017	Completed	Pass & Complete	N/A		
	Enter Reviewer Comment							



Save	&	Return	

	Print			Wes	tchester Medical Center -	Project 2.d.i
	17. Perform population health management by actively using EHRs and other IT platforms, including use of targeted patient registries, to track all patients engaged in the project.	3/31/2017	3/31/2017	Completed		N/A
	Douglin 2 Douglan Bonow	ing Ducinet	24:			
	Domain 2 Pay for Report	ing Project	2.0.1			
	C&G CAHPS by PPS for uninsured- Getting timely appointments, care, and	information				0.25
						0.25
_						0.25
						0.25
						_
						1



Save & Return

Print	cnester Medical Center - I	Project 2.a.i
PAM Level	Pass & Ongoing	1
Enter Reviewer Comment		
Use of primary and preventive care services Percent of attributed Medicaid members with no claims history for primary care and preventive services in measurement year compared to same in baseline year	Pass & Ongoing	1
Enter Reviewer Comment		
Total		4.00

	Domain 2 Pay for Performance Project 2.d.i		
AV Driving	Measure	Reviewer Status	Avardad
		Fail	
	Enter Reviewer Comment		
		Fail	
	Enter Reviewer Comment		
		Pass & Ongoing	
	Enter Reviewer Comment		
		Fail	
	Enter Reviewer Comment	_	
		Fail	
	Enter Reviewer Comment		
		Fail	
	Enter Reviewer Comment		
		Fail	
	Enter Reviewer Comment		
	Total		0.25



Print

Achievement Value (AV) Scorecard DY4, Q4 January 1, 2019 - March 31, 2019 (Payment Quarter)

Westchester Medical Center - Project 3.a.i

	Project Snapshot						
Project Domain Clinical Improvement Projects (Domain 3)							
Project ID	3.a.i						
Project Title	Integration of primary care and behavioral health services						

Payment Snapshot	
DY4, Q4 Payment Available	\$ 2,731,147
DY4, Q4 Payment Earned	\$ 1,987,668

	3.a.i Scoresheet								
Domain	Domain Component		AVs Available	Net AVs Awarded	Percentage AV	Domain Funding % (DY4)	Domain Funding % (DY4, Q4)	Payment Available (\$)	Net Payment Earned (\$)
	Domain 1 Organizational	Complete	5.00	5.00	100%	20%	20%	546,229	
Domain 1	Project Implementation Speed	N/A	0.00	0.00	0%				546,229
	Patient Engagement Speed	Complete	1.00	1.00	100%				
	Domain 1 Subtotal		6.00	6.00	100%	20%	20%	546,229	546,229
Domain 3	Domain 3 Pay for Reporting (P4R)	Complete	10.00	10.00	100%	10%	10%	273,115	273,115
Domain 5	Domain 3 Pay for Performance	Complete	9.00	5.50	61%	70%	70%	1,911,803	1,168,324
	Domain 3 Subtotal			15.50	82%	80%	80%	2,184,918	1,441,439
Total Complete			25.00	21.50	86%	100%	100%	2,731,147	1,987,668

Total Project 3.a.i AVs Awarded: 21.5 out of 25

Hide Reviewer Comments

	Domain 1 Project Milestones Project 3.a.i							
AV Driving	Project Requirement and Metric/Deliverable	Required Due Date	Committed Due Date	Milestone Status	Reviewer Status	AVs Awarded		
	Module 1 - Major risks to implementation and mitigation strategies	Ongoing	N/A	In Process	Pass & Ongoing	N/A		



Save & Return	Achievement Value (AV) Scorecard DY4, Q4 January 1, 2019 - March 31, 2019 (Payment Quarter)		
Print	Wes	tchester Medical Center -	Project 3.a.i
			0.00
			1

	Domain 1 Project Prescribed Milestones - Project 3.a.i Models 1, 2 and 3								
	✓ 3.a.i Model 1 ☐ 3.a.i Model 2 ☐ 3.a.i Model 3								
Model	AV Driving	Project Requirement and Metric/Deliverable	Required Due Date	Committed Due Date	Milestone Status	Reviewer Status	AVs Awarded		
	•	1. Co-locate behavioral health services at primary care practice sites. All participating primary care practices must meet 2014 NCQA level 3 PCMH or Advance Primary Care Model standards by DY 3.	3/31/2018	3/31/2018	Completed		N/A		
	Enter Reviewer Comment								
		2. Develop collaborative evidence-based standards of care including medication management and care engagement process.	3/31/2017	3/31/2017	Completed		N/A		
3.a.i Model 1									



	Save & Return	n Achievement Va	lue (AV) Scorecar	d DY4, Q4 Jai) - March 31, 2019 (Payme tchester Medical Center -	
	•	3. Conduct preventive care screenings, including behavior health screenings (PHQ-2 or 9 for those screening positive SBIRT) implemented for all patients to identify unmet need	3/31/2018	3/31/2018	Completed		N/A
							N/A
		Domain 3 Pa	y for Reporting				
•	Adherence to A	Antipsychotic Medications for People with Schizophren	ia				1
_							0.5
							0.5
							1



Save & Return

Print		•
Diabetes Monitoring for People with Diabetes and Schizophrenia	Pass & Ongoing	1
	Pass & Ongoing	1
	Pass & Ongoing	0.5
	Pass & Ongoing	0.5
	Pass & Ongoing	0.5
	Pass & Ongoing	0.5
	Pass & Ongoing	0.5
	Pass & Ongoing	



Save & Return Achievement Value (AV) Scorecard DY4, Q4 January 1, 2019 West	- March 31, 2019 (Paymer tchester Medical Center - F	
		1
		1
Domain 3 Pay for Performance		
Adherence to Antipsychotic Medications for People with Schizophrenia		0
		0.5
		0
		0
		1
		Т.
		0.5
		0.5



	Follow-up care for Children Prescribed ADHD Medications - Continuation Phase	Pass & Ongoing	0.5
		Pass & Ongoing	0.5
_		Pass & Ongoing	0.5
_		Pass & Ongoing	0.5
_		Fail	0
_		Pass & Ongoing	1
	Total		5.50



Print

Achievement Value (AV) Scorecard DY4, Q4 January 1, 2019 - March 31, 2019 (Payment Quarter)

Westchester Medical Center - Project 3.a.ii

Project Snapshot					
Project Domain	Clinical Improvement Projects (Domain 3)				
Project ID	3.a.ii				
Project Title	Behavioral health community crisis stabilization services				

Payment Snapshot	
DY4, Q4 Payment Available	\$ 2,621,036
DY4, Q4 Payment Earned	\$ 1,907,531

	3.a.ii Scoresheet								
Domain	Component	Review Status	AVs Available	Net AVs Awarded	Percentage AV	Domain Funding % (DY4)	Domain Funding % (DY4, Q4)	Payment Available (\$)	Net Payment Earned (\$)
	Domain 1 Organizational	Complete	5.00	5.00	100%			524,207	524,207
Domain 1	Project Implementation Speed	N/A	0.00	0.00	0%	20%	20%		
	Patient Engagement Speed	Complete	1.00	1.00	100%				
	Domain 1 Subtotal		6.00	6.00	100%	20%	20%	524,207	524,207
Domain 3	Domain 3 Pay for Reporting (P4R)	Complete	10.00	10.00	100%	10%	10%	262,104	262,104
Domain 5	Domain 3 Pay for Performance (P4P)		9.00	5.50	61%	70%	70%	1,834,725	1,121,221
	Domain 2 Subtotal			15.50	82%	80%	80%	2,096,829	1,383,324
	Total	Complete	25.00	21.50	86%	100%	100%	2,621,036	1,907,531

Total Project 3.a.ii AVs Awarded: 21.5 out of 25

Hide Reviewer Comments

Domain 1 Project Milestones Project 3.a.ii							
AV Driving	Project Requirement and Metric/Deliverable	Committed Due Date	Milestone Status	Reviewer Status	AVs Awarded		
	Module 1 - Major risks to implementation and mitigation strategies	Ongoing	N/A	In Process	Pass & Ongoing	N/A	



Save & Return

Achievement Value (AV) Scorecard DY4 O4 January 1 2019 - March 31 2019 (Payment Quarter)

 Save & Return	Achievement value (AV) Scorecara DY4, Q4 January 1, 2019 - Warch 31, 2019 (Payment Quarter)				
Print	West	chester Medical Center - I	Project 3.a.ii		
	Enter Reviewer Comment				
		Pass & Ongoing	0.00		
	Enter Reviewer Comment				
		Pass & Ongoing	1		
	Enter Reviewer Comment				
	Total		1.00		

Domain 1 Project Prescribed Milestones - Project 3.a.ii								
AV Driving	Project Requirement and Metric/Deliverable	Required Due Date	Committed Due Date	Milestone Status	Reviewer Status	AVs Awarded		
	1. Implement a crisis intervention program that, at a minimum, includes outreach, mobile crisis, and intensive crisis services.	3/31/2018	3/31/2018	Completed	Pass & Complete	N/A		
	Enter Reviewer Comment							
	2. Establish clear linkages with Health Homes, ER and hospital services to develop and implement protocols for diversion of patients from emergency room and inpatient services.	3/31/2018	3/31/2018	Completed	Pass & Complete	N/A		
	Enter Reviewer Comment							
	3. Establish agreements with the Medicaid Managed Care organizations serving the affected population to provide coverage for the service array under this project.	3/31/2018	3/31/2018	Completed	Pass & Complete	N/A		
	Enter Reviewer Comment							
					Pass & Complete			



	Print			West	chester Medical Center - I	Project 3.a.i		
	Enter Reviewer Comment							
	5. Include at least one hospital with specialty psychiatric services and crisis-oriented psychiatric services; expansion of access to specialty psychiatric and crisis-oriented services.	3/31/2017	3/31/2017	Completed	Pass & Complete	N/A		
	Enter Revie	wer Commer	nt					
	6. Expand access to observation unit within hospital outpatient or at an off campus crisis residence for stabilization monitoring services (up to 48 hours).	3/31/2018	3/31/2018	Completed	Pass & Complete	N/A		
	Enter Reviewer Comment							
	7. Deploy mobile crisis team(s) to provide crisis stabilization services using evidence-based protocols developed by medical staff.	3/31/2018	3/31/2018	Completed	Pass & Complete	N/A		
	Enter Reviewer Comment							
•	8. Ensure that all PPS safety net providers have actively connected EHR systems with local health information exchange/RHIO/SHIN-NY and share health information among clinical partners, including direct exchange (secure messaging), alerts and patient record look up by the end of Demonstration Year (DY) 3.	3/31/2018	3/31/2018	Completed	Pass & Complete	N/A		
	Enter Reviewer Comment							
	9. Establish central triage service with agreements among participating psychiatrists, mental health, behavioral health, and substance abuse providers.	3/31/2018	3/31/2018	Completed	Pass & Complete	N/A		
	Enter Reviewer Comment							
	10. Ensure quality committee is established for oversight and surveillance of compliance with protocols and quality of care.	3/31/2017	3/31/2017	Completed	Pass & Complete	N/A		



Save & Return Achievement Value (AV) Scorecard DY4, Q4 January 1, 2 Print	019 - March 31, 2019 (Payme /estchester Medical Center - F	
		N/A
Domain 3 Pay for Reporting		
Follow-up care for Children Prescribed ADHD Medications - Continuation Phase		0.5
		0.5
		1

Domain 3 Pay for Reporting



Save & Return

Print	ionester medicar center	,
Adherence to Antipsychotic Medications for People with Schizophrenia	Pass & Ongoing	1
	Pass & Ongoing	0.5
	Pass & Ongoing	0.5
	Pass & Ongoing	1
	Pass & Ongoing	1
	Pass & Ongoing	1
	Pass & Ongoing	0.5
	Pass & Ongoing	



	Save & Return	Achievement Value (AV) Scorecard DY4, Q4 January 1, 2019 - March 31, 2019 (Payment Quarter)			
	Print	West	tchester Medical Center - P	Project 3.a.ii	
				0.5	
				0.5	
				0.5	
				0.5	
				0.5	
. —				1	
				4	
				1	
		Domain 3 Pay for Performance			
	Adharansa ta Antinsyshatis	Medications for People with Schizophrenia		0	
	Adherence to Antipsychotic	Medications for People with Schizophrenia		0	
				0.5	
				0	
				0	



Save & Return Achievement N

 Print		
Diabetes Screening for People with Schizophrenia or Bipolar Disease who are Using Antipsychotic Medication	Pass & Ongoing	1
	Pass & Ongoing	0.5
	Pass & Ongoing	0.5
	Pass & Ongoing	0.5
	Pass & Ongoing	0.5
	Pass & Ongoing	0.5
	Pass & Ongoing	0.5
	Fail	0
	Pass & Ongoing	1
Total		5.50



Print

Achievement Value (AV) Scorecard DY4, Q4 January 1, 2019 - March 31, 2019 (Payment Quarter)

Westchester Medical Center - Project 3.c.i

Project Snapshot						
Project Domain Clinical Improvement Projects (Domain 3)						
Project ID 3.c.i						
Project Title	Evidence-based strategies for disease management in high risk/affected populations. (adult only)					

Payment Snapshot	
DY4, Q4 Payment Available	\$ 3,612,779
DY4, Q4 Payment Earned	\$ 3,282,198

	3.c.i Scoresheet										
Domain	Component	Review Status	AVs Available	Net AVs Awarded	Percentage AV	Domain Funding % (DY4)	Domain Funding % (DY4, Q4)	Payment Available (\$)	Net Payment Earned (\$)		
	Domain 1 Organizational	Complete	5.00	5.00	100%	20%					
Domain 1	Project Implementation Speed	N/A	0.00	0.00	0%		12%	425,033	425,033		
	Patient Engagement Speed	Complete	1.00	1.00	100%						
	Domain 1 Subtotal		6.00	6.00	100%	20%	12%	425,033	425,033		
Domain 3	Domain 3 Pay for Reporting (P4R)	Commisto	6.00	6.00	100%	10%	6%	212,516	212,516		
Domain 5	Domain 3 Pay for Performance (P4P)	Complete	6.00	5.33	89%	70%	82%	2,975,230	2,644,649		
Domain 2 Subtotal			12.00	11.33	94%	80%	88%	3,187,746	2,857,165		
	Total	Complete	18.00	17.33	96%	100%	100%	3,612,779	3,282,198		

Total Project 3.c.i AVs Awarded: 17.33 out of 18

Hide Reviewer Comments

	Domain 1 Project Milestones Project 3.c.i							
AV Drivin	Project Requirement and Metric/Deliverable	Required Due Date	Committed Due Date	Milestone Status	Reviewer Status	AVs Awarded		
	Module 1 - Major risks to implementation and mitigation strategies	Ongoing	N/A	In Process	Pass & Ongoing	N/A		



19	Print								
	Enter Reviewer Comment								
	Module 2 - Project Implementation Speed	Ongoing	N/A	In Process	Pass & Ongoing	0.00			
	Enter Revie	Enter Reviewer Comment							
	Module 3 - Patient Engagement Speed	Ongoing	N/A	In Process	Pass & Ongoing	1			
	Enter Reviewer Comment								
	Total					1.00			

	Domain 1 Project Prescribed Milestones - Project 3.c.i							
AV Driving	Due Dat		Milestone Status	Reviewer Status	AVs Awarded			
	1. Implement evidence-based best practices for disease management, specific to diabetes, in community and ambulatory care settings.	3/31/2017	Completed	Pass & Complete	N/A			
	Enter Reviewer Comment							
	2. Engage at least 80% of primary care providers within the PPS in the implementation of disease management evidence-based best practices.	3/31/2017	Completed	Pass & Complete	N/A			
	Enter Reviewer Comment							
	3. Develop care coordination teams (including diabetes educators, nursing staff, behavioral health providers, pharmacy, community health workers, and Health Home care managers) to improve health literacy, patient self-efficacy, and patient self-management.	3/31/2017	Completed	Pass & Complete	N/A			
	Enter Reviewer Comment							
	4. Develop "hot spotting" strategies, in concert with Health Homes, to implement programs such as the Stanford Model for chronic diseases in high risk neighborhoods.	3/31/2017	Completed	Pass & Complete	N/A			



Save & Return

Enter Reviewer Comment							
				N/A			
Enter Reviewer Comment							
6. Use EHRs or other technical platforms to track all patients engaged in this project.	3/31/2017	Completed	Pass & Complete	N/A			
Enter Reviewer Comment							
7. Meet Meaningful Use and PCMH Level 3 standards and/or APCM by the end of Demonstration Year 3 for EHR systems used by participating safety net providers.	3/31/2017	Completed		N/A			

	Domain 3 Pay for Reporting							
AV Driving	Measure	Reviewer Status	AVs Awarded					
	Comprehensive Diabetes Care: Hemoglobin A1c (HbA1c) Poor Control (>9.0%) ±		1					
	Comprehensive Diabetes screening – All Three Tests (HbA1c, dilated eye exam, nephropathy monitor)		1					
			1					



Save & Return Achievement Value (AV) Scorecard DY4, Q4 Jan Print	uary 1, 2019 - March 31, 2019 (Paym Westchester Medical Center	
Health Literacy - Instructions Easy to Understand	Pass & Ongoing	0.3333333
	Pass & Ongoing	0.3333333
	Pass & Ongoing	
	Pass & Ongoing	
	Pass & Ongoing	
	Pass & Ongoing	
	Pass & Ongoing	1
Total		6.00



Print

Achievement Value (AV) Scorecard DY4, Q4 January 1, 2019 - March 31, 2019 (Payment Quarter)

Westchester Medical Center - Project 3.d.iii

	Project Snapshot						
Project Domain Clinical Improvement Projects (Domain 3)							
Project ID 3.d.iii							
Project Title	Implementation of evidence-based medicine guidelines for asthma management						

Payment Snapshot	
DY4, Q4 Payment Available	\$ 2,196,003
DY4, Q4 Payment Earned	\$ 1,354,202

	3.d.iii Scoresheet										
Domain	Component	Review Status	AVs Available	Net AVs Awarded	Percentage AV	Domain Funding % (DY4)	Domain Funding % (DY4, Q4)	Payment Available (\$)	Net Payment Earned (\$)		
	Domain 1 Organizational	Complete	5.00	5.00	100%	20%					
Domain 1	Project Implementation Speed	N/A	0.00	0.00	0%		20%	439,201	366,000		
	Patient Engagement Speed	Complete	1.00	0.00	0%						
	Domain 1 Subtotal		6.00	5.00	83%	20%	20%	439,201	366,000		
Domain 3	Domain 3 Pay for Reporting (P4R)	Camanlata	4.00	4.00	100%	10%	10%	219,600	219,600		
Domain 5	Domain 3 Pay for Performance (P4P)	Complete	4.00	2.00	50%	70%	70%	1,537,202	768,601		
Domain 2 Subtotal			8.00	6.00	75%	80%	80%	1,756,802	988,201		
	Total	Complete	14.00	11.00	79%	100%	100%	2,196,003	1,354,202		

Total Project 3.d.iii AVs Awarded: 11 out of 14

Hide Reviewer Comments

	Domain 1 Project Milestones Project 3.d.iii					
AV Driving	AV Driving Project Requirement and Metric/Deliverable		Committed Due Date	Milestone Status	Reviewer Status	
	Module 1 - Major risks to implementation and mitigation strategies	Ongoing	N/A	In Process	Pass & Ongoing	N/A



0.00

Save & Return

Achievement Value (AV) Scorecard DY4, Q4 January 1, 2019 - March 31, 2019 (Payment Quarter)

Westchester Medical Center - Project 3.d.iii

Enter Reviewer Comment

Pass & Complete 0.00

Enter Reviewer Comment

Fail 0

Enter Reviewer Comment

Total

	Domain 1 Project Prescribed M	ilestones - Pr	oject 3.d.iii					
AV Driving	Project Requirement and Metric/Deliverable	Required Due Date	Committed Due Date	Milestone Status	Reviewer Status	AVs Awarded		
	1. Implement evidence-based asthma management guidelines between primary care practitioners, specialists, and community-based asthma programs (e.g., NYS Regional Asthma Coalitions) to ensure a regional population based approach to asthma management.	3/31/2017	3/31/2017	Completed	Pass & Complete	N/A		
	Enter Reviewer Comment							
	2. Establish agreements to adhere to national guidelines for asthma management and protocols for access to asthma specialists, including EHR-HIE connectivity and telemedicine.	3/31/2017	3/31/2017	Completed	Pass & Complete	N/A		
	Enter Reviewer Comment							
					Pass & Complete	N/A		
	Enter Revie	wer Commer	rt					



	Save & Return Achievement Value	(AV) Scorecar	d DY4, Q4 Jaı	nuary 1, 2019 - March 31,	
	Print			Westchester Med	ical Center - Project 3.d.
	4. Ensure coordination with the Medicaid Managed Care organizations and Health Homes serving the affected population.	3/31/2017	3/31/2017	Completed	N/A
					N/A
	Domain 3 Pay fo	r Reporting			
	·				
	Asthma Medication Ratio (5 – 64 Years)				1
					0.5
					0.5
_					1
					1
	Domain 3 Pay for	Performance			
	Asthma Medication Ratio (5 – 64 Years)				0



Save & Return Achievement Value (AV) Scorecard DY4, Q4 January 1, 2019 - March 31, 2019 (Payment Queen Print			
	P4P Measure DY3Q4		
		Pass & Ongoing	0.5
	P4P Measure DY3Q4		
		Pass & Ongoing	1
		Fail	0
	Total		2.00



Print

Achievement Value (AV) Scorecard DY4, Q4 January 1, 2019 - March 31, 2019 (Payment Quarter)

Westchester Medical Center - Project 4.b.i

Project Snapshot			
Project Domain	Project Domain Domain 4: Population-wide Projects: New York's		
Project ID	4.b.i		
	Promote Tobacco Use Cessation, especially among		
Project Title	low SES populations and those with poor mental		
	health		

Payment Snapshot	
DY4, Q4 Payment Available	\$ 1,629,292
DY4, Q4 Payment Earned	\$ 1,629,292

	4.b.i Scoresheet								
Domain	Component	Review Status	AVs Available	Net AVs Awarded	Percentage AV	Domain Funding % (DY4)	Domain Funding % (DY4, Q4)	Payment Available (\$)	Net Payment Earned (\$)
	Domain 1 Organizational	Complete	5.00	5.00	100%				325,858
Domain 1	Project Implementation Speed	N/A	0.00	0.00	0%	20%	20%	325,858	
	Patient Engagement Speed	N/A	0.00	0.00	0%				
	Domain 1 Subtotal		5.00	5.00	100%	20%	20%	325,858	325,858
Domain 4	Domain 4 Pay for Reporting (P4R)	Complete	17.00	17.00	100%	80%	80%	1,303,434	1,303,434
Domain 4	Domain 4 Pay for Performance (P4P)	N/A	N/A	N/A	N/A	0%	0%	-	-
	Domain 4 Subtotal			17.00	100%	80%	80%	1,303,434	1,303,434
Total Complete			22.00	22.00	100%	100%	100%	1,629,292	1,629,292

Total Project 4.b.i AVs Awarded: 22 out of 22

Hide Reviewer Comments

	Domain 4 Pay for Performance and Pay for Reporting - Project 4.b.i (all Milestones are P4R in DY2)					
AV Driving	riving Measure Reviewer Status AVs Awarde					
	Percentage of premature death (before age 65 years)	Pass & Ongoing	1			

Save & Re			West	chester Medical Center -	Project 4.b.i
Print		Enter Reviewer Comment			
				Pass & Ongoing	1
		Enter Reviewer Comment	,		
				Pass & Ongoing	1
		Enter Reviewer Comment	,		
				Pass & Ongoing	1
		Enter Reviewer Comment			
				Pass & Ongoing	1
		Enter Reviewer Comment			
				Pass & Ongoing	1
		Enter Reviewer Comment			
				Pass & Ongoing	1
		Enter Reviewer Comment			
				Pass & Ongoing	1
		Enter Reviewer Comment			

Achievement Value (AV) Scorecard DY4, Q4 January 1, 2019 - March 31, 2019 (Payment Quarter)

Save & Return	Westerlester medical center 176je				
Print		Pass & Ongoing	1		
	Enter Reviewer Comment				
		Pass & Ongoing	1		
	Enter Reviewer Comment				
		Pass & Ongoing	1		
	Enter Reviewer Comment				
		Pass & Ongoing	1		
	Enter Reviewer Comment	_			
		Pass & Ongoing	1		
	Enter Reviewer Comment				
		Pass & Ongoing	1		
	Enter Reviewer Comment				
		Pass & Ongoing	1		
	Enter Reviewer Comment				
		Pass & Ongoing			



Achievement Value (AV) Scorecard DY4, Q4 January 1, 2019 - March 31, 2019 (Payment Qu Westchester Medical Center - Proje				
Print	Enter Reviewer Comment			
		Pass & Ongoing	1	
	Enter Reviewer Comment			
	Total		17.00	



Print

Achievement Value (AV) Scorecard DY4, Q4 January 1, 2019 - March 31, 2019 (Payment Quarter)

Westchester Medical Center - Project 4.b.ii

Project Snapshot				
Project Domain	Project Domain Domain 4: Population-wide Projects: New York's			
Project ID	4.b.ii			
	Increase Access to High Quality Chronic Disease			
Project Title	Preventive Care and Management in Both Clinical			
	and Community Settings			

Payment Snapshot	
DY4, Q4 Payment Available	\$ 1,204,260
DY4, Q4 Payment Earned	\$ 1,204,260

4.b.ii Scoresheet									
Domain	Component	Review Status	AVs Available	Net AVs Awarded	Percentage AV	Domain Funding % (DY4)	Domain Funding % (DY4, Q4)	Payment Available (\$)	Net Payment Earned (\$)
	Domain 1 Organizational	Complete	5.00	5.00	100%	20%	20%	240,852	
Domain 1	Project Implementation Speed	N/A	0.00	0.00	0%				240,852
	Patient Engagement Speed	N/A	0.00	0.00	0%				
Domain 1 Subtotal			5.00	5.00	100%	20%	20%	240,852	240,852
Domain 4	Domain 4 Pay for Reporting (P4R)	Complete	17.00	17.00	100%	80%	80%	963,408	963,408
	Domain 4 Pay for Performance (P4P)	N/A	N/A	N/A	N/A	0%	0%	-	-
Domain 4 Subtotal			17.00	17.00	100%	80%	80%	963,408	963,408
Total Complete		22.00	22.00	100%	100%	100%	1,204,260	1,204,260	

Total Project 4.b.ii AVs Awarded: 22 out of 22

Hide Reviewer Comments

Domain 4 Pay for Performance and Pay for Reporting				
AV Driving	Measure	Reviewer Status	AVs Awarded	
	Percentage of premature death (before age 65 years)	Pass & Ongoing	1	



Save & Return	Achievement Value (AV) Scorecard DY4, Q4 January 1, 2019 - March 31, 2019 (Payment Quarter) Westchester Medical Center - Project 4.b.i			
Print	•	vesteriester wiediedr eenter -	roject 4.b.n	
	Enter Reviewer Comment			
		Pass & Ongoing	1	
	Enter Reviewer Comment			
		Pass & Ongoing	1	
	Enter Reviewer Comment			
		Pass & Ongoing	1	
	Enter Reviewer Comment			
		Pass & Ongoing	1	
	Enter Reviewer Comment			
		Pass & Ongoing	1	
	Enter Reviewer Comment			
		Pass & Ongoing	1	
	Enter Reviewer Comment			
		Pass & Ongoing	1	
	Enter Reviewer Comment			



Save & Return

Print	onester meatour center	
Percentage of adults who are obese	Pass & Ongoing	1
Enter Reviewer Comment		
	Pass & Ongoing	1
Enter Reviewer Comment		
	Pass & Ongoing	1
Enter Reviewer Comment		
	Pass & Ongoing	1
Enter Reviewer Comment		
	Pass & Ongoing	1
Enter Reviewer Comment		
	Pass & Ongoing	1
Enter Reviewer Comment		
	Pass & Ongoing	1
Enter Reviewer Comment		
	Pass & Ongoing	



Save & Return Achievement Value (AV) Scorecard DY4, Q4 January 1, 2019 - March 31, 2019 (Payment of Print Print			
Enter Reviewer Commo	ent		
	Pass & Ongoing	1	
Enter Reviewer Commo	ent		
Total		17.00	