

Achievement Value (AV) Scorecard Mount Sinai PPS, LLC

	General Instructions	
Step	Description/Link	Image
1. Enable Content	Click "Enable Content" at the top of the screen to enable macros.	SECURITY WARNING Macros have been disabled. Enable Content
2. Review AV Scorecard Overview	The AV scorecard Overview is a summary of the report	Click to Access AV Scorecard Overview

	Functionality	
Step	Description/Link	Image
1. Print	All tabs include a print button in the upper left hand corner. The AV Scorecard Overview tab also includes a "Print All" button which will print all relevany reports.	Print All
2. Access Detailed Project Reports and return to AV Scorecard Overview	The AV Scorecard Overview tab is the landing page from which detailed project reports can be viewed. From the AV Scorecard Overview" click the relevant project button to access the project tab. From the project tab click "Save and Return" to access the AV Scorecard Overview	Project Link (fick on the purgle finds below the access each bidividual project report) V Adjustmentie (Column 1) 2.4.8 2.4.8 2.4.9
3. Show or Hide reviewer comments	Each project tab includes a Show/Hide Reviewer Comments button on the left hand side of the screen. Click "Show Reviewer Comments" to show comments and "Hide Reviewer Comments" to hide comments.	Hide Reviewer Comments



Print Summary Print All Achievement Value (AV) Scorecard Mount Sinai PPS, LLC

	PPS Information
Quarter	DY5, Q2 July 1, 2019 - September 30, 2019 (Payment Quarter)
PPS	Mount Sinai PPS, LLC
PPS Number	34

A	chievement V	/alue (AV) Sco	recard Summa	ary		
Project Link (click on the purple link below to access		AV [Data		Payme	ent Data
each individual project report)	AVs Available	AVs Awarded	AV Adjustment	Net AVs Awarded	DY5, Q2 Payment Available	DY5, Q2 Payment Earned
Domain I - Organizational (All Projects)	5.00	5.00	0.00	5.00		nds are embedded oject's payment
2.a.i	20.00	12.50	0.00	12.50	\$ 1,674,202	\$ 506,446
2.b.iv	20.00	12.50	0.00	12.50	\$ 1,201,673	\$ 363,506
2.b.viii	20.00	12.50	0.00	12.50	\$ 1,302,613	\$ 394,040
2.c.i	20.00	12.50	0.00	12.50	\$ 1,098,019	\$ 332,151
3.a.i	25.00	17.50	0.00	17.50	\$ 1,072,199	\$ 348,465
3.a.iii	25.00	17.50	0.00	17.50	\$ 896,602	\$ 291,396
3.b.i	19.00	15.17	0.00	15.17	\$ 812,283	\$ 411,944
3.c.i	17.00	13.67	0.00	13.67	\$ 844,278	\$ 422,139
4.b.ii	22.00	22.00	0.00	22.00	\$ 536,628	\$ 536,628

NEW YORK STATE of Health Medicaid Redesign Team	New York State Department of Health Delivery System Reform Incentive Payment (DSRIP) Program							
Print Summary Print All					A			AV) Scorecard Sinai PPS, LLC
4.c.ii	16.00	16.00	0.00	16.00	\$	595,973	\$	595,973
AV Adjustments (Column F)								
Total	204.00	151.83	0.00	151.83	¢	10,034,470	ć	4,202,687



Save & Return	
Print	

Achievement Value (AV) Scorecard DY5, Q2 July 1, 2019 - September 30, 2019 (Payment Mount Sinai PPS, LLC - Domain 1 Organizational AVs

Do	main I Organizati	onal Scoresheet				
Domain I Organizational	Review Status	AVs Available	AVs Awarded	Adjustments	Net AVs	AV
Workforce Strategy	Complete	1.00	1.00	0.00	1.00	100%
Section 01 - Budget	Complete	1.00	1.00	0.00	1.00	100%
Section 02 - Governance	Complete	1.00	1.00	0.00	1.00	100%
Section 03 - Financial Sustainability	Complete	1.00	1.00	0.00	1.00	100%
Section 04 - Cultural Competency & Health Literacy	Complete	1.00	1.00	0.00	1.00	100%
Section 05 - IT Systems and Processes	Complete	N/A	N/A	N/A	N/A	N/A
Section 06 - Performance Reporting	Complete	N/A	N/A	N/A	N/A	N/A
Section 07 - Practitioner Engagement	Complete	N/A	N/A	N/A	N/A	N/A
Section 08 - Population Health Management	Complete	N/A	N/A	N/A	N/A	N/A
Section 09 - Clinical Integration	Complete	N/A	N/A	N/A	N/A	N/A
Section 10 - General Project Reporting	Complete	N/A	N/A	N/A	N/A	N/A
Total	Complete	5.00	5.00	0.00	5.00	100%

Net Organizational AVs Awarded: 5 out of 5

Hide Reviewer Comments

			Workforce	Strategy			
Process Measure	AV Driving	Milestone	Required Due Date	Committed Due Date	Milestone Status	Reviewer Status	AV Awa
Workforce Strategy Budget Updates		Workforce Strategy Spending (Baseline)	Ongoing	N/A	Completed	Pass & Complete	



Save & Return Achievement Value (AV) Scorecard DY5, Q2 July 1, 2019 - September 30, 201 Mount Sinai PPS, LLC - Domain 1 Organize							
	Print			1	Would	Sindi FFS, LLC - Domain 1 Orge	
		1. Define target workforce state (in line with DSRIP program's goals)	N/A	N/A	In Process	Pass & Ongoing	
		2. Create a workforce transition roadmap	N/A	N/A	In Process	Pass & Ongoing	
		for achieving defined target workforce	N/A	IN/A	III FIOCESS	rass & Ongoing	
		3. Perform detailed gap analysis between			1		
Additional Workforce		current state assessment of workforce	N/A	N/A	In Process	Pass & Ongoing	
Strategy		and projected future state					
Budget Updates		4. Produce a compensation and benefit					
(non AV- driving)		analysis, covering impacts on both					
		retrained and redeployed staff, as well as new hires, particularly focusing on full and	6/30/2016	N/A	Completed	Pass & Complete	
		partial placements					
				1			
		5. Develop training strategy	N/A	N/A	In Process	Pass & Ongoing	
		Major Risks to Implementation & Risk Mitigation Strategies	N/A	N/A	In Process	Pass & Ongoing	



Sa	ve & R		Achievement Value (AV) Scorecard DY5, Q2 July 1, 2019 - September 30, 20 Mount Sinai PPS, LLC - Domain 1 Orgar						
	Print				wount	sinai FF3, LLC - Domain 1 Org			
-	•	Major Dependencies on Organizational Workstreams	N/A	N/A	In Process	Pass & Ongoing			
lditional	•	Roles and Responsibilities	N/A	N/A	In Process	Pass & Ongoing			
Vorkforce trategy opic Areas	•	Key Stakeholders	N/A	N/A	In Process	Pass & Ongoing			
-	•	IT Expectations	N/A	N/A	In Process	Pass & Ongoing			
-	•	Progress Reporting	N/A	N/A	In Process	Pass & Ongoing			
			Total						

Section 01 - Budget **Required Due Committed Due** Process AV Milestone **Reviewer Status** AV Awarded Milestone Measure Driving Date Date Status Pass & Complete Module 1.1 - PPS Budget Report (Baseline) Ongoing N/A Completed



Save & Return
Print

Achievement Value (AV) Scorecard DY5, Q2 July 1, 2019 - September 30, 2019 (Payment Mount Sinai PPS, LLC - Domain 1 Organizational AVs

	Module 1.2 - PPS Budget Report (Quarterly	Ongoing	N/A	In Process	Pass & Ongoing
Quarterly Project					
Reports, Project	Module 1.3 - PPS Flow of Funds (Baseline)	Ongoing	N/A	Completed	Pass & Complete
Budget and Flow of					
Funds	Module 1.4 - PPS Flow of Funds (Quarterly)	Ongoing	N/A	In Process	Pass & Ongoing
	Quarterly Progress Reports	N/A	N/A	In Process	Pass & Ongoing
		Total			

	Section 02 - Governance								
Process Measure	AV Driving	Milestone	Required Due Date	Committed Due Date	Milestone Status	Reviewer Status	AV Awarded		
		1. Finalize governance structure and sub- committee structure	6/30/2015	N/A	Completed	Pass & Complete			
Governance Structure		 Establish a clinical governance structure, including clinical quality committees for each DSRIP project 	12/31/2015	N/A	Completed	Pass & Complete			



Sa	ave & Re	turn	Achieveme	ent Value (AV) S	-	2 July 1, 2019 - September 30, 2	· •
	Print				Mount	Sinai PPS, LLC - Domain 1 Orga	nizational AVs
Updates							1
		3. Finalize bylaws and policies or Committee Guidelines where applicable	9/30/2015	N/A	Completed	Pass & Complete	
Governance Process	Process	 Establish governance structure reporting and monitoring processes 	12/31/2015	N/A	Completed	Pass & Complete	
Update							
		5. Finalize community engagement plan, including communications with the public and non-provider organizations (e.g. schools, churches, homeless services,	6/30/2016	N/A	Completed	Pass & Complete	
		6. Finalize partnership agreements or contracts with CBOs	N/A	N/A	Completed	Pass & Complete	
Additional							
Governance Milestones (non AV- driving)		7. Finalize agency coordination plan aimed at engaging appropriate public sector agencies at state and local levels (e.g. local departments of health and	N/A	N/A	Completed	Pass & Complete	N/A
driving)							
		8. Finalize workforce communication and engagement plan	6/30/2016	N/A	Completed	Pass & Complete	
	-						



New York State Department of Health Delivery System Reform Incentive Payment (DSRIP) Program

Sa	Save & Return		Achievement Value (AV) Scorecard DY5, Q2 July 1, 2019 - September 30, Mount Sinai PPS, LLC - Domain 1 Orgo				
	Print				Mount	Sinai PPS, LLC - Domain 1 Orge	
		9. Inclusion of CBOs in PPS Implementation	N/A	N/A	Completed	Pass & Complete	
		Major Risks to Implementation & Risk Mitigation Strategies	N/A	N/A	In Process	Pass & Ongoing	
				- -			
		Major Dependencies on Organizational Workstreams	N/A	N/A	In Process	Pass & Ongoing	
-							
		Roles and Responsibilities	N/A	N/A	In Process	Pass & Ongoing	
Additional Governance							
Topic Areas		Key Stakeholders	N/A	N/A	In Process	Pass & Ongoing	
				- -			
-		IT Expectations	N/A	N/A	In Process	Pass & Ongoing	
		Progress Reporting	N/A	N/A	In Process	Pass & Ongoing	
			Total				

Section 03 - Financial Sustainability



Save & Return

Print

Achievement Value (AV) Scorecard DY5, Q2 July 1, 2019 - September 30, 2019 (Payment Mount Sinai PPS, LLC - Domain 1 Organizational AVs

Process Measure	AV Driving	Milestone	Required Due Date	Committed Due Date	Milestone Status	Reviewer Status	AV Awarded
		1. Finalize PPS finance structure, including reporting structure	12/31/2015	N/A	Completed	Pass & Complete	
Financial Stability Update	•	2. Perform network financial health current state assessment and develop financial sustainability strategy to address key issues.	3/31/2016	N/A	Completed	Pass & Complete	
		 Finalize Compliance Plan consistent with New York State Social Services Law 363-d 	12/31/2015	N/A	Completed	Pass & Complete	
		4. Develop a Value Based Needs Assessment "VNA"	3/31/2017	N/A	Completed	Pass & Complete	1
PPS Transition to Value		5. Develop an implementation plan geared towards addressing the needs identified within your VNA	12/31/2016	12/31/2016	Completed	Pass & Complete	
Based							
Additional		6. Develop partner engagement schedule for partners for VBP education and training	TBD	N/A	Completed	Pass & Complete	
PPS							



Save & Return

New York State Department of Health Delivery System Reform Incentive Payment (DSRIP) Program

Achievement Value (AV) Scorecard DY5, Q2 July 1, 2019 - September 30, 2019 (Payment

	Print				Mount	: Sinai PPS, LLC - Domain 1 Orgo
Transition to Value		7. PPS Defined VBP Milestone #7 – Data Analytics	a TBD	N/A	Completed	Pass & Complete
Based						
Payment - System		8. PPS Defined VBP Milestone #8 – Care Coordination	TBD	N/A	Completed	Fail
		The PPS failed to explain how the	steps of this milesto	nes relate to the	e PPS' VBP suppo	ort implementation plan.
		Major Risks to Implementation & Risk Mitigation Strategies	N/A	N/A	In Process	Pass & Ongoing
-		Major Dependencies on Organizational Workstreams	N/A	N/A	In Process	Pass & Ongoing
		Roles and Responsibilities	N/A	N/A	In Process	Pass & Ongoing
Additional Financial						
Stability Topic Areas		Key Stakeholders	N/A	N/A	In Process	Pass & Ongoing
-		IT Expectations	N/A	N/A	In Process	Pass & Ongoing
		Progress Reporting	N/A	N/A	In Process	Pass & Ongoing

NEW YORK STATE Of Health Medicaid Redesign Team	New York State Depart Delivery System Reform Incentive Payment (I	
Save & Return	Achievement Value (AV) Scorecard DY5, Q2 July 1, 2019 - September 30, .	
Print	Mount Sinai PPS, LLC - Domain 1 Orgo	nizational AVs
	Total	1

	Section 04 - Cultural Competency & Health Literacy							
Process Measure	AV Driving	Milestone	Required Due Date	Committed Due Date	Milestone Status	Reviewer Status	AV Awarded	
		 Finalize cultural competency / health literacy strategy. 	12/31/2015	N/A	Completed	Pass & Complete		
Cultural Competency /Health Literacy								
		2. Develop a training strategy focused on addressing the drivers of health disparities (beyond the availability of language- appropriate material).	6/30/2016	N/A	Completed	Pass & Complete	1	
		Major Risks to Implementation & Risk Mitigation Strategies	N/A	N/A	In Process	Pass & Ongoing		
		Major Dependencies on Organizational Workstreams	N/A	N/A	In Process	Pass & Ongoing		
Additional		Roles and Responsibilities	N/A	N/A	In Process	Pass & Ongoing		
Cultural Competency							N/A	
/Health Literacy		Key Stakeholders	N/A	N/A	In Process	Pass & Ongoing		



S	ave & Re	eturn	Achievement Value (AV) Scorecard DY5, Q2 July 1, 2019 - September 30, Mount Sinai PPS, LLC - Domain 1 Orgo				
2 martine and a second	Print				Wount	: Sinai PPS, LLC - Domain 1 Orge	
Topic Areas							
		IT Expectations	N/A	N/A	In Process	Pass & Ongoing	
		Progress Reporting	N/A	N/A	In Process	Pass & Ongoing	
				•			
			Total				

		Sect	tion 05 - IT Syster	ns and Processes	S		
Process Measure	AV Driving	Milestone	Required Due Date	Committed Due Date	Milestone Status	Reviewer Status	AV Awarded
		1. Perform current state assessment of IT capabilities across network, identifying any critical gaps, including readiness for data sharing and the implementation of interoperable IT platform(s).	9/30/2016	N/A	Complete	Pass & Complete	
		 Develop an IT Change Management Strategy. 	12/31/2016	N/A	Complete	Pass & Complete	
IT Systems							
IT Systems and Processes		3. Develop roadmap to achieving clinical data sharing and interoperable systems across PPS network	N/A	N/A	In Process	Pass & Ongoing	N/A



Save & Return

New York State Department of Health Delivery System Reform Incentive Payment (DSRIP) Program

	Print				moun	. Sindi PPS, LLC - Domain 1 Orga	
		4. Develop a specific plan for engaging attributed members in Qualifying Entities	N/A	N/A	In Process	Pass & Ongoing	
		5. Develop a data security and confidentiality plan.	6/30/2016	N/A	Complete	Pass & Complete	
		Major Risks to Implementation & Risk Mitigation Strategies	N/A	N/A	In Process	Pass & Ongoing	
		Major Dependencies on Organizational Workstreams	N/A	N/A	In Process	Pass & Ongoing	
Additional							
IT Systems and		Roles and Responsibilities	N/A	N/A	In Process	Pass & Ongoing	N/A
Processes					- -		N/A
Topic Areas		Key Stakeholders	N/A	N/A	In Process	Pass & Ongoing	
		Progress Reporting	N/A	N/A	In Process	Pass & Ongoing	
					·		
			Total				0

Achievement Value (AV) Scorecard DY5, Q2 July 1, 2019 - September 30, 2019 (Payment Mount Sinai PPS, LLC - Domain 1 Organizational AVs

Section 06 - Performance Reporting




Save & Return

Print

Achievement Value (AV) Scorecard DY5, Q2 July 1, 2019 - September 30, 2019 (Payment Mount Sinai PPS, LLC - Domain 1 Organizational AVs

Process Measure	AV Driving	Milestone	Required Due Date	Committed Due Date	Milestone Status	Reviewer Status	AV Awarded
		1. Establish reporting structure for PPS- wide performance reporting and communication.	N/A	N/A	In Process	Pass & Ongoing	N/A
Performanc e Reporting	•	2. Develop training program for organizations and individuals throughout the network, focused on clinical quality and performance reporting.	N/A	N/A	In Process	Pass & Ongoing	N/A
		Major Risks to Implementation & Risk Mitigation Strategies	N/A	N/A	In Process	Pass & Ongoing	
		Major Dependencies on Organizational Workstreams	N/A	N/A	In Process	Pass & Ongoing	
		Roles and Responsibilities	N/A	N/A	In Process	Pass & Ongoing	
Additional Performanc							NI / A
e Reporting Topic Areas		Key Stakeholders	N/A	N/A	In Process	Pass & Ongoing	N/A
		IT Expectations	N/A	N/A	In Process	Pass & Ongoing	



Total

0

	Section 07 - Practitioner Engagement							
Process Measure	AV Driving	Milestone	Required Due Date	Committed Due Date	Milestone Status	Reviewer Status	AV Awarded	
		1. Develop Practitioners communication and engagement plan.	N/A	N/A	In Process	Pass & Ongoing		
Practitioner Engagement	•	 Develop training / education plan targeting practioners and other professional groups, designed to educate them about the DSRIP program and your PPS-specific quality improvement agenda. 	N/A	N/A	In Process	Pass & Ongoing	N/A	
		Major Risks to Implementation & Risk Mitigation Strategies	N/A	N/A	In Process	Pass & Ongoing		
		Major Dependencies on Organizational Workstreams	N/A	N/A	In Process	Pass & Ongoing		



Save & Return

Print

New York State Department of Health Delivery System Reform Incentive Payment (DSRIP) Program

Mount Sinai PPS, LLC - Domain 1 Organizational AVs

Achievement Value (AV) Scorecard DY5, Q2 July 1, 2019 - September 30, 2019 (Payment

Pass & Ongoing Roles and Responsibilities N/A N/A In Process Additional Practitioner N/A Engagement N/A Pass & Ongoing Key Stakeholders N/A In Process Topic Areas IT Expectations N/A N/A In Process Pass & Ongoing N/A N/A Progress Reporting Pass & Ongoing In Process Total 0

Section 08 - Population Health Management								
Process Measure	AV Driving	Milestone	Required Due Date	Committed Due Date	Milestone Status	Reviewer Status	AV Awarded	
		 Develop population health management roadmap. 	N/A	N/A	In Process	Pass & Ongoing	N/A	
Population							11/7	
Health		2. Finalize PPS-wide bed reduction plan.	N/A	N/A	In Process	Pass & Ongoing	N/A	
							N/A	
		Major Risks to Implementation & Risk Mitigation Strategies	N/A	N/A	In Process	Pass & Ongoing		



Sa	ve & Re	eturn	Achieveme	Achievement Value (AV) Scorecard DY5, Q2 July 1, 2019 - September 30, 2 Mount Sinai PPS, LLC - Domain 1 Orga					
	Print				Would	Sinai PPS, LLC - Domain 1 Orga			
	-								
		Major Dependencies on Organizational Workstreams	N/A	N/A	In Process	Pass & Ongoing			
		Roles and Responsibilities	N/A	N/A	In Process	Pass & Ongoing			
Additional Population									
Health Topic Areas		Key Stakeholders	N/A	N/A	In Process	Pass & Ongoing			
		IT Expectations	N/A	N/A	In Process	Pass & Ongoing			
		Progress Reporting	N/A	N/A	In Process	Pass & Ongoing			
			Total						

	Section 09 - Clinical Integration							
Process Measure	AV Driving	Milestone	Required Due Date	Committed Due Date	Milestone Status	Reviewer Status	AV Awarded	
		1. Perform a clinical integration 'needs assessment'.	12/31/2016	N/A	Completed	Pass & Complete	NI / A	
Clinical							N/A	



Save & Return

New York State Department of Health Delivery System Reform Incentive Payment (DSRIP) Program

Print Integration Pass & Ongoing 2. Develop a Clinical Integration strategy. N/A N/A In Process N/A Major Risks to Implementation & Risk N/A N/A Pass & Ongoing In Process Mitigation Strategies Major Dependencies on Organizational N/A N/A Pass & Ongoing In Process Workstreams Roles and Responsibilities N/A N/A Pass & Ongoing In Process Additional Clinical N/A Integration Key Stakeholders N/A N/A Pass & Ongoing In Process Topic Areas IT Expectations N/A N/A Pass & Ongoing In Process 0 N/A Pass & Ongoing N/A Progress Reporting In Process Total 0

Achievement Value (AV) Scorecard DY5, Q2 July 1, 2019 - September 30, 2019 (Payment Mount Sinai PPS, LLC - Domain 1 Organizational AVs





Achievement Value (AV) Scorecard DY5, Q2 July 1, 2019 - September 30, 2019 (Payment Quarter) Mount Sinai PPS, LLC AV Adjustments

AV Adjustment Scoresheet										
	AVs Per	AV/a Dor Total		Total Total AVs		Total AVs Awarded		Adjusted	Net AVs Awarded	
Adjustment	Project	Projects	Available	Net	Percentage		Net	Percentage AV		
	Filipett	Selected	Available	Awarded	AV	AVS	Awarded	Percentage AV		
Organizational Adjustments (applied to all projects)	5.00	10.00	50.00	50.00	100%	0.00	50.00	100%		
Project Adjustments (applied to one project only)	Various	10.00	154.00	101.83	66%	0.00	101.83	66%		
Total			204.00	151.83	74%	0.00	151.83	74%		

Hide Reviewer Comments

Organizational

Project Adjustments

No AV Adjustments

Please note that there are no AV adjustments for Mount Sinai PPS, LLC in DY2, Q1



Save & Return

Print

New York State Department of Health Delivery System Reform Incentive Payment (DSRIP) Program

Mount Sinai PPS, LLC - Project 2.a.i

\$

\$

1,674,202

506,446

 Project Snapshot

 Project Domain
 System Transformation Projects (Domain 2)

 Project ID
 2.a.i

 Project Title
 Create an Integrated Delivery System focused on Evidence Based Medicine and Population Health Management

Payment Snapshot

Achievement Value (AV) Scorecard DY5, Q2 July 1, 2019 - September 30, 2019 (Payment Quarter)

			2.a.i Scores	heet					
Domain	Component	Review Status	AVs Available	Net AVs Awarded	Percentage AV	Domain Funding % (DY5)	Domain Funding % (DY5, Q2)	Payment Available (\$)	Net Payment Earned (\$)
	Domain 1 Organizational	Complete	5.00	5.00	100%				
Domain 1	Project Implementation Speed	N/A	N/A	N/A	0%	0%	0%	-	-
	Patient Engagement Speed	N/A	N/A	N/A	0%				
	Domain 1 Subtotal		5.00	5.00	100%	0%	0%	-	-
Domain 2	Domain 2 Pay for Reporting (P4R)	Complete	5.00	5.00	100%	7%	7%	117,194	117,194
Domain 2	Domain 2 Pay for Performance (P4P	Complete	10.00	2.50	25%	93%	93%	1,557,008	389,252
	Domain 2 Subtotal		15.00	7.50	50%	100%	100%	1,674,202	506,446
	Total	Complete	20.00	12.50	63%	100%	100%	1,674,202	506,446

Total Project 2.a.i AVs Awarded: 12.5 out of 20

DY5, Q2 Payment Available

DY5, Q2 Payment Earned

Hide Reviewer Comments

	Domain 1 Project Milestones - Project 2.a.i					
AV Driving	Project Requirement and Metric/Deliverable	Required Due Date	Committed Due Date	Milestone Status	Reviewer Status	AVs Awarded
	Module 1 - Major risks to implementation and mitigation strategies	Ongoing	N/A		Pass & Ongoing	N/A
	Enter Reviewer Comment					



Save & Return	
Print	

Achievement Value (AV) Scorecard DY5, Q2 July 1, 2019 - September 30, 2019 (Payment Quarter) Mount Sinai PPS, LLC - Project 2.a.i

Module 2 - Project Implementation Speed	Ongoing	N/A	Completed	Please Select	N/A
Enter Reviewer Comment					
Total					0.00

	Domain 1 Project Prescribed N	lilestones - P	roject 2.a.i			
AV Driving	Project Requirement and Metric/Deliverable	Required Due Date	Committed Due Date	Milestone Status	Reviewer Status	AVs Awarded
•	1. All PPS providers must be included in the Integrated Delivery System. The IDS should include all medical, behavioral, post-acute, long-term care, and community-based service providers within the PPS network; additionally, the IDS structure must include payers and social service organizations, as necessary to support its strategy.	9/30/2018	9/30/2018	Completed	Fail	N/A
	Enter Revie	wer Commer	ot			
	 Utilize partnering HH and ACO population health management systems and capabilities to implement the PPS' strategy towards evolving into an IDS. 	3/31/2017	3/31/2017	Completed	Pass & Complete	N/A
	Enter Revie	wer Commer	t			
	3. Ensure patients receive appropriate health care and community support, including medical and behavioral health, post-acute care, long term care and public health services.	3/31/2017	3/31/2017	Completed	Pass & Complete	N/A
	Enter Revie	wer Commer	t			
•	4. Ensure that all PPS safety net providers are actively sharing EHR systems with local health information exchange/RHIO/SHIN-NY and sharing health information among clinical partners, including directed exchange (secure messaging), alerts and patient record look up, by the end of Demonstration Year (DY) 3.	3/31/2018	3/31/2018	Completed	Pass & Complete	N/A



Print Mount Sinai PPS, LLC - Project 2.a.i					
Enter Reviewer Comment					
5. Ensure that EHR systems used by participating safety net providers meet Meaningful Use and PCMH Level 3 standards and/or APCM by the end of Demonstration Year 3.	3/31/2018	3/31/2018	Completed	Fail	N/A
Enter Revie	ewer Commer	nt			
6. Perform population health management by actively using EHRs and other IT platforms, including use of targeted patient registries, for all participating safety net providers.	9/30/2018	9/30/2018	Completed	Fail	N/A
Enter Revie	ewer Commer	nt			
7. Achieve 2014 Level 3 PCMH primary care certification and/or meet state-determined criteria for Advanced Primary Care Models for all participating PCPs, expand access to primary care providers, and meet EHR Meaningful Use standards by the end of DY 3.	3/31/2018	3/31/2018	Completed	Fail	N/A
Enter Revie	ewer Commer	nt			
8. Contract with Medicaid Managed Care Organizations and other payers, as appropriate, as an integrated system and establish value-based payment arrangements.			In Process	Pass & Ongoing	N/A
Enter Reviewer Comment					
9. Establish monthly meetings with Medicaid MCOs to discuss utilization trends, performance issues, and payment reform.	3/31/2017	3/31/2017	Completed	Pass & Complete	N/A
Enter Revie	ewer Commer	nt			
10. Re-enforce the transition towards value-based payment reform by aligning provider compensation to patient outcomes.	9/30/2018	9/30/2018	Completed	Pass & Complete	N/A
Enter Revie	ewer Commer	nt			

Achievement Value (AV) Scorecard DY5, Q2 July 1, 2019 - September 30, 2019 (Payment Quarter) Mount Sinai PPS, LLC - Project 2.a.i

Save & Return



Save & F	Return
----------	--------

Print

Achievement Value (AV) Scorecard DY5, Q2 July 1, 2019 - September 30, 2019 (Payment Quarter) Mount Sinai PPS, LLC - Project 2.a.i

	11. Engage patients in the integrated delivery system through outreach and navigation activities, leveraging community health workers, peers, and culturally competent community-based organizations, as	9/30/2017	9/30/2017	Completed	Pass & Complete	N/A
	Enter Reviewer Comment					
Total						0.00

Total

	Domain 2 Pay for Reporting		
AV Driving	Measure	Reviewer Status	AVs Awarded
	Medicaid Spending on ER and Inpatient Services ±	Pass & Ongoing	1
	Enter Reviewer Comment		
	Medicaid spending on Primary Care and community based behavioral health care	Pass & Ongoing	1
	Enter Reviewer Comment		
	Percent of eligible providers with participating agreements with RHIOs, meeting Meaningful Use criteria and able to participate in bidirectional exchange	Pass & Ongoing	1
	Enter Reviewer Comment		
	Percent of PCP meeting PCMH (NCQA) or Advance Primary Care (SHIP) standards	Pass & Ongoing	1
	Enter Reviewer Comment		-
	Percent of total Medicaid provider reimbursement received through sub-capitation or other forms of non-FFS reimbursement	Pass & Ongoing	1
	Enter Reviewer Comment		
	Total		5.00





Achievement Value (AV) Scorecard DY5, Q2 July 1, 2019 - September 30, 2019 (Payment Quarter) Mount Sinai PPS, LLC - Project 2.a.i

AV DrivingReviewReviewer StaAdult Access to Preventive or Ambulatory Care - 20 to 44 yearsFileImage: Adult Access to Preventive or Ambulatory Care - 20 to 44 yearsFileImage: Adult Access to Preventive or Ambulatory Care - 45 to 64 yearsFileImage: Adult Access to Preventive or Ambulatory Care - 45 to 64 yearsFileImage: Adult Access to Preventive or Ambulatory Care - 65 and olderFileImage: Adult Access to Preventive or Ambulatory Care - 65 and olderFileImage: Adult Access to Preventive or Ambulatory Care - 65 and olderFileImage: Adult Access to Preventive or Ambulatory Care - 65 and olderFileImage: Adult Access to Preventive or Ambulatory Care - 65 and olderFileImage: Adult Access to Preventive or Ambulatory Care - 65 and olderFileImage: Adult Access to Preventive or Ambulatory Care - 65 and olderFileImage: Adult Access to Preventive or Ambulatory Care - 65 and olderFileImage: Adult Access to Primary Care - 12 to 24 monthsFileImage: Adult Access to Primary Care - 25 months to 6 yearsFileImage: Adult Access to Primary Care - 12 to 19 yearsFileImage: Adult Access to Primary Care - 12 to 19 yearsFileImage: Adult Access to Primary Care - 12 to 19 yearsFileImage: Adult Access to Primary Care - 12 to 19 yearsFileImage: Adult Access to Primary Care - 12 to 19 yearsFileImage: Adult Access to Primary Care - 12 to 19 yearsFileImage: Adult Access to Primary Care - 12 to 19 yearsFileImage: Adult Access to Primary Care	100 Autored 0 0 0 0 0 0 0 10g 0.25
Enter Reviewer Comment Adult Access to Preventive or Ambulatory Care - 45 to 64 years Fail Enter Reviewer Comment Enter Reviewer Comment Adult Access to Preventive or Ambulatory Care - 65 and older Fail Adult Access to Preventive or Ambulatory Care - 65 and older Fail Enter Reviewer Comment Fail CAHPS Measures - Care Coordination with provider up-to-date about care received from other providers Fail Enter Reviewer Comment Enter Reviewer Comment Children's Access to Primary Care- 12 to 24 months Pass & Onge Enter Reviewer Comment Fail Enter Reviewer Comment Fail Children's Access to Primary Care- 25 months to 6 years Fail Enter Reviewer Comment Fail Enter Reviewer Comment Fail Children's Access to Primary Care- 7 to 11 years Fail Enter Reviewer Comment Fail Enter Reviewer Co	0 0 0 0 ing 0.25
Adult Access to Preventive or Ambulatory Care - 45 to 64 years Fail Adult Access to Preventive or Ambulatory Care - 65 and older Fail Adult Access to Preventive or Ambulatory Care - 65 and older Fail Adult Access to Preventive or Ambulatory Care - 65 and older Fail Children's Measures - Care Coordination with provider up-to-date about care received from other providers Fail Children's Access to Primary Care - 12 to 24 months Pass & Ongo Children's Access to Primary Care - 25 months to 6 years Fail Children's Access to Primary Care - 25 months to 6 years Fail Children's Access to Primary Care - 7 to 11 years Fail Children's Access to Primary Care - 12 to 19 years Pass & Ongo Children's Access to Primary Care - 12 to 19 years Pass & Ongo Children's Access to Primary Care - 12 to 19 years Pass & Ongo Children's Access to Primary Care - 12 to 19 years Pass & Ongo Children's Access to Primary Care - 12 to 19 years Pass & Ongo Children's Access to Primary Care - 12 to 19 years Pass & Ongo Children's Access to Primary Care - 12 to 19 years Pass & Ongo Children's Access to Primary Care - 12 to 19 years Pass & Ongo Children's Access to Primary Care - 12 to 19 years	0 0 ing 0.25
Image: Problem interfact and the service of the se	0 0 ing 0.25
Adult Access to Preventive or Ambulatory Care - 65 and older Fail Enter Reviewer Comment Enter Reviewer Comment CAHPS Measures - Care Coordination with provider up-to-date about care received from other providers Fail Enter Reviewer Comment Enter Reviewer Comment Children's Access to Primary Care- 12 to 24 months Pass & Onge Children's Access to Primary Care- 25 months to 6 years Fail Children's Access to Primary Care- 25 months to 6 years Fail Children's Access to Primary Care- 7 to 11 years Fail Children's Access to Primary Care- 12 to 19 years Pass & Onge Children's Access to Primary Care- 12 to 19 years Pass & Onge Getting Timely Appointments, Care and information (Q6, 8, 10, and 12) Fail Enter Reviewer Comment Fail	0 ing 0.25
Enter Reviewer Comment CAHPS Measures - Care Coordination with provider up-to-date about care received from other providers Fail Enter Reviewer Comment Enter Reviewer Comment Children's Access to Primary Care- 12 to 24 months Pass & Ongo Children's Access to Primary Care- 25 months to 6 years Fail Children's Access to Primary Care- 7 to 11 years Fail Children's Access to Primary Care- 7 to 11 years Fail Children's Access to Primary Care- 12 to 19 years Pass & Ongo Children's Access to Primary Care- 12 to 19 years Pass & Ongo Children's Access to Primary Care- 12 to 19 years Fail Children's Access to Primary Care- 12 to 19 years Pass & Ongo Enter Reviewer Comment Enter Reviewer Comment Enter Reviewer Comment Fail	0 ing 0.25
CAHPS Measures - Care Coordination with provider up-to-date about care received from other providers Fail Enter Reviewer Comment Enter Reviewer Comment Children's Access to Primary Care- 12 to 24 months Pass & Ongo Children's Access to Primary Care- 25 months to 6 years Fail Children's Access to Primary Care- 25 months to 6 years Fail Children's Access to Primary Care- 7 to 11 years Fail Children's Access to Primary Care- 7 to 11 years Fail Children's Access to Primary Care- 12 to 19 years Pass & Ongo Children's Access to Primary Care- 12 to 19 years Pass & Ongo Children's Access to Primary Care- 12 to 19 years Pass & Ongo Children's Access to Primary Care- 12 to 19 years Pass & Ongo Children's Access to Primary Care- 12 to 19 years Pass & Ongo Children's Access to Primary Care- 12 to 19 years Pass & Ongo Children's Access to Primary Care- 12 to 19 years Pass & Ongo Children's Access to Primary Care- 12 to 19 years Pass & Ongo Children's Access to Primary Care- 12 to 19 years Pass & Ongo Children's Access to Primary Care- 12 to 19 years Pass & Ongo Children's Access to Primary Care and information (Q6, 8, 10, and 12) Fail	ing 0.25
Enter Reviewer Comment Children's Access to Primary Care- 12 to 24 months Pass & Ongo Enter Reviewer Comment Enter Reviewer Comment Children's Access to Primary Care- 25 months to 6 years Fail Children's Access to Primary Care- 7 to 11 years Enter Reviewer Comment Children's Access to Primary Care- 7 to 11 years Fail Children's Access to Primary Care- 7 to 11 years Fail Children's Access to Primary Care- 7 to 11 years Fail Enter Reviewer Comment Fail Children's Access to Primary Care- 7 to 19 years Pass & Ongo Getting Timely Appointments, Care and information (Q6, 8, 10, and 12) Pass & Ongo Enter Reviewer Comment Fail	ing 0.25
Children's Access to Primary Care- 12 to 24 months Pass & Ongot Enter Reviewer Comment Enter Reviewer Comment Children's Access to Primary Care- 25 months to 6 years Fail Children's Access to Primary Care- 7 to 11 years Enter Reviewer Comment Children's Access to Primary Care- 7 to 11 years Fail Children's Access to Primary Care- 7 to 11 years Fail Children's Access to Primary Care- 7 to 11 years Pass & Ongot Children's Access to Primary Care- 12 to 19 years Pass & Ongot Children's Access to Primary Care- 12 to 19 years Pass & Ongot Getting Timely Appointments, Care and information (Q6, 8, 10, and 12) Fail Enter Reviewer Comment Fail	
Enter Reviewer Comment Children's Access to Primary Care- 25 months to 6 years Fail Enter Reviewer Comment Fail Children's Access to Primary Care- 7 to 11 years Fail Children's Access to Primary Care- 7 to 11 years Fail Children's Access to Primary Care- 7 to 11 years Fail Children's Access to Primary Care- 7 to 11 years Fail Children's Access to Primary Care- 12 to 19 years Pass & Ongo Children's Access to Primary Care- 12 to 19 years Pass & Ongo Getting Timely Appointments, Care and information (Q6, 8, 10, and 12) Fail Enter Reviewer Comment Fail	
Children's Access to Primary Care- 25 months to 6 years Fail Enter Reviewer Comment Fail Children's Access to Primary Care- 7 to 11 years Fail Children's Access to Primary Care- 7 to 11 years Fail Children's Access to Primary Care- 7 to 11 years Fail Children's Access to Primary Care- 12 to 19 years Pass & Ongo Children's Access to Primary Care- 12 to 19 years Pass & Ongo Getting Timely Appointments, Care and information (Q6, 8, 10, and 12) Fail Enter Reviewer Comment Fail	
Enter Reviewer Comment Children's Access to Primary Care- 7 to 11 years Fail Enter Reviewer Comment Fail Children's Access to Primary Care- 12 to 19 years Pass & Ongo Children's Access to Primary Care- 12 to 19 years Pass & Ongo Enter Reviewer Comment Pass & Ongo Getting Timely Appointments, Care and information (Q6, 8, 10, and 12) Fail Enter Reviewer Comment Fail	
Children's Access to Primary Care- 7 to 11 years Fail Enter Reviewer Comment Fail Children's Access to Primary Care- 12 to 19 years Pass & Onge Enter Reviewer Comment Pass & Onge Getting Timely Appointments, Care and information (Q6, 8, 10, and 12) Fail Enter Reviewer Comment Fail	0
Enter Reviewer Comment Children's Access to Primary Care- 12 to 19 years Pass & Ongo Enter Reviewer Comment Pass & Ongo Enter Reviewer Comment Pass & Ongo Getting Timely Appointments, Care and information (Q6, 8, 10, and 12) Fail Enter Reviewer Comment Fail	
Children's Access to Primary Care- 12 to 19 years Pass & Ongo Enter Reviewer Comment Pass & Ongo Getting Timely Appointments, Care and information (Q6, 8, 10, and 12) Fail Enter Reviewer Comment Enter Reviewer Comment	0
Enter Reviewer Comment Getting Timely Appointments, Care and information (Q6, 8, 10, and 12) Enter Reviewer Comment	
Getting Timely Appointments, Care and information (Q6, 8, 10, and 12) Enter Reviewer Comment	ing 0.25
Enter Reviewer Comment	
	0
H-CAHPS – Care Transition Metrics Fail	0
Enter Reviewer Comment	
Potentially Avoidable Emergency Room Visits Fail	0
Enter Reviewer Comment	
Potentially Avoidable Readmissions Pass & Ongo	ing 1
Enter Reviewer Comment	
PDI 90– Composite of all measures +/- Pass & Ongo	ing 1
Enter Reviewer Comment	
PQI 90 – Composite of all measures +/- Fail	1.0
Enter Reviewer Comment	0

N N N	TATE of Health		New York State Departme n Incentive Payment (DSF	
	Save & Return	Achievement Value (AV) Scorecard DY5, Q2 July 1, 2019 - Sep	otember 30, 2019 (Payme Mount Sinai PPS, LLC -	-
<u>p</u>	Print			
	Primary Care - Length of Relationship - Q3		Fail	0
		Enter Reviewer Comment		
	Primary Care - Usual Source of Care - Q2		Fail	0
		Enter Reviewer Comment		
Total 2				



Save & Return Print Achievement Value (AV) Scorecard DY5, Q2 July 1, 2019 - September 30, 2019 (Payment Quarter) Mount Sinai PPS, LLC - Project 2.b.iv

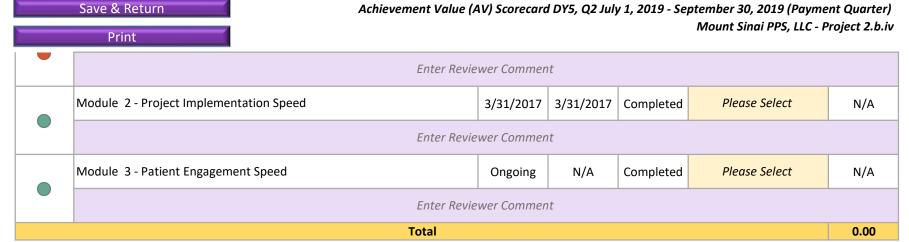
	Project Snapshot	Payment Snapsho	pt	
Project Domain	System Transformation Projects (Domain 2)	DY5, Q2 Payment Available	\$	1,201,673
Project ID	2.b.iv	DY5, Q2 Payment Earned	\$	363,506
Project Title	Care transitions intervention patients with a care transition plan developed prior to discharge.			

			2.b.iv Scores	heet															
Domain	Component	Review Status	AVs Available	Net AVs Awarded	Percentage AV	Domain Funding % (DY5)	Domain Funding % (DY5, Q2)	Payment Available (\$)	Net Payment Earned (\$)										
	Domain 1 Organizational	Complete	5.00	5.00	100%	0% 0%													
Domain 1	Project Implementation Speed	N/A	N/A	N/A	0%		0%	-	-										
	Patient Engagement Speed	N/A	N/A	N/A	0%														
	Domain 1 Subtotal			5.00	100%	0%	0%	-	-										
Domain 2	Domain 2 Pay for Reporting (P4R)	Complete	5.00	5.00	100%	7%	7%	84,117	84,117										
Domain 2	Domain 2 Pay for Performance (P4P)	Complete	10.00	2.50	25%	93%	93%	1,117,556	279,389										
	Domain 2 Subtotal			7.50	50%	100%	100%	1,201,673	363,506										
	Total	Complete	20.00	12.50	63%	100%	100%	1,201,673	363,506										

Total Project 2.b.iv AVs Awarded: 12.5 out of 20

Hide Reviewer Comments

Domain 1 Project Milestones - Project 2.b.iv						
AV Driving	Project Requirement and Metric/Deliverable	Required Due Date	Committed Due Date	Milestone Status	Reviewer Status	AVs Awarded
	Module 1 - Major risks to implementation and mitigation strategies	Ongoing	N/A	In Process	Pass & Ongoing	N/A



	Domain 1 Project Prescribed Milestones - Project 2.b.iv						
AV Driving	Project Requirement and Metric/Deliverable	Required Due Date	Committed Due Date	Milestone Status	Reviewer Status	AVs Awarded	
	1. Develop standardized protocols for a Care Transitions Intervention						
1	Model with all participating hospitals, partnering with a home care service or other appropriate community agency.	3/31/2017	3/31/2017	Completed	Pass & Complete	N/A	
	Enter Reviewer Comment						
	 Engage with the Medicaid Managed Care Organizations and Health Homes to develop transition of care protocols that will ensure appropriate post-discharge protocols are followed. 	9/30/2017	9/30/2017	Completed	Pass & Complete	N/A	
	Enter Reviewer Comment						
	3. Ensure required social services participate in the project.	9/30/2017	9/30/2017	Completed	Pass & Complete	N/A	
	Enter Reviewer Comment						

Save & Return

NEW YORK STATE

of Health

Department

Medicaid Redesign Team



Save & Return Achievement Value (AV) Scorecard DY5, Q2 July 1, 2019 - September 30, 2019 (Payment Quarter) Mount Sinai PPS, LLC - Project 2.b.iv Print 4. Transition of care protocols will include early notification of planned discharges and the ability of the transition care manager to visit the 3/31/2017 3/31/2017 Pass & Complete N/A Completed patient in the hospital to develop the transition of care services. Enter Reviewer Comment 5. Protocols will include care record transitions with timely updates 3/31/2017 3/31/2017 Completed Pass & Complete N/A provided to the members' providers, particularly primary care provider. Enter Reviewer Comment 3/31/2017 3/31/2017 6. Ensure that a 30-day transition of care period is established. Pass & Complete N/A Completed Enter Reviewer Comment 7. Use EHRs and other technical platforms to track all patients engaged Pass & Complete N/A 3/31/2017 3/31/2017 Completed in the project. Enter Reviewer Comment Total 0.00

	Domain 2 Pay for Reporting		
AV Driving	Measure	Reviewer Status	Avs
	Medicaid Spending on ER and Inpatient Services ±	Pass & Ongoing	1
	Enter Reviewer Comment		
	Medicaid spending on Primary Care and community based behavioral health care	Pass & Ongoing	1
	Enter Reviewer Comment		
	Percent of eligible providers with participating agreements with RHIOs, meeting Meaningful Use criteria and	Pass & Ongoing	1
	Enter Reviewer Comment		
	Percent of PCP meeting PCMH (NCQA) or Advance Primary Care (SHIP) standards	Pass & Ongoing	1
	Enter Reviewer Comment		
	Percent of total Medicaid provider reimbursement received through sub-capitation or other forms of non-FFS	Pass & Ongoing	1

Achievement Value (AV) Scorecard DY5, Q2 July 1, 2019 - September 30, 2019 (Payment Quarter) Mount Sinai PPS, LLC - Project 2.b.iv

Enter Reviewer Comment	
Total	5.00

	Domain 2 Pay for Performance		AVS
AV Driving	Measure	Reviewer Status	Awardad
	Adult Access to Preventive or Ambulatory Care - 20 to 44 years	Fail	0
	Enter Reviewer Comment		
	Adult Access to Preventive or Ambulatory Care - 45 to 64 years	Fail	0
	Enter Reviewer Comment		
	Adult Access to Preventive or Ambulatory Care - 65 and older	Fail	0
	Enter Reviewer Comment		
	CAHPS Measures - Care Coordination with provider up-to-date about care received from other providers	Fail	0
	Enter Reviewer Comment		
	Children's Access to Primary Care- 12 to 24 months	Pass & Ongoing	0.25
	Enter Reviewer Comment		
	Children's Access to Primary Care- 25 months to 6 years	Fail	0
	Enter Reviewer Comment		
	Children's Access to Primary Care- 7 to 11 years	Fail	0
	Enter Reviewer Comment		
	Children's Access to Primary Care- 12 to 19 years	Pass & Ongoing	0.25
	Enter Reviewer Comment		
	Getting Timely Appointments, Care and information (Q6, 8, 10, and 12)	Fail	0
	Enter Reviewer Comment		
	H-CAHPS – Care Transition Metrics	Fail	0
	Enter Reviewer Comment		
	Potentially Avoidable Emergency Room Visits	Fail	0
	Enter Reviewer Comment		
	Potentially Avoidable Readmissions	Pass & Ongoing	1
	Enter Reviewer Comment	00	
	PDI 90– Composite of all measures +/-	Pass & Ongoing	1



Save & Return

Print

2	NEW VORK STATE of Health Medicaid Redesign Team		New York State Departme m Incentive Payment (DSR	
	Save & Return Achievement Value (AV) Scorecard DY5, Q2 July 1, 2019 - September 30, 2019 (Payment			
	Print		Mount Sinai PPS, LLC - Pl	roject 2.b.iv
		Enter Reviewer Comment		
	PQI 90 – Composite of all measures +/-		Fail	0
		Enter Reviewer Comment		
	Primary Care - Length of Relationship - Q3		Fail	0
		Enter Reviewer Comment		
	Primary Care - Usual Source of Care - Q2		Fail	0
		Enter Reviewer Comment		
Total				



Save & Return Print Achievement Value (AV) Scorecard DY5, Q2 July 1, 2019 - September 30, 2019 (Payment Quarter) Mount Sinai PPS, LLC - Project 2.b.viii


	Project Snapshot	Payment Snaps	not	
Project Domain	System Transformation Projects (Domain 2)	DY5, Q2 Payment Available	\$	1,302,613
Project ID	2.b.viii	DY5, Q2 Payment Earned	\$	394,040
Project Title	Hospital-Home Care Collaboration Solutions			

			2.b.viii Score	sheet					
Domain	Component	Review Status	AVs Available	Net AVs Awarded	Percentage AV	Domain Funding % (DY5)	Domain Funding % (DY5, Q2)	Payment Available (\$)	Net Payment Earned (\$)
	Domain 1 Organizational	Complete	5.00	5.00	100%		0%		
Domain 1	Project Implementation Speed	N/A	N/A	N/A	0%	0%		-	-
	Patient Engagement Speed	N/A	N/A	N/A	0%				
	Domain 1 Subtotal		5.00	5.00	100%	0%	0%	-	-
Domain 2	Domain 2 Pay for Reporting (P4R)	Complete	5.00	5.00	100%	7%	7%	91,183	91,183
Domain 2	Domain 2 Pay for Performance (P4P)	Complete	10.00	2.50	25%	93%	93%	1,211,430	302,858
	Domain 2 Subtotal		15.00	7.50	50%	100%	100%	1,302,613	394,040
	Total	Complete	20.00	12.50	63%	100%	100%	1,302,613	394,040

Total Project 2.b.viii AVs Awarded: 12.5 out of 20

Hide Reviewer Comments

Domain 1 Project Milestones - Project 2.b.viii						
AV Driving	Project Requirement and Metric/Deliverable	Required Due Date	Committed Due Date	Milestone Status	Reviewer Status	AVs Awarded
	Module 1 - Major risks to implementation and mitigation strategies	Ongoing	N/A	In Process	Pass & Ongoing	N/A



Print Enter Reviewer Comment Module 2 - Project Implementation Speed N/A Completed N/A Ongoing Please Select Enter Reviewer Comment Module 3 - Patient Engagement Speed N/A Completed Ongoing Please Select N/A Enter Reviewer Comment Total 0.00

	Domain 1 Project Prescribed Mi	ilestones - Pro	oject 2.b.viii			
AV Driving	Project Requirement and Metric/Deliverable	Required Due Date	Committed Due Date	Milestone Status	Reviewer Status	AVs Awarded
	 Assemble Rapid Response Teams (hospital/home care) to facilitate patient discharge to home and assure needed home care services are in place, including, if appropriate, hospice. 	9/30/2017	9/30/2017	Completed	Pass & Complete	N/A
Enter Reviewer Comment						
	2. Ensure home care staff have knowledge and skills to identify and respond to patient risks for readmission, as well as to support evidence- based medicine and chronic care management.	3/31/2017	3/31/2017	Completed	Pass & Complete	N/A
	Enter Reviewer Comment					
	3. Develop care pathways and other clinical tools for monitoring chronically ill patients, with the goal of early identification of potential instability and intervention to avoid hospital transfer.	3/31/2017	3/31/2017	Completed	Pass & Complete	N/A

Save & Return

Achievement Value (AV) Scorecard DY5, Q2 July 1, 2019 - September 30, 2019 (Payment Quarter) Mount Sinai PPS, LLC - Project 2.b.viii





Save & Return	
Print	

Achievement Value (AV) Scorecard DY5, Q2 July 1, 2019 - September 30, 2019 (Payment Quarter) Mount Sinai PPS, LLC - Project 2.b.viii

	Enter Reviewer Comment							
•	4. Educate all staff on care pathways and INTERACT-like principles.	3/31/2017	3/31/2017	Completed	Pass & Complete	N/A		
	Enter Revie	wer Commen)t					
	5. Develop Advance Care Planning tools to assist residents and families in expressing and documenting their wishes for near end of life and end of life care.	3/31/2017	3/31/2017	Completed	Pass & Complete	N/A		
	Enter Reviewer Comment							
	6. Create coaching program to facilitate and support implementation.	3/31/2017	3/31/2017	Completed	Pass & Complete	N/A		
	Enter Reviewer Comment							
	7. Educate patient and family/caretakers, to facilitate participation in planning of care.	3/31/2017	3/31/2017	Completed	Pass & Complete	N/A		
	Enter Reviewer Comment							
	8. Integrate primary care, behavioral health, pharmacy, and other services into the model in order to enhance coordination of care and medication management.	9/30/2017	9/30/2017	Completed	Pass & Complete	N/A		
Enter Reviewer Comment								
	 Utilize telehealth/telemedicine to enhance hospital-home care collaborations. 	9/30/2017	9/30/2017	Completed	Pass & Complete	N/A		
	Enter Reviewer Comment							



Save & Return

Print

Achievement Value (AV) Scorecard DY5, Q2 July 1, 2019 - September 30, 2019 (Payment Quarter) Mount Sinai PPS, LLC - Project 2.b.viii

10. Utilize interoperable EHR to enhance communication and avoid medication errors and/or duplicative services.	9/30/2017	9/30/2017	Completed	Pass & Complete	N/A				
Enter Revie	Enter Reviewer Comment								
11. Measure outcomes (including quality assessment/root cause analysis of transfer) in order to identify additional interventions.	9/30/2017	9/30/2017	Completed	Pass & Complete	N/A				
Enter Reviewer Comment									
12. Use EHRs and other technical platforms to track all patients engaged in the project.	3/31/2017	3/31/2017	Completed	Pass & Complete	N/A				
Enter Reviewer Comment									
Total									

	Domain 2 Pay for Reporting						
AV Driving	Measure	Reviewer Status	AVS Awardod				
	Medicaid Spending on ER and Inpatient Services ±	Pass & Ongoing	1				
	Enter Reviewer Comment						
	Medicaid spending on Primary Care and community based behavioral health care	Pass & Ongoing	1				
	Enter Reviewer Comment						
	Percent of eligible providers with participating agreements with RHIOs, meeting Meaningful Use criteria and	Pass & Ongoing	1				
	Enter Reviewer Comment						
	Percent of PCP meeting PCMH (NCQA) or Advance Primary Care (SHIP) standards	Pass & Ongoing	1				
	Enter Reviewer Comment						
	Percent of total Medicaid provider reimbursement received through sub-capitation or other forms of non-FFS	Pass & Ongoing	1				
	Enter Reviewer Comment						
	Total 5.00						

Domain 2 Pay for Performance



Save & Return

Print

Achievement Value (AV) Scorecard DY5, Q2 July 1, 2019 - September 30, 2019 (Payment Quarter) Mount Sinai PPS, LLC - Project 2.b.viii

AV Driving	Measure	Reviewer Status	Avs
	Adult Access to Preventive or Ambulatory Care - 20 to 44 years	Fail	0
	Enter Reviewer Comment		
	Adult Access to Preventive or Ambulatory Care - 45 to 64 years	Fail	0
	Enter Reviewer Comment		
	Adult Access to Preventive or Ambulatory Care - 65 and older	Fail	0
	Enter Reviewer Comment		
	CAHPS Measures - Care Coordination with provider up-to-date about care received from other providers	Fail	0
	Enter Reviewer Comment		
	Children's Access to Primary Care- 12 to 24 months	Pass & Ongoing	0.25
	Enter Reviewer Comment		
	Children's Access to Primary Care- 25 months to 6 years	Fail	0
	Enter Reviewer Comment		
	Children's Access to Primary Care- 7 to 11 years	Fail	0
	Enter Reviewer Comment		
	Children's Access to Primary Care- 12 to 19 years	Pass & Ongoing	0.25
	Enter Reviewer Comment		
	Getting Timely Appointments, Care and information (Q6, 8, 10, and 12)	Fail	0
	Enter Reviewer Comment		
	H-CAHPS – Care Transition Metrics	Fail	0
	Enter Reviewer Comment		
	Potentially Avoidable Emergency Room Visits	Fail	0
	Enter Reviewer Comment		
	Potentially Avoidable Readmissions	Pass & Ongoing	1
	Enter Reviewer Comment		
	PDI 90– Composite of all measures +/-	Pass & Ongoing	1
	Enter Reviewer Comment		
	PQI 90 – Composite of all measures +/-	Fail	0
	Enter Reviewer Comment		
	Primary Care - Length of Relationship - Q3	Fail	0

NY SH		dicaid design Team Deliver	New York State Departme ry System Reform Incentive Payment (DSF	
	Save & Return Print	Achievement Value (AV) Scorecard DY5, Q2	July 1, 2019 - September 30, 2019 (Payme Mount Sinai PPS, LLC - Pro	-
		Enter Reviewer Comment		
	Primary Care - Usual Source	e of Care - Q2	Fail	0
		Enter Reviewer Comment		
		Total		2.50



\$

\$

1,098,019

332,151

Save & Return Print Achievement Value (AV) Scorecard DY5, Q2 July 1, 2019 - September 30, 2019 (Payment Quarter) Mount Sinai PPS, LLC - Project 2.c.i

	Project Snapshot		Payment Snapshot
Project Domain	System Transformation Projects (Domain 2)	DY5, Q2 Payment Available	
Project ID	2.c.i	DY5, Q2 Payment Earned	
	To develop a community based health navigation		
Project Title	service to assist patients to access healthcare		
	services efficiently		

	2.c.i Scoresheet									
Domain	Component	Review Status	AVs Available	Net AVs Awarded	Percentage AV	Domain Funding % (DY5)	Domain Funding % (DY5, Q2)	Payment Available (\$)	Net Payment Earned (\$)	
	Domain 1 Organizational	Complete	5.00	5.00	100%					
Domain 1	Project Implementation Speed	N/A	N/A	N/A	0%	0%	0% 0%	-	-	
	Patient Engagement Speed	N/A	N/A	N/A	0%					
	Domain 1 Subtotal		5.00	5.00	100%	0%	0%	-	-	
Domain 2	Domain 2 Pay for Reporting (P4R)	Complete	5.00	5.00	100%	7%	7%	76,861	76,861	
Domain 2	Domain 2 Pay for Performance (P4P)	Complete	10.00	2.50	25%	93%	93%	1,021,158	255,290	
	Domain 2 Subtotal			7.50	50%	100%	100%	1,098,019	332,151	
	Total Complete			12.50	63%	100%	100%	1,098,019	332,151	

Total Project 2.c.i AVs Awarded: 12.5 out of 20

	Domain 1 Project Milestones - Project 2.c.i								
AV Driving	Project Requirement and Metric/Deliverable	Required Due Date	Committed Due Date	Milestone Status	Reviewer Status	AVs Awarded			
	Module 1 - Major risks to implementation and mitigation strategies	Ongoing	N/A	In Process	Pass & Ongoing	N/A			

Achievement Value (AV) Scorecard DY5, Q2 July 1, 2019 - September 30, 2019 (Payment Quarter) Mount Sinai PPS, LLC - Project 2.c.i

Enter Revie	wer Commen	nt						
Module 2 - Project Implementation Speed	Ongoing	N/A	Completed	Please Select	N/A			
Enter Reviewer Comment								
Module 3 - Patient Engagement Speed	Ongoing	N/A	Completed	Please Select	N/A			
Enter Reviewer Comment								
Total 0.00								

	Domain 1 Project Prescribed N	lilestones - P	roject 2.c.i						
AV Driving	Project Requirement and Metric/Deliverable	Required Due Date	Committed Due Date	Milestone Status	Reviewer Status	AVs Awarded			
	1. Create community-based health navigation services, with the goal of assisting patients in accessing healthcare services efficiently.	9/30/2017	9/30/2017	Completed	Pass & Complete	N/A			
	Enter Revie	wer Commer	nt						
	2. Develop a community care resource guide to assist the community resources and ensure compliance with protocols, under direction from a collaborating program oversight group of medical/behavioral health, community nursing, and social support services providers.	3/31/2017	3/31/2017	Completed	Pass & Complete	N/A			
	Enter Reviewer Comment								
	3. Recruit for community navigators, ideally spearheaded by residents in the targeted area to ensure community familiarity.	3/31/2017	3/31/2017	Completed	Pass & Complete	N/A			
	Enter Reviewer Comment								
	4. Resource appropriately for the community navigators, evaluating placement and service type.	9/30/2017	9/30/2017	Completed	Pass & Complete	N/A			



Save & Return Print



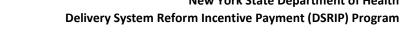
Save & Return

Print

Achievement Value (AV) Scorecard DY5, Q2 July 1, 2019 - September 30, 2019 (Payment Quarter) Mount Sinai PPS, LLC - Project 2.c.i

	Enter Reviewer Comment								
	5. Provide community navigators with access to non-clinical resources, such as transportation and housing services.	6/30/2017	6/30/2017	Completed	Pass & Complete	N/A			
	Enter Revie	ewer Commer	nt						
	6. Establish case loads and discharge processes to ensure efficiency in the system for community navigators who are following patients longitudinally.	3/31/2017	3/31/2017	Completed	Pass & Complete	N/A			
	Enter Reviewer Comment								
	7. Market the availability of community-based navigation services.	3/31/2017	3/31/2017	Completed	Pass & Complete	N/A			
	Enter Reviewer Comment								
	8. Use EHRs and other technical platforms to track all patients engaged in the project.	3/31/2017	3/31/2017	Completed	Pass & Complete	N/A			
	Enter Reviewer Comment								
Total 0.0									

	Domain 2 Pay for Reporting							
AV Driving	Measure	Reviewer Status	Avs					
	Medicaid Spending on ER and Inpatient Services ±	Pass & Ongoing	1					
	Enter Reviewer Comment							
	Medicaid spending on Primary Care and community based behavioral health care	Pass & Ongoing	1					
	Enter Reviewer Comment							
	Percent of eligible providers with participating agreements with RHIOs, meeting Meaningful Use criteria and	Pass & Ongoing	1					
	Enter Reviewer Comment							
	Percent of PCP meeting PCMH (NCQA) or Advance Primary Care (SHIP) standards	Pass & Ongoing	1					



Save & Return	Achievement Value (AV) Scorecard DY5, Q2 July 1, 2019 - Se	ptember 30, 2019 (Payme	nt Quarter)
Print		Mount Sinai PPS, LLC -	Project 2.c.i
	Enter Reviewer Comment		
Percent of total Medicaid provider reimburseme	nt received through sub-capitation or other forms of non-FFS	Pass & Ongoing	1
	Enter Reviewer Comment		
	Total		5.00
	Domain 2 Pay for Performance		

	Domain 2 Pay for Performance		
AV Driving	Measure	Reviewer Status	AVS Awardod
	Adult Access to Preventive or Ambulatory Care - 20 to 44 years	Fail	0
	Enter Reviewer Comment		
	Adult Access to Preventive or Ambulatory Care - 45 to 64 years	Fail	0
	Enter Reviewer Comment		
	Adult Access to Preventive or Ambulatory Care - 65 and older	Fail	0
	Enter Reviewer Comment		
	CAHPS Measures - Care Coordination with provider up-to-date about care received from other providers	Fail	0
	Enter Reviewer Comment		
	Children's Access to Primary Care- 12 to 24 months	Pass & Ongoing	0.25
	Enter Reviewer Comment		
	Children's Access to Primary Care- 25 months to 6 years	Fail	0
	Enter Reviewer Comment		
	Children's Access to Primary Care- 7 to 11 years	Fail	0
	Enter Reviewer Comment		
	Children's Access to Primary Care- 12 to 19 years	Pass & Ongoing	0.25
	Enter Reviewer Comment		
	Getting Timely Appointments, Care and information (Q6, 8, 10, and 12)	Fail	0
	Enter Reviewer Comment		
	H-CAHPS – Care Transition Metrics	Fail	0
	Enter Reviewer Comment		
	Potentially Avoidable Emergency Room Visits	Fail	0
	Enter Reviewer Comment		
	Potentially Avoidable Readmissions	Pass & Ongoing	1

Page 41



2	New York State Department of HealthMedicaid Redesign TeamNew York State Department of Heal Delivery System Reform Incentive Payment (DSRIP) Program						
E	Save & Return Achievement Value (AV) Scorecard DY5, Q2 July 1, 2019 - September 30, 2019 (Payment Qu						
	Print		Mount Sinai PPS, LLC -	Project 2.c.i			
		Enter Reviewer Comment					
	PDI 90– Composite of all measures +/-		Pass & Ongoing	1			
		Enter Reviewer Comment					
	PQI 90 – Composite of all measures +/-		Fail	0			
		Enter Reviewer Comment					
	Primary Care - Length of Relationship - Q3		Fail	0			
		Enter Reviewer Comment					
	Primary Care - Usual Source of Care - Q2		Fail	0			
		Enter Reviewer Comment					
		Total		2.50			



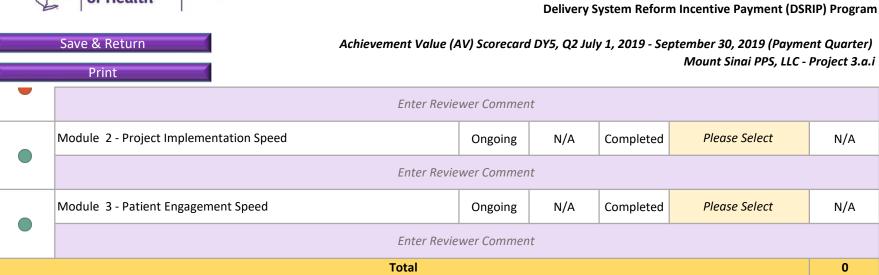
Save & Return Print Achievement Value (AV) Scorecard DY5, Q2 July 1, 2019 - September 30, 2019 (Payment Quarter) Mount Sinai PPS, LLC - Project 3.a.i

	Project Snapshot	Payment Snapsho	pt	
Project Domain	Clinical Improvement Projects (Domain 3)	DY5, Q2 Payment Available	\$	1,072,199
Project ID	3.a.i	DY5, Q2 Payment Earned	\$	348,465
Project Title	Integration of primary care and behavioral health services			

			3.a.i Scores	heet					
Domain	Component	Review Status	AVs Available	Net AVs Awarded	Percentage AV	Domain Funding % (DY5)	Domain Funding % (DY5, Q2)	Payment Available (\$)	Net Payment Earned (\$)
	Domain 1 Organizational	Complete	5.00	5.00	100%		0%	-	
Domain 1	Project Implementation Speed	N/A	N/A	N/A	0%	0%			-
	Patient Engagement Speed	N/A	N/A	N/A	0%				
	Domain 1 Subtotal		5.00	5.00	100%	0%	0%	-	-
Domain 3	Domain 3 Pay for Reporting (P4R)	Complete	10.00	10.00	100%	10%	10%	107,220	107,220
Domain 5	Domain 3 Pay for Performance	complete	10.00	2.50	25%	90%	90%	964,979	241,245
Domain 3 Subtotal Total Co			20.00	12.50	63%	100%	100%	1,072,199	348,465
		Complete	25.00	17.50	70%	100%	100%	1,072,199	348,465

Total Project 3.a.i AVs Awarded: 17.5 out of 25

Domain 1 Project Milestones - Project 3.a.i						
AV Driving	Project Requirement and Metric/Deliverable	Required Due Date	Committed Due Date	Milestone Status	Reviewer Status	AVs Awarded
	Module 1 - Major risks to implementation and mitigation strategies	Ongoing	N/A	In Process	Pass & Ongoing	N/A



		Domain 1 Project Prescribed Milestones	- Project 3.a	i Models 1,	2 and 3			
	✓ 3.a.i Model 1 ✓ 3.a.i Model 2 ✓ 3.a.i Model 3							
Model	AV Driving Project Requirement and Metric/Deliverable Required Due Date Committed Due Date Milestone Status Reviewer Status AV							
	•	1. Co-locate behavioral health services at primary care practice sites. All participating primary care practices must meet 2014 NCQA level 3 PCMH or Advance Primary Care Model standards by DY 3.	3/31/2018	3/31/2018	Completed	Pass & Complete	N/A	
		Ent	nter Reviewer Comment					
	 2. Develop collaborative evidence-based standards of care including medication management and care engagement process. 		3/31/2017	3/31/2017	Completed	Pass & Complete	N/A	
3.a.i Model 1		Enter Reviewer Comment						

Mount Sinai PPS, LLC - Project 3.a.i

New York State Department of Health

NEW YORK STATE Department of Health Medicaid Redesign Team



Save & Return

Print

New York State Department of Health Delivery System Reform Incentive Payment (DSRIP) Program

Achievement Value (AV) Scorecard DY5, Q2 July 1, 2019 - September 30, 2019 (Payment Quarter) Mount Sinai PPS, LLC - Project 3.a.i

		3. Conduct preventive care screenings, including behavioral health screenings (PHQ-2 or 9 for those screening positive, SBIRT) implemented for all patients to identify unmet needs.	3/31/2018	3/31/2018	Completed	Pass & Complete	N/A			
		Enter Reviewer Comment								
		4. Use EHRs or other technical platforms to track all patients engaged in this project.	3/31/2017	3/31/2017	Completed	Pass & Complete	N/A			
		En		Comment						
		5. Co-locate primary care services at behavioral health sites.	3/31/2018	3/31/2018	Completed	Pass & Complete	N/A			
		Enter Reviewer Comment								
	•	 Develop collaborative evidence-based standards of care including medication management and care engagement process. 	3/31/2017	3/31/2017	Completed	Pass & Complete	N/A			
		Enter Reviewer Comment								
3.a.i Model 2		7. Conduct preventive care screenings, including behavioral health screenings (PHQ-2 or 9 for those screening positive, SBIRT) implemented for all patients to identify unmet needs.	3/31/2018	3/31/2018	Completed	Pass & Complete	N/A			
		Enter Reviewer Comment								
		8. Use EHRs or other technical platforms to track all patients engaged in this project.	3/31/2017	3/31/2017	Completed	Pass & Complete	N/A			
		Enter Reviewer Comment								
		9. Implement IMPACT Model at Primary Care Sites.	3/31/2018	3/31/2018	Completed	Pass & Complete	N/A			



Save & Return

New York State Department of Health Delivery System Reform Incentive Payment (DSRIP) Program

Mount Sinai PPS, LLC - Project 3.a.i Print Enter Reviewer Comment 10. Utilize IMPACT Model collaborative care standards, including developing coordinated evidence-based care Completed Pass & Complete 3/31/2017 3/31/2017 N/A standards and policies and procedures for care engagement. Enter Reviewer Comment 11. Employ a trained Depression Care Manager meeting 3/31/2017 3/31/2017 Pass & Complete Completed N/A requirements of the IMPACT model. Enter Reviewer Comment 12. Designate a Psychiatrist meeting requirements of the 3.a.i Model 3 3/31/2017 3/31/2017 Completed Pass & Complete N/A IMPACT Model. Enter Reviewer Comment 13. Measure outcomes as required in the IMPACT Model. 3/31/2018 3/31/2018 Fail Completed N/A Enter Reviewer Comment 14. Provide "stepped care" as required by the IMPACT Model. Pass & Complete 3/31/2018 3/31/2018 Completed N/A Enter Reviewer Comment 15. Use EHRs or other technical platforms to track all patients 3/31/2017 3/31/2017 Completed Pass & Complete N/A engaged in this project. Enter Reviewer Comment 0 Total

Achievement Value (AV) Scorecard DY5, Q2 July 1, 2019 - September 30, 2019 (Payment Quarter)

Domain 3 Pay for Reporting



Save & Return

Print

Achievement Value (AV) Scorecard DY5, Q2 July 1, 2019 - September 30, 2019 (Payment Quarter) Mount Sinai PPS, LLC - Project 3.a.i

AV Driving	Measure	Reviewer Status	AVs Awarded
	Adherence to Antipsychotic Medications for People with Schizophrenia	Pass & Ongoing	1
	Antidepressant Medication Management - Effective Acute Phase Treatment	Pass & Ongoing	0.5
	Antidepressant Medication Management - Effective Continuation Phase Treatment	Pass & Ongoing	0.5
			-
	Cardiovascular Monitoring for People with Cardiovascular Disease and Schizophrenia	Pass & Ongoing	1
	Diabetes Monitoring for People with Diabetes and Schizophrenia	Pass & Ongoing	1
	Diabetes Screening for People with Schizophrenia or Bipolar Disease who are Using Antipsychotic Medication	Pass & Ongoing	1
	Follow-up after hospitalization for Mental Illness - within 30 days	Pass & Ongoing	0.5



S	Save	&	Return	

Print

Achievement Value (AV) Scorecard DY5, Q2 July 1, 2019 - September 30, 2019 (Payment Quarter) Mount Sinai PPS, LLC - Project 3.a.i

Follow-up after hospitalization for Mental Illness - within 7 days	Pass & Ongoing	0.5
	·	
Follow-up care for Children Prescribed ADHD Medications - Continuation Phase	Pass & Ongoing	0.5
Follow-up care for Children Prescribed ADHD Medications - Initiation Phase	Pass & Ongoing	0.5
Engagement of Alcohol and Other Drug Dependence Treatment (initiation and 2 visits within 44 days)	Pass & Ongoing	0.5
Initiation of Alcohol and Other Drug Dependence Treatment (1 visit within 14 days)	Pass & Ongoing	0.5
Potentially Preventable Emergency Department Visits (for persons with BH diagnosis) \pm	Pass & Ongoing	1
Screening for Clinical Depression and follow-up	Pass & Ongoing	1
Total		10.00

Domain 3 Pay for Performance



Save & Return

Achievement Value (AV) Scorecard DY5, Q2 July 1, 2019 - September 30, 2019 (Payment Quarter) Mount Sinai PPS, LLC - Project 3.a.i

	Print	Mount Sinai PPS, LLC -	Project 3.a.
AV Driving	Measure	Reviewer Status	Avs
	Adherence to Antipsychotic Medications for People with Schizophrenia	Fail	0
	Antidepressant Medication Management - Effective Acute Phase Treatment	Fail	0
	Antidepressant Medication Management - Effective Continuation Phase Treatment	Pass & Ongoing	0.5
	Cardiovascular Monitoring for People with Cardiovascular Disease and Schizophrenia	Pass & Ongoing	1
	Diabetes Monitoring for People with Diabetes and Schizophrenia	Fail	0
	Diabetes Screening for People with Schizophrenia or Bipolar Disease who are Using Antipsychotic Medication	Fail	0
	Follow-up after hospitalization for Mental Illness - within 30 days	Fail	0
	Follow-up after hospitalization for Mental Illness - within 7 days	Fail	0
	Follow-up care for Children Prescribed ADHD Medications - Continuation Phase	Fail	0
	Follow-up care for Children Prescribed ADHD Medications - Initiation Phase	Fail	0
	Engagement of Alcohol and Other Drug Dependence Treatment (initiation and 2 visits within 44 days)	Fail	0
	Initiation of Alcohol and Other Drug Dependence Treatment (1 visit within 14 days)	Fail	0
	Potentially Preventable Emergency Department Visits (for persons with BH diagnosis) ±	Fail	0
	Screening for Clinical Depression and follow-up	Pass & Ongoing	1
	Total		2.50



Save & Return Print Achievement Value (AV) Scorecard DY5, Q2 July 1, 2019 - September 30, 2019 (Payment Quarter) Mount Sinai PPS, LLC - Project 3.a.iii

	Project Snapshot	Payment Snapsho	t	
Project Domain	Clinical Improvement Projects (Domain 3)	DY5, Q2 Payment Available	\$	896,602
Project ID	3.a.iii	DY5, Q2 Payment Earned	\$	291,396
	Implementation of Evidence-Based Medication			
Project Title	Adherence Program (MAP) in Community Based			
	Sites for Behavioral Health Medication Compliance			

			3.a.iii Scores	heet					
Domain	Component	Review Status	AVs Available	Net AVs Awarded	Percentage AV	Domain Funding % (DY5)	Domain Funding % (DY5, Q2)	Payment Available (\$)	Net Payment Earned (\$)
	Domain 1 Organizational	Complete	5.00	5.00	100%		0%	-	
Domain 1	Project Implementation Speed	N/A	N/A	N/A	0%	0%			-
	Patient Engagement Speed	N/A	N/A	N/A	0%				
	Domain 1 Subtotal		5.00	5.00	100%	0%	0%	-	-
Domain 3	Domain 3 Pay for Reporting (P4R)	Complete	10.00	10.00	100%	10%	10%	89,660	89,660
Domain 5	Domain 3 Pay for Performance (P4P)	complete	10.00	2.50	25%	90%	90%	806,942	201,735
	Domain 3 Subtotal		20.00	12.50	63%	100%	100%	896,602	291,396
	Total	Complete	25.00	17.50	70%	100%	100%	896,602	291,396

Total Project 3.a.iii AVs Awarded: 17.5 out of 25

Domain 1 Project Milestones - Project 3.a.iii						
AV Driving	Project Requirement and Metric/Deliverable	Required Due Date	Committed Due Date	Milestone Status	Reviewer Status	AVs Awarded
	Module 1 - Major risks to implementation and mitigation strategies	Ongoing	N/A	In Process	Pass & Ongoing	N/A

Achievement Value (AV) Scorecard DY5, Q2 July 1, 2019 - September 30, 2019 (Payment Quarter) Mount Sinai PPS, LLC - Project 3.a.iii

-	Enter Reviewer Comment							
	Module 2 - Project Implementation Speed	Ongoing	N/A	Completed	Please Select	N/A		
	Enter Reviewer Comment							
	Module 3 - Patient Engagement Speed	Ongoing	N/A	Completed	Please Select	N/A		
	Enter Reviewer Comment							
	Total					0.00		

Domain 1 Project Prescribed Milestones - Project 3.a.iii									
AV Driving	Project Requirement and Metric/Deliverable	Required Due Date	Committed Due Date	Milestone Status	Reviewer Status	AVs Awarded			
	1. Develop a medication adherence program to improve behavioral health medication adherence through culturally-competent health literacy initiatives including methods based on the Fund for Public Health NY's Medication Adherence Project (MAP).	3/31/2018	3/31/2018	Completed	Pass & Complete	N/A			
	Enter Reviewer Comment								
	 Form care teams including practitioners, care managers including Health Home care managers, social workers and pharmacists who are engaged with the behavioral health population. 	3/31/2017	3/31/2017	Completed	Pass & Complete	N/A			
	Enter Reviewer Comment								
	3. Use EHRs or other technical platforms to track all patients engaged in this project.	3/31/2017	3/31/2017	Completed	Pass & Complete	N/A			
	Enter Reviewer Comment								

NEW
YORK
STATEDepartment
Of HealthMedicaid
Redesign Team

Save & Return

Print



Pass & Complete

N/A

0.00

Save & Return	Achievement Value (AV) Scorecard DY5, Q2 July 1, 2019 - Sep Medicaid Managed Care Plans to improve medication 3/31/2018 3/31/2018 Completed			pt	
Print					I
4. Coordinate with Medicaid adherence.	Managed Care Plans to improve medication	3/31/2018	3/31/2018	Completed	
	Enter Revie	wer Commen	t		
	Total				

	Domain 3 Pay for Reporting		
AV Driving	Measure	Reviewer Status	AVs Awarded
	Adherence to Antipsychotic Medications for People with Schizophrenia	Pass & Ongoing	1
	Antidepressant Medication Management - Effective Acute Phase Treatment	Pass & Ongoing	0.5
	Antidepressant Medication Management - Effective Continuation Phase Treatment	Pass & Ongoing	0.5
	Cardiovascular Monitoring for People with Cardiovascular Disease and Schizophrenia	Pass & Ongoing	1
	Diabetes Monitoring for People with Diabetes and Schizophrenia	Pass & Ongoing	1
	Diabetes Screening for People with Schizophrenia or Bipolar Disease who are Using Antipsychotic Medication	Pass & Ongoing	1

tember 30, 2019 (Payment Quarter) Mount Sinai PPS, LLC - Project 3.a.iii



Save & Return	Achievement Value (AV) Scorecard DY5, Q2 July 1, 2019 - Se		
Print		Mount Sinai PPS, LLC - P	roject 3.a.iii
Follow-up after hospitalization	for Mental Illness - within 30 days	Pass & Ongoing	0.5
Follow-up after hospitalization	for Mental Illness - within 7 days	Pass & Ongoing	0.5
Follow-up care for Children Pr	escribed ADHD Medications - Continuation Phase	Pass & Ongoing	0.5
Follow-up care for Children Pr	escribed ADHD Medications - Initiation Phase	Pass & Ongoing	0.5

		5 5	
	Engagement of Alcohol and Other Drug Dependence Treatment (initiation and 2 visits within 44 days)	Pass & Ongoing	0.5
	Initiation of Alcohol and Other Drug Dependence Treatment (1 visit within 14 days)	Pass & Ongoing	0.5
	Potentially Preventable Emergency Department Visits (for persons with BH diagnosis) \pm	Pass & Ongoing	1

NI YC	EW Department ATTE of Health Medicaid Redesign Team		New York State Departme m Incentive Payment (DSR	
	Save & Return Print	Achievement Value (AV) Scorecard DY5, Q2 July 1, 2019 - Se	ptember 30, 2019 (Payme Mount Sinai PPS, LLC - P	
	Screening for Clinical Depression and follow-up		Pass & Ongoing	1
		Total		10.00

	Domain 3 Pay for Performance		
AV Driving	Measure	Reviewer Status	Avs
	Adherence to Antipsychotic Medications for People with Schizophrenia	Fail	0
			-
	Antidepressant Medication Management - Effective Acute Phase Treatment	Fail	0
	Antidepressant Medication Management - Effective Continuation Phase Treatment	Pass & Ongoing	0.5
	Cardiovascular Monitoring for People with Cardiovascular Disease and Schizophrenia	Pass & Ongoing	1
	Diabetes Monitoring for People with Diabetes and Schizophrenia	Fail	0
	Diabetes Screening for People with Schizophrenia or Bipolar Disease who are Using Antipsychotic Medication	Fail	0
	Follow-up after hospitalization for Mental Illness - within 30 days	Fail	0
	Follow-up after hospitalization for Mental Illness - within 7 days	Fail	0
	Follow-up care for Children Prescribed ADHD Medications - Continuation Phase	Fail	0
	Follow-up care for Children Prescribed ADHD Medications - Initiation Phase	Fail	0
	Engagement of Alcohol and Other Drug Dependence Treatment (initiation and 2 visits within 44 days)	Fail	0

NY S		New York State Departme n Incentive Payment (DSF	
	Save & Return Achievement Value (AV) Scorecard DY5, Q2 July 1, 2019 - Se	ptember 30, 2019 (Payme	nt Quarter)
	Print	Mount Sinai PPS, LLC - P	roject 3.a.iii
	Initiation of Alcohol and Other Drug Dependence Treatment (1 visit within 14 days)	Fail	0
	Potentially Preventable Emergency Department Visits (for persons with BH diagnosis) ±	Fail	0
	Screening for Clinical Depression and follow-up	Pass & Ongoing	1
	Tatal		2 50
	Total		2.50



Save & Return Print Achievement Value (AV) Scorecard DY5, Q2 July 1, 2019 - September 30, 2019 (Payment Quarter) Mount Sinai PPS, LLC - Project 3.b.i

	Project Snapshot	Payment Snapshot				
Project Domain	Clinical Improvement Projects (Domain 3)	DY5, Q2 Payment Available	\$	812,283		
Project ID	3.b.i	DY5, Q2 Payment Earned	\$	411,944		
Project Title	Evidence-based strategies for disease management in high risk/affected populations. (adult only)					

3.b.i Scoresheet																		
Domain	Component	Review Status	AVs Available	Net AVs Awarded	Percentage AV	Domain Funding % (DY5)	Domain Funding % (DY5, Q2)	Payment Available (\$)	Net Payment Earned (\$)									
	Domain 1 Organizational	Complete	5.00	5.00	100%	0%												
Domain 1	Project Implementation Speed	N/A	N/A	N/A	0%		0%	-	-									
	Patient Engagement Speed	N/A	N/A	N/A	0%													
	Domain 1 Subtotal		5.00	5.00	100%	0%	0%	-	-									
Domain 3	Domain 3 Pay for Reporting (P4R)	Complete	7.00	7.00	100%	10%	10%	81,228	81,228									
Domain 5	Domain 3 Pay for Performance (P4P)	complete	7.00	3.17	45%	90%	90%	731,055	330,715									
	Domain 3 Subtotal		14.00	10.17	73%	100%	100%	812,283	411,944									
Total C		Complete	19.00	15.17	80%	100%	100%	812,283	411,944									

Total Project 3.b.i AVs Awarded: 15.17 out of 19

Domain 1 Project Milestones - Project 3.b.i						
AV Driving	Project Requirement and Metric/Deliverable	Required Due Date	Committed Due Date	Milestone Status	Reviewer Status	AVs Awarded
	Module 1 - Major risks to implementation and mitigation strategies	Ongoing	N/A	In Process	Pass & Ongoing	N/A

Achievement Value (AV) Scorecard DY5, Q2 July 1, 2019 - September 30, 2019 (Payment Quarter) Mount Sinai PPS, LLC - Project 3.b.i

Enter Reviewer Comment						
Module 2 - Project Implementation Speed	Ongoing	N/A	Completed	Please Select	N/A	
Enter Reviewer Comment						
Module 3 - Patient Engagement Speed	Ongoing	N/A	Completed	Please Select	N/A	
Enter Reviewer Comment						
Total					0.00	

	Domain 1 Project Prescribed Milestones - Project 3.b.i								
AV Driving	iving Project Requirement and Metric/Deliverable		RequiredCommittedDue DateDue Date		Reviewer Status	AVs Awarded			
	 Implement program to improve management of cardiovascular disease using evidence-based strategies in the ambulatory and community care setting. 	3/31/2018	3/31/2018	Completed	Pass & Complete	N/A			
	Enter Reviewer Comment								
	2. Ensure that all PPS safety net providers are actively connected to EHR systems with local health information exchange/RHIO/SHIN-NY and share health information among clinical partners, including direct exchange (secure messaging), alerts and patient record look up, by the end of DY 3.	3/31/2018	3/31/2018	Completed	Fail	N/A			
	Enter Reviewer Comment								
	3. Ensure that EHR systems used by participating safety net providers meet Meaningful Use and PCMH Level 3 standards and/or APCM by the end of Demonstration Year 3.	3/31/2018	3/31/2018	Completed	Fail	N/A			
	Enter Reviewer Comment								

NEW YORK STATE Of Health Medicaid Redesign Team

Save & Return

Print



Save & Return

Print

Achievement Value (AV) Scorecard DY5, Q2 July 1, 2019 - September 30, 2019 (Payment Quarter) Mount Sinai PPS, LLC - Project 3.b.i

4. Use EHRs or other technical platforms to track all patients engaged in this project.	3/31/2017	3/31/2017	Completed	Pass & Complete	N/A			
Enter Revie	wer Commen	nt						
5. Use the EHR to prompt providers to complete the 5 A's of tobacco control (Ask, Assess, Advise, Assist, and Arrange).	3/31/2018	3/31/2018	Completed	Pass & Complete	N/A			
Enter Revie	wer Commen	nt						
6. Adopt and follow standardized treatment protocols for hypertension and elevated cholesterol.	3/31/2017	3/31/2017	Completed	Pass & Complete	N/A			
Enter Revie	wer Commen	nt						
7. Develop care coordination teams including use of nursing staff, pharmacists, dieticians and community health workers to address lifestyle changes, medication adherence, health literacy issues, and patient self-efficacy and confidence in self-management.	3/31/2017	3/31/2017	Completed	Pass & Complete	N/A			
Enter Reviewer Comment								
8. Provide opportunities for follow-up blood pressure checks without a copayment or advanced appointment.	3/31/2018	3/31/2018	Completed	Pass & Complete	N/A			
Enter Revie	Enter Reviewer Comment							
9. Ensure that all staff involved in measuring and recording blood pressure are using correct measurement techniques and equipment.	3/31/2017	3/31/2017	Completed	Pass & Complete	N/A			
Enter Reviewer Comment								
10. Identify patients who have repeated elevated blood pressure readings in the medical record but do not have a diagnosis of hypertension and schedule them for a hypertension visit.	3/31/2018	3/31/2018	Completed	Pass & Complete	N/A			
Enter Reviewer Comment								



Save & Return

Print

Achievement Value (AV) Scorecard DY5, Q2 July 1, 2019 - September 30, 2019 (Payment Quarter) Mount Sinai PPS, LLC - Project 3.b.i

11. 'Prescribe once-daily regimens or fixed-dose combination pills when appropriate.	3/31/2017	3/31/2017	Completed	Pass & Complete	N/A			
Enter Revie	wer Commen	t						
12. Document patient driven self-management goals in the medical record and review with patients at each visit.	3/31/2018	3/31/2018	Completed	Pass & Complete	N/A			
Enter Revie	wer Commen	t						
13. Follow up with referrals to community based programs to document participation and behavioral and health status changes.	3/31/2018	3/31/2018	Completed	Pass & Complete	N/A			
Enter Reviewer Comment								
14. Develop and implement protocols for home blood pressure monitoring with follow up support.	3/31/2017	3/31/2017	Completed	Pass & Complete	N/A			
Enter Reviewer Comment								
15. Generate lists of patients with hypertension who have not had a recent visit and schedule a follow up visit.	3/31/2017	3/31/2017	Completed	Pass & Complete	N/A			
Enter Reviewer Comment								
16. Facilitate referrals to NYS Smoker's Quitline.	3/31/2017	3/31/2017	Completed	Pass & Complete	N/A			
Enter Reviewer Comment								
17. Perform additional actions including "hot spotting" strategies in high risk neighborhoods, linkages to Health Homes for the highest risk	3/31/2018	3/31/2018	Completed	Pass & Complete	N/A			
Enter Reviewer Comment								
18. Adopt strategies from the Million Hearts Campaign.	3/31/2017	3/31/2017	Completed	Pass & Complete	N/A			
	appropriate. Enter Revie 12. Document patient driven self-management goals in the medical record and review with patients at each visit. Enter Revie 13. Follow up with referrals to community based programs to document participation and behavioral and health status changes. Enter Revie 14. Develop and implement protocols for home blood pressure monitoring with follow up support. Enter Revie 15. Generate lists of patients with hypertension who have not had a recent visit and schedule a follow up visit. Enter Revie 16. Facilitate referrals to NYS Smoker's Quitline. Enter Revie 17. Perform additional actions including "hot spotting" strategies in high risk neighborhoods, linkages to Health Homes for the highest risk Enter Revie	appropriate. 3/31/2017 Enter Reviewer Comment Enter Reviewer Comment 12. Document patient driven self-management goals in the medical record and review with patients at each visit. 3/31/2018 Enter Reviewer Comment 3/31/2018 I.3. Follow up with referrals to community based programs to document participation and behavioral and health status changes. 3/31/2018 I.4. Develop and implement protocols for home blood pressure monitoring with follow up support. 3/31/2017 I.5. Generate lists of patients with hypertension who have not had a recent visit and schedule a follow up visit. 3/31/2017 I.6. Facilitate referrals to NYS Smoker's Quitline. 3/31/2017 I.7. Perform additional actions including "hot spotting" strategies in high risk neighborhoods, linkages to Health Homes for the highest risk 3/31/2018	appropriate.3/31/20173/31/2017Enter Reviewer Comment12. Document patient driven self-management goals in the medical record and review with patients at each visit.3/31/20183/31/2018Enter Reviewer Comment13. Follow up with referrals to community based programs to document participation and behavioral and health status changes.3/31/20183/31/2018Enter Reviewer Comment14. Develop and implement protocols for home blood pressure monitoring with follow up support.3/31/20173/31/2017Enter Reviewer Comment15. Generate lists of patients with hypertension who have not had a recent visit and schedule a follow up visit.3/31/20173/31/2017Enter Reviewer Comment16. Facilitate referrals to NYS Smoker's Quitline.3/31/20173/31/2017Enter Reviewer Comment17. Perform additional actions including "hot spotting" strategies in high risk neighborhoods, linkages to Health Homes for the highest risk3/31/20183/31/2018Enter Reviewer Comment	appropriate.3/31/20173/31/2017CompletedEnter Reviewer Comment12. Document patient driven self-management goals in the medical record and review with patients at each visit.3/31/20183/31/2018CompletedEnter Reviewer Comment13. Follow up with referrals to community based programs to document participation and behavioral and health status changes.3/31/20183/31/2018CompletedEnter Reviewer Comment14. Develop and implement protocols for home blood pressure monitoring with follow up support.3/31/20173/31/2017CompletedEnter Reviewer Comment15. Generate lists of patients with hypertension who have not had a recent visit and schedule a follow up visit.3/31/20173/31/2017CompletedEnter Reviewer Comment16. Facilitate referrals to NYS Smoker's Quitline.3/31/20173/31/2017CompletedEnter Reviewer Comment17. Perform additional actions including "hot spotting" strategies in high risk neighborhoods, linkages to Health Homes for the highest risk3/31/20183/31/2018CompletedEnter Reviewer CommentEnter Reviewer Comment	appropriate.3/31/20173/31/2017CompletedPass & CompletedEnter Reviewer Comment12. Document patient driven self-management goals in the medical record and review with patients at each visit.3/31/20183/31/2018CompletedPass & Complete13. Follow up with referrals to community based programs to document participation and behavioral and health status changes.3/31/20183/31/2018CompletedPass & Complete14. Develop and implement protocols for home blood pressure monitoring with follow up support.3/31/20173/31/2017CompletedPass & Complete15. Generate lists of patients with hypertension who have not had a recent visit and schedule a follow up visit.3/31/20173/31/2017CompletedPass & Complete16. Facilitate referrals to NYS Smoker's Quitline.3/31/20173/31/2017CompletedPass & Complete17. Perform additional actions including "hot spotting" strategies in high risk neighborhoods, linkages to Health Homes for the highest risk3/31/20183/31/2018CompletedPass & CompleteInter Reviewer Comment17. Perform additional actions including "hot spotting" strategies in high risk neighborhoods, linkages to Health Homes for the highest risk3/31/20183/31/2018CompletedPass & Complete			



Page 60

	Enter Reviewer Comment		
	Total		0.00
	Domain 3 Pay for Performance and Pay for Reporting		
AV Driving	Measure	Reviewer Status	AVs Awarded
	Controlling High Blood Pressure	Pass & Ongoing	1
	Flu Shots for Adults Ages 18 – 64	Pass & Ongoing	1
	Health Literacy - Instructions Easy to Understand	Pass & Ongoing	0.3333333

Print Enter Reviewer Comment 19. Form agreements with the Medicaid Managed Care organizations 3/31/2018 3/31/2018 Completed Pass & Complete N/A serving the affected population to coordinate services under this project. Enter Reviewer Comment 20. Engage a majority (at least 80%) of primary care providers in this Pass & Complete 3/31/2017 3/31/2017 Completed N/A project.

Save & Return

Health Literacy - Described How to Follow Instructions

Achievement Value (AV) Scorecard DY5, Q2 July 1, 2019 - September 30, 2019 (Payment Quarter) Mount Sinai PPS, LLC - Project 3.b.i

New York State Department of Health Delivery System Reform Incentive Payment (DSRIP) Program

Pass & Ongoing

0.3333333




Δ



New York State Department of Health Delivery System Reform Incentive Payment (DSRIP) Program

Save & Return Achievement Value (AV) Scorecard DY5, Q2 July 1, 2019 -	September 30, 2019 (Paymo Mount Sinai PPS, LLC -	-
Print	wount Sinai PPS, LLC -	Project 3.b.i
Health Literacy - Explained What to do if Illness Got Worse	Pass & Ongoing	0.3333333
Medical Assistance with Smoking and Tobacco Use Cessation - Advised to Quit	Pass & Ongoing	0.3333333
Medical Assistance with Smoking and Tobacco Use Cessation - Discussed Cessation Medication	Pass & Ongoing	0.3333333
Medical Assistance with Smoking and Tobacco Use Cessation - Discussed Cessation Strategies	Pass & Ongoing	0.3333333
Statin Therapy for Patients with Cardiovascular Disease - Received Statin Therapy	Pass & Ongoing	0.5
Statin Therapy for Patients with Cardiovascular Disease - Statin Adherence 80%	Pass & Ongoing	0.5
Prevention Quality Indicator # 8 (Heart Failure) ±	Pass & Ongoing	1
Prevention Quality Indicator # 7 (HTN) ±	Pass & Ongoing	1



	Domain 3 Pay for Performance		
AV Driving	Measure	Reviewer Status	AVS Awardod
	Controlling High Blood Pressure	Pass & Ongoing	1
	Flu Shots for Adults Ages 18 – 64	Fail	0
	Health Literacy - Instructions Easy to Understand	Fail	0
	Health Literacy - Described How to Follow Instructions	Pass & Ongoing	0.3333333
			0.3333333
	Health Literacy - Explained What to do if Illness Got Worse	Fail	0
	Medical Assistance with Smoking and Tobacco Use Cessation - Advised to Quit	Pass & Ongoing	0.3333333
	Medical Assistance with Smoking and Tobacco Use Cessation - Discussed Cessation Medication	Fail	0
	Medical Assistance with Smoking and Tobacco Use Cessation - Discussed Cessation Strategies	Fail	0
	Medical Assistance with Shoking and Tobacco Ose Cessation - Discussed Cessation Strategies	Fdii	0
	Statin Therapy for Patients with Cardiovascular Disease - Received Statin Therapy	Pass & Ongoing	0.5
	Statin Therapy for Patients with Cardiovascular Disease - Statin Adherence 80%	Fail	0
	Prevention Quality Indicator # 8 (Heart Failure) ±	Fail	0
	Descention Quelity Indiaster # 7 (UTN)	Dees 9 Oreasis	1
	Prevention Quality Indicator # 7 (HTN) ±	Pass & Ongoing	1

	Medicaid Redesign Team New York State Department Delivery System Reform Incentive Payment (DSRIP)	
Save & Return	Achievement Value (AV) Scorecard DY5, Q2 July 1, 2019 - September 30, 2019 (Payment	
Print	Mount Sinai PPS, LLC - Pro	oject 3.b.i
	Total	3.17



Save & Return Print Achievement Value (AV) Scorecard DY5, Q2 July 1, 2019 - September 30, 2019 (Payment Quarter) Mount Sinai PPS, LLC - Project 3.c.i

	Project Snapshot	Payment Snapsho	
Project Domain	Clinical Improvement Projects (Domain 3)	DY5, Q2 Payment Available	\$ 844,278
Project ID	3.c.i	DY5, Q2 Payment Earned	\$ 422,139
Project Title	Evidence-based strategies for disease management in high risk/affected populations. (adult only)		

		3.c.i Scoresheet							
Domain	Component	Review Status	AVs Available	Net AVs Awarded	Percentage AV	Domain Funding % (DY5)	Domain Funding % (DY5, Q2)	Payment Available (\$)	Net Payment Earned (\$)
	Domain 1 Organizational	Complete	5.00	5.00	100%				
Domain 1	Project Implementation Speed	N/A	N/A	N/A	0%	0%	0%	-	-
	Patient Engagement Speed	N/A	N/A	N/A	0%				
	Domain 1 Subtotal		5.00	5.00	100%	0%	0%	-	-
Domain 3	Domain 3 Pay for Reporting (P4R)	Complete	6.00	6.00	100%	10%	10%	84,428	84,428
Domain 5	Domain 3 Pay for Performance (P4P)	complete	6.00	2.67	44%	90%	90%	759,850	337,711
	Domain 2 Subtotal		12.00	8.67	72%	100%	100%	844,278	422,139
Total		Complete	17.00	13.67	80%	100%	100%	844,278	422,139

Total Project 3.c.i AVs Awarded: 13.67 out of 17

Domain 1 Project Milestones - Project 3.c.i						
AV Driving Project Requirement and Metric/Deliverable		Required Due Date			Reviewer Status	AVs Awarded
	Module 1 - Major risks to implementation and mitigation strategies	Ongoing	N/A	In Process	Pass & Ongoing	N/A

Delivery System Reform Incentive Payment (DSRIP) Program	
t Value (AV) Scorecard DY5_02 July 1_2019 - Sentember 30_2019 (Payment Quarter)	

Achievement Value (AV) Scorecard DY5, Q2 July 1, 2019 - September 30, 2019 (Payment Quarter) Mount Sinai PPS, LLC - Project 3.c.i

	Enter Reviewer Comment					
	Module 2 - Project Implementation Speed	Ongoing	N/A	Completed	Please Select	N/A
	Enter Reviewer Comment					
	Module 3 - Patient Engagement Speed	Ongoing	N/A	Completed	Please Select	N/A
	Enter Reviewer Comment					
Total						0.00

	Domain 1 Project Prescribed Milestones - P	roject 3.c.i				
AV Driving	Project Requirement and Metric/Deliverable	Committed Due Date	Milestone Status	Reviewer Status	AVs Awarded	
	1. Implement evidence-based best practices for disease management, specific to diabetes, in community and ambulatory care settings.	3/31/2018	Completed	Pass & Complete	N/A	
	Enter Reviewer Commer	nt				
	2. Engage at least 80% of primary care providers within the PPS in the implementation of disease management evidence-based best practices.	3/31/2017	Completed	Pass & Complete	N/A	
	Enter Reviewer Comment					
•	3. Develop care coordination teams (including diabetes educators, nursing staff, behavioral health providers, pharmacy, community health workers, and Health Home care managers) to improve health literacy, patient self-efficacy, and patient self-management.	3/31/2017	Completed	Pass & Complete	N/A	
	Enter Reviewer Comment					
	4. Develop "hot spotting" strategies, in concert with Health Homes, to implement programs such as the Stanford Model for chronic diseases in high risk neighborhoods.	3/31/2017	Completed	Pass & Complete	N/A	



Save & Return

Print



Save & Return

Print

Achievement Value (AV) Scorecard DY5, Q2 July 1, 2019 - September 30, 2019 (Payment Quarter) Mount Sinai PPS, LLC - Project 3.c.i

Enter Reviewer Comment						
5. Ensure coordination with the Medicaid Managed Care organizations serving the target population.	3/31/2018	Completed	Pass & Complete	N/A		
Enter Reviewer Commer						
6. Use EHRs or other technical platforms to track all patients engaged in this project.	3/31/2017	Completed	Pass & Complete	N/A		
Enter Reviewer Comment						
7. Meet Meaningful Use and PCMH Level 3 standards and/or APCM by the end of Demonstration Year 3 for EHR systems used by participating safety net providers.	3/31/2018	Completed	Fail	N/A		
Enter Reviewer Comment						
Total				0.00		

	Domain 3 Pay for Performance and Pay for Reporting		
AV Driving	Measure	Reviewer Status	AVs Awarded
	Comprehensive Diabetes Care: Hemoglobin A1c (HbA1c) Poor Control (>9.0%) ±	Pass & Ongoing	1
	Comprehensive Diabetes screening – All Four Tests (HbA1c, lipid profile, dilated eye exam, nephropathy monitor)	Pass & Ongoing	1
	Flu Shots for Adults Ages 18 – 64	Pass & Ongoing	1



			,,
2	Save & Return Achievement Value (AV) Scorecard DY5, Q2 July 1, 2019 - Se		-
	Print	Mount Sinai PPS, LLC -	Project 3.c.i
	Health Literacy - Instructions Easy to Understand	Pass & Ongoing	0.3333333
	Health Literacy - Described How to Follow Instructions	Pass & Ongoing	0.3333333
	Health Literacy - Explained What to do if Illness Got Worse	Pass & Ongoing	0.3333333
	Medical Assistance with Smoking and Tobacco Use Cessation - Advised to Quit	Pass & Ongoing	0.3333333
	Medical Assistance with Smoking and Tobacco Use Cessation - Discussed Cessation Medication	Pass & Ongoing	0.3333333
	Medical Assistance with Smoking and Tobacco Use Cessation - Discussed Cessation Strategies	Pass & Ongoing	0.3333333
	Prevention Quality Indicator # 1 (DM Short term complication) \pm	Pass & Ongoing	1
	Total		6.00

Domain 3 Pay for Performance

Achievement Value (AV) Scorecard DY5, Q2 July 1, 2019 - September 30, 2019 (Payment Quarter) Mount Sinai PPS, LLC - Project 3.c.i

AV Driving	Measure	Reviewer Status	Avs
	Comprehensive Diabetes Care: Hemoglobin A1c (HbA1c) Poor Control (>9.0%) ±	Pass & Ongoing	1
	Comprehensive Diabetes screening – All Three Tests	Pass & Ongoing	1
	Flu Shots for Adults Ages 18 – 64	Fail	0
	Health Literacy - Instructions Easy to Understand	Fail	0
	Health Literacy - Described How to Follow Instructions	Pass & Ongoing	0.3333333
	Health Literacy - Explained What to do if Illness Got Worse	Fail	0
	Medical Assistance with Smoking and Tobacco Use Cessation - Advised to Quit	Pass & Ongoing	0.3333333
	Medical Assistance with Smoking and Tobacco Use Cessation - Discussed Cessation Medication	Fail	0
	Medical Assistance with Smoking and Tobacco Use Cessation - Discussed Cessation Strategies	Fail	0
	Prevention Quality Indicator # 1 (DM Short term complication) ±	Fail	0
	Total		2.67



Save & Return

Print



Save & Return Print Achievement Value (AV) Scorecard DY5, Q2 July 1, 2019 - September 30, 2019 (Payment Quarter) Mount Sinai PPS, LLC - Project 4.b.ii

	Project Snapshot	
Project Domain	Project Domain Domain 4: Population-wide Projects: New York's	
Project ID	4.b.ii	D
	Increase Access to High Quality Chronic Disease	
Project Title	Preventive Care and Management in Both Clinical	
	and Community Settings	

	Payment Snapshot	
DY5, Q2 Payment Available		\$ 536,628
DY5, Q2 Payment Earned		\$ 536,628

	4.b.ii Scoresheet											
Domain	Component	Review Status	AVs Available	Net AVs Awarded	Percentage AV	Domain Funding % (DY5)	Domain Funding % (DY5, Q2)	Payment Available (\$)	Net Payment Earned (\$)			
	Domain 1 Organizational	Complete	5.00	5.00	100%	0% 0%						
Domain 1	Project Implementation Speed	N/A	N/A	N/A	0%		0%	-	-			
	Patient Engagement Speed	N/A	N/A	N/A	0%							
	Domain 1 Subtotal		5.00	5.00	100%	0%	0%	-	-			
Domain 4	Domain 4 Pay for Reporting (P4R)	Complete	17.00	17.00	100%	100%	100%	536,628	536,628			
Domain 4	Domain 4 Pay for Performance (P4P) N/A		N/A	N/A	N/A	0%	0%	-	-			
	Domain 4 Subtotal			17.00	100%	100%	100%	536,628	536,628			
	Total	Complete	22.00	22.00	100%	100%	100%	536,628	536,628			

Total Project 4.b.ii AVs Awarded: 22 out of 22

	Domain 4 Pay for Performance and Pay for Reporting			
AV Driving	Measure	Reviewer Status	AVs Awarded	
	Percentage of premature death (before age 65 years)	Pass & Ongoing	1	



Save & Return

New York State Department of Health Delivery System Reform Incentive Payment (DSRIP) Program

Achievement Value (AV) Scorecard DY5, Q2 July 1, 2019 - September 30, 2019 (Payment Quarter)

		Mount Sinai PPS, LLC - I	Project 4.b
	Print		
	Enter Reviewer Comment		
	Percentage of premature death (before age 65 years) – Ratio of Black non-Hispanics to White non-Hispanics	Pass & Ongoing	1
	Enter Reviewer Comment		
	Percentage of premature death (before age 65 years) – Ratio of Hispanics to White non-Hispanics	Pass & Ongoing	1
	Enter Reviewer Comment		
	Age-adjusted preventable hospitalizations rate per 10,000 - Aged 18+ years	Pass & Ongoing	1
	Enter Reviewer Comment		
	Age-adjusted preventable hospitalizations rate per 10,000 - Aged 18+ years – Ratio of Black non-Hispanics to White non-Hispanics	Pass & Ongoing	1
	Enter Reviewer Comment		
	Age-adjusted preventable hospitalizations rate per 10,000 - Aged 18+ years – Ratio of Hispanics to White non- Hispanics	Pass & Ongoing	1
	Enter Reviewer Comment		
	Percentage of adults with health insurance - Aged 18- 64 years	Pass & Ongoing	1
	Enter Reviewer Comment		
	Age-adjusted percentage of adults who have a regular health care provider - Aged 18+ years	Pass & Ongoing	1
	Enter Reviewer Comment		



New York State Department of Health Delivery System Reform Incentive Payment (DSRIP) Program

Save & Return Achievement Value (AV) Scorecard DY5, Q2 July 1, 2019 - September 30, 2019 (Payment Quarter) Mount Sinai PPS, LLC - Project 4.b.ii Print Percentage of adults who are obese Pass & Ongoing 1 Enter Reviewer Comment Percentage of children and adolescents who are obese Pass & Ongoing 1 Enter Reviewer Comment Percentage of cigarette smoking among adults Pass & Ongoing 1 Enter Reviewer Comment Percentage of adults who receive a colorectal cancer screening based on the most recent guidelines - Aged 50-Pass & Ongoing 1 75 years Enter Reviewer Comment Asthma emergency department visit rate per 10,000 Pass & Ongoing 1 Enter Reviewer Comment Asthma emergency department visit rate per 10,000 - Aged 0-4 years Pass & Ongoing 1 Enter Reviewer Comment Age-adjusted heart attack hospitalization rate per 10,000 Pass & Ongoing 1 Enter Reviewer Comment Rate of hospitalizations for short-term complications of diabetes per 10,000 - Aged 6- 17 years Pass & Ongoing 1

New York State Department of HealthMedicaid Redesign TeamNew York State Department of HealthDelivery System Reform Incentive Payment (DSRIP) Program				
	Save & Return Print	Achievement Value (AV) Scorecard DY5, Q2 July 1, 2019 - Se		
		Enter Reviewer Comment	Mount Sinai PPS, LLC - Project 4.b.ii	
	Rate of hospitalizations	for short-term complications of diabetes per 10,000 – Aged 18+ years	Pass & Ongoing	1
		Enter Reviewer Comment		
		Total		17.00



Save & Return Print Achievement Value (AV) Scorecard DY5, Q2 July 1, 2019 - September 30, 2019 (Payment Quarter) Mount Sinai PPS, LLC - Project 4.c.ii

	Project Snapshot	Payment Snaps	hot	
Project Domain	Domain 4: Population-wide Projects: New York's	DY5, Q2 Payment Available	\$	595,973
Project ID	4.c.ii	DY5, Q2 Payment Earned	\$	595,973
Project Title	Increase early access to, and retention in, HIV care			

	4.c.ii Scoresheet								
Domain	Component	Review Status	AVs Available	Net AVs Awarded	Percentage AV	Domain Funding % (DY5)	Domain Funding % (DY5, Q2)	Payment Available (\$)	Net Payment Earned (\$)
	Domain 1 Organizational	Complete	5.00	5.00	100%	0%	0%		
Domain 1	Project Implementation Speed	N/A	N/A	N/A	0%			-	-
	Patient Engagement Speed	N/A	N/A	N/A	0%				
Domain 1 Subtotal			5.00	5.00	100%	0%	0%	-	-
Domain 4	Domain 4 Pay for Reporting (P4R)	Complete	11.00	11.00	100%	100%	100%	595,973	595,973
Domain 4	Domain 4 Pay for Performance (P4P)	N/A	N/A	N/A	N/A	0%	0%	-	-
Domain 4 Subtotal			11.00	11.00	100%	100%	100%	595,973	595,973
Total Complete		16.00	16.00	100%	100%	100%	595,973	595,973	

Total Project 4.c.ii AVs Awarded: 16 out of 16

	Domain 4 Pay for Performance and Pay for Reporting - Project 4.c.ii (all Milestones are P4R in DY2)						
A	V Driving	Measure	Reviewer Status	AVs Awarded			
		Age-adjusted preventable hospitalizations rate per 10,000 - Aged 18+ years – Ratio of Hispanics to White non- Hispanics	Pass & Ongoing	1			



Save & Return Achievement Value (AV) Scorecard DY5, Q2 July 1, 2019 - September 30, 2019 (Payment Quarter) Mount Sinai PPS, LLC - Project 4.c.ii Print Enter Reviewer Comment Newly diagnosed HIV case rate per 100,000 Pass & Ongoing 1 Enter Reviewer Comment Newly diagnosed HIV case rate per 100,000—Difference in rates (Black and White) of new HIV diagnoses Pass & Ongoing 1 Enter Reviewer Comment Newly diagnosed HIV case rate per 100,000—Difference in rates (Hispanic and White) of new HIV diagnoses Pass & Ongoing 1 Enter Reviewer Comment Percentage of adults with health insurance - Aged 18- 64 years Pass & Ongoing 1 Enter Reviewer Comment Percentage of premature death (before age 65 years) Pass & Ongoing 1 Enter Reviewer Comment Percentage of premature death (before age 65 years) – Ratio of Black non-Hispanics to White non-Hispanics Pass & Ongoing 1 Enter Reviewer Comment Pass & Ongoing Percentage of premature death (before age 65 years) – Ratio of Hispanics to White non-Hispanics 1 Enter Reviewer Comment



Save & Return Achievement Value (AV) Scorecard DY5, Q2 July 1, 2019 - September 30, 2019 (Payment Quarter) Print Mount Sinai PPS, LLC - Project 4.c.ii					
	Age-adjusted percentage of adults who have a regular health care provider - Aged 18+ years	Pass & Ongoing	1		
	Enter Reviewer Comment				
	Age-adjusted preventable hospitalizations rate per 10,000 - Aged 18+ years	Pass & Ongoing	1		
	Enter Reviewer Comment				
	Age-adjusted preventable hospitalizations rate per 10,000 - Aged 18+ years – Ratio of Black non-Hispanics to White non-Hispanics	Pass & Ongoing	1		
	Enter Reviewer Comment				
Total					