

Achievement Value (AV) Scorecard Suffolk Care Collaborative

General Instructions									
Step	Description/Link	Image							
1. Enable Content	Click "Enable Content" at the top of the screen to enable macros.	! SECURITY WARNING Macros have been disabled. Enable Content							
2. Review AV Scorecard Overview	The AV scorecard Overview is a summary of the report	Click to Access AV Scorecard Overview							

Functionality								
Step	Description/Link	Image						
1. Print	All tabs include a print button in the upper left hand corner. The AV Scorecard Overview tab also includes a "Print All" button which will print all relevany reports.	Print All						
	The AV Scorecard Overview tab is the landing page from which detailed project reports can be viewed. From the AV Scorecard Overview" click the relevant project button to access the project tab. From the project tab click "Save and Return" to access the AV Scorecard Overview	Project Link (click on the purple fink below to access each individual project report) Domain I: Organizational (All Projectal) AV Adjustments (Column F) 2 as 2 as 2 as 2 as 2 as 2 as 2 as						
3. Show or Hide reviewer comments	Each project tab includes a Show/Hide Reviewer Comments button on the left hand side of the screen. Click "Show Reviewer Comments" to show comments and "Hide Reviewer Comments" to hide comments.	Hide Reviewer Comments						



Print Summary

Print All


Achievement Value (AV) Scorecard
Suffolk Care Collaborative

PPS Information						
Quarter	DY5, Q4 January 1, 2020 - March 31, 2020 (Payment Quarter)					
PPS	Suffolk Care Collaborative					
PPS Number	16					

Achievement Value (AV) Scorecard Summary									
Project Link (click on the purple link below to access		AV [Data	Payme	Payment Data				
each individual project report)	AVs Available	AVs Awarded	AV Adjustment	Net AVs Awarded	DY5, Q4 Payment Available	DY5, Q4 Payment Earned			
Domain I - Organizational (All Projects)	5.00	5.00	0.00	5.00		nds are embedded oject's payment			
2.a.i	20.00	12.50	0.00	12.50	\$ 996,090	\$ 301,317			
2.b.iv	20.00	12.50	0.00	12.50	\$ 764,855	\$ 231,369			
2.b.vii	20.00	12.50	0.00	12.50	\$ 729,280	\$ 220,607			
2.b.ix	20.00	12.50	0.00	12.50	\$ 640,344	\$ 193,704			
2.d.i	13.00	10.50	0.00	10.50	\$ 695,966	\$ 291,436			
3.a.i	25.00	22.50	0.00	22.50	\$ 693,706	\$ 537,622			
3.b.i	19.00	15.17	0.00	15.17	\$ 528,190	\$ 267,868			
3.c.i	17.00	12.67	0.00	12.67	\$ 533,620	\$ 186,767			
3.d.ii	13.00	11.00	0.00	11.00	\$ 551,407	\$ 303,274			



Print Summary Print All					A			(AV) Scorecard e Collaborative
4.a.ii	16.00	16.00	0.00	16.00	\$	355,747	\$	355,747
4.b.ii	22.00	22.00	0.00	22.00	\$	302,385	\$	302,385
AV Adjustments (Column F)								
Total	205.00	159 83	0.00	159 83	¢	6 791 589	¢	3 192 094





Print

Achievement Value (AV) Scorecard DY5, Q4 January 1, 2020 - March 31, 2020 (Payment Suffolk Care Collaborative - Domain 1 Organizational AVs

Do	Domain I Organizational Scoresheet									
Domain I Organizational	Review Status	AVs Available	AVs Awarded	Adjustments	Net AVs	AV				
Workforce Strategy	Complete	1.00	1.00	0.00	1.00	100%				
Section 01 - Budget	Complete	1.00	1.00	0.00	1.00	100%				
Section 02 - Governance	Complete	1.00	1.00	0.00	1.00	100%				
Section 03 - Financial Sustainability	Complete	1.00	1.00	0.00	1.00	100%				
Section 04 - Cultural Competency & Health Literacy	Complete	1.00	1.00	0.00	1.00	100%				
Section 05 - IT Systems and Processes	Complete	N/A	N/A	N/A	N/A	N/A				
Section 06 - Performance Reporting	Complete	N/A	N/A	N/A	N/A	N/A				
Section 07 - Practitioner Engagement	Complete	N/A	N/A	N/A	N/A	N/A				
Section 08 - Population Health Management	Complete	N/A	N/A	N/A	N/A	N/A				
Section 09 - Clinical Integration	Complete	N/A	N/A	N/A	N/A	N/A				
Section 10 - General Project Reporting	Complete	N/A	N/A	N/A	N/A	N/A				
Total	Complete	5.00	5.00	0.00	5.00	100%				

Net Organizational AVs Awarded: 5 out of 5

Hide Reviewer Comments

	Workforce Strategy								
Process Measure	AV Driving	Milestone	Required Due Date	Committed Due Date	Milestone Status	Reviewer Status	AV Awarde		
	•								
Workforce Strategy Budget Updates		Workforce Strategy Spending (Baseline)	Ongoing	N/A	Completed	Pass & Complete			



Print

2	Prin					
		Define target workforce state (in line				
		with DSRIP program's goals)	12/31/2016	N/A	Completed	Pass & Complete
				I	I	
		Create a workforce transition roadmap for achieving defined target workforce	3/31/2016	N/A	Completed	Pass & Complete
Additional Workforce		3. Perform detailed gap analysis between current state assessment of workforce	N/A	N/A	In Process	Pass & Ongoing
Strategy Budget		and projected future state				
Updates (non AV-		4. Produce a compensation and benefit				
driving)		analysis, covering impacts on both retrained and redeployed staff, as well as	N/A	N/A	In Process	Pass & Ongoing
		new hires, particularly focusing on full and partial placements				
		5. Develop training strategy	N/A	N/A	In Process	Pass & Ongoing
		Major Risks to Implementation & Risk Mitigation Strategies	N/A	N/A	In Process	Pass & Ongoing

Save & Return

	Prin						
		Major Dependencies on Organizational Workstreams	N/A	N/A	In Process	Pass & Ongoing	
		Roles and Responsibilities	N/A	N/A	In Process	Pass & Ongoing	
dditional /orkforce							N/A
Strategy Topic Areas		Key Stakeholders	N/A	N/A	In Process	Pass & Ongoing	N/A
		IT Expectations	N/A	N/A	In Process	Pass & Ongoing	
		Progress Reporting	N/A	N/A	In Process	Pass & Ongoing	
			1				
			Total				1

	Section 01 - Budget									
Process Measure	AV Driving	Milestone	Required Due Date	Committed Due Date	Milestone Status	Reviewer Status	AV Awarded			
		Module 1.1 - PPS Budget Report (Baseline)	Ongoing	N/A	Completed	Pass & Complete				



	Prin				Suffolk Care	e Collaborative - Domain 1 Orgo	inizatio
		Module 1.2 - PPS Budget Report (Quarter	ly Ongoing	N/A	In Process	Pass & Ongoing	
Quarterly Project							
Reports, Project		Module 1.3 - PPS Flow of Funds (Baseline) Ongoing	N/A	Completed	Pass & Complete	
Budget and Flow of							
Funds		Module 1.4 - PPS Flow of Funds (Quarterl	y) Ongoing	N/A	In Process	Pass & Ongoing	
		Quarterly Progress Reports	N/A	N/A	In Process	Pass & Ongoing	
			Total				

	Section 02 - Governance							
Process Measure	AV Driving	Milestone	Required Due Date	Committed Due Date	Milestone Status	Reviewer Status	AV Awarded	
		1. Finalize governance structure and subcommittee structure	9/30/2015	N/A	Completed	Pass & Complete		
		2. Establish a clinical governance						
Governance		structure, including clinical quality	9/30/2015	N/A	Completed	Pass & Complete		
Structure		committees for each DSRIP project						



Updates						
-		3. Finalize bylaws and policies or Committee Guidelines where applicable	6/30/2015	N/A	Completed	Pass & Complete
Governance Process		4. Establish governance structure reporting and monitoring processes	12/31/2015	N/A	Completed	Pass & Complete
Update						
	•	5. Finalize community engagement plan, including communications with the public and non-provider organizations (e.g. schools, churches, homeless services,	3/31/2016	N/A	Completed	Pass & Complete
		6. Finalize partnership agreements or contracts with CBOs	N/A	N/A	In Process	Pass & Ongoing
Additional -						
Governance Milestones (non AV- driving)	•	7. Finalize agency coordination plan aimed at engaging appropriate public sector agencies at state and local levels (e.g. local departments of health and	9/30/2016	N/A	Completed	Pass & Complete
uriving)						
		8. Finalize workforce communication and engagement plan	6/30/2016	N/A	Completed	Pass & Complete

Save & Return

Print

	 9. Inclusion of CBOs in PPS Implementation	N/A	N/A	In Process	Pass & Ongoing	
	mpenendon.	ı				
	Major Risks to Implementation & Risk Mitigation Strategies	N/A	N/A	In Process	Pass & Ongoing	
	Major Dependencies on Organizational Workstreams	N/A	N/A	In Process	Pass & Ongoing	
	Roles and Responsibilities	N/A	N/A	In Process	Pass & Ongoing	
Additional Governance						N/A
Topic Areas	Key Stakeholders	N/A	N/A	In Process	Pass & Ongoing	14//
	IT Expectations	N/A	N/A	In Process	Pass & Ongoing	
	Progress Reporting	N/A	N/A	In Process	Pass & Ongoing	
		Total				1



Print

Process Measure	AV Driving	Milestone	Required Due Date	Committed Due Date	Milestone Status	Reviewer Status	AV Awarded
		1. Finalize PPS finance structure, including reporting structure	12/31/2015	N/A	Completed	Pass & Complete	
		2. Perform network financial health current state assessment and develop financial sustainability strategy to address key issues.	3/31/2016	N/A	Completed	Pass & Complete	
Financial							
Stability Update		3. Finalize Compliance Plan consistent with New York State Social Services Law 363-d	12/31/2015	N/A	Completed	Pass & Complete	1
		4. Develop a Value Based Needs Assessment "VNA"	3/31/2020	N/A	Completed	Pass & Complete	
		Major Risks to Implementation & Risk Mitigation Strategies	N/A	N/A	In Process	Pass & Ongoing	
		Major Dependencies on Organizational Workstreams	N/A	N/A	In Process	Pass & Ongoing	



<u> </u>	Print						
		Roles and Responsibilities	N/A	N/A	In Process	Pass & Ongoing	
Additional Financial							N/
Stability Topic Areas		Key Stakeholders	N/A	N/A	In Process	Pass & Ongoing	INT
		IT Expectations	N/A	N/A	In Process	Pass & Ongoing	
			_				
		Progress Reporting	N/A	N/A	In Process	Pass & Ongoing	
			Total				1

	Section 04 - Cultural Competency & Health Literacy								
Process Measure	AV Driving	Milestone	Required Due Date	Committed Due Date	Milestone Status	Reviewer Status	AV Awarded		
		1. Finalize cultural competency / health literacy strategy.	12/31/2015	N/A	Completed	Pass & Complete			
Cultural Competency /Health Literacy		2. Develop a training strategy focused on addressing the drivers of health disparities (beyond the availability of language-appropriate material).	6/30/2016	N/A	Completed	Pass & Complete	1		



Print

	Major Risks to Implementation & Risk Mitigation Strategies	N/A	N/A	In Process	Pass & Ongoing	
	Major Dependencies on Organizational Workstreams	N/A	N/A	In Process	Pass & Ongoing	
Additional	Roles and Responsibilities	N/A	N/A	In Process	Pass & Ongoing	
ultural ompetency						N/A
Health iteracy	Key Stakeholders	N/A	N/A	In Process	Pass & Ongoing	IN/A
opic Areas						
	IT Expectations	N/A	N/A	In Process	Pass & Ongoing	
	Progress Reporting	N/A	N/A	In Process	Pass & Ongoing	
		Total				1

	Section 05 - IT Systems and Processes									
Process	AV	Milestone	Required Due	Committed Due	Milestone	Reviewer Status	AV Awarded			
Measure	Driving	ivillestone	Date	Date	Status	Reviewer Status	AV Awarded			



Print

1. Perform current state assessment of IT capabilities across network, identifying any critical gaps, including readiness for data sharing and the implementation of interoperable IT platform(s). 2. Develop an IT Change Management 6/30/2016 N/A Complete Pass & Complete Strategy. 3. Develop roadmap to achieving clinical data sharing and interoperable systems across PPS network 4. Develop a specific plan for engaging attributed members in Qualifying Entities 9/30/2016 N/A Complete Pass & C								
Strategy. Strategy. 3. Develop roadmap to achieving clinical data sharing and interoperable systems across PPS network 4. Develop a specific plan for engaging attributed members in Qualifying Entities 5. Develop a data security and confidentiality plan. 6/30/2016 N/A Complete Pass & Complete		•	capabilities across network, identifying any critical gaps, including readiness for data sharing and the implementation of	6/30/2016	N/A	Complete	Pass & Complete	
3. Develop roadmap to achieving clinical data sharing and interoperable systems across PPS network 4. Develop a specific plan for engaging attributed members in Qualifying Entities 5. Develop a data security and confidentiality plan. 6/30/2016 N/A Complete Pass & Complete			Develop an IT Change Management	6/30/2016	N/A	Complete	Pass & Complete	
4. Develop a specific plan for engaging attributed members in Qualifying Entities 5. Develop a data security and confidentiality plan. 6/30/2016 N/A Complete Pass & Complete	and		data sharing and interoperable systems	3/31/2016	N/A	Complete	Pass & Complete	N/A
5. Develop a data security and confidentiality plan. 6/30/2016 N/A Complete Pass & Complete Major Risks to Implementation & Risk N/A In Process Pass & Ongoing			Develop a specific plan for engaging	9/30/2016	N/A	Complete	Pass & Complete	
Major Risks to Implementation & Risk N/A N/A In Process Pass & Ongoing			5. Develop a data security and	6/30/2016	N/A	Complete	Pass & Complete	
ivittigation strategies			Major Risks to Implementation & Risk	N/A	N/A	In Process	Pass & Ongoing	
Major Dependencies on Organizational Workstreams N/A N/A In Process Pass & Ongoing			Major Dependencies on Organizational	N/Δ	N/Δ	In Process	Pass & Ongoing	



	Print				Suffork Care	Collaborative - Domain 1 Orga	nizational Av
Additional							
IT Systems		Roles and Responsibilities	N/A	N/A	In Process	Pass & Ongoing	N/A
Processes Topic Areas							N/A
Topic Areas		Key Stakeholders	N/A	N/A	In Process	Pass & Ongoing	
		Progress Reporting	N/A	N/A	In Process	Pass & Ongoing	
			Total				0

	Section 06 - Performance Reporting								
Process Measure	AV Driving	Milestone	Required Due Date	Committed Due Date	Milestone Status	Reviewer Status	AV Awarded		
		Establish reporting structure for PPS-wide performance reporting and communication.	9/30/2016	N/A	Complete	Pass & Complete	N/A		
Performanc e Reporting		2. Develop training program for organizations and individuals throughout the network, focused on clinical quality and performance reporting.	3/31/2016	N/A	Complete	Pass & Complete	N/A		



		Major Risks to Implementation & Risk Mitigation Strategies	N/A	N/A	In Process	Pass & Ongoing	
		<u> </u>					
	•	Major Dependencies on Organizational Workstreams	N/A	N/A	In Process	Pass & Ongoing	
1100		Roles and Responsibilities	N/A	N/A	In Process	Pass & Ongoing	
dditional erformanc							N/A
Reporting opic Areas		Key Stakeholders	N/A	N/A	In Process	Pass & Ongoing	
-		IT Expectations	N/A	N/A	In Process	Pass & Ongoing	
		Progress Reporting	N/A	N/A	In Process	Pass & Ongoing	
			Total				0

	Section 07 - Practitioner Engagement									
Process	AV	Milestone	Required Due	Committed Due	Milestone	Reviewer Status	A)/ Asserted			
Measure	Driving	Milestone	Date	Date	Status	AV Awarded				
		1. Develop Practitioners communication and engagement plan.	3/31/2016	N/A	Complete	Pass & Complete				



Print

Practitioner Engagement	•	2. Develop training / education plan targeting practioners and other professional groups, designed to educate them about the DSRIP program and your PPS-specific quality improvement agenda.	3/31/2016	N/A	Complete	Pass & Complete	N/A
_		Major Risks to Implementation & Risk Mitigation Strategies	N/A	N/A	In Process	Pass & Ongoing	
		Major Dependencies on Organizational Workstreams	N/A	N/A	In Process	Pass & Ongoing	
		Roles and Responsibilities	N/A	N/A	In Process	Pass & Ongoing	
Additional Practitioner							NI / A
ingagement opic Areas		Key Stakeholders	N/A	N/A	In Process	Pass & Ongoing	N/A
-		IT Expectations	N/A	N/A	In Process	Pass & Ongoing	
•		Progress Reporting	N/A	N/A	In Process	Pass & Ongoing	

Save & Return

Print

Achievement Value (AV) Scorecard DY5, Q4 January 1, 2020 - March 31, 2020 (Payment Suffolk Care Collaborative - Domain 1 Organizational AVs

Total 0

		Section	n 08 - Population I	Health Managen	nent		
Process Measure	AV Driving	Milestone	Required Due Date	Committed Due Date	Milestone Status	Reviewer Status	AV Awarded
		Develop population health management roadmap.	6/30/2016	N/A	Complete	Pass & Complete	N/A
Population Health							N/A N/A
	•	2. Finalize PPS-wide bed reduction plan.	3/31/2017	N/A	Complete	Pass & Complete	N/A
		Major Risks to Implementation & Risk Mitigation Strategies	N/A	N/A	In Process	Pass & Ongoing	
		Major Dependencies on Organizational Workstreams	N/A	N/A	In Process	Pass & Ongoing	
		Roles and Responsibilities	N/A	N/A	In Process	Pass & Ongoing	
Additional Population Health Topic Areas							N/A
		Key Stakeholders	N/A	N/A	In Process	Pass & Ongoing	.,,



i.	Print				Suffolk Care	: Collaborative - Domain 1 Orgo
		IT Expectations	N/A	N/A	In Process	Pass & Ongoing
		Progress Reporting	N/A	N/A	In Process	Pass & Ongoing
Total						

		!	Section 09 - Clinic	al Integration			
Process Measure	AV Driving	Milestone	Required Due Date	Committed Due Date	Milestone Status	Reviewer Status	AV Awarded
		 Perform a clinical integration 'needs assessment'. 	N/A	N/A	In Process	Pass & Ongoing	N/A
Clinical							IV/A
Integration		2. Develop a Clinical Integration strategy.	6/30/2016	N/A	Completed	Pass & Complete	N/A
							1477
		Major Risks to Implementation & Risk Mitigation Strategies	N/A	N/A	In Process	Pass & Ongoing	
		Major Dependencies on Organizational Workstreams	N/A	N/A	In Process	Pass & Ongoing	
		Roles and Responsibilities	N/A	N/A	In Process	Pass & Ongoing	



Save & Return

	Print				Sujjoik Care	: Collaborative - Domain 1 Orgo	inizational AVS	
Additional Clinical							N/A	
Integration Topic Areas		Key Stakeholders	N/A	N/A	In Process	Pass & Ongoing	N/A	
		IT Expectations	N/A	N/A	In Process	Pass & Ongoing		
		Progress Reporting	N/A	N/A	In Process	Pass & Ongoing		
	Total							



Save & Return

Print

AV Adjustment Scoresheet									
	AVs Per	Total	otal Total AVs		Awarded	Adjusted	Net A	Net AVs Awarded	
Adjustment	Projects		Available	Net	Percentage		Net	Dorcontago AV	
	Project	Selected	Available	Awarded	AV	AVS	Awarded	Percentage AV	
Organizational Adjustments (applied to all projects)	5.00	11.00	55.00	55.00	100%	0.00	55.00	100%	
Project Adjustments (applied to one project only)	Various	11.00	150.00	104.83	70%	0.00	104.83	70%	
Total				159.83	78%	0.00	159.83	78%	

Hid	e Reviewer Comments	Organizational	Project Adjustments					
	No AV Adjustments							
	Please note that there are no AV adjustments for Suffolk Care Collaborative in DY2, Q1							



Print

Achievement Value (AV) Scorecard DY5, Q4 January 1, 2020 - March 31, 2020 (Payment Quarter)

Suffolk Care Collaborative - Project 2.a.i

	Project Snapshot						
Project Domain	System Transformation Projects (Domain 2)						
Project ID	2.a.i						
	Create an Integrated Delivery System focused on						
Project Title	Evidence Based Medicine and Population Health						
	Management						

Payment Snapshot	
DY5, Q4 Payment Available	\$ 996,090
DY5, Q4 Payment Earned	\$ 301,317

	2.a.i Scoresheet								
Domain	Component	Review Status	AVs Available	Net AVs Awarded	Percentage AV	Domain Funding % (DY5)	Domain Funding % (DY5, Q4)	Payment Available (\$)	Net Payment Earned (\$)
	Domain 1 Organizational	Complete	5.00	5.00	100%				
Domain 1	Project Implementation Speed	N/A	N/A	N/A	0%	0%	0%	-	-
	Patient Engagement Speed	N/A	N/A	N/A	0%				
	Domain 1 Subtotal		5.00	5.00	100%	0%	0%	-	-
Domain 2	Domain 2 Pay for Reporting (P4R)	Complete	5.00	5.00	100%	7%	7%	69,726	69,726
Domain 2	Domain 2 Pay for Performance (P4P	Complete	10.00	2.50	25%	93%	93%	926,364	231,591
	Domain 2 Subtotal			7.50	50%	100%	100%	996,090	301,317
	Total Complete			12.50	63%	100%	100%	996,090	301,317

Total Project 2.a.i AVs Awarded: 12.5 out of 20

Hide Reviewer Comments

	Domain 1 Project Milestones - Project 2.a.i									
AV Driving	g Project Requirement and Metric/Deliverable		Committed Due Date	Milestone Status	Reviewer Status	AVs Awarded				
	Module 1 - Major risks to implementation and mitigation strategies	Ongoing	N/A		Pass & Ongoing	N/A				
	Enter Reviewer Comment									



Module 2 - Project Implementation Speed	Ongoing	N/A	Completed	Please Select	N/A		
Enter Reviewer Comment							
Total							

	Domain 1 Project Prescribed N	lilestones - P	roject 2.a.i							
AV Driving	Project Requirement and Metric/Deliverable	Required Due Date	Committed Due Date	Milestone Status	Reviewer Status	AVs Awarded				
	1. All PPS providers must be included in the Integrated Delivery System.									
	The IDS should include all medical, behavioral, post-acute, long-term care, and community-based service providers within the PPS network;	3/31/2018	3/31/2018	Completed	Pass & Complete	N/A				
	additionally, the IDS structure must include payers and social service	3/31/2010	3/31/2010	Completed	1 ass & complete	IN/A				
	organizations, as necessary to support its strategy.									
	Enter Revie	Enter Reviewer Comment								
	2. Utilize partnering HH and ACO population health management									
	systems and capabilities to implement the PPS' strategy towards evolving into an IDS.	3/31/2017	3/31/2017	Completed	Pass & Complete	N/A				
	Enter Reviewer Comment									
	3. Ensure patients receive appropriate health care and community									
	support, including medical and behavioral health, post-acute care, long	3/31/2017	3/31/2017	Completed	Pass & Complete	N/A				
	term care and public health services.									
		wer Commer	it							
	4. Ensure that all PPS safety net providers are actively sharing EHR									
	systems with local health information exchange/RHIO/SHIN-NY and	2/24/2040	2/24/2040	C - +	Dass & Camplete	N1/A				
	sharing health information among clinical partners, including directed exchange (secure messaging), alerts and patient record look up, by the	3/31/2018	3/31/2018	Completed	Pass & Complete	N/A				
	end of Demonstration Year (DY) 3.									



Enter Revie	wer Commer	nt						
5. Ensure that EHR systems used by participating safety net providers meet Meaningful Use and PCMH Level 3 standards and/or APCM by the end of Demonstration Year 3.	3/31/2018	3/31/2018	Completed	Pass & Complete	N/A			
Enter Revie	wer Commer	nt						
6. Perform population health management by actively using EHRs and other IT platforms, including use of targeted patient registries, for all participating safety net providers.	3/31/2018	3/31/2018	Completed	Pass & Complete	N/A			
Enter Revie	wer Commer	nt						
7. Achieve 2014 Level 3 PCMH primary care certification and/or meet state-determined criteria for Advanced Primary Care Models for all participating PCPs, expand access to primary care providers, and meet EHR Meaningful Use standards by the end of DY 3.	3/31/2018	3/31/2018	Completed	Pass & Complete	N/A			
Enter Reviewer Comment								
8. Contract with Medicaid Managed Care Organizations and other payers, as appropriate, as an integrated system and establish value-based payment arrangements.			In Process	Pass & Ongoing	N/A			
Enter Revie	wer Commer	nt						
9. Establish monthly meetings with Medicaid MCOs to discuss utilization trends, performance issues, and payment reform.	3/31/2017	3/31/2017	Completed	Pass & Complete	N/A			
Enter Reviewer Comment								
10. Re-enforce the transition towards value-based payment reform by aligning provider compensation to patient outcomes.	3/31/2018	3/31/2018	Completed	Pass & Complete	N/A			
Enter Reviewer Comment								



11. Engage patients in the integrated delivery system through outreach and navigation activities, leveraging community health workers, peers, and culturally competent community-based organizations, as	3/31/2018	3/31/2018	Completed	Pass & Complete		N/A	
Enter Reviewer Comment							
Total						0.00	

	Domain 2 Pay for Reporting						
AV Driving	Measure	Reviewer Status	AVs Awarded				
	Medicaid Spending on ER and Inpatient Services ±	Pass & Ongoing	1				
	Enter Reviewer Comment						
	Medicaid spending on Primary Care and community based behavioral health care	Pass & Ongoing	1				
	Enter Reviewer Comment						
	Percent of eligible providers with participating agreements with RHIOs, meeting Meaningful Use criteria and able to participate in bidirectional exchange	Pass & Ongoing	1				
	Enter Reviewer Comment						
	Percent of PCP meeting PCMH (NCQA) or Advance Primary Care (SHIP) standards	Pass & Ongoing	1				
	Enter Reviewer Comment						
	Percent of total Medicaid provider reimbursement received through sub-capitation or other forms of non-FFS reimbursement	Pass & Ongoing	1				
	Enter Reviewer Comment						
	Total		5.00				



Print

	Domain 2 Pay for Performance		
AV Driving	Measure	Reviewer Status	Avardad
	Adult Access to Preventive or Ambulatory Care - 20 to 44 years	Fail	0
	Enter Reviewer Comment		
	Adult Access to Preventive or Ambulatory Care - 45 to 64 years	Fail	0
	Enter Reviewer Comment		
	Adult Access to Preventive or Ambulatory Care - 65 and older	Fail	0
	Enter Reviewer Comment		
	CAHPS Measures - Care Coordination with provider up-to-date about care received from other providers	Fail	0
	Enter Reviewer Comment		
	Children's Access to Primary Care- 12 to 24 months	Pass & Ongoing	0.25
	Enter Reviewer Comment		
	Children's Access to Primary Care- 25 months to 6 years	Fail	0
	Enter Reviewer Comment		
	Children's Access to Primary Care- 7 to 11 years	Fail	0
	Enter Reviewer Comment		
	Children's Access to Primary Care- 12 to 19 years	Pass & Ongoing	0.25
	Enter Reviewer Comment		
	Getting Timely Appointments, Care and information (Q6, 8, 10, and 12)	Fail	0
	Enter Reviewer Comment		
	H-CAHPS – Care Transition Metrics	Fail	0
	Enter Reviewer Comment		
	Potentially Avoidable Emergency Room Visits	Fail	0
	Enter Reviewer Comment		
	Potentially Avoidable Readmissions	Fail	0
	Enter Reviewer Comment		
	PDI 90– Composite of all measures +/-	Pass & Ongoing	1
	Enter Reviewer Comment		
	PQI 90 – Composite of all measures +/-	Pass & Ongoing	1
	Enter Reviewer Comment		



Save & Return

Print

Primary Care - Length of Relationship - Q3		Fail	0
	Enter Reviewer Comment		
	Primary Care - Usual Source of Care - Q2	Fail	0
	Enter Reviewer Comment		
	Total		2.50



Print

Achievement Value (AV) Scorecard DY5, Q4 January 1, 2020 - March 31, 2020 (Payment Quarter)
Suffolk Care Collaborative - Project 2.b.iv

	Project Snapshot							
Project Domain System Transformation Projects (Domain 2)								
Project ID	2.b.iv							
Project Title	Care transitions intervention patients with a care transition plan developed prior to discharge.							

Payment Snapshot	
DY5, Q4 Payment Available	\$ 764,855
DY5, Q4 Payment Earned	\$ 231,369

	2.b.iv Scoresheet													
Domain	Component	Review Status	AVs Available	Net AVs Awarded	Percentage AV	Domain Funding % (DY5)	Domain Funding % (DY5, Q4)	Payment Available (\$)	Net Payment Earned (\$)					
	Domain 1 Organizational	Complete	5.00	5.00	100%	0%								
Domain 1	Project Implementation Speed	N/A	N/A	N/A	0%		0%	-	-					
	Patient Engagement Speed	N/A	N/A	N/A	0%									
	Domain 1 Subtotal		5.00	5.00	100%	0%	0%	-	-					
Domain 2	Domain 2 Pay for Reporting (P4R)	Complete	5.00	5.00	100%	7%	7%	53,540	53,540					
Domain 2	Domain 2 Pay for Performance (P4P)	Complete	10.00	2.50	25%	93%	93%	711,315	177,829					
Domain 2 Subtotal		15.00	7.50	50%	100%	100%	764,855	231,369						
	Total	Complete	20.00	12.50	63%	100%	100%	764,855	231,369					

Total Project 2.b.iv AVs Awarded: 12.5 out of 20

Hide Reviewer Comments

Domain 1 Project Milestones - Project 2.b.iv							
AV Driving	Project Requirement and Metric/Deliverable	Required Due Date	Committed Due Date	Milestone Status	Reviewer Status	AVs Awarded	
	Module 1 - Major risks to implementation and mitigation strategies	Ongoing	N/A	In Process	Pass & Ongoing	N/A	



Print Suffolk Care Collaborative - Project 2.b.iv							
Enter Reviewer Comment							
Module 2 - Project Implementation Speed	3/31/2017	3/31/2017	Completed	Please Select	N/A		
Enter Revie	Enter Reviewer Comment						
Module 3 - Patient Engagement Speed	Ongoing	N/A	Completed	Please Select	N/A		
Enter Reviewer Comment							
Total					0.00		

	Domain 1 Project Prescribed M	ilestones - Pr	oject 2.b.iv						
AV Driving	Project Requirement and Metric/Deliverable	Required Due Date	Committed Due Date	Milestone Status	Reviewer Status	AVs Awarded			
	Develop standardized protocols for a Care Transitions Intervention Model with all participating hospitals, partnering with a home care service or other appropriate community agency.	3/31/2017	3/31/2017	Completed	Pass & Complete	N/A			
	Enter Reviewer Comment								
	2. Engage with the Medicaid Managed Care Organizations and Health Homes to develop transition of care protocols that will ensure appropriate post-discharge protocols are followed.	3/31/2017	3/31/2017	Completed	Pass & Complete	N/A			
	Enter Reviewer Comment								
	3. Ensure required social services participate in the project.	3/31/2017	3/31/2017	Completed	Pass & Complete	N/A			
	Enter Reviewer Comment								



Print			Suj	folk Care Collaborative - P	roject 2.b.iv	
4. Transition of care protocols will include early notification of planned discharges and the ability of the transition care manager to visit the patient in the hospital to develop the transition of care services.	3/31/2017	3/31/2017	Completed	Pass & Complete	N/A	
Enter Revie	wer Commer	nt				
5. Protocols will include care record transitions with timely updates provided to the members' providers, particularly primary care provider.	3/31/2017	3/31/2017	Completed	Pass & Complete	N/A	
Enter Reviewer Comment						
6. Ensure that a 30-day transition of care period is established.	3/31/2017	3/31/2017	Completed	Pass & Complete	N/A	
Enter Reviewer Comment						
7. Use EHRs and other technical platforms to track all patients engaged in the project.	3/31/2017	3/31/2017	Completed	Pass & Complete	N/A	
Enter Reviewer Comment						
Total						

	Domain 2 Pay for Reporting						
AV Driving	Measure	Reviewer Status	AVs Awarded				
	Medicaid Spending on ER and Inpatient Services ±	Pass & Ongoing	1				
	Enter Reviewer Comment						
	Medicaid spending on Primary Care and community based behavioral health care	Pass & Ongoing	1				
	Enter Reviewer Comment						



Print

Percent of eligible providers with participating agreements with RHIOs, meeting Meaningful Use criteria and able to participate in bidirectional exchange	Pass & Ongoing	1
Enter Reviewer Comment		
Percent of PCP meeting PCMH (NCQA) or Advance Primary Care (SHIP) standards	Pass & Ongoing	1
Enter Reviewer Comment		
Percent of total Medicaid provider reimbursement received through sub-capitation or other forms of non-FFS reimbursement	Pass & Ongoing	1
Enter Reviewer Comment		
Total		5.00

	Domain 2 Pay for Performance		
AV Driving	Measure	Reviewer Status	Avardad
	Adult Access to Preventive or Ambulatory Care - 20 to 44 years	Fail	0
	Enter Reviewer Comment		
	Adult Access to Preventive or Ambulatory Care - 45 to 64 years	Fail	0
	Enter Reviewer Comment		
	Adult Access to Preventive or Ambulatory Care - 65 and older	Fail	0
	Enter Reviewer Comment		
	CAHPS Measures - Care Coordination with provider up-to-date about care received from other providers	Fail	0
	Enter Reviewer Comment		-
	Children's Access to Primary Care- 12 to 24 months	Pass & Ongoing	0.25
	Enter Reviewer Comment		
	Children's Access to Primary Care- 25 months to 6 years	Fail	0
	Enter Reviewer Comment		



Print	folk Care Collaborative - P	roject 2.b.iv
Children's Access to Primary Care- 7 to 11 years	Fail	0
Enter Reviewer Comment		
Children's Access to Primary Care- 12 to 19 years	Pass & Ongoing	0.25
Enter Reviewer Comment		
Getting Timely Appointments, Care and information (Q6, 8, 10, and 12)	Fail	0
Enter Reviewer Comment		
H-CAHPS – Care Transition Metrics	Fail	0
Enter Reviewer Comment		
Potentially Avoidable Emergency Room Visits	Fail	0
Enter Reviewer Comment		
Potentially Avoidable Readmissions	Fail	0
Enter Reviewer Comment		
PDI 90– Composite of all measures +/-	Pass & Ongoing	1
Enter Reviewer Comment		
PQI 90 – Composite of all measures +/-	Pass & Ongoing	1
Enter Reviewer Comment		
Primary Care - Length of Relationship - Q3	Fail	0
Enter Reviewer Comment		
Primary Care - Usual Source of Care - Q2	Fail	0
Enter Reviewer Comment		
Total		2.50



Print

Achievement Value (AV) Scorecard DY5, Q4 January 1, 2020 - March 31, 2020 (Payment Quarter)
Suffolk Care Collaborative - Project 2.b.ix

	Project Snapshot						
Project Domain	System Transformation Projects (Domain 2)						
Project ID	2.b.ix						
Project Title	Implementation of observational programs in hospitals						

Payment Snapshot	
DY5, Q4 Payment Available	\$ 640,344
DY5, Q4 Payment Earned	\$ 193,704

	2.b.ix Scoresheet																		
Domain	Component	Review Status	AVs Available	Net AVs Awarded	Percentage AV	Domain Funding % (DY5)	Domain Funding % (DY5, Q4)	Payment Available (\$)	Net Payment Earned (\$)										
	Domain 1 Organizational	Complete	5.00	5.00	100%	0%													
Domain 1	Project Implementation Speed	N/A	N/A	N/A	0%		0%	0% -	-										
	Patient Engagement Speed	N/A	N/A	N/A	0%														
	Domain 1 Subtotal		5.00	5.00	100%	0%	0%	-	-										
Domain 2	Domain 2 Pay for Reporting (P4R)	Complete	5.00	5.00	100%	7%	7%	44,824	44,824										
Domain 2	Domain 2 Pay for Performance (P4P)	Complete	10.00	2.50	25%	93%	93%	595,520	148,880										
Domain 2 Subtotal			15.00	7.50	50%	100%	100%	640,344	193,704										
Total Complete		20.00	12.50	63%	100%	100%	640,344	193,704											

Total Project 2.b.ix AVs Awarded: 12.5 out of 20

Hide Reviewer Comments

	Domain 1 Project Milestones - Project 2.b.ix								
A	V Driving	riving Project Requirement and Metric/Deliverable		Committed Due Date	Milestone Status	Reviewer Status	AVs Awarded		
		Module 1 - Major risks to implementation and mitigation strategies	Ongoing	N/A	In Process	Pass & Ongoing	N/A		



Print Print									
	Enter Reviewer Comment								
	Module 2 - Project Implementation Speed	Ongoing	N/A	Completed	Please Select	N/A			
	Enter Reviewer Comment								
	Module 3 - Patient Engagement Speed	Ongoing	N/A	Completed	Please Select	N/A			
	Enter Reviewer Comment								
	Total								

	Domain 1 Project Prescribed Milestones - Project 2.b.ix								
AV Driving	Project Requirement and Metric/Deliverable	Required Due Date	Committed Due Date	Milestone Status	Reviewer Status	AVs Awarded			
	1. Establish appropriately sized and staffed observation (OBS) units in close proximity to ED services, unless the services required are better provided in another unit. When the latter occurs, care coordination must still be provided.	9/30/2017	9/30/2017	Completed	Pass & Complete	N/A			
	Enter Reviewer Comment								
	2. Create clinical and financial model to support the need for the unit.	9/30/2017	9/30/2017	Completed	Pass & Complete	N/A			
	Enter Reviewer Comment								
•	3. Utilize care coordination services to ensure safe discharge either to the community or a step down level of service, such as behavioral health or assisted living/SNF.	3/31/2017	3/31/2017	Completed	Pass & Complete	N/A			
	Enter Reviewer Comment								



Print

•	4. Ensure that all PPS safety net providers are actively sharing EHR systems with local health information exchange/RHIO/SHIN-NY and sharing health information among clinical partners, including Direct exchange (secure messaging), alerts and patient record look up by the end of Demonstration Year (DY) 3.	9/30/2017	9/30/2017	Completed	Pass & Complete	N/A	
	Enter Reviewer Comment						
	5. Use EHRs and other technical platforms to track all patients engaged in the project.	3/31/2017	3/31/2017	Completed	Pass & Complete	N/A	
	Enter Reviewer Comment						
	Total						

Domain 2 Pay for Reporting			
AV Driving	Measure	Reviewer Status	AVs Awarded
	Medicaid Spending on ER and Inpatient Services ±	Pass & Ongoing	1
	Enter Reviewer Comment		
	Medicaid spending on Primary Care and community based behavioral health care	Pass & Ongoing	1
	Enter Reviewer Comment		
	Percent of eligible providers with participating agreements with RHIOs, meeting Meaningful Use criteria and able to participate in bidirectional exchange	Pass & Ongoing	1
	Enter Reviewer Comment		
	Percent of PCP meeting PCMH (NCQA) or Advance Primary Care (SHIP) standards	Pass & Ongoing	1



	Print Print		
	Enter Reviewer Comment		
	Percent of total Medicaid provider reimbursement received through sub-capitation or other forms of non-FFS reimbursement	Pass & Ongoing	1
	Enter Reviewer Comment		
	Total		5.00

	Domain 2 Pay for Performance			
AV Driving	Measure	Reviewer Status	AVS	
	Adult Access to Preventive or Ambulatory Care - 20 to 44 years	Fail	0	
	Enter Reviewer Comment			
	Adult Access to Preventive or Ambulatory Care - 45 to 64 years	Fail	0	
	Enter Reviewer Comment			
	Adult Access to Preventive or Ambulatory Care - 65 and older	Fail	0	
	Enter Reviewer Comment			
	CAHPS Measures - Care Coordination with provider up-to-date about care received from other providers	Fail	0	
	Enter Reviewer Comment			
	Children's Access to Primary Care- 12 to 24 months	Pass & Ongoing	0.25	
	Enter Reviewer Comment			
	Children's Access to Primary Care- 25 months to 6 years	Fail	0	
	Enter Reviewer Comment			
	Children's Access to Primary Care- 7 to 11 years	Fail	0	
	Enter Reviewer Comment			
	Children's Access to Primary Care- 12 to 19 years	Pass & Ongoing	0.25	
	Enter Reviewer Comment			
	Getting Timely Appointments, Care and information (Q6, 8, 10, and 12)	Fail	0	
	Enter Reviewer Comment			



Save & Return

Print

	H-CAHPS – Care Transition Metrics	Fail	0
	Enter Reviewer Comn	nent	
	Potentially Avoidable Emergency Room Visits	Fail	0
	Enter Reviewer Comn	nent	
	Potentially Avoidable Readmissions	Fail	0
	Enter Reviewer Comn	nent	
	PDI 90– Composite of all measures +/-	Pass & Ongoing	1
	Enter Reviewer Comn	nent	
	PQI 90 – Composite of all measures +/-	Pass & Ongoing	1
	Enter Reviewer Comn	nent	
	Primary Care - Length of Relationship - Q3	Fail	0
	Enter Reviewer Comn	nent	
	Primary Care - Usual Source of Care - Q2	Fail	0
	Enter Reviewer Comn	nent	
	Total		2.50



Print

Achievement Value (AV) Scorecard DY5, Q4 January 1, 2020 - March 31, 2020 (Payment Quarter)
Suffolk Care Collaborative - Project 2.b.vii

Project Snapshot				
Project Domain System Transformation Projects (Domain 2)				
Project ID	2.b.vii			
Project Title	Implementing the INTERACT project (inpatient transfer avoidance program for SNF)			

Payment Snapshot	
DY5, Q4 Payment Available	\$ 729,280
DY5, Q4 Payment Earned	\$ 220,607

	2.b.vii Scoresheet								
Domain	Component	Review Status	AVs Available	Net AVs Awarded	Percentage AV	Domain Funding % (DY5)	Domain Funding % (DY5, Q4)	Payment Available (\$)	Net Payment Earned (\$)
	Domain 1 Organizational	Complete	5.00	5.00	100%	0%		0% -	
Domain 1	Project Implementation Speed	N/A	N/A	N/A	0%		0%		-
	Patient Engagement Speed	N/A	N/A	N/A	0%				
	Domain 1 Subtotal		5.00	5.00	100%	0%	0%	-	-
Domain 2	Domain 2 Pay for Reporting (P4R)	Complete	5.00	5.00	100%	7%	7%	51,050	51,050
Domain 2	Domain 2 Pay for Performance (P4P)	Complete	10.00	2.50	25%	93%	93%	678,231	169,558
	Domain 2 Subtotal			7.50	50%	100%	100%	729,280	220,607
	Total	Complete	20.00	12.50	63%	100%	100%	729,280	220,607

Total Project 2.b.vii AVs Awarded: 12.5 out of 20

Hide Reviewer Comments

Domain 1 Project Milestones - Project 2.b.vii							
AV Driving	Project Requirement and Metric/Deliverable	Required Due Date	Committed Due Date	Milestone Status	Reviewer Status	AVs Awarded	
	Module 1 - Major risks to implementation and mitigation strategies	Ongoing	N/A	In Process	Pass & Ongoing	N/A	



Print Print							
	Enter Reviewer Comment						
	Module 2 - Project Implementation Speed	3/31/2017	3/31/2017	Completed	Please Select	N/A	
	Enter Reviewer Comment						
	Module 3 - Patient Engagement Speed	Ongoing	N/A	Completed	Please Select	N/A	
	Enter Reviewer Comment						
	Total					0.00	

	Domain 1 Project Prescribed M	ilestones - Pr	oject 2.b.vii					
AV Driving	Project Requirement and Metric/Deliverable	Required Due Date	Committed Due Date	Milestone Status	Reviewer Status	AVs Awarded		
	1. Implement INTERACT at each participating SNF, demonstrated by active use of the INTERACT 3.0 toolkit and other resources available at http://interact2.net.	3/31/2017	3/31/2017	Completed	Pass & Complete	N/A		
	Enter Reviewer Comment							
	2. Identify a facility champion who will engage other staff and serve as a coach and leader of INTERACT program.	3/31/2017	3/31/2017	Completed	Pass & Complete	N/A		
	Enter Reviewer Comment							
	3. Implement care pathways and other clinical tools for monitoring chronically ill patients, with the goal of early identification of potential instability and intervention to avoid hospital transfer.	3/31/2017	3/31/2017	Completed	Pass & Complete	N/A		
	Enter Reviewer Comment							
	4. Educate all staff on care pathways and INTERACT principles.	3/31/2017	3/31/2017	Completed	Pass & Complete	N/A		



Achievement Value (AV) Scorecard DY5, Q4 January 1, 2020 - March 31, 2020 (Payment Quarter)
Suffolk Care Collaborative - Project 2.b.vii

Print			Sujj	olk Care Collaborative - Pi	roject 2.b.vii	
Enter Reviewer Comment						
5. Implement Advance Care Planning tools to assist residents and familie in expressing and documenting their wishes for near end of life and end of life care.	3/31/2017	3/31/2017	Completed	Pass & Complete	N/A	
Enter Revi	ewer Commer	nt				
6. Create coaching program to facilitate and support implementation.	3/31/2017	3/31/2017	Completed	Pass & Complete	N/A	
Enter Revi	ewer Commer	nt				
7. Educate patient and family/caretakers, to facilitate participation in planning of care.	3/31/2017	3/31/2017	Completed	Pass & Complete	N/A	
Enter Reviewer Comment						
8. Establish enhanced communication with acute care hospitals, preferably with EHR and HIE connectivity.	3/31/2017	3/31/2017	Completed	Pass & Complete	N/A	
Enter Reviewer Comment						
9. Measure outcomes (including quality assessment/root cause analysis of transfer) in order to identify additional interventions.	3/31/2017	3/31/2017	Completed	Pass & Complete	N/A	
Enter Reviewer Comment						
10. Use EHRs and other technical platforms to track all patients engaged in the project.	3/31/2017	3/31/2017	Completed	Pass & Complete	N/A	
Enter Reviewer Comment						
Domain 2 Pay for Performance and Pay for	Reporting - Pr	oject 2.b.vii			0.00	

Domain 2 Pay for Reporting



Print

AV Driving	Measure	Reviewer Status	AVs Awarded		
	Medicaid Spending on ER and Inpatient Services ±	Pass & Ongoing	1		
	Enter Reviewer Comment				
	Medicaid spending on Primary Care and community based behavioral health care	Pass & Ongoing	1		
	Enter Reviewer Comment				
	Percent of eligible providers with participating agreements with RHIOs, meeting Meaningful Use criteria and able to participate in bidirectional exchange	Pass & Ongoing	1		
	Enter Reviewer Comment				
	Percent of PCP meeting PCMH (NCQA) or Advance Primary Care (SHIP) standards	Pass & Ongoing	1		
	Enter Reviewer Comment				
	Percent of total Medicaid provider reimbursement received through sub-capitation or other forms of non-FFS reimbursement	Pass & Ongoing	1		
	Enter Reviewer Comment				
Total					

	Domain 2 Pay for Performance						
AV Driving	Measure	Reviewer Status	AVS				
	Adult Access to Preventive or Ambulatory Care - 20 to 44 years	Fail	0				
	Enter Reviewer Comment						
	Adult Access to Preventive or Ambulatory Care - 45 to 64 years	Fail	0				



	Print	Suffork cure conductative - 11	0,000 =1.51
	Enter Reviewer Comment		
	Adult Access to Preventive or Ambulatory Care - 65 and older	Fail	0
	Enter Reviewer Comment		
	CAHPS Measures - Care Coordination with provider up-to-date about care received from other providers	Fail	0
	Enter Reviewer Comment		
	Children's Access to Primary Care- 12 to 24 months	Pass & Ongoing	0.25
	Enter Reviewer Comment		
	Children's Access to Primary Care- 25 months to 6 years	Fail	0
	Enter Reviewer Comment		
	Children's Access to Primary Care- 7 to 11 years	Fail	0
	Enter Reviewer Comment		
	Children's Access to Primary Care- 12 to 19 years	Pass & Ongoing	0.25
	Enter Reviewer Comment		
	Getting Timely Appointments, Care and information (Q6, 8, 10, and 12)	Fail	0
	Enter Reviewer Comment		
	H-CAHPS – Care Transition Metrics	Fail	0
	Enter Reviewer Comment		
	Potentially Avoidable Emergency Room Visits	Fail	0
	Enter Reviewer Comment		
	Potentially Avoidable Readmissions	Fail	0
	Enter Reviewer Comment		
	PDI 90– Composite of all measures +/-	Pass & Ongoing	1
	Enter Reviewer Comment		
	PQI 90 – Composite of all measures +/-	Pass & Ongoing	1
	Enter Reviewer Comment		
	Primary Care - Length of Relationship - Q3	Fail	0
	Enter Reviewer Comment		
	Primary Care - Usual Source of Care - Q2	Fail	0
	Enter Reviewer Comment		
	Total		2.50



Print

Achievement Value (AV) Scorecard DY5, Q4 January 1, 2020 - March 31, 2020 (Payment Quarter)
Suffolk Care Collaborative - Project 2.d.i

	Project Snapshot				
Project Domain	System Transformation Projects (Domain 2)				
Project ID	2.d.i				
	Implementation of Patient Activation Activities to				
Project Title	Engage, Educate and Integrate the uninsured and				
	low/non-utilizing Medicaid populations into				

Payment Snapshot	
DY5, Q4 Payment Available	\$ 695,966
DY5, Q4 Payment Earned	\$ 291,436

	2.d.i Scoresheet												
Domain	Component	Review Status	AVs Available	Net AVs Awarded	Percentage AV	Domain Funding % (DY5)	Domain Funding % (DY5, Q4)	Payment Available (\$)	Net Payment Earned (\$)				
	Domain 1 Organizational	Complete	5.00	5.00	100%	0%							
Domain 1	Project Implementation Speed	N/A	N/A	N/A	0%		0%	-	-				
	Patient Engagement Speed	N/A	N/A	N/A	0%								
	Domain 1 Subtotal		5.00	5.00	100%	0%	0%	-	-				
Domain 2	Domain 2 Pay for Reporting (P4R)	Complete	4.00	4.00	100%	7%	7%	48,718	48,718				
Domain 2	Domain 2 Pay for Performance (P4P)	Complete	4.00	1.50	38%	93%	93%	647,249	242,718				
Domain 2 Subtotal			8.00	5.50	69%	100%	100%	695,966	291,436				
	Total	Complete	13.00	10.50	81%	100%	100%	695,966	291,436				

Total Project 2.d.i AVs Awarded: 10.5 out of 13

Hide Reviewer Comments

	Domain 1 Project Milestones - Project 2.d.i							
AV Driving	Project Requirement and Metric/Deliverable	Required Due Date	Committed Due Date	Milestone Status	Reviewer Status	AVs Awarded		
	Module 1 - Major risks to implementation and mitigation strategies	Ongoing	N/A	In Process	Pass & Ongoing	N/A		



	Print			Su	ffolk Care Collaborative -	Project 2.d.i
	Enter Revie	wer Commen	t			
	Module 2 - Project Implementation Speed	Ongoing	N/A	Completed	Please Select	N/A
	Module 3 - Patient Engagement Speed	Ongoing	N/A	Completed	Please Select	N/A
Enter Reviewer Comment						
	Total					

	Domain 1 Project Prescribed Milestones - Project 2.d.i							
AV Driving	Project Requirement and Metric/Deliverable	Required Due Date	Committed Due Date	Milestone Status	Reviewer Status	AVs Awarded		
	1. Contract or partner with community-based organizations (CBOs) to engage target populations using PAM® and other patient activation techniques. The PPS must provide oversight and ensure that engagement is sufficient and appropriate.	9/30/2018	9/30/2018	Completed	Pass & Complete	N/A		
	Enter Reviewer Comment							
	2. Establish a PPS-wide training team, comprised of members with training in PAM® and expertise in patient activation and engagement.	3/31/2017	3/31/2017	Completed	Pass & Complete	N/A		
	Enter Reviewer Comment							
	3. Identify UI, NU, and LU "hot spot" areas (e.g., emergency rooms). Contract or partner with CBOs to perform outreach within the identified "hot spot" areas.	3/31/2017	3/31/2017	Completed	Pass & Complete	N/A		
	Enter Reviewer Comment							



	Print			_	-	-		
	4. Survey the targeted population about healthcare needs in the PPS' region.	3/31/2017	3/31/2017	Completed	Pass & Complete	N/A		
	Enter Revie	wer Commen	t					
	5. Train providers located within "hot spots" on patient activation techniques, such as shared decision-making, measurements of health literacy, and cultural competency.	3/31/2018	3/31/2018	Completed	Pass & Complete	N/A		
	Enter Revie	wer Commen	t					
	6. Obtain list of PCPs assigned to NU and LU enrollees from MCOs. Along with the member's MCO and assigned PCP, reconnect beneficiaries to his/her designated PCP (see outcome measurements in #10).	3/31/2017	3/31/2017	Completed	Pass & Complete	N/A		
	Enter Reviewer Comment							
•	7. Baseline each beneficiary cohort (per method developed by state) to appropriately identify cohorts using PAM® during the first year of the project and again, at set intervals. Baselines, as well as intervals towards improvement, must be set for each cohort at the beginning of each performance period.	3/31/2018	3/31/2018	Completed	Pass & Complete	N/A		
	Enter Reviewer Comment							
	8. Include beneficiaries in development team to promote preventive care.	3/31/2017	3/31/2017	Completed	Pass & Complete	N/A		
	Enter Revie	wer Commen	t					
	9. Measure PAM® components	3/31/2018	3/31/2018	Completed	Pass & Complete	N/A		
	Enter Revie	wer Commen	t					
	10. Increase the volume of non-emergent (primary, behavioral, dental) care provided to UI, NU, and LU persons.	9/30/2018	9/30/2018	Completed	Pass & Complete	N/A		



	Print Print						
	Enter Reviewer Comment						
•	11. Contract or partner with CBOs to develop a group of community navigators who are trained in connectivity to healthcare coverage, community healthcare resources (including for primary and preventive services) and patient education.	9/30/2018	9/30/2018	Completed	Pass & Complete	N/A	
	Enter Revie	wer Commer	nt				
	12. Develop a process for Medicaid recipients and project participants to report complaints and receive customer service.	3/31/2017	3/31/2017	Completed	Pass & Complete	N/A	
	Enter Revie	wer Commen	nt				
	13. Train community navigators in patient activation and education, including how to appropriately assist project beneficiaries using the PAM®.	3/31/2017	3/31/2017	Completed	Pass & Complete	N/A	
	Enter Reviewer Comment						
	14. Ensure direct hand-offs to navigators who are prominently placed at "hot spots," partnered CBOs, emergency departments, or community events, so as to facilitate education regarding health insurance coverage, age-appropriate primary and preventive healthcare services and	9/30/2018	9/30/2018	Completed	Pass & Complete	N/A	
	Enter Reviewer Comment						
	15. Inform and educate navigators about insurance options and healthcare resources available to UI, NU, and LU populations.	9/30/2018	9/30/2018	Completed	Pass & Complete	N/A	
	Enter Revie	wer Commer	nt				
	16. Ensure appropriate and timely access for navigators when attempting to establish primary and preventive services for a community member.	9/30/2018	9/30/2018	Completed	Pass & Complete	N/A	
	Enter Reviewer Comment						



Print

17. Perform population health management by actively using EHRs and other IT platforms, including use of targeted patient registries, to track all patients engaged in the project.	3/31/2017	3/31/2017	Completed	Pass & Complete	N/A	
Enter Reviewer Comment						
Total					0.00	

	Domain 2 Pay for Reporting - Project 2.d.i		
AV Driving	Measure	Reviewer Status	AVs Awarded
	C&G CAHPS by PPS for uninsured- Getting timely appointments, care, and information	Pass & Ongoing	0.25
	Enter Reviewer Comment		
	C&G CAHPS by PPS for uninsured- Patients' rating of the provider (or doctor)	Pass & Ongoing	0.25
	Enter Reviewer Comment		
	C&G CAHPS by PPS for uninsured- How well providers (or doctors) communicate with patients	Pass & Ongoing	0.25
	Enter Reviewer Comment		
	C&G CAHPS by PPS for uninsured- Helpful, courteous, and respectful office staff	Pass & Ongoing	0.25
	Enter Reviewer Comment		
	ED use by uninsured	Pass & Ongoing	1
	Enter Reviewer Comment		



Print	Sujjoik care conaborative -	rioject z.u.i
PAM Level	Pass & Ongoing	1
Enter Reviewer Comment		
Use of primary and preventive care services Percent of attributed Medicaid members with no claims histor primary care and preventive services in measurement year compared to same in baseline year	Pass & Ongoing	1
Enter Reviewer Comment		
Total		4.00

	Domain 2 Pay for Performance - Project 2.d.i		
AV Driving	Measure	Reviewer Status	AVS Awardad
	C&G CAHPS by PPS for uninsured- Getting timely appointments, care, and information	Fail	0
	Enter Reviewer Comment		
	C&G CAHPS by PPS for uninsured- Patients' rating of the provider (or doctor)	Fail	0
	Enter Reviewer Comment		
	C&G CAHPS by PPS for uninsured- How well providers (or doctors) communicate with patients	Pass & Ongoing	0.25
	Enter Reviewer Comment		
	C&G CAHPS by PPS for uninsured- Helpful, courteous, and respectful office staff	Pass & Ongoing	0.25
	Enter Reviewer Comment		
	ED use by uninsured	Fail	0
	Enter Reviewer Comment		
	PAM Level	Fail	0
	Enter Reviewer Comment		
	Use of primary and preventive care services Percent of attributed Medicaid members with no claims history for	Pass & Ongoing	1
	Enter Reviewer Comment		
	Total		1.50



Print

Achievement Value (AV) Scorecard DY5, Q4 January 1, 2020 - March 31, 2020 (Payment Quarter)
Suffolk Care Collaborative - Project 3.a.i

Project Snapshot						
Project Domain Clinical Improvement Projects (Domain 3)						
Project ID	3.a.i					
Project Title	Integration of primary care and behavioral health services					

Payment Snapshot	
DY5, Q4 Payment Available	\$ 693,706
DY5, Q4 Payment Earned	\$ 537,622

	3.a.i Scoresheet									
Domain	Component	Review Status	AVs Available	Net AVs Awarded	Percentage AV	Domain Funding % (DY5)	Domain Funding % (DY5, Q4)	Payment Available (\$)	Net Payment Earned (\$)	
	Domain 1 Organizational	Complete	5.00	5.00	100%					
Domain 1	Project Implementation Speed	N/A	N/A	N/A	0%	0%	0%	-	-	
	Patient Engagement Speed	N/A	N/A	N/A	0%					
	Domain 1 Subtotal		5.00	5.00	100%	0%	0%	-	-	
Domain 3	Domain 3 Pay for Reporting (P4R)	Complete	10.00	10.00	100%	10%	10%	69,371	69,371	
Domain 3	Domain 3 Pay for Performance	Complete	10.00	7.50	75%	90%	90%	624,335	468,251	
	Domain 3 Subtotal			17.50	88%	100%	100%	693,706	537,622	
	Total	Complete	25.00	22.50	90%	100%	100%	693,706	537,622	

Total Project 3.a.i AVs Awarded: 22.5 out of 25

Hide Reviewer Comments

	Domain 1 Project Milestones - Project 3.a.i								
AV Driving	Project Requirement and Metric/Deliverable	Required Due Date	Committed Due Date	Milestone Status	Reviewer Status	AVs Awarded			
	Module 1 - Major risks to implementation and mitigation strategies	Ongoing	N/A	In Process	Pass & Ongoing	N/A			

New York State Department of Health Delivery System Reform Incentive Payment (DSRIP) Program

Save & Return

Print Print									
	Enter Reviewer Comment								
	Module 2 - Project Implementation Speed	Ongoing	N/A	Completed	Please Select	N/A			
	Enter Revie	wer Commen	t						
	Module 3 - Patient Engagement Speed	Ongoing	N/A	Completed	Please Select	N/A			
	Enter Reviewer Comment								
	Total					0.00			

	Domain 1 Project Prescribed Milestones - Project 3.a.i Models 1, 2 and 3								
	✓ 3.a.i Model 2 ✓ 3.a.i Model 3								
Model	AV Driving	Project Requirement and Metric/Deliverable	Reviewer Status	AVs Awarded					
	•	1. Co-locate behavioral health services at primary care practice sites. All participating primary care practices must meet 2014 NCQA level 3 PCMH or Advance Primary Care Model standards by DY 3.	3/31/2018	3/31/2018	Completed	Pass & Complete	N/A		
		Enter Reviewer Comment							
		Develop collaborative evidence-based standards of care including medication management and care engagement process.	3/31/2017	3/31/2017	Completed	Pass & Complete	N/A		
3.a.i Model 1		Ent	er Reviewer	Comment					



	Print				Su	ffolk Care Collaborative -	Project 3.a.	
		3. Conduct preventive care screenings, including behavioral health screenings (PHQ-2 or 9 for those screening positive, SBIRT) implemented for all patients to identify unmet needs.	3/31/2018	3/31/2018	Completed	Fail	N/A	
		En	ter Reviewer	Comment				
		4. Use EHRs or other technical platforms to track all patients engaged in this project.	3/31/2017	3/31/2017	Completed	Pass & Complete	N/A	
		En	ter Reviewer	Comment				
	•	5. Co-locate primary care services at behavioral health sites.	3/31/2018	3/31/2018	Completed	Pass & Complete	N/A	
		Enter Reviewer Comment						
	•	6. Develop collaborative evidence-based standards of care including medication management and care engagement process.	3/31/2017	3/31/2017	Completed	Pass & Complete	N/A	
		Enter Reviewer Comment						
3.a.i Model 2		7. Conduct preventive care screenings, including behavioral health screenings (PHQ-2 or 9 for those screening positive, SBIRT) implemented for all patients to identify unmet needs.	3/31/2018	3/31/2018	Completed	Fail	N/A	
		En	ter Reviewer	Comment				
		8. Use EHRs or other technical platforms to track all patients engaged in this project.	3/31/2017	3/31/2017	Completed	Pass & Complete	N/A	
		Enter Reviewer Comment						
		9. Implement IMPACT Model at Primary Care Sites.	3/31/2018	3/31/2018	Completed	Pass & Complete	N/A	




	Print				 	John care conaborative -				
		Enter Reviewer Comment								
		10. Utilize IMPACT Model collaborative care standards, including developing coordinated evidence-based care standards and policies and procedures for care engagement.	3/31/2017	3/31/2017	Completed	Pass & Complete	N/A			
		En	ter Reviewer	Comment						
		11. Employ a trained Depression Care Manager meeting requirements of the IMPACT model.	3/31/2017	3/31/2017	Completed	Pass & Complete	N/A			
		En	Enter Reviewer Comment							
3.a.i Model 3		12. Designate a Psychiatrist meeting requirements of the IMPACT Model.	3/31/2017	3/31/2017	Completed	Pass & Complete	N/A			
		Enter Reviewer Comment								
		13. Measure outcomes as required in the IMPACT Model.	3/31/2018	3/31/2018	Completed	Fail	N/A			
		Enter Reviewer Comment								
		14. Provide "stepped care" as required by the IMPACT Model.	3/31/2018	3/31/2018	Completed	Pass & Complete	N/A			
		Enter Reviewer Comment								
		15. Use EHRs or other technical platforms to track all patients engaged in this project.	3/31/2017	3/31/2017	Completed	Pass & Complete	N/A			
		En	ter Reviewer	Comment						
		Total					0			



Achievement Value (AV) Scorecard DY5, Q4 January 1, 2020 - March 31, 2020 (Payment Quarter)
Suffolk Care Collaborative - Project 3.a.i

Print

AV Driving	Measure	Reviewer Status	AVs Awarded
	Adherence to Antipsychotic Medications for People with Schizophrenia	Pass & Ongoing	1
	Antidepressant Medication Management - Effective Acute Phase Treatment	Pass & Ongoing	0.5
	Antidepressant Medication Management - Effective Continuation Phase Treatment	Pass & Ongoing	0.5
	Cardiovascular Monitoring for People with Cardiovascular Disease and Schizophrenia	Pass & Ongoing	1
	Diabetes Monitoring for People with Diabetes and Schizophrenia	Pass & Ongoing	1
	Diabetes Screening for People with Schizophrenia or Bipolar Disease who are Using Antipsychotic Medication	Pass & Ongoing	1
	Follow-up after hospitalization for Mental Illness - within 30 days	Pass & Ongoing	0.5
	Follow-up after hospitalization for Mental Illness - within 7 days	Pass & Ongoing	0.5
	Follow-up care for Children Prescribed ADHD Medications - Continuation Phase	Pass & Ongoing	0.5
	Follow-up care for Children Prescribed ADHD Medications - Initiation Phase	Pass & Ongoing	0.5
	Engagement of Alcohol and Other Drug Dependence Treatment (initiation and 2 visits within 44 days)	Pass & Ongoing	0.5
	Initiation of Alcohol and Other Drug Dependence Treatment (1 visit within 14 days)	Pass & Ongoing	0.5
	Potentially Preventable Emergency Department Visits (for persons with BH diagnosis) ±	Pass & Ongoing	1
	Screening for Clinical Depression and follow-up	Pass & Ongoing	1





Achievement Value (AV) Scorecard DY5, Q4 January 1, 2020 - March 31, 2020 (Payment Quarter)
Suffolk Care Collaborative - Project 3.a.i

Print

Total 10.00

	Domain 3 Pay for Performance		
AV Driving	Measure	Reviewer Status	AVS
	Adherence to Antipsychotic Medications for People with Schizophrenia	Fail	0
	Antidepressant Medication Management - Effective Acute Phase Treatment	Fail	0
			1
	Antidepressant Medication Management - Effective Continuation Phase Treatment	Pass & Ongoing	0.5
	Candian accorded Manifesting for Doorle with Condinues who Discose and Cohing the year	Dans & Ongoing	
	Cardiovascular Monitoring for People with Cardiovascular Disease and Schizophrenia	Pass & Ongoing	1
	Diabetes Monitoring for People with Diabetes and Schizophrenia	Pass & Ongoing	1
	Diabetes Worldoning for Feople with Diabetes and Senizopinenia	1 d33 & Offgoring	
	Diabetes Screening for People with Schizophrenia or Bipolar Disease who are Using Antipsychotic Medication	Pass & Ongoing	1
		3 3	
	Follow-up after hospitalization for Mental Illness - within 30 days	Pass & Ongoing	0.5
	Follow-up after hospitalization for Mental Illness - within 7 days	Pass & Ongoing	0.5
		_	
	Follow-up care for Children Prescribed ADHD Medications - Continuation Phase	Pass & Ongoing	0.5
	Tallanu un agra fan Children Brasanihad ADUD Madiestiana Initiation Bhasa	r-:I	0
	Follow-up care for Children Prescribed ADHD Medications - Initiation Phase	Fail	0
	Engagement of Alcohol and Other Drug Dependence Treatment (initiation and 2 visits within 44 days)	Pass & Ongoing	0.5
	anguagement of Automotion and Other Drug Dependence frediment (initiation and 2 visits Within 44 days)	. 433 & 011501115	0.5
	Initiation of Alcohol and Other Drug Dependence Treatment (1 visit within 14 days)	Fail	0
	5 . , , , , , , , , , , , , , , , , , ,		



New York State Department of Health Delivery System Reform Incentive Payment (DSRIP) Program

	_			
Sav	0	D a	 200	
- 3av	$ \sim$	RE		

Print	ıffolk Care Collaborative - I	Project 3.a.i
Potentially Preventable Emergency Department Visits (for persons with BH diagnosis) ±	Pass & Ongoing	1
Screening for Clinical Depression and follow-up	Pass & Ongoing	1
Total		7.50



Print

Achievement Value (AV) Scorecard DY5, Q4 January 1, 2020 - March 31, 2020 (Payment Quarter)
Suffolk Care Collaborative - Project 3.b.i

Project Snapshot							
Project Domain Clinical Improvement Projects (Domain 3)							
Project ID	3.b.i						
Project Title	Evidence-based strategies for disease management in high risk/affected populations. (adult only)						

Payment Snapshot	
DY5, Q4 Payment Available	\$ 528,190
DY5, Q4 Payment Earned	\$ 267,868

3.b.i Scoresheet										
Domain	Component	Review Status	AVs Available	Net AVs Awarded	Percentage AV	Domain Funding % (DY5)	Domain Funding % (DY5, Q4)	Payment Available (\$)	Net Payment Earned (\$)	
	Domain 1 Organizational	Complete	5.00	5.00	100%	0%				
Domain 1	Project Implementation Speed	N/A	N/A	N/A	0%		0%	-	-	
	Patient Engagement Speed	N/A	N/A	N/A	0%					
	Domain 1 Subtotal		5.00	5.00	100%	0%	0%	-	-	
Domain 3	Domain 3 Pay for Reporting (P4R)	Complete	7.00	7.00	100%	10%	10%	52,819	52,819	
Domain 5	Domain 3 Pay for Performance (P4P)	Complete	7.00	3.17	45%	90%	90%	475,371	215,049	
Domain 3 Subtotal			14.00	10.17	73%	100%	100%	528,190	267,868	
Total Complete		19.00	15.17	80%	100%	100%	528,190	267,868		

Total Project 3.b.i AVs Awarded: 15.17 out of 19

Hide Reviewer Comments

Domain 1 Project Milestones - Project 3.b.i							
AV Driving	Project Requirement and Metric/Deliverable	Required Due Date	Committed Due Date	Milestone Status	Reviewer Status	AVs Awarded	
	Module 1 - Major risks to implementation and mitigation strategies	Ongoing	N/A	In Process	Pass & Ongoing	N/A	



Print				,,	•			
Enter Reviewer Comment								
Module 2 - Project Implementation Speed	Ongoing	N/A	Completed	Please Select	N/A			
Enter Reviewer Comment								
Module 3 - Patient Engagement Speed	Ongoing	N/A	Completed	Please Select	N/A			
Enter Revie	ewer Commen	nt						
Total	Total							

	Domain 1 Project Prescribed Milestones - Project 3.b.i							
AV Driving	Project Requirement and Metric/Deliverable	Required Due Date	Committed Due Date	Milestone Status	Reviewer Status	AVs Awarded		
	Implement program to improve management of cardiovascular disease using evidence-based strategies in the ambulatory and community care setting.	3/31/2018	3/31/2018	Completed	Pass & Complete	N/A		
	Enter Reviewer Comment							
	2. Ensure that all PPS safety net providers are actively connected to EHR systems with local health information exchange/RHIO/SHIN-NY and share health information among clinical partners, including direct exchange (secure messaging), alerts and patient record look up, by the end of DY 3.	3/31/2018	3/31/2018	Completed	Pass & Complete	N/A		
	Enter Reviewer Comment							
	3. Ensure that EHR systems used by participating safety net providers meet Meaningful Use and PCMH Level 3 standards and/or APCM by the end of Demonstration Year 3.	3/31/2018	3/31/2018	Completed	Pass & Complete	N/A		
	Enter Reviewer Comment							



Print			Su	ffolk Care Collaborative -	Project 3.b.i			
4. Use EHRs or other technical platforms to track all patients engaged in this project.	3/31/2017	3/31/2017	Completed	Pass & Complete	N/A			
Enter Reviewer Comment								
5. Use the EHR to prompt providers to complete the 5 A's of tobacco control (Ask, Assess, Advise, Assist, and Arrange).	3/31/2018	3/31/2018	Completed	Pass & Complete	N/A			
Enter Revie	wer Commen	rt						
6. Adopt and follow standardized treatment protocols for hypertension and elevated cholesterol.	3/31/2017	3/31/2017	Completed	Pass & Complete	N/A			
Enter Reviewer Comment								
7. Develop care coordination teams including use of nursing staff, pharmacists, dieticians and community health workers to address lifestyle changes, medication adherence, health literacy issues, and patient self-efficacy and confidence in self-management.	3/31/2017	3/31/2017	Completed	Pass & Complete	N/A			
Enter Reviewer Comment								
8. Provide opportunities for follow-up blood pressure checks without a copayment or advanced appointment.	3/31/2018	3/31/2018	Completed	Pass & Complete	N/A			
Enter Reviewer Comment								
9. Ensure that all staff involved in measuring and recording blood pressure are using correct measurement techniques and equipment.	3/31/2017	3/31/2017	Completed	Pass & Complete	N/A			
Enter Reviewer Comment								
10. Identify patients who have repeated elevated blood pressure readings in the medical record but do not have a diagnosis of hypertension and schedule them for a hypertension visit.	3/31/2018	3/31/2018	Completed	Pass & Complete	N/A			
Enter Reviewer Comment								



Print

-									
	11. 'Prescribe once-daily regimens or fixed-dose combination pills when appropriate.	3/31/2017	3/31/2017	Completed	Pass & Complete	N/A			
	Enter Revie	wer Commen	it						
	12. Document patient driven self-management goals in the medical record and review with patients at each visit.	3/31/2018	3/31/2018	Completed	Pass & Complete	N/A			
	Enter Revie	ewer Commen	nt						
	13. Follow up with referrals to community based programs to document participation and behavioral and health status changes.	3/31/2018	3/31/2018	Completed	Pass & Complete	N/A			
	Enter Reviewer Comment								
	14. Develop and implement protocols for home blood pressure monitoring with follow up support.	3/31/2017	3/31/2017	Completed	Pass & Complete	N/A			
	Enter Reviewer Comment								
	15. Generate lists of patients with hypertension who have not had a recent visit and schedule a follow up visit.	3/31/2017	3/31/2017	Completed	Pass & Complete	N/A			
	Enter Reviewer Comment								
	16. Facilitate referrals to NYS Smoker's Quitline.	3/31/2017	3/31/2017	Completed	Pass & Complete	N/A			
	Enter Reviewer Comment								
	17. Perform additional actions including "hot spotting" strategies in high risk neighborhoods, linkages to Health Homes for the highest risk	3/31/2018	3/31/2018	Completed	Pass & Complete	N/A			
	Enter Reviewer Comment								
	18. Adopt strategies from the Million Hearts Campaign.	3/31/2017	3/31/2017	Completed	Pass & Complete	N/A			



Drint

7	PIIIIL						
	Enter Reviewer Comment						
	19. Form agreements with the Medicaid Managed Care organizations serving the affected population to coordinate services under this project.	3/31/2018	3/31/2018	Completed	Pass & Complete	N/A	
	Enter Reviewer Comment						
	20. Engage a majority (at least 80%) of primary care providers in this project.	3/31/2017	3/31/2017	Completed	Pass & Complete	N/A	
	Enter Reviewer Comment						
	Total						

	Domain 3 Pay for Reporting						
AV Driving	Measure	Reviewer Status	AVs Awarded				
	Controlling High Blood Pressure	Pass & Ongoing	1				
	Flu Shots for Adults Ages 18 – 64	Pass & Ongoing	1				
	Health Literacy - Instructions Easy to Understand	Pass & Ongoing	0.3333333				
	Health Literacy - Describing How to Follow Instructions	Pass & Ongoing	0.3333333				
	Health Literacy - Explained What to do if Illness Got Worse	Pass & Ongoing	0.3333333				
	Medical Assistance with Smoking and Tobacco Use Cessation - Advised to Quit	Pass & Ongoing	0.3333333				
	Medical Assistance with Smoking and Tobacco Use Cessation - Discussed Cessation Medication	Pass & Ongoing	0.3333333				
	Medical Assistance with Smoking and Tobacco Use Cessation - Discussed Cessation Strategies	Pass & Ongoing	0.3333333				



Print	ijjoik care conaborative - i	1 10,000 3.5.1
Statin Therapy for Patients with Cardiovascular Disease - Received Statin Therapy	Pass & Ongoing	0.5
Statin Therapy for Patients with Cardiovascular Disease - Statin Adherence 80%	Pass & Ongoing	0.5
Prevention Quality Indicator # 8 (Heart Failure) ±	Pass & Ongoing	1
Prevention Quality Indicator # 7 (HTN) ±	Pass & Ongoing	1
Total		7.00

	Domain 3 Pay for Performance						
AV Driving	Measure	Reviewer Status	AVS				
	Controlling High Blood Pressure	Pass & Ongoing	1				
	Flu Shots for Adults Ages 18 – 64	Fail	0				
	Health Literacy - Instructions Easy to Understand	Fail	0				
	Health Literacy - Describing How to Follow Instructions	Fail	0				
	Health Literacy - Explained What to do if Illness Got Worse	Pass & Ongoing	0.3333333				
	Medical Assistance with Smoking and Tobacco Use Cessation - Advised to Quit	Pass & Ongoing	0.3333333				
	Medical Assistance with Smoking and Tobacco Use Cessation - Discussed Cessation Medication	Fail	0				
	Medical Assistance with Smoking and Tobacco Use Cessation - Discussed Cessation Strategies	Fail	0				
	Statin Therapy for Patients with Cardiovascular Disease - Received Statin Therapy	Fail	0				



New York State Department of Health Delivery System Reform Incentive Payment (DSRIP) Program

Save &	Return

Print	iffolk Care Collaborative - F	Project 3.b.i
Statin Therapy for Patients with Cardiovascular Disease - Statin Adherence 80%	Pass & Ongoing	0.5
Prevention Quality Indicator # 8 (Heart Failure) ±	Fail	0
Prevention Quality Indicator # 7 (HTN) ±	Pass & Ongoing	1
Total		3.17



Print

Achievement Value (AV) Scorecard DY5, Q4 January 1, 2020 - March 31, 2020 (Payment Quarter)

Suffolk Care Collaborative - Project 3.c.i

Project Snapshot						
Project Domain Clinical Improvement Projects (Domain 3)						
Project ID	3.c.i					
Project Title	Evidence-based strategies for disease management in high risk/affected populations. (adult only)					

Payment Snapshot	
DY5, Q4 Payment Available	\$ 533,620
DY5, Q4 Payment Earned	\$ 186,767

	3.c.i Scoresheet										
Domain	Component	Review Status	AVs Available	Net AVs Awarded	Percentage AV	Domain Funding % (DY5)	Domain Funding % (DY5, Q4)	Payment Available (\$)	Net Payment Earned (\$)		
	Domain 1 Organizational	Complete	5.00	5.00	100%	0%					
Domain 1	Project Implementation Speed	N/A	N/A	N/A	0%		0%	-	-		
	Patient Engagement Speed	N/A	N/A	N/A	0%						
	Domain 1 Subtotal		5.00	5.00	100%	0%	0%	-	-		
Domain 3	Domain 3 Pay for Reporting (P4R)	Camanlata	6.00	6.00	100%	10%	10%	53,362	53,362		
Domain 5	Domain 3 Pay for Performance (P4P)	Complete	6.00	1.67	28%	90%	90%	480,258	133,405		
Domain 3 Subtotal			12.00	7.67	64%	100%	100%	533,620	186,767		
	Total	Complete	17.00	12.67	75%	100%	100%	533,620	186,767		

Total Project 3.c.i AVs Awarded: 12.67 out of 17

Hide Reviewer Comments

	Domain 1 Project Milestones - Project 3.c.i						
AV Driving	Project Requirement and Metric/Deliverable	Required Due Date	Committed Due Date	Milestone Status	Reviewer Status	AVs Awarded	
	Module 1 - Major risks to implementation and mitigation strategies	Ongoing	N/A	In Process	Pass & Ongoing	N/A	



Print							
Enter Reviewer Comment							
Module 2 - Project Implementation Speed	Ongoing	N/A	Completed	Please Select	N/A		
Enter Revie	wer Commen	it					
Module 3 - Patient Engagement Speed	Ongoing	N/A	Completed	Please Select	N/A		
Enter Reviewer Comment							
Total					0.00		

	Domain 1 Project Prescribed Milestones - Project 3.c.i							
AV Driving	Project Requirement and Metric/Deliverable Committed Due Date Status Reviewer Status		Reviewer Status	AVs Awarded				
	1. Implement evidence-based best practices for disease management, specific to diabetes, in community and ambulatory care settings.	3/31/2018	Completed	Pass & Complete	N/A			
	Enter Reviewer Comment							
	2. Engage at least 80% of primary care providers within the PPS in the implementation of disease management evidence-based best practices.	3/31/2017	Completed	Pass & Complete	N/A			
	Enter Reviewer Comment							
	3. Develop care coordination teams (including diabetes educators, nursing staff, behavioral health providers, pharmacy, community health workers, and Health Home care managers) to improve health literacy, patient self-efficacy, and patient self-management.	3/31/2017	Completed	Pass & Complete	N/A			
	Enter Reviewer Comment							
	4. Develop "hot spotting" strategies, in concert with Health Homes, to implement programs such as the Stanford Model for chronic diseases in high risk neighborhoods.	3/31/2017	Completed	Pass & Complete	N/A			



Print		Su	ffolk Care Collaborative -	Project 3.c.i		
Enter Reviewer Comment						
5. Ensure coordination with the Medicaid Managed Care organizations serving the target population.	3/31/2018	Completed	Pass & Complete	N/A		
Enter Reviewer Comment						
6. Use EHRs or other technical platforms to track all patients engaged in this project. 3/31/2017 Completed Pass & Complete						
Enter Reviewer Comment						
7. Meet Meaningful Use and PCMH Level 3 standards and/or APCM by the end of Demonstration Year 3 for EHR systems used by participating safety net providers.	3/31/2018	Completed	Pass & Complete	N/A		
Enter Reviewer Comment						
Total				0.00		

	Domain 3 Pay for Reporting						
AV Driving	Measure	Reviewer Status	AVs Awarded				
	Comprehensive Diabetes Care: Hemoglobin A1c (HbA1c) Poor Control (>9.0%) ±	Pass & Ongoing	1				
	Comprehensive Diabetes screening – All Tests (HbA1c, dilated eye exam, nephropathy monitor)	Pass & Ongoing	1				
	Flu Shots for Adults Ages 18 – 64	Pass & Ongoing	1				



Achievement Value (AV) Scorecard DY5, Q4 January 1, 2020 - March 31, 2020 (Payment Quarter)

Suffolk Care Collaborative - Project 3.c.i

Print	uffolk Care Collaborative -	Project 3.c.i
Health Literacy - Instructions Easy to Understand	Pass & Ongoing	0.3333333
Health Literacy - Describing How to Follow Instructions	Pass & Ongoing	0.3333333
Health Literacy - Explained What to do if Illness Got Worse	Pass & Ongoing	0.3333333
Medical Assistance with Smoking and Tobacco Use Cessation - Advised to Quit	Pass & Ongoing	0.3333333
Medical Assistance with Smoking and Tobacco Use Cessation - Discussed Cessation Medication	Pass & Ongoing	0.3333333
Medical Assistance with Smoking and Tobacco Use Cessation - Discussed Cessation Strategies	Pass & Ongoing	0.3333333
Prevention Quality Indicator # 1 (DM Short term complication) ±	Pass & Ongoing	1
Total		6.00

Domain 3 Pay for Performance



Print

Achievement Value (AV) Scorecard DY5, Q4 January 1, 2020 - March 31, 2020 (Payment Quarter) Suffolk Care Collaborative - Project 3.c.i

AVS **AV Driving** Measure **Reviewer Status** Comprehensive Diabetes Care: Hemoglobin A1c (HbA1c) Poor Control (>9.0%) ± Pass & Ongoing 1 Comprehensive Diabetes screening – All Tests Fail 0 Flu Shots for Adults Ages 18 – 64 Fail 0 Health Literacy - Instructions Easy to Understand Fail 0 Fail Health Literacy - Describing How to Follow Instructions 0 Health Literacy - Explained What to do if Illness Got Worse Pass & Ongoing 0.3333333 Medical Assistance with Smoking and Tobacco Use Cessation - Advised to Quit Pass & Ongoing 0.3333333 Medical Assistance with Smoking and Tobacco Use Cessation - Discussed Cessation Medication Fail 0 Medical Assistance with Smoking and Tobacco Use Cessation - Discussed Cessation Strategies Fail 0 Prevention Quality Indicator # 1 (DM Short term complication) ± Fail 0 Total 1.67



Print

Achievement Value (AV) Scorecard DY5, Q4 January 1, 2020 - March 31, 2020 (Payment Quarter)
Suffolk Care Collaborative - Project 3.d.ii

Project Snapshot						
Project Domain Clinical Improvement Projects (Domain 3)						
Project ID	3.d.ii					
Project Title	Expansion of asthma home-based self- management program					

Payment Snapshot					
DY5, Q4 Payment Available	\$	551,407			
DY5, Q4 Payment Earned	\$	303,274			

	3.d.ii Scoresheet									
Domain	Component	Review Status	AVs Available	Net AVs Awarded	Percentage AV	Domain Funding % (DY5)	Domain Funding % (DY5, Q4)	Payment Available (\$)	Net Payment Earned (\$)	
	Domain 1 Organizational	Complete	5.00	5.00	100%	0%				
Domain 1	Project Implementation Speed	N/A	N/A	N/A	0%		0%	-	-	
	Patient Engagement Speed	N/A	N/A	N/A	0%					
	Domain 1 Subtotal		5.00	5.00	100%	0%	0%	-	-	
Domain 3	Domain 3 Pay for Reporting (P4R)	Camanlata	4.00	4.00	100%	10%	10%	55,141	55,141	
Domain 5	Domain 3 Pay for Performance (P4P)	Complete	4.00	2.00	50%	90%	90%	496,266	248,133	
	Domain 3 Subtotal			6.00	75%	100%	100%	551,407	303,274	
	Total	Complete	13.00	11.00	85%	100%	100%	551,407	303,274	

Total Project 3.d.ii AVs Awarded: 11 out of 13

Hide Reviewer Comments

Domain 1 Project Milestones - Project 3.d.ii						
AV Driving	Project Requirement and Metric/Deliverable	Required Due Date	Committed Due Date	Milestone Status	Reviewer Status	AVs Awarded
	Module 1 - Major risks to implementation and mitigation strategies	Ongoing	N/A	In Process	Pass & Ongoing	N/A



Print			•	,	•	
Enter Reviewer Comment						
Module 2 - Project Implementation Speed	3/31/2017	3/31/2017	Completed	Please Select	N/A	
Module 3 - Patient Engagement Speed	Ongoing	N/A	Completed	Please Select	N/A	
Enter Reviewer Comment						
Total						

	Domain 1 Project Prescribed Milestones - Project 3.d.ii							
AV Driving			Committed Due Date	Milestone Status	Reviewer Status	AVs Awarded		
	1. Expand asthma home-based self-management program to include home environmental trigger reduction, self-monitoring, medication use, and medical follow-up.	3/31/2017	3/31/2017	Completed	Pass & Complete	N/A		
	Enter Revie	Enter Reviewer Comment						
	2. Establish procedures to provide, coordinate, or link the client to resources for evidence-based trigger reduction interventions. Specifically, change the patient's indoor environment to reduce exposure	3/31/2017	3/31/2017	Completed	Pass & Complete	N/A		
	Enter Reviewer Comment							
	3. Develop and implement evidence-based asthma management guidelines.	3/31/2017	3/31/2017	Completed	Pass & Complete	N/A		
	Enter Reviewer Comment							



Print			Suj	ffolk Care Collaborative - I	Project 3.d.ii		
4. Implement training and asthma self-management education services, including basic facts about asthma, proper medication use, identification and avoidance of environmental exposures that worsen asthma, self-monitoring of asthma symptoms and asthma control, and using written asthma action plans.	3/31/2017	3/31/2017	Completed	Pass & Complete	N/A		
Enter Revie	wer Commer	ot					
5. Ensure coordinated care for asthma patients includes social services and support.	3/31/2017	3/31/2017	Completed	Pass & Complete	N/A		
Enter Reviewer Comment							
6. Implement periodic follow-up services, particularly after ED or hospital visit occurs, to provide patients with root cause analysis of what happened and how to avoid future events.	3/31/2017	3/31/2017	Completed	Pass & Complete	N/A		
Enter Reviewer Comment							
7. Ensure communication, coordination, and continuity of care with Medicaid Managed Care plans, Health Home care managers, primary care providers, and specialty providers.	3/31/2017	3/31/2017	Completed	Pass & Complete	N/A		
Enter Reviewer Comment							
8. Use EHRs or other technical platforms to track all patients engaged in this project.	3/31/2017	3/31/2017	Completed	Pass & Complete	N/A		
Enter Reviewer Comment							
Total					0.00		

Domain 3 Pay for Reporting					
AV Driving	Measure	Reviewer Status	AVs Awarded		



Save & Return Print

	Asthma Medication Ratio (5 – 64 Years)	Pass & Ongoing	1			
	Medication Management for People with Asthma (5 - 64 years) - 50% of Treatment days covered	Pass & Ongoing	0.5			
	Medication Management for People with Asthma (5 - 64 years) - 75% of Treatment days covered	Pass & Ongoing	0.5			
	Pediatric Quality Indicator # 14 Pediatric Asthma ±	Pass & Ongoing	1			
	Prevention Quality Indicator # 15 Younger Adult Asthma ±	Pass & Ongoing	1			
	Total		4.00			

Domain 3 Pay for Performance							
AV Driving	Measure	Reviewer Status	AV5				
	Asthma Medication Ratio (5 – 64 Years)	Pass & Ongoing	1				
	Medication Management for People with Asthma (5 - 64 years) - 50% of Treatment days covered	Fail	0				
	Medication Management for People with Asthma (5 - 64 years) - 75% of Treatment days covered	Fail	0				
	Pediatric Quality Indicator # 14 Pediatric Asthma ±	Pass & Ongoing	1				
	Prevention Quality Indicator # 15 Younger Adult Asthma ±	Fail	0				
Total 2.							



Print

Achievement Value (AV) Scorecard DY5, Q4 January 1, 2020 - March 31, 2020 (Payment Quarter)
Suffolk Care Collaborative - Project 4.a.ii

Project Snapshot					
Project Domain Domain 4: Population-wide Projects: New York's					
Project ID	4.a.ii				
Project Title	Prevent Substance Abuse and Other Mental, Emotional and Behavioral Disorders				

Payment Snapshot	
DY5, Q4 Payment Available	\$ 355,747
DY5, Q4 Payment Earned	\$ 355,747

	4.a.ii Scoresheet									
Domain	Component	Review Status	AVs Available	Net AVs Awarded	Percentage AV	Domain Funding % (DY5)	Domain Funding % (DY5, Q4)	Payment Available (\$)	Net Payment Earned (\$)	
	Domain 1 Organizational	Complete	5.00	5.00	100%	0%				
Domain 1	Project Implementation Speed	N/A	0.00	0.00	0%		0%	-	-	
	Patient Engagement Speed	N/A	0.00	0.00	0%					
	Domain 1 Subtotal		5.00	5.00	100%	0%	0%	-	-	
Domain 4	Domain 4 Pay for Reporting (P4R)	Complete	11.00	11.00	100%	100%	100%	355,747	355,747	
Domain 4	Domain 4 Pay for Performance (P4P)	N/A	N/A	N/A	N/A	0%	0%	-	-	
Domain 4 Subtotal			11.00	11.00	100%	100%	100%	355,747	355,747	
Total Complete		16.00	16.00	100%	100%	100%	355,747	355,747		

Total Project 4.a.ii AVs Awarded: 16 out of 16

Hide Reviewer Comments

	Domain 4 Pay for Performance and Pay for Reporting - Project 4.a.ii (all Milestones are P4R in DY2)						
AV Driving	Driving Measure		AVs Awarded				
	Age-adjusted preventable hospitalizations rate per 10,000 - Aged 18+ years – Ratio of Hispanics to White non-Hispanics	Pass & Ongoing	1				



Print	Suffolk Care Collaborative - F	Project 4.a.ii
Enter Reviewer Comment		
Age-adjusted suicide death rate per 100,000	Pass & Ongoing	1
Enter Reviewer Comment		
Percentage of adults with health insurance - Aged 18- 64 years	Pass & Ongoing	1
Enter Reviewer Comment		
Percentage of premature death (before age 65 years)	Pass & Ongoing	1
Enter Reviewer Comment		
Percentage of premature death (before age 65 years) – Ratio of Black non-Hispanics to White non-Hispanics	Pass & Ongoing	1
Enter Reviewer Comment		
Percentage of premature death (before age 65 years) – Ratio of Hispanics to White non-Hispanics	Pass & Ongoing	1
Enter Reviewer Comment		
Age-adjusted percentage of adult binge drinking during the past month	Pass & Ongoing	1
Enter Reviewer Comment		
Age-adjusted percentage of adults who have a regular health care provider - Aged 18+ years	Pass & Ongoing	1
Enter Reviewer Comment		



New York State Department of Health Delivery System Reform Incentive Payment (DSRIP) Program

Save & Return

Drint

£	Print			
	Age-adjusted percentage of adults with poor mental health for 14 or more days in the last month	Pass & Ongoing	1	
	Enter Reviewer Comment			
	Age-adjusted preventable hospitalizations rate per 10,000 - Aged 18+ years	Pass & Ongoing	1	
	Enter Reviewer Comment			
•	Age-adjusted preventable hospitalizations rate per 10,000 - Aged 18+ years – Ratio of Black non-Hispanics to White non-Hispanics	Pass & Ongoing	1	
	Enter Reviewer Comment			
Total				



Print

Achievement Value (AV) Scorecard DY5, Q4 January 1, 2020 - March 31, 2020 (Payment Quarter)
Suffolk Care Collaborative - Project 4.b.ii

Project Snapshot					
Project Domain	Domain 4: Population-wide Projects: New York's				
Project ID	4.b.ii				
	Increase Access to High Quality Chronic Disease				
Project Title	Preventive Care and Management in Both Clinical				
	and Community Settings				

Payment Snapshot	
DY5, Q4 Payment Available	\$ 302,385
DY5, Q4 Payment Earned	\$ 302,385

4.b.ii Scoresheet										
Domain	Component	Review Status	AVs Available	Net AVs Awarded	Percentage AV	Domain Funding % (DY5)	Domain Funding % (DY5, Q4)	Payment Available (\$)	Net Payment Earned (\$)	
	Domain 1 Organizational	Complete	5.00	5.00	100%	0%				
Domain 1	Project Implementation Speed	N/A	0.00	0.00	0%		0%	-	-	
	Patient Engagement Speed	N/A	0.00	0.00	0%					
	Domain 1 Subtotal			5.00	100%	0%	0%	-	-	
Domain 4	Domain 4 Pay for Reporting (P4R)	Complete	17.00	17.00	100%	100%	100%	302,385	302,385	
Doillain 4	Domain 4 Pay for Performance (P4P)	N/A	N/A	N/A	N/A	0%	0%	-	-	
	Domain 4 Subtotal			17.00	100%	100%	100%	302,385	302,385	
Total Complete		22.00	22.00	100%	100%	100%	302,385	302,385		

Total Project 4.b.ii AVs Awarded: 22 out of 22

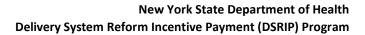
Hide Reviewer Comments

Domain 4 Pay for Performance and Pay for Reporting				
AV Driving	Measure	Reviewer Status	AVs Awarded	
	Percentage of premature death (before age 65 years)	Pass & Ongoing	1	



Drint

<u> </u>	Print		
	Enter Reviewer Comment		
	Percentage of premature death (before age 65 years) – Ratio of Black non-Hispanics to White non-Hispanics	Pass & Ongoing	1
	Enter Reviewer Comment		
	Percentage of premature death (before age 65 years) – Ratio of Hispanics to White non-Hispanics	Pass & Ongoing	1
	Enter Reviewer Comment		
	Age-adjusted preventable hospitalizations rate per 10,000 - Aged 18+ years	Pass & Ongoing	1
	Enter Reviewer Comment		
	Age-adjusted preventable hospitalizations rate per 10,000 - Aged 18+ years – Ratio of Black non-Hispanics to White non-Hispanics	Pass & Ongoing	1
	Enter Reviewer Comment		
	Age-adjusted preventable hospitalizations rate per 10,000 - Aged 18+ years – Ratio of Hispanics to White non-Hispanics	Pass & Ongoing	1
	Enter Reviewer Comment		
	Percentage of adults with health insurance - Aged 18- 64 years	Pass & Ongoing	1
	Enter Reviewer Comment		
	Age-adjusted percentage of adults who have a regular health care provider - Aged 18+ years	Pass & Ongoing	1
	Enter Reviewer Comment		





Achievement Value (AV) Scorecard DY5, Q4 January 1, 2020 - March 31, 2020 (Payment Quarter)
Suffolk Care Collaborative - Project 4.b.ii

Print Percentage of adults who are obese Pass & Ongoing 1 Enter Reviewer Comment Percentage of children and adolescents who are obese Pass & Ongoing 1 Enter Reviewer Comment Percentage of cigarette smoking among adults Pass & Ongoing 1 Enter Reviewer Comment Percentage of adults who receive a colorectal cancer screening based on the most recent guidelines - Aged 50-Pass & Ongoing 1 75 years Enter Reviewer Comment Asthma emergency department visit rate per 10,000 Pass & Ongoing 1 Enter Reviewer Comment Asthma emergency department visit rate per 10,000 - Aged 0-4 years Pass & Ongoing 1 Enter Reviewer Comment Age-adjusted heart attack hospitalization rate per 10,000 Pass & Ongoing 1 Enter Reviewer Comment Rate of hospitalizations for short-term complications of diabetes per 10,000 - Aged 6-17 years Pass & Ongoing 1



New York State Department of Health Delivery System Reform Incentive Payment (DSRIP) Program

Save & Return

	Print	,	•		
	Enter Reviewer Comment				
	Rate of hospitalizations for short-term complications of diabetes per 10,000 – Aged 18+ years	Pass & Ongoing	1		
	Enter Reviewer Comment				
Total					