

Achievement Value (AV) Scorecard Leatherstocking Collaborative Health Partners

General Instructions									
Step	Description/Link	Image							
1. Enable Content	Click "Enable Content" at the top of the screen to enable macros.	SECURITY WARNING Macros have been disabled. Enable Content							
2. Review AV Scorecard Overview	The AV scorecard Overview is a summary of the report	Click to Access AV Scorecard Overview							

	Functionality	
Step	Description/Link	Image
1. Print	All tabs include a print button in the upper left hand corner. The AV Scorecard Overview tab also includes a "Print All" button which will print all relevany reports.	Print All
2. Access Detailed Project Reports and return to AV Scorecard Overview	The AV Scorecard Overview tab is the landing page from which detailed project reports can be viewed. From the AV Scorecard Overview" click the relevant project button to access the project tab. From the project tab click "Save and Return" to access the AV Scorecard Overview	Preject Link (cirk on the purple link below to access each individual project report) Domain in Organizational (Ail Projects) AV Adjustmentic (column b) 2.8.1 2.8.1 2.8.1 2.8.1 2.8.1 2.8.1 2.8.1
3. Show or Hide reviewer comments	Each project tab includes a Show/Hide Reviewer Comments button on the left hand side of the screen. Click "Show Reviewer Comments" to show comments and "Hide Reviewer Comments" to hide comments.	Hide Reviewer Comments



Print Summary

Print All

Achievement Value (AV) Scorecard Leatherstocking Collaborative Health Partners

PPS Information					
Quarter	DY3, Q2 July 1, 2017 - September 30, 2017 (Payment Quarter)				
PPS	Leatherstocking Collaborative Health Partners				
PPS Number	22				

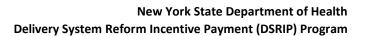
Achiev	Achievement Value (AV) Scorecard Summary									
		AV [Payment Data						
Project Link (click on the purple link below to access each individual project report)	AVs Available	AVs Awarded	AV Adjustment	Net AVs Awarded	DY3, Q2 Payment Available	DY3, Q2 Payment Earned				
Domain I Organizational (All Projects)	5.00	5.00	0.00	5.00	Organization embedded project's	•				
2.a.ii	21.00	21.00	0.00	21.00	\$ 469,700	\$ 469,700				
2.b.vii	21.00	20.00	0.00	20.00	\$ 518,412	\$ 449,290				
2.b.viii	22.00	20.60	0.00	20.60	\$ 534,215	\$ 448,741				
2.c.i	21.00	21.00	0.00	21.00	\$ 486,575	\$ 486,575				
2.d.i	11.00	9.89	0.00	9.89	\$ 457,446	\$ 399,358				
3.a.i	14.00	9.50	0.00	9.50	\$ 948,335	\$ 592,710				
3.a.iv	14.00	9.50	0.00	9.50	\$ 943,568	\$ 589,730				
3.d.iii	14.00	13.00	0.00	13.00	\$ 715,978	\$ 596,649				



Print Summary

Achievement Value (AV) Scorecard Leatherstocking Collaborative Health Partners

Print All						
3.g.i	11.00	10.00	0.00	10.00	\$ 278,390	\$ 241,271
4.a.iii	16.00	16.00	0.00	16.00	\$ 556,073	\$ 556,073
4.b.i	22.00	22.00	0.00	22.00	\$ 639,484	\$ 639,484
AV Adjustments (Column F)	1					
Total	187.00	172.49	0.00	172.49	\$6,548,176	\$5,469,580





Print

Achievement Value (AV) Scorecard DY3, Q2 July 1, 2017 - September 30, 2017 (Payment Leatherstocking Collaborative Health Partners - Domain 1 Organizational AVs

Domain I Organizational Scoresheet										
Domain I Organizational	Review Status	AVs Available	AVs Awarded	Adjustments	Net AVs	AV				
Workforce Strategy	Complete	1.00	1.00	0.00	1.00	100%				
Section 01 - Budget	Complete	1.00	1.00	0.00	1.00	100%				
Section 02 - Governance	Complete	1.00	1.00	0.00	1.00	100%				
Section 03 - Financial Sustainability	Complete	1.00	1.00	0.00	1.00	100%				
Section 04 - Cultural Competency & Health Literacy	Complete	1.00	1.00	0.00	1.00	100%				
Section 05 - IT Systems and Processes	Complete	N/A	N/A	N/A	N/A	N/A				
Section 06 - Performance Reporting	Complete	N/A	N/A	N/A	N/A	N/A				
Section 07 - Practitioner Engagement	Complete	N/A	N/A	N/A	N/A	N/A				
Section 08 - Population Health Management	Complete	N/A	N/A	N/A	N/A	N/A				
Section 09 - Clinical Integration	Complete	N/A	N/A	N/A	N/A	N/A				
Section 10 - General Project Reporting	Complete	N/A	N/A	N/A	N/A	N/A				
Total	Complete	5.00	5.00	0.00	5.00	100%				

Net Organizational AVs Awarded: 5 out of 5

Hide Reviewer Comments

			Workforce S	Strategy			
Process Measure	AV Driving	Milestone	Required Due Date	Committed Due Date	Milestone Status	Reviewer Status	AV Awarded
Workforce Strategy Budget Updates							



	Prin	t	ı	.eatherstocking	Collaborative F	lealth Partners - Domain 1 Orgo
	•	Define target workforce state (in line with DSRIP program's goals)	N/A	N/A	In Process	Pass & Ongoing
	•	Create a workforce transition roadmap for achieving defined target workforce	N/A	N/A	In Process	Pass & Ongoing
Additional Workforce Strategy	•	Perform detailed gap analysis between current state assessment of workforce and projected future state	N/A	N/A	In Process	Pass & Ongoing
Budget Updates (non AV- driving)	•	4. Produce a compensation and benefit analysis, covering impacts on both retrained and redeployed staff, as well as new hires, particularly focusing on full and partial placements	6/30/2016	N/A	Completed	Pass & Complete
		5. Develop training strategy	9/30/2016	N/A	Completed	Pass & Complete
		Major Risks to Implementation & Risk Mitigation Strategies	N/A	N/A	In Process	Pass & Ongoing



	Prin	t	ı	eatherstocking.	Collaborative H	ealth Partners - Domain 1 Orga	ınizationo
	•	Major Dependencies on Organizational Workstreams	N/A	N/A	In Process	Pass & Ongoing	
Additional Workforce	•	Roles and Responsibilities	N/A	N/A	In Process	Pass & Ongoing	
Strategy Fopic Areas	•	Key Stakeholders	N/A	N/A	In Process	Pass & Ongoing	N/
-	•	IT Expectations	N/A	N/A	In Process	Pass & Ongoing	
	•	Progress Reporting	N/A	N/A	In Process	Pass & Ongoing	
			Total				1

			Section 01	Budget			
Process Measure	AV Driving	Milestone	Required Due Date	Committed Due Date	Milestone Status	Reviewer Status	AV Awarded
		Module 1.1 - PPS Budget Report (Baseline)	Ongoing	N/A	Completed	Pass & Complete	



	PIIIIL						
		Module 1.2 - PPS Budget Report (Quarterly	Ongoing	N/A	In Process	Pass & Ongoing	
Quarterly Project							
Reports, Project		Module 1.3 - PPS Flow of Funds (Baseline)	Ongoing	N/A	Completed	Pass & Complete	
Budget and Flow of							
Funds		Module 1.4 - PPS Flow of Funds (Quarterly)	Ongoing	N/A	In Process	Pass & Ongoing	
		Quarterly Progress Reports	N/A	N/A	In Process	Pass & Ongoing	
			Total				ı

			Section 02 G	overnance			
Process Measure	AV Driving	Milestone	Required Due Date	Committed Due Date	Milestone Status	Reviewer Status	AV Awarded
		1. Finalize governance structure and subcommittee structure	9/30/2015	N/A	Completed	Pass & Complete	
		2. Establish a clinical governance					
Governance		structure, including clinical quality	12/31/2015	N/A	Completed	Pass & Complete	
Structure		committees for each DSRIP project					



Print

Updates							1
		3. Finalize bylaws and policies or Committee Guidelines where applicable	9/30/2015	N/A	Completed	Pass & Complete	
Governance Process		4. Establish governance structure reporting and monitoring processes	12/31/2015	N/A	Completed	Pass & Complete	
Update							
	•	5. Finalize community engagement plan, including communications with the public and non-provider organizations (e.g. schools, churches, homeless services,	N/A	N/A	Completed	Pass & Complete	
		6. Finalize partnership agreements or contracts with CBOs	N/A	N/A	Completed	Pass & Complete	
Additional							
Governance Milestones (non AV-	•	7. Finalize agency coordination plan aimed at engaging appropriate public sector agencies at state and local levels (e.g. local departments of health and	N/A	N/A	Completed	Pass & Complete	N/A
driving)							
		8. Finalize workforce communication and engagement plan	N/A	N/A	Completed	Pass & Complete	



Print

		9. Inclusion of CBOs in PPS Implementation	N/A	N/A	Completed	Pass & Complete	
		Major Risks to Implementation & Risk Mitigation Strategies	N/A	N/A	In Process	Pass & Ongoing	
		Major Dependencies on Organizational Workstreams	N/A	N/A	In Process	Pass & Ongoing	
	•	Roles and Responsibilities	N/A	N/A	In Process	Pass & Ongoing	N/A
Additional Governance -							
Topic Areas		Key Stakeholders	N/A	N/A	In Process	Pass & Ongoing	
		IT Expectations	N/A	N/A	In Process	Pass & Ongoing	
		Progress Reporting	N/A	N/A	In Process	Pass & Ongoing	
			Total				1



Print

Process Measure	AV Driving	Milestone	Required Due Date	Committed Due Date	Milestone Status	Reviewer Status	AV Awarded
		1. Finalize PPS finance structure, including reporting structure	12/31/2015	N/A	Completed	Pass & Complete	
		2. Perform network financial health current state assessment and develop financial sustainability strategy to address key issues.	3/31/2016	N/A	Completed	Pass & Complete	
Financial							
Stability Update		3. Finalize Compliance Plan consistent with New York State Social Services Law 363-d	12/31/2015	N/A	Completed	Pass & Complete	1
		4. Develop a Value Based Needs Assessment "VNA"	3/31/2017	N/A	Completed	Pass & Complete	
		Major Risks to Implementation & Risk Mitigation Strategies	N/A	N/A	In Process	Pass & Ongoing	
		Major Dependencies on Organizational Workstreams	N/A	N/A	In Process	Pass & Ongoing	



	Print						
		Roles and Responsibilities	N/A	N/A	In Process	Pass & Ongoing	
Additional inancial							N/A
tability opic Areas		Key Stakeholders	N/A	N/A	In Process	Pass & Ongoing	N/A
		IT Expectations	N/A	N/A	In Process	Pass & Ongoing	
		Progress Reporting	N/A	N/A	In Process	Pass & Ongoing	
			Total				1

		Section 04	Cultural Compe	tency & Health I	Literacy		
Process Measure	AV Driving	Milestone	Required Due Date	Committed Due Date	Milestone Status	Reviewer Status	AV Awarded
		1. Finalize cultural competency / health literacy strategy.	12/31/2015	N/A	Completed	Pass & Complete	
Cultural Competency /Health Literacy	•	2. Develop a training strategy focused on addressing the drivers of health disparities (beyond the availability of language-appropriate material).	6/30/2016	N/A	Completed	Pass & Complete	1



Save & Return Print

	Major Risks to Implementation & Risk Mitigation Strategies	N/A	N/A	In Process	Pass & Ongoing	
	Major Dependencies on Organizational Workstreams	N/A	N/A	In Process	Pass & Ongoing	
Additional	Roles and Responsibilities	N/A	N/A	In Process	Pass & Ongoing	
ultural ompetency						N/A
Health iteracy	Key Stakeholders	N/A	N/A	In Process	Pass & Ongoing	N/A
opic Areas						
	IT Expectations	N/A	N/A	In Process	Pass & Ongoing	
	Progress Reporting	N/A	N/A	In Process	Pass & Ongoing	
		Total				1

	Section 05 IT Systems and Processes								
Process AV Milestone Required Due Committed Due Milestone Reviewer Status AV								AV Awarded	
	Measure	Driving	willestoffe	Date	Date	Status	Reviewer Status	AV Awarueu	



Print

	•	1. Perform current state assessment of IT capabilities across network, identifying any critical gaps, including readiness for data sharing and the implementation of interoperable IT platform(s).	6/30/2016	N/A	Complete	Pass & Complete	
		Develop an IT Change Management Strategy.	9/30/2016	N/A	Complete	Pass & Complete	
T Systems and Processes		3. Develop roadmap to achieving clinical data sharing and interoperable systems across PPS network	9/30/2016	N/A	Complete	Pass & Complete	N/
		Develop a specific plan for engaging attributed members in Qualifying Entities	3/31/2017	N/A	Complete	Pass & Complete	
	•	5. Develop a data security and confidentiality plan.	6/30/2016	N/A	Complete	Pass & Complete	
		Major Risks to Implementation & Risk Mitigation Strategies	N/A	N/A	In Process	Pass & Ongoing	
		Major Dependencies on Organizational Workstreams	N/A	N/A	In Process	Pass & Ongoing	



	Print		-			calan rai ancher 5 Domain 1 Orga
Additional						
IT Systems		Roles and Responsibilities	N/A	N/A	In Process	Pass & Ongoing
Processes Topic Areas						
Topic Areas		Key Stakeholders	N/A	N/A	In Process	Pass & Ongoing
		Progress Reporting	N/A	N/A	In Process	Pass & Ongoing
			Total			

	Section 06 Performance Reporting						
Process	AV	Milestone	Required Due	Committed Due	Milestone	Reviewer Status	AV Awarded
Measure	Driving	Timestone	Date	Date	Status	Reviewer Status	AVAWarucu
		 Establish reporting structure for PPS- wide performance reporting and communication. 	12/31/2016	N/A	Completed	Pass & Complete	N/A
Performanc e Reporting		2. Develop training program for organizations and individuals throughout the network, focused on clinical quality and performance reporting.	N/A	N/A	In Process	Pass & Ongoing	N/A



Save & Return Print

		Major Risks to Implementation & Risk Mitigation Strategies	N/A	N/A	In Process	Pass & Ongoing	
		Major Dependencies on Organizational Workstreams	N/A	N/A	In Process	Pass & Ongoing	
							,
		Roles and Responsibilities	N/A	N/A	In Process	Pass & Ongoing	
erformanc			I				N/A
Reporting opic Areas		Key Stakeholders	N/A	N/A	In Process	Pass & Ongoing	
_			I				
		IT Expectations	N/A	N/A	In Process	Pass & Ongoing	
		Progress Reporting	N/A	N/A	In Process	Pass & Ongoing	
	_						_
			Total				0

	Section 07 Practitioner Engagement						
Process	AV	Bailestone	Required Due	Committed Due	Milestone	Reviewer Status	AV Awarded
Measure	Driving	Milestone	Date	Date	Status		AV Awarueu
		1. Develop Practitioners communication and engagement plan.	3/31/2016	N/A	Completed	Pass & Complete	



Print

	_						
Practitioner Engagement	•	2. Develop training / education plan targeting practioners and other professional groups, designed to educate them about the DSRIP program and your PPS-specific quality improvement agenda.	3/31/2017	N/A	Completed	Pass & Complete	N/A
		Major Risks to Implementation & Risk Mitigation Strategies	N/A	N/A	In Process	Pass & Ongoing	
		Major Dependencies on Organizational Workstreams	N/A	N/A	In Process	Pass & Ongoing	
		Roles and Responsibilities	N/A	N/A	In Process	Pass & Ongoing	
Additional Practitioner							N/A
Engagement Topic Areas		Key Stakeholders	N/A	N/A	In Process	Pass & Ongoing	N/A
-		IT Expectations	N/A	N/A	In Process	Pass & Ongoing	
		Progress Reporting	N/A	N/A	In Process	Pass & Ongoing	



Save & Return

Print

Achievement Value (AV) Scorecard DY3, Q2 July 1, 2017 - September 30, 2017 (Payment Leatherstocking Collaborative Health Partners - Domain 1 Organizational AVs

Total 0

Section 08 Population Health Management										
Process Measure	AV Driving	Milestone	Required Due Date	Committed Due Date	Milestone Status	Reviewer Status	AV Awarded			
		Develop population health management roadmap.	3/31/2017	N/A	Complete	Pass & Complete	N/A			
Population							,,,			
Health		2. Finalize PPS-wide bed reduction plan.	N/A	N/A	In Process	Pass & Ongoing	N/A			
							.,,,,			
		Major Risks to Implementation & Risk Mitigation Strategies	N/A	N/A	In Process	Pass & Ongoing				
							,			
		Major Dependencies on Organizational Workstreams	N/A	N/A	In Process	Pass & Ongoing				
							,			
		Roles and Responsibilities	N/A	N/A	In Process	Pass & Ongoing				
Additional Population							N/A			
Health Topic Areas		Key Stakeholders	N/A	N/A	In Process	Pass & Ongoing	,			



	Print		L	eatnerstocking.	Collaborative H	eaith Partners - Domain 1 Orga	nizational A
	•	IT Expectations	N/A	N/A	In Process	Pass & Ongoing	
		Progress Reporting	N/A	N/A	In Process	Pass & Ongoing	
	Total						

			Section 09 Clinic	al Integration			
Process Measure	AV Driving	Milestone	Required Due Date	Committed Due Date	Milestone Status	Reviewer Status	AV Awarded
		1. Perform a clinical integration 'needs assessment'.	6/30/2016	N/A	Complete	Pass & Complete	N/A
Clinical Integration							NA
	•	2. Develop a Clinical Integration strategy.	9/30/2016	N/A	Complete	Pass & Complete	N/A
		Major Risks to Implementation & Risk Mitigation Strategies	N/A	N/A	In Process	Pass & Ongoing	
		Major Dependencies on Organizational Workstreams	N/A	N/A	In Process	Pass & Ongoing	
		Roles and Responsibilities	N/A	N/A	In Process	Pass & Ongoing	



Save & Return

	Print		Leatherstocking Collaborative Health Partners - Domain 1 Orga					
Additional Clinical							N/A	
ntegration opic Areas		Key Stakeholders	N/A	N/A	In Process	Pass & Ongoing	IN/A	
	•	IT Expectations	N/A	N/A	In Process	Pass & Ongoing		
			_					
		Progress Reporting	N/A	N/A	In Process	Pass & Ongoing		
			Total				0	



Save & Return

Print

Achievement Value (AV) Scorecard DY3, Q2 July 1, 2017 - September 30, 2017 (Payment Quarter)

Leatherstocking Collaborative Health Partners AV Adjust

AV Adjustment Scoresheet									
	AVs Per	Total	Total AVs	Total AVs	Awarded	Adjusted	Net AVs Awarded		
Adjustment	Project	Projects	Available	Net	Percentage		Net	Percentage AV	
		Selected	ed Available	Awarded	AV	AVS	Awarded	reiteiltage AV	
Organizational Adjustments (applied to all projects)	5.00	11.00	55.00	55.00	100%	0.00	55.00	100%	
Project Adjustments (applied to one project only)	Various	11.00	132.00	117.49	89%	0.00	117.49	89%	
Total			187.00	172.49	92%	0.00	172.49	92%	

Hide Reviewer Comments

Organizational

Project Adjustments

No AV Adjustments

Please note that there are no AV adjustments for Leatherstocking Collaborative Health Partners in DY2, Q1



Print

Achievement Value (AV) Scorecard DY3, Q2 July 1, 2017 - September 30, 2017 (Payment Quarter)

Leatherstocking Collaborative Health Partners - Project 2.a.ii

	Project Snapshot							
Project Domain System Transformation Projects (Domain 2)								
Project ID 2.a.ii								
	Increase Certification of Primary Care Practitioners							
Project Title	with PCMH Certification and/or Advanced Primary							
	Care Models (as developed under the New York							

Payment Snapshot	
DY3, Q2 Payment Earned	\$ 469,700
DY3, Q2 Payment Earned	\$ 469,700

	2.a.ii Scoresheet								
Domain	Component	Review Status	AVs Available	Net AVs Awarded	Percentage AV	Domain Funding % (DY3)	Domain Funding % (DY3, Q2)	Payment Available (\$)	Net Payment Earned (\$)
	Domain 1 Organizational	Complete	5.00	5.00	100%			375,760	375,760
Domain 1	Project Implementation Speed	N/A	0.00	0.00	0%	40%	80%		
	Patient Engagement Speed	Complete	1.00	1.00	100%				
	Domain 1 Subtotal		6.00	6.00	100%	40%	80%	375,760	375,760
Domain 2	Domain 2 Pay for Reporting (P4R)	Complete	15.00	15.00	100%	10%	20%	93,940	93,940
Domain 2	Domain 2 Pay for Performance (P4P)	N/A	N/A	N/A	N/A	50%	0%	-	-
	Domain 2 Subtotal			15.00	100%	60%	20%	93,940	93,940
	Total	Complete	21.00	21.00	100%	100%	100%	469,700	469,700

Total Project 2.a.ii AVs Awarded: 21 out of 21

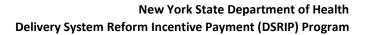
Hide Reviewer Comments

I		Domain 1 Project Milestones Project 2.a.ii									
	AV Driving	Project Requirement and Metric/Deliverable	Required Due Date	Committed Due Date	Milestone Status	Reviewer Status	AVs Awarded				
		Module 1 - Major risks to implementation and mitigation strategies	Ongoing	N/A	In Process	Pass & Ongoing	N/A				



Print		20011101510	oming condition	oracive ricular randicis .	0,000 =			
Enter Reviewer Comment								
Module 2 - Project Implementation Speed	Ongoing	N/A	In Process	Pass & Ongoing	0.00			
Enter Reviewer Comment								
Module 3 - Patient Engagement Speed	Ongoing	N/A	In Process	Pass & Ongoing	1			
Enter Reviewer Comment								
Total								

	Domain 1 Project Prescribed M	lilestones P	roject 2.a.ii						
AV Driving			Committed Due Date	Milestone Status	Reviewer Status	AVs Awarded			
	1. Ensure that all participating PCPs in the PPS meet NCQA 2014 Level 3								
	PCMH accreditation and/or meet state-determined criteria for Advanced			In Process	Pass & Ongoing	N/A			
	Primary Care Models by the end of DSRIP Year 3.								
	Enter Reviewer Comment								
	2. Identify a physician champion with knowledge of PCMH/APCM	3/31/2017	3/31/2017	Completed	Pass & Complete	N/A			
	implementation for each primary care practice included in the project.	3/31/2017	3/31/2017	Completed	rass & complete	IN/A			
	Enter Reviewer Comment								
	3. Identify care coordinators at each primary care site who are								
	responsible for care connectivity, internally, as well as connectivity to	3/31/2017	3/31/2017	Completed	Pass & Complete	N/A			
	care managers at other primary care practices.								
	Enter Reviewer Comment								





Save & Return
Print

	4. Ensure all PPS safety net providers are actively sharing EHR systems with local health information exchange/RHIO/SHIN-NY and sharing health information among clinical partners, including direct exchange (secure messaging), alerts and patient record look up by the end of Demonstration Year (DY) 3.			In Process	Pass & Ongoing	N/A	
	Enter Revie	ewer Commer	nt				
	5. Ensure that EHR systems used by participating safety net providers meet Meaningful Use and PCMH Level 3 standards and/or APCM by the end of Demonstration Year 3.			In Process	Pass & Ongoing	N/A	
	Enter Revie	ewer Commer	nt				
•	6. Perform population health management by actively using EHRs and other IT platforms, including use of targeted patient registries, for all participating safety net providers.			In Process	Pass & Ongoing	N/A	
	Enter Reviewer Comment						
	7. Ensure that all staff are trained on PCMH or Advanced Primary Care models, including evidence-based preventive and chronic disease management.			In Process	Pass & Ongoing	N/A	
	Enter Reviewer Comment						
•	8. Implement preventive care screening protocols including behavioral health screenings (PHQ-2 or 9 for those screening positive, SBIRT) for all patients to identify unmet needs. A process is developed for assuring referral to appropriate care in a timely manner.	3/31/2017	3/31/2017	Completed	Pass & Complete	N/A	
	Enter Revie	wer Commer	nt				
	9. Implement open access scheduling in all primary care practices.			In Process	Pass & Ongoing	N/A	






Achievement Value (AV) Scorecard DY3, Q2 July 1, 2017 - September 30, 2017 (Payment Quarter)

Leatherstocking Collaborative Health Partners - Project 2.a.ii

Print


Enter Reviewer Comment	
Total	0.00

	Domain 2 Pay for Performance and Pay for Reporting Project 2.a.ii					
AV Driving	Measure	Reviewer Status	AVs Awarded			
	Adult Access to Preventive or Ambulatory Care - 20 to 44 years	Pass & Ongoing	0.3333333			
	Enter Reviewer Comment					
	Adult Access to Preventive or Ambulatory Care - 45 to 64 years	Pass & Ongoing	0.3333333			
	Enter Reviewer Comment					
	Adult Access to Preventive or Ambulatory Care - 65 and older	Pass & Ongoing	0.3333333			
	Enter Reviewer Comment					
	CAHPS Measures - Care Coordination with provider up-to-date about care received from other providers	Pass & Ongoing	1			
	Enter Reviewer Comment					
	Children's Access to Primary Care- 12 to 19 years	Pass & Ongoing	0.25			
	Enter Reviewer Comment					
	Children's Access to Primary Care- 12 to 24 months	Pass & Ongoing	0.25			
	Enter Reviewer Comment					





Print		
Children's Access to Primary Care- 25 months to 6 years	Pass & Ongoing	0.25
Enter Reviewer Comment		
Children's Access to Primary Care- 7 to 11 years	Pass & Ongoing	0.25
Enter Reviewer Comment		
Getting Timely Appointments, Care and information (Q6, 8, 10, and 12)	Pass & Ongoing	0.5
Enter Reviewer Comment		
Helpful, Courteous, and Respectful Office Staff (Q24 and 25)	Pass & Ongoing	0.5
Enter Reviewer Comment		
H-CAHPS – Care Transition Metrics	Pass & Ongoing	1
Enter Reviewer Comment		
Medicaid Spending on ER and Inpatient Services ±	Pass & Ongoing	1
Enter Reviewer Comment		
Medicaid spending on Primary Care and community based behavioral health care	Pass & Ongoing	1
Enter Reviewer Comment		
PDI 90– Composite of all measures +/-	Pass & Ongoing	1





Print

Print		
Enter Reviewer Comment		
Percent of eligible providers with participating agreements with RHIOs, meeting Meaningful Use criteria and able to participate in bidirectional exchange	Pass & Ongoing	1
Enter Reviewer Comment		
Percent of PCP meeting PCMH (NCQA) or Advance Primary Care (SHIP) standards	Pass & Ongoing	1
Percent of total Medicaid provider reimbursement received through sub-capitation or other forms of non-FFS reimbursement	Pass & Ongoing	1
Enter Reviewer Comment		
Potentially Avoidable Emergency Room Visits	Pass & Ongoing	1
Enter Reviewer Comment		
Potentially Avoidable Readmissions	Pass & Ongoing	1
Enter Reviewer Comment		
PQI 90 – Composite of all measures +/-	Pass & Ongoing	1
Enter Reviewer Comment		
Primary Care - Length of Relationship - Q3	Pass & Ongoing	0.5
Enter Reviewer Comment		



Save & Return

Achievement Value (AV) Scorecard DY3, Q2 July 1, 2017 - September 30, 2017 (Payment Quarter)

Leatherstocking Collaborative Health Partners - Project 2.a.ii

Print

•	Primary Care - Usual Source of Care - Q2	Pass & Ongoing	0.5
	Enter Reviewer Comment		
	Total		15.00



Print

Achievement Value (AV) Scorecard DY3, Q2 July 1, 2017 - September 30, 2017 (Payment Quarter)

Leatherstocking Collaborative Health Partners - Project 2.b.vii

	Project Snapshot					
Project Domain System Transformation Projects (Domain 2)						
Project ID	2.b.vii					
Project Title	Implementing the INTERACT project (inpatient transfer avoidance program for SNF)					

Payment Snapshot	
DY3, Q2 Payment Earned	\$ 518,412
DY3, Q2 Payment Earned	\$ 449,290

	2.b.vii Scoresheet								
Domain	Component	Review Status	AVs Available	Net AVs Awarded	Percentage AV	Domain Funding % (DY3)	Domain Funding % (DY3, Q2)	Payment Available (\$)	Net Payment Earned (\$)
	Domain 1 Organizational	Complete	5.00	5.00	100%	40%	80% 414,729		
Domain 1	Project Implementation Speed	N/A	0.00	0.00	0%			414,729	345,608
	Patient Engagement Speed	Complete	1.00	0.00	0%				
	Domain 1 Subtotal		6.00	5.00	83%	40%	80%	414,729	345,608
Domain 2	Domain 2 Pay for Reporting (P4R)	Complete	15.00	15.00	100%	10%	20%	103,682	103,682
Domain 2	Domain 2 Pay for Performance (P4P)	N/A	N/A	N/A	N/A	50%	0%	-	-
	Domain 2 Subtotal			15.00	100%	60%	20%	103,682	103,682
	Total	Complete	21.00	20.00	95%	100%	100%	518,412	449,290

Total Project 2.b.vii AVs Awarded: 20 out of 21

Hide Reviewer Comments

	Domain 1 Project Milestones Project 2.b.vii						
AV Driving	Project Requirement and Metric/Deliverable	Required Due Date	Committed Due Date	Milestone Status	Reviewer Status	AVs Awarded	
	Module 1 - Major risks to implementation and mitigation strategies	Ongoing	N/A	In Process	Pass & Ongoing	N/A	



Print							
Enter Reviewer Comment							
Module 2 - Project Implementation Speed	Ongoing	N/A	In Process	Pass & Ongoing	0.00		
Enter Reviewer Comment							
Module 3 - Patient Engagement Speed	Ongoing	N/A	In Process	Fail	0		
Enter Reviewer Comment							
Total					0.00		

	Domain 1 Project Prescribed Milestones Project 2.b.vii						
AV Driving	Project Requirement and Metric/Deliverable	Required Due Date	Committed Due Date	Milestone Status	Reviewer Status	AVs Awarded	
	1. Implement INTERACT at each participating SNF, demonstrated by active use of the INTERACT 3.0 toolkit and other resources available at http://interact2.net.			In Process	Pass & Ongoing	N/A	
	Enter Revie	wer Commen	nt				
	2. Identify a facility champion who will engage other staff and serve as a coach and leader of INTERACT program.	3/31/2017	3/31/2017	Completed	Pass & Complete	N/A	
	Enter Reviewer Comment						
	3. Implement care pathways and other clinical tools for monitoring chronically ill patients, with the goal of early identification of potential instability and intervention to avoid hospital transfer.	3/31/2017	3/31/2017	Completed	Pass & Complete	N/A	
	Enter Reviewer Comment						
	4. Educate all staff on care pathways and INTERACT principles.			In Process	Pass & Ongoing	N/A	

Save & Return

Achievement Value (AV) Scorecard DY3, Q2 July 1, 2017 - September 30, 2017 (Payment Quarter)

Leatherstocking Collaborative Health Partners - Project 2.b.vii

_	Print						
	Enter Revie	wer Commer	nt				
	5. Implement Advance Care Planning tools to assist residents and families in expressing and documenting their wishes for near end of life and end of life care.	3/31/2017	3/31/2017	Completed	Pass & Complete	N/A	
	Enter Revie	wer Commer	nt				
	6. Create coaching program to facilitate and support implementation.	3/31/2017	3/31/2017	Completed	Pass & Complete	N/A	
	Enter Revie	wer Commer	nt				
	7. Educate patient and family/caretakers, to facilitate participation in planning of care.	3/31/2017	3/31/2017	Completed	Pass & Complete	N/A	
	Enter Reviewer Comment						
	8. Establish enhanced communication with acute care hospitals, preferably with EHR and HIE connectivity.			In Process	Pass & Ongoing	N/A	
	Enter Reviewer Comment						
	9. Measure outcomes (including quality assessment/root cause analysis of transfer) in order to identify additional interventions.			In Process	Pass & Ongoing	N/A	
	Enter Reviewer Comment						
	10. Use EHRs and other technical platforms to track all patients engaged in the project.	3/31/2017	3/31/2017	Completed	Pass & Complete	N/A	
	Enter Reviewer Comment						
	Total					0.00	

Domain 2 Pay for Performance and Pay for Reporting



Print

AV Driving	Measure	Reviewer Status	AVs Awarded
	Adult Access to Preventive or Ambulatory Care - 20 to 44 years	Pass & Ongoing	0.3333333
	Enter Reviewer Comment		
	Adult Access to Preventive or Ambulatory Care - 45 to 64 years	Pass & Ongoing	0.3333333
	Enter Reviewer Comment		
	Adult Access to Preventive or Ambulatory Care - 65 and older	Pass & Ongoing	0.3333333
	Enter Reviewer Comment		
	CAHPS Measures - Care Coordination with provider up-to-date about care received from other providers	Pass & Ongoing	1
	Enter Reviewer Comment		
	Children's Access to Primary Care- 12 to 19 years	Pass & Ongoing	0.25
	Enter Reviewer Comment		
	Children's Access to Primary Care- 12 to 24 months	Pass & Ongoing	0.25
	Enter Reviewer Comment		
	Children's Access to Primary Care- 25 months to 6 years	Pass & Ongoing	0.25
	Enter Reviewer Comment		



Print

Children's Access to Primary Care- 7 to 11 years	Pass & Ongoing	0.25
Enter Reviewer Comment		
Getting Timely Appointments, Care and information (Q6, 8, 10, and 12)	Pass & Ongoing	0.5
Enter Reviewer Comment		
Helpful, Courteous, and Respectful Office Staff (Q24 and 25)	Pass & Ongoing	0.5
Enter Reviewer Comment		
H-CAHPS – Care Transition Metrics	Pass & Ongoing	1
Enter Reviewer Comment		
Medicaid Spending on ER and Inpatient Services ±	Pass & Ongoing	1
Enter Reviewer Comment		
Medicaid spending on Primary Care and community based behavioral health care	Pass & Ongoing	1
Enter Reviewer Comment		
PDI 90– Composite of all measures +/-	Pass & Ongoing	1
Enter Reviewer Comment		
Percent of eligible providers with participating agreements with RHIOs, meeting Meaningful Use criteria and able to participate in bidirectional exchange	Pass & Ongoing	1



Print		•
Enter Reviewer Comment		
Percent of PCP meeting PCMH (NCQA) or Advance Primary Care (SHIP) standards	Pass & Ongoing	1
Enter Reviewer Comment		
Percent of total Medicaid provider reimbursement received through sub-capitation or other forms of non-FFS reimbursement	Pass & Ongoing	1
Enter Reviewer Comment		
Potentially Avoidable Emergency Room Visits	Pass & Ongoing	1
Enter Reviewer Comment		
Potentially Avoidable Readmissions	Pass & Ongoing	1
Enter Reviewer Comment		
PQI 90 – Composite of all measures +/-	Pass & Ongoing	1
Enter Reviewer Comment		
Primary Care - Length of Relationship - Q3	Pass & Ongoing	0.5
Enter Reviewer Comment		
Primary Care - Usual Source of Care - Q2	Pass & Ongoing	0.5
Enter Reviewer Comment		_
Total		15.00



Print

Achievement Value (AV) Scorecard DY3, Q2 July 1, 2017 - September 30, 2017 (Payment Quarter)

Leatherstocking Collaborative Health Partners - Project 2.b.viii

Project Snapshot					
Project Domain System Transformation Projects (Domain 2)					
Project ID 2.b.viii					
Project Title	Hospital-Home Care Collaboration Solutions				

Payment Snapshot	
DY3, Q2 Payment Earned	\$ 534,215
DY3, Q2 Payment Earned	\$ 448,741

	2.b.viii Scoresheet								
Domain	Component	Review Status	AVs Available	Net AVs Awarded	Percentage AV	Domain Funding % (DY3)	Domain Funding % (DY3, Q2)	Payment Available (\$)	Net Payment Earned (\$)
	Domain 1 Organizational	Complete	5.00	5.00	100%	40%		427,372	
Domain 1	Project Implementation Speed	Complete	1.00	0.60	60%		80%		341,898
	Patient Engagement Speed	Complete	1.00	0.00	0%				
	Domain 1 Subtotal		7.00	5.60	80%	40%	80%	427,372	341,898
Domain 2	Domain 2 Pay for Reporting (P4R)	Complete	15.00	15.00	100%	10%	20%	106,843	106,843
Domain 2	Domain 2 Pay for Performance (P4P)	N/A	N/A	N/A	N/A	50%	0%	-	-
	Domain 2 Subtotal			15.00	100%	60%	20%	106,843	106,843
	Total	Complete	22.00	20.60	94%	100%	100%	534,215	448,741

Total Project 2.b.viii AVs Awarded: 20.6 out of 22

Hide Reviewer Comments

	Domain 1 Project Milestones Project 2.b.viii						
A	V Driving	Project Requirement and Metric/Deliverable	Required Due Date	Committed Due Date	Milestone Status	Reviewer Status	AVs Awarded
		Module 1 - Major risks to implementation and mitigation strategies	Ongoing	N/A	In Process	Pass & Ongoing	N/A




	Print					•		
	Enter Reviewer Comment							
	Module 2 - Project Implementation Speed	Ongoing	N/A	In Process	Pass & Ongoing	0.60		
	Enter Reviewer Comment							
	Module 3 - Patient Engagement Speed	Ongoing	N/A	In Process	Fail	0		
	Enter Reviewer Comment							
Total								

	Domain 1 Project Prescribed Milestones Project 2.b.viii							
AV Driving	Project Requirement and Metric/Deliverable	Required Due Date	Committed Due Date	Milestone Status	Reviewer Status	AVs Awarded		
	1. Assemble Rapid Response Teams (hospital/home care) to facilitate patient discharge to home and assure needed home care services are in place, including, if appropriate, hospice.	9/30/2017	9/30/2017	Completed	Pass & Complete	0.20		
	Enter Reviewer Comment							
	2. Ensure home care staff have knowledge and skills to identify and respond to patient risks for readmission, as well as to support evidence-based medicine and chronic care management.	3/31/2017	3/31/2017	Completed	Pass & Complete	N/A		
	Enter Reviewer Comment							
•	3. Develop care pathways and other clinical tools for monitoring chronically ill patients, with the goal of early identification of potential instability and intervention to avoid hospital transfer.	3/31/2017	3/31/2017	Completed	Pass & Complete	N/A		




Print Print Leatherstocking Collaborative Health Partners - Project 2.b.viii									
Enter Reviewer Comment									
4. Educate all staff on care pathways and INTERACT-like principles.	3/31/2017	3/31/2017	Completed	Pass & Complete	N/A				
Enter Revie	wer Commer	it							
5. Develop Advance Care Planning tools to assist residents and families in expressing and documenting their wishes for near end of life and end of life care.	3/31/2017	3/31/2017	Completed	Pass & Complete	N/A				
Enter Reviewer Comment									
6. Create coaching program to facilitate and support implementation.	3/31/2017	3/31/2017	Completed	Pass & Complete	N/A				
Enter Reviewer Comment									
7. Educate patient and family/caretakers, to facilitate participation in planning of care.	3/31/2017	3/31/2017	Completed	Pass & Complete	N/A				
Enter Reviewer Comment									
8. Integrate primary care, behavioral health, pharmacy, and other services into the model in order to enhance coordination of care and medication management.	9/30/2017	9/30/2017	Completed	Pass & Ongoing	0.20				
Enter Reviewer Comment									
9. Utilize telehealth/telemedicine to enhance hospital-home care collaborations.	9/30/2017	9/30/2017	Completed	Fail	0.00				
Enter Revie	wer Commen	nt							





Print		Leatnerstoc	king Collabor	ative Health Partners - Pro	oject 2.b.viii	
10. Utilize interoperable EHR to enhance communication and avoid medication errors and/or duplicative services.	9/30/2017	9/30/2017	Completed	Fail	0.00	
Enter Reviewer Comment						
11. Measure outcomes (including quality assessment/root cause analysis of transfer) in order to identify additional interventions.	9/30/2017	9/30/2017	Completed	Pass & Complete	0.20	
Enter Reviewer Comment						
12. Use EHRs and other technical platforms to track all patients engaged in the project.	3/31/2017	3/31/2017	Completed	Pass & Complete	N/A	
Enter Reviewer Comment						
Total						


	Domain 2 Pay for Performance and Pay for Reporting Project 2.b.viii							
AV Driving	Measure	Reviewer Status	AVs Awarded					
	Adult Access to Preventive or Ambulatory Care - 20 to 44 years	Pass & Ongoing	0.3333333					
	Enter Reviewer Comment							
	Adult Access to Preventive or Ambulatory Care - 45 to 64 years	Pass & Ongoing	0.3333333					
	Enter Reviewer Comment							
	Adult Access to Preventive or Ambulatory Care - 65 and older	Pass & Ongoing	0.3333333					
	Enter Reviewer Comment							





Save & Return
Print

CAHPS Measures - Care Coordination with provider up-to-date about care received from other providers	Pass & Ongoing	1
Enter Reviewer Comment		
Children's Access to Primary Care- 12 to 19 years	Pass & Ongoing	0.25
Enter Reviewer Comment		
Children's Access to Primary Care- 12 to 24 months	Pass & Ongoing	0.25
Enter Reviewer Comment		
Children's Access to Primary Care- 25 months to 6 years	Pass & Ongoing	0.25
Enter Reviewer Comment		
Children's Access to Primary Care- 7 to 11 years	Pass & Ongoing	0.25
Enter Reviewer Comment		
Getting Timely Appointments, Care and information (Q6, 8, 10, and 12)	Pass & Ongoing	0.5
Enter Reviewer Comment		
Helpful, Courteous, and Respectful Office Staff (Q24 and 25)	Pass & Ongoing	0.5
Enter Reviewer Comment		
H-CAHPS – Care Transition Metrics	Pass & Ongoing	1





Print

Print		
Enter Reviewer Comment		
Medicaid Spending on ER and Inpatient Services ±	Pass & Ongoing	1
Enter Reviewer Comment		
Medicaid spending on Primary Care and community based behavioral health care	Pass & Ongoing	1
Enter Reviewer Comment		
PDI 90– Composite of all measures +/-	Pass & Ongoing	1
Enter Reviewer Comment		
Percent of eligible providers with participating agreements with RHIOs, meeting Meaningful Use criteria and able to participate in bidirectional exchange	Pass & Ongoing	1
Enter Reviewer Comment		
Percent of PCP meeting PCMH (NCQA) or Advance Primary Care (SHIP) standards	Pass & Ongoing	1
Enter Reviewer Comment		
Percent of total Medicaid provider reimbursement received through sub-capitation or other forms of non-FFS reimbursement	Pass & Ongoing	1
Enter Reviewer Comment		
Potentially Avoidable Emergency Room Visits	Pass & Ongoing	1
Enter Reviewer Comment		



Save & Return

Achievement Value (AV) Scorecard DY3, Q2 July 1, 2017 - September 30, 2017 (Payment Quarter)

Leatherstocking Collaborative Health Partners - Project 2.b.viii

Print

•	Potentially Avoidable Readmissions	Pass & Ongoing	1
	Enter Reviewer Comment		
	PQI 90 – Composite of all measures +/-	Pass & Ongoing	1
	Enter Reviewer Comment		
	Primary Care - Length of Relationship - Q3	Pass & Ongoing	0.5
	Enter Reviewer Comment		
	Primary Care - Usual Source of Care - Q2	Pass & Ongoing	0.5
	Enter Reviewer Comment		
	Total		15.00



Print

Achievement Value (AV) Scorecard DY3, Q2 July 1, 2017 - September 30, 2017 (Payment Quarter)

Leatherstocking Collaborative Health Partners - Project 2.c.i

	Project Snapshot							
Project Domain	System Transformation Projects (Domain 2)							
Project ID	2.c.i							
	To develop a community based health navigation							
Project Title	service to assist patients to access healthcare							
	services efficiently							

Payment Snapshot	
DY3, Q2 Payment Earned	\$ 486,575
DY3, Q2 Payment Earned	\$ 486,575

	2.c.i Scoresheet													
Domain	Component	Review Status	AVs Available	Net AVs Awarded	Percentage AV	Domain Funding % (DY3)	Domain Funding % (DY3, Q2)	Payment Available (\$)	Net Payment Earned (\$)					
	Domain 1 Organizational	Complete	5.00	5.00	100%	40%								
Domain 1	Project Implementation Speed	N/A	0.00	0.00	0%		80%	389,260	389,260					
	Patient Engagement Speed	Complete	1.00	1.00	100%									
	Domain 1 Subtotal		6.00	6.00	100%	40%	80%	389,260	389,260					
Domain 2	Domain 2 Pay for Reporting (P4R)	Complete	15.00	15.00	100%	10%	20%	97,315	97,315					
Domain 2	Domain 2 Pay for Performance (P4P)	N/A	N/A	N/A	N/A	50%	0%	-	-					
Domain 2 Subtotal			15.00	15.00	100%	60%	20%	97,315	97,315					
	Total	Complete	21.00	21.00	100%	100%	100%	486,575	486,575					

Total Project 2.c.i AVs Awarded: 21 out of 21

Hide Reviewer Comments

I	Domain 1 Project Milestones Project 2.c.i								
	AV Driving	Project Requirement and Metric/Deliverable		Committed Due Date	Milestone Status	Reviewer Status	AVs Awarded		
		Module 1 - Major risks to implementation and mitigation strategies	Ongoing	N/A	In Process	Pass & Ongoing	N/A		



Print							
Enter Reviewer Comment							
Module 2 - Project Implementation Speed	Ongoing	N/A	In Process	Pass & Complete	0.00		
Enter Reviewer Comment							
Module 3 - Patient Engagement Speed	Ongoing	N/A	In Process	Pass & Ongoing	1		
Enter Reviewer Comment							
Total							

	Domain 1 Project Prescribed Milestones Project 2.c.i							
AV Driving	Project Requirement and Metric/Deliverable	Required Due Date	Committed Due Date	Milestone Status	Reviewer Status	AVs Awarded		
	1. Create community-based health navigation services, with the goal of assisting patients in accessing healthcare services efficiently.	3/31/2017	3/31/2017	Completed	Pass & Complete	N/A		
	Enter Revie	wer Commer	nt					
	2. Develop a community care resource guide to assist the community resources and ensure compliance with protocols, under direction from a collaborating program oversight group of medical/behavioral health, community nursing, and social support services providers.	3/31/2017	3/31/2017	Completed	Pass & Complete	N/A		
	Enter Reviewer Comment							
	3. Recruit for community navigators, ideally spearheaded by residents in the targeted area to ensure community familiarity.	3/31/2017	3/31/2017	Completed	Pass & Complete	N/A		
	Enter Reviewer Comment							
	4. Resource appropriately for the community navigators, evaluating placement and service type.	3/31/2017	3/31/2017	Completed	Pass & Complete	N/A		



Drint

Print						
Enter Reviewer Comment						
5. Provide community navigators with access to non-clinical resources, such as transportation and housing services.	3/31/2017	3/31/2017	Completed	Pass & Complete	N/A	
Enter Revie	ewer Commen	nt				
6. Establish case loads and discharge processes to ensure efficiency in the system for community navigators who are following patients longitudinally.	3/31/2017	3/31/2017	Completed	Pass & Complete	N/A	
Enter Reviewer Comment						
7. Market the availability of community-based navigation services.	3/31/2017	3/31/2017	Completed	Pass & Complete	N/A	
Enter Reviewer Comment						
8. Use EHRs and other technical platforms to track all patients engaged in the project.	3/31/2017	3/31/2017	Completed	Pass & Complete	N/A	
Enter Reviewer Comment						
Total						

	Domain 2 Pay for Performance and Pay for Reporting					
AV Driving	Measure	Reviewer Status	AVs Awarded			
	Adult Access to Preventive or Ambulatory Care - 20 to 44 years Enter Reviewer Comment		0.3333333			
	Adult Access to Preventive or Ambulatory Care - 45 to 64 years	Pass & Ongoing	0.3333333			



Drint

<i>f</i>	Print		
	Enter Reviewer Comment		
	Adult Access to Preventive or Ambulatory Care - 65 and older	Pass & Ongoing	0.3333333
	Enter Reviewer Comment		
	CAHPS Measures - Care Coordination with provider up-to-date about care received from other providers	Pass & Ongoing	1
	Enter Reviewer Comment		
	Children's Access to Primary Care- 12 to 19 years	Pass & Ongoing	0.25
	Enter Reviewer Comment		
	Children's Access to Primary Care- 12 to 24 months	Pass & Ongoing	0.25
	Enter Reviewer Comment		
	Children's Access to Primary Care- 25 months to 6 years	Pass & Ongoing	0.25
	Enter Reviewer Comment		
	Children's Access to Primary Care- 7 to 11 years	Pass & Ongoing	0.25
	Enter Reviewer Comment		
	Getting Timely Appointments, Care and information (Q6, 8, 10, and 12)	Pass & Ongoing	0.5
	Enter Reviewer Comment		



Print

Helpful, Courteous, and Respectful Office Staff (Q24 and 25)	Pass & Ongoing	0.5
Enter Reviewer Comment		
H-CAHPS – Care Transition Metrics	Pass & Ongoing	1
Enter Reviewer Comment		
Medicaid Spending on ER and Inpatient Services ±	Pass & Ongoing	1
Enter Reviewer Comment		
Medicaid spending on Primary Care and community based behavioral health care	Pass & Ongoing	1
Enter Reviewer Comment		
PDI 90– Composite of all measures +/-	Pass & Ongoing	1
Enter Reviewer Comment		
Percent of eligible providers with participating agreements with RHIOs, meeting Meaningful Use criteria and able to participate in bidirectional exchange	Pass & Ongoing	1
Enter Reviewer Comment		
Percent of PCP meeting PCMH (NCQA) or Advance Primary Care (SHIP) standards	Pass & Ongoing	1
Enter Reviewer Comment		
Percent of total Medicaid provider reimbursement received through sub-capitation or other forms of non-FFS reimbursement	Pass & Ongoing	1



Save & Return

Print Leatherstocking Collaborative Health Partners - Project					
Enter Reviewer Comment					
Potentially Avoidable Emergency Room Visits	Pass & Ongoing	1			
Enter Reviewer Comment					
Potentially Avoidable Readmissions	Pass & Ongoing	1			
Enter Reviewer Comment					
PQI 90 – Composite of all measures +/-	Pass & Ongoing	1			
Enter Reviewer Comment					
Primary Care - Length of Relationship - Q3	Pass & Ongoing	0.5			
Enter Reviewer Comment					
Primary Care - Usual Source of Care - Q2	Pass & Ongoing	0.5			
Enter Reviewer Comment					
Total		15.00			



Print

Achievement Value (AV) Scorecard DY3, Q2 July 1, 2017 - September 30, 2017 (Payment Quarter)

Leatherstocking Collaborative Health Partners - Project 2.d.i

	Project Snapshot					
Project Domain	System Transformation Projects (Domain 2)					
Project ID 2.d.i						
	Implementation of Patient Activation Activities to					
Project Title	Engage, Educate and Integrate the uninsured and					
	low/non-utilizing Medicaid populations into					

Payment Snapshot	
DY3, Q2 Payment Earned	\$ 457,446
DY3, Q2 Payment Earned	\$ 399,358

		2.d.i Scores	heet									
Domain	Component	Review Status	AVs Available	Net AVs Awarded	Percentage AV	Domain Funding % (DY3)	Domain Funding % (DY3, Q2)	Payment Available (\$)	Net Payment Earned (\$)			
	Domain 1 Organizational	Complete	5.00	5.00	100%	40%						
Domain 1	Project Implementation Speed	Complete	1.00	0.89	89%		80%	365,957	307,868			
	Patient Engagement Speed	Complete	1.00	0.00	0%							
	Domain 1 Subtotal		7.00	5.89	84%	40%	80%	365,957	307,868			
Domain 2	Domain 2 Pay for Reporting (P4R)	Complete	4.00	4.00	100%	10%	20%	91,489	91,489			
Domain 2	Domain 2 Pay for Performance (P4P)	N/A	N/A	N/A	N/A	50%	0%	-	-			
	Domain 2 Subtotal			4.00	100%	60%	20%	91,489	91,489			
	Total Complete		11.00	9.89	90%	100%	100%	457,446	399,358			

Total Project 2.d.i AVs Awarded: 9.89 out of 11

Hide Reviewer Comments

	Domain 1 Project Milestones Project 2.d.i						
AV Driving	Project Requirement and Metric/Deliverable	Required Due Date	Committed Due Date	Milestone Status	Reviewer Status	AVs Awarded	
	Module 1 - Major risks to implementation and mitigation strategies	Ongoing	N/A	In Process	Pass & Ongoing	N/A	



Print		Leatherst	ocking conub	orative nealth Partners -	riojett z.u.i	
Enter Reviewer Comment						
Module 2 - Project Implementation Speed	Ongoing	N/A	Completed	Pass & Complete	0.89	
Module 3 - Patient Engagement Speed	Ongoing	N/A	In Process	Fail	0	
Enter Reviewer Comment						
Total						

	Domain 1 Project Prescribed M	lilestones P	roject 2.d.i				
AV Driving	Project Requirement and Metric/Deliverable	Required Due Date	Committed Due Date	Milestone Status	Reviewer Status	AVs Awarded	
	1. Contract or partner with community-based organizations (CBOs) to engage target populations using PAM® and other patient activation techniques. The PPS must provide oversight and ensure that engagement is sufficient and appropriate.	9/30/2017	9/30/2017	In Process	Pass & Complete	0.111	
	Enter Reviewer Comment						
	2. Establish a PPS-wide training team, comprised of members with training in PAM® and expertise in patient activation and engagement.	3/31/2017	3/31/2017	Completed	Pass & Complete	N/A	
	Enter Reviewer Comment						
	3. Identify UI, NU, and LU "hot spot" areas (e.g., emergency rooms). Contract or partner with CBOs to perform outreach within the identified "hot spot" areas.	3/31/2017	3/31/2017	Completed	Pass & Complete	N/A	
	Enter Reviewer Comment						




Achievement Value (AV) Scorecard DY3, Q2 July 1, 2017 - September 30, 2017 (Payment Quarter) Leatherstocking Collaborative Health Partners - Project 2.d.i

Print 4. Survey the targeted population about healthcare needs in the PPS' 3/31/2017 3/31/2017 | Completed Pass & Complete N/A region. Enter Reviewer Comment 5. Train providers located within "hot spots" on patient activation techniques, such as shared decision-making, measurements of health Pass & Complete 9/30/2017 | 9/30/2017 In Process 0.111 literacy, and cultural competency. Enter Reviewer Comment 6. Obtain list of PCPs assigned to NU and LU enrollees from MCOs. Along with the member's MCO and assigned PCP, reconnect beneficiaries to Pass & Complete N/A 3/31/2017 | 3/31/2017 Completed his/her designated PCP (see outcome measurements in #10). Enter Reviewer Comment 7. Baseline each beneficiary cohort (per method developed by state) to appropriately identify cohorts using PAM® during the first year of the project and again, at set intervals. Baselines, as well as intervals towards 9/30/2017 9/30/2017 In Process Pass & Complete 0.111 improvement, must be set for each cohort at the beginning of each performance period. Enter Reviewer Comment 8. Include beneficiaries in development team to promote preventive Pass & Complete 3/31/2017 3/31/2017 Completed N/A care. Enter Reviewer Comment 9. Measure PAM® components 9/30/2017 9/30/2017 In Process Fail 0.000 Enter Reviewer Comment 10. Increase the volume of non-emergent (primary, behavioral, dental) 9/30/2017 9/30/2017 In Process Pass & Complete 0.111 care provided to UI, NU, and LU persons.



	Print		Leatherst	ocking Collab	orative Health Partners -	Project 2.d.i		
	Enter Reviewer Comment							
•	11. Contract or partner with CBOs to develop a group of community navigators who are trained in connectivity to healthcare coverage, community healthcare resources (including for primary and preventive services) and patient education.	9/30/2017	9/30/2017	In Process	Pass & Complete	0.111		
	Enter Revie	wer Commen	nt					
	12. Develop a process for Medicaid recipients and project participants to report complaints and receive customer service.	3/31/2017	3/31/2017	Completed	Pass & Complete	N/A		
	Enter Revie	ewer Commer	nt					
	13. Train community navigators in patient activation and education, including how to appropriately assist project beneficiaries using the PAM®.	3/31/2017	3/31/2017	Completed	Pass & Complete	N/A		
	Enter Reviewer Comment							
•	14. Ensure direct hand-offs to navigators who are prominently placed at "hot spots," partnered CBOs, emergency departments, or community events, so as to facilitate education regarding health insurance coverage, age-appropriate primary and preventive healthcare services and	9/30/2017	9/30/2017	In Process	Pass & Complete	0.111		
	Enter Reviewer Comment							
	15. Inform and educate navigators about insurance options and healthcare resources available to UI, NU, and LU populations.	9/30/2017	9/30/2017	In Process	Pass & Complete	0.111		
	Enter Reviewer Comment							
	16. Ensure appropriate and timely access for navigators when attempting to establish primary and preventive services for a community member.	9/30/2017	9/30/2017	In Process	Pass & Complete	0.111		
	Enter Reviewer Comment							





Print

	17. Perform population health management by actively using EHRs and other IT platforms, including use of targeted patient registries, to track all patients engaged in the project.	3/31/2017	3/31/2017	Completed	Pass & Complete	N/A
Enter Reviewer Comment						
	Total					

	Domain 2 Pay for Performance and Pay for Reporting Project 2.d.i						
AV Driving	Measure	Reviewer Status	AVs Awarded				
	C&G CAHPS by PPS for uninsured- Getting timely appointments, care, and information	Pass & Ongoing	0.25				
	Enter Reviewer Comment						
	C&G CAHPS by PPS for uninsured- Patients' rating of the provider (or doctor)	Pass & Ongoing	0.25				
	Enter Reviewer Comment						
	C&G CAHPS by PPS for uninsured- How well providers (or doctors) communicate with patients	Pass & Ongoing	0.25				
	Enter Reviewer Comment						
	C&G CAHPS by PPS for uninsured- Helpful, courteous, and respectful office staff	Pass & Ongoing	0.25				
	Enter Reviewer Comment						
	ED use by uninsured	Pass & Ongoing	1				
	Enter Reviewer Comment		_				



Save & Return

Achievement Value (AV) Scorecard DY3, Q2 July 1, 2017 - September 30, 2017 (Payment Quarter)

Leatherstocking Collaborative Health Partners - Project 2.d.i

PAM Level Enter Reviewer Comment Use of primary and preventive care services-- Percent of attributed Medicaid members with no claims history for primary care and preventive services in measurement year compared to same in baseline year Enter Reviewer Comment Total 4.00



Print

Achievement Value (AV) Scorecard DY3, Q2 July 1, 2017 - September 30, 2017 (Payment Quarter)

Leatherstocking Collaborative Health Partners - Project 3.a.i

	Project Snapshot					
Project Domain Clinical Improvement Projects (Domain 3)						
Project ID	3.a.i					
Project Title	Integration of primary care and behavioral health services					

Payment Snapshot	
DY3, Q2 Payment Earned	\$ 948,335
DY3, Q2 Payment Earned	\$ 592,710

	3.a.i Scoresheet								
Domain Component		Review Status	AVs Available	Net AVs Awarded	Percentage AV	Domain Funding % (DY3)	Domain Funding % (DY3, Q2)	Payment Available (\$)	Net Payment Earned (\$)
	Domain 1 Organizational	Complete	5.00	5.00	100%				379,334
Domain 1	Project Implementation Speed	N/A	0.00	0.00	0%	40%	40%	379,334	
	Patient Engagement Speed	Complete	1.00	1.00	100%				
	Domain 1 Subtotal		6.00	6.00	100%	40%	40%	379,334	379,334
Domain 3	Domain 3 Pay for Reporting (P4R)	Complete	2.00	2.00	100%	10%	10%	94,834	94,834
Domain 5	Domain 3 Pay for Performance		6.00	1.50	25%	50%	50%	474,168	118,542
	Domain 3 Subtotal			3.50	44%	60%	60%	569,001	213,375
Total Complete			14.00	9.50	68%	100%	100%	948,335	592,710

Total Project 3.a.i AVs Awarded: 9.5 out of 14

Hide Reviewer Comments

	Domain 1 Project Milestones Project 3.a.i					
AV Driving	Project Requirement and Metric/Deliverable	Required Due Date	Committed Due Date	Milestone Status	Reviewer Status	AVs Awarded
	Module 1 - Major risks to implementation and mitigation strategies	Ongoing	N/A	In Process	Pass & Ongoing	N/A



Save	&	Return


	Print		Leatherst	ocking Conab	orative Health Partners -	Project 3.u.i
	Enter Revie	ewer Commen	t			
	Module 2 - Project Implementation Speed	Ongoing	N/A	In Process	Pass & Ongoing	0.00
Enter Reviewer Comment						
	Module 3 - Patient Engagement Speed	Ongoing	N/A	In Process	Pass & Ongoing	1
	Enter Reviewer Comment					
	Total					2

	Domain 1 Project Prescribed Milestones Project 3.a.i Models 1, 2 and 3								
	3.a.i Model 1 3.a.i Model 2 3.a.i Model 3								
Model	AV Driving	Project Requirement and Metric/Deliverable	Project Requirement and Metric/Deliverable Required Committed Milestone Due Date Due Date Status Reviewer Status AV Avai						
	•	1. Co-locate behavioral health services at primary care practice sites. All participating primary care practices must meet 2014 NCQA level 3 PCMH or Advance Primary Care Model standards by DY 3.			In Process	Pass & Ongoing	N/A		
	Enter Reviewer Comment								
		Develop collaborative evidence-based standards of care including medication management and care engagement process.	3/31/2017	3/31/2017	Completed	Pass & Complete	N/A		
3.a.i Model 1		Ent	Enter Reviewer Comment						



Drint

	Print							
	•	3. Conduct preventive care screenings, including behavioral health screenings (PHQ-2 or 9 for those screening positive, SBIRT) implemented for all patients to identify unmet needs.			In Process	Pass & Ongoing	N/A	
		En	ter Reviewer	Comment				
		4. Use EHRs or other technical platforms to track all patients engaged in this project.	3/31/2017	3/31/2017	Completed	Pass & Complete	N/A	
	Enter Reviewer Comment							
		5. Co-locate primary care services at behavioral health sites.			In Process	Pass & Ongoing	N/A	
		Enter Reviewer Comment						
	•	6. Develop collaborative evidence-based standards of care including medication management and care engagement process.	3/31/2017	3/31/2017	Completed	Pass & Complete	N/A	
		Enter Reviewer Comment						
3.a.i Model 2		7. Conduct preventive care screenings, including behavioral health screenings (PHQ-2 or 9 for those screening positive, SBIRT) implemented for all patients to identify unmet needs.			In Process	Pass & Ongoing	N/A	
		En	ter Reviewer	Comment				
		8. Use EHRs or other technical platforms to track all patients engaged in this project.	3/31/2017	3/31/2017	Completed	Pass & Complete	N/A	
		Enter Reviewer Comment						
Total 0								





Achievement Value (AV) Scorecard DY3, Q2 July 1, 2017 - September 30, 2017 (Payment Quarter)

Leatherstocking Collaborative Health Partners - Project 3.a.i

Print

	Domain 3 Pay for Performance and Pay for Reporting		
AV Driving	Meas ure	Reviewer Status	AVs Awarded
	Adherence to Antipsychotic Medications for People with Schizophrenia	Fail	0
	P4P Measure DY3Q2		
	Antidepressant Medication Management - Effective Acute Phase Treatment	Fail	0
	P4P Measure DY3Q2		
	Antidepressant Medication Management - Effective Continuation Phase Treatment	Fail	0
	P4P Measure DY3Q2		
	Cardiovascular Monitoring for People with Cardiovascular Disease and Schizophrenia	N/A	N/A
	P4P Measure DY3Q2		
	Diabetes Monitoring for People with Diabetes and Schizophrenia	N/A	N/A
	P4P Measure DY3Q2		
	Diabetes Screening for People with Schizophrenia or Bipolar Disease who are Using Antipsychotic Medication	Fail	0
	P4P Measure DY3Q2		
	Follow-up after hospitalization for Mental Illness - within 30 days	Fail	0
	P4P Measure DY3Q2		



Save & Return

Achievement Value (AV) Scorecard DY3, Q2 July 1, 2017 - September 30, 2017 (Payment Quarter)

Leatherstocking Collaborative Health Partners - Project 3.a.i

Print

Follow-up after hospitalization for Mental Illness - within 7 days	Fail	0		
P4P Measure DY3Q2				
Follow-up care for Children Prescribed ADHD Medications - Continuation Phase	Pass & Ongoing	0.5		
P4R Measure DY3Q2				
Follow-up care for Children Prescribed ADHD Medications - Initiation Phase	Pass & Ongoing	0.5		
P4R Measure DY3Q2				
Engagement of Alcohol and Other Drug Dependence Treatment (initiation and 2 visits within 44 days)	Pass & Ongoing	0.5		
P4P Measure DY3Q2				
Initiation of Alcohol and Other Drug Dependence Treatment (1 visit within 14 days)	Fail	0		
P4P Measure DY3Q2				
Potentially Preventable Emergency Department Visits (for persons with BH diagnosis) ±	Pass & Ongoing	1		
P4P Measure DY3Q2				
Screening for Clinical Depression and follow-up	Pass & Ongoing	1		
P4R Measure DY3Q2				
Total		3.5		



Print

Achievement Value (AV) Scorecard DY3, Q2 July 1, 2017 - September 30, 2017 (Payment Quarter)

Leatherstocking Collaborative Health Partners - Project 3.a.iv

	Project Snapshot				
Project Domain Clinical Improvement Projects (Domain 3)					
Project ID	3.a.iv				
	Development of Withdrawal Management (e.g.,				
Project Title	ambulatory detoxification, ancillary withdrawal				
	services) capabilities and appropriate enhanced				

Payment Snapshot	
DY3, Q2 Payment Earned	\$ 943,568
DY3, Q2 Payment Earned	\$ 589,730

	3.a.iv Scoresheet									
Domain	Component	Review Status	AVs Available	Net AVs Awarded	Percentage AV	Domain Funding % (DY3)	Domain Funding % (DY3, Q2)	Payment Available (\$)	Net Payment Earned (\$)	
	Domain 1 Organizational	Complete	5.00	5.00	100%			377,427		
Domain 1	Project Implementation Speed	N/A	0.00	0.00	0%	40%	40%		377,427	
	Patient Engagement Speed	Complete	1.00	1.00	100%					
	Domain 1 Subtotal		6.00	6.00	100%	40%	40%	377,427	377,427	
Domain 3	Domain 3 Pay for Reporting (P4R)	Complete	2.00	2.00	100%	10%	10%	94,357	94,357	
Domain 5	Domain 3 Pay for Performance (P4P)	Complete	6.00	1.50	25%	50%	50%	471,784	117,946	
	Domain 2 Subtotal			3.50	44%	60%	60%	566,141	212,303	
	Total	Complete	14.00	9.50	68%	100%	100%	943,568	589,730	

Total Project 3.a.iv AVs Awarded: 9.5 out of 14


Hide Reviewer Comments

	Domain 1 Project Milestones Project 3.a.iv								
AV Driving	Project Requirement and Metric/Deliverable	Required Due Date	Committed Due Date	Milestone Status	Reviewer Status	AVs Awarded			
	Module 1 - Major risks to implementation and mitigation strategies	Ongoing	N/A	In Process	Pass & Ongoing	N/A			



<u> </u>	Print								
	Enter Reviewer Comment								
	Module 2 - Project Implementation Speed	Ongoing	N/A	In Process	Pass & Ongoing	0.00			
	Enter Reviewer Comment								
	Module 3 - Patient Engagement Speed	Ongoing	N/A	In Process	Pass & Ongoing	1			
	Enter Reviewer Comment								
	Total								


	Domain 1 Project Prescribed Milestones Project 3.a.iv								
AV Driving	Project Requirement and Metric/Deliverable	Required Due Date	Committed Due Date	Milestone Status	Reviewer Status	AVs Awarded			
	1. Develop community-based addiction treatment programs that include outpatient SUD sites with PCP integrated teams, and stabilization services including social services.			In Process	Pass & Ongoing	N/A			
	Enter Reviewer Comment								
	2. Establish referral relationships between community treatment programs and inpatient detoxification services with development of referral protocols.			In Process	Pass & Ongoing	N/A			
	Enter Reviewer Comment								
	3. Include a project medical director, board certified in addiction medicine, with training and privileges for use of buprenorphine and buprenorphine/naltrexone as well as familiarity with other withdrawal management agents.	3/31/2017	3/31/2017	Completed	Pass & Complete	N/A			





 Print								
Enter Reviewer Comment								
4. Identify and link to providers approved for outpatient medication management of opioid addiction who agree to provide continued maintenance therapy and collaborate with the treatment program and care manager. These may include practices with collocated behavioral health services, opioid treatment programs or outpatient SUD clinics.			In Process	Pass & Ongoing	N/A			
Enter Reviewer Comment								
5. Develop community-based withdrawal management (ambulatory detoxification) protocols based upon evidence based best practices and	3/31/2017	3/31/2017	Completed	Pass & Complete	N/A			
Enter Reviewer Comment								
6. Develop care management services within the SUD treatment program.			In Process	Pass & Ongoing	N/A			
Enter Reviewer Comment								
7. Form agreements with the Medicaid Managed Care organizations serving the affected population to provide coverage for the service array under this project.			In Process	Pass & Ongoing	N/A			
Enter Reviewer Comment								
8. Use EHRs or other technical platforms to track all patients engaged in this project.	3/31/2017	3/31/2017	Completed	Pass & Complete	N/A			
Enter Reviewer Comment								
Total					0.00			

Domain 3 Pay for Performance and Pay for	or Reporting	
AV Driving Meas ure	Reviewer Status	AVs
ure		Awarded





Print

Adherence to Antipsychotic Medications for People with Schizophrenia	Fail	0
P4P Measure DY3Q2		
Antidepressant Medication Management - Effective Acute Phase Treatment	Fail	0
P4P Measure DY3Q2		
Antidepressant Medication Management - Effective Continuation Phase Treatment	Fail	0
P4P Measure DY3Q2		
Cardiovascular Monitoring for People with Cardiovascular Disease and Schizophrenia	N/A	N/A
P4P Measure DY3Q2		
Diabetes Monitoring for People with Diabetes and Schizophrenia	N/A	N/A
P4P Measure DY3Q2		
Diabetes Screening for People with Schizophrenia or Bipolar Disease who are Using Antipsychotic Medication	Fail	0
P4P Measure DY3Q2		
Follow-up after hospitalization for Mental Illness - within 30 days	Fail	0
P4P Measure DY3Q2		
Follow-up after hospitalization for Mental Illness - within 7 days	Fail	0



Save & Return

	Print Leatherstocking Collabo	orative Health Partners - P	roject 3.a.iv					
	P4P Measure DY3Q2							
	Follow-up care for Children Prescribed ADHD Medications - Continuation Phase	Pass & Ongoing	0.5					
	P4R Measure DY3Q2							
	Follow-up care for Children Prescribed ADHD Medications - Initiation Phase	Pass & Ongoing	0.5					
	P4R Measure DY3Q2							
	Engagement of Alcohol and Other Drug Dependence Treatment (initiation and 2 visits within 44 days)	Pass & Ongoing	0.5					
	P4P Measure DY3Q2							
	Initiation of Alcohol and Other Drug Dependence Treatment (1 visit within 14 days)	Fail	0					
	P4P Measure DY3Q2							
	Potentially Preventable Emergency Department Visits (for persons with BH diagnosis) ±	Pass & Ongoing	1					
	P4P Measure DY3Q2							
	Screening for Clinical Depression and follow-up	Pass & Ongoing	1					
	P4R Measure DY3Q2							
Total								



Print

Achievement Value (AV) Scorecard DY3, Q2 July 1, 2017 - September 30, 2017 (Payment Quarter)

Leatherstocking Collaborative Health Partners - Project 3.d.iii

	Project Snapshot							
Project Domain Clinical Improvement Projects (Domain 3)								
Project ID 3.d.iii								
Project Title	Implementation of evidence-based medicine guidelines for asthma management							

Payment Snapshot	
DY3, Q2 Payment Earned	\$ 715,978
DY3, Q2 Payment Earned	\$ 596,649

	3.d.iii Scoresheet									
Domain	Component	Review Status	AVs Available	Net AVs Awarded	Percentage AV	Domain Funding % (DY3)	Domain Funding % (DY3, Q2)	Payment Available (\$)	Net Payment Earned (\$)	
	Domain 1 Organizational	Complete	5.00	5.00	100%			286,391		
Domain 1	Project Implementation Speed	N/A	0.00	0.00	0%	40%	40%		286,391	
	Patient Engagement Speed	Complete	1.00	1.00	100%					
	Domain 1 Subtotal		6.00	6.00	100%	40%	40%	286,391	286,391	
Domain 3	Domain 3 Pay for Reporting (P4R)	Complete	5.00	5.00	100%	10%	10%	71,598	71,598	
Domain 5	Domain 3 Pay for Performance (P4P)	Complete	3.00	2.00	67%	50%	50%	357,989	238,659	
	Domain 2 Subtotal			7.00	88%	60%	60%	429,587	310,257	
	Total	Complete	14.00	13.00	93%	100%	100%	715,978	596,649	

Total Project 3.d.iii AVs Awarded: 13 out of 14

Hide Reviewer Comments

	Domain 1 Project Milestones Project 3.d.iii									
A	V Driving	Project Requirement and Metric/Deliverable	Required Due Date	Committed Due Date	Milestone Status	Reviewer Status	AVs Awarded			
		Module 1 - Major risks to implementation and mitigation strategies	Ongoing	N/A	In Process	Pass & Ongoing	N/A			



Print Partners - Project 3.d.III									
Enter Reviewer Comment									
Module 2 - Project Implementation Speed	Ongoing	N/A	In Process	Pass & Ongoing	0.00				
Enter Reviewer Comment									
Module 3 - Patient Engagement Speed	Ongoing	N/A	In Process	Pass & Ongoing	1				
Enter Reviewer Comment									
Total									

	Domain 1 Project Prescribed Milestones Project 3.d.iii								
AV Driving	Project Requirement and Metric/Deliverable	Required Due Date	Committed Due Date	Milestone Status	Reviewer Status	AVs Awarded			
•	1. Implement evidence-based asthma management guidelines between primary care practitioners, specialists, and community-based asthma programs (e.g., NYS Regional Asthma Coalitions) to ensure a regional population based approach to asthma management.			In Process	Pass & Ongoing	N/A			
	Enter Reviewer Comment								
	2. Establish agreements to adhere to national guidelines for asthma management and protocols for access to asthma specialists, including EHR-HIE connectivity and telemedicine.			In Process	Pass & Ongoing	N/A			
	Enter Reviewer Comment								
	3. Deliver educational activities addressing asthma management to participating primary care providers.	3/31/2017	3/31/2017	Completed	Pass & Complete	N/A			
	Enter Reviewer Comment								



Print

4. Ensure coordination with the Medicaid Managed Care organizations and Health Homes serving the affected population.			In Process	Pass & Ongoing	N/A			
Enter Reviewer Comment								
5. Use EHRs or other technical platforms to track all patients engaged in this project.	3/31/2017	3/31/2017	Completed	Pass & Complete	N/A			
Enter Reviewer Comment								
Total								

	Domain 3 Pay for Performance and Pay for Reporting								
AV Driving	Measure	Reviewer Status	AVs Awarded						
	Asthma Medication Ratio (5 – 64 Years)	Pass & Ongoing	1						
	P4P Measure DY3Q2								
	Medication Management for People with Asthma (5 - 64 years) - 50% of Treatment days covered	Fail	0						
	P4P Measure DY3Q2								
	Medication Management for People with Asthma (5 - 64 years) - 75% of Treatment days covered	Fail	0						
	P4P Measure DY3Q2								
	Pediatric Quality Indicator #14 Pediatric Asthma ±	Pass & Ongoing	1						
	P4P Measure DY3Q2								
	Prevention Quality Indicator # 15 Younger Adult Asthma ±	Pass & Ongoing	1						



Asthma Medication Ratio (5 – 64 Years)

New York State Department of Health Delivery System Reform Incentive Payment (DSRIP) Program

Pass & Ongoing

1

Save & Return Print		Achievement Value (AV) Scorecard DY3, Q2 July 1, 2017 - September 30, 2017 (Payment Quarter) Leatherstocking Collaborative Health Partners - Project 3.d.iii
		P4R Measure DY3Q2

P4R Measure DY3Q2



Print

Achievement Value (AV) Scorecard DY3, Q2 July 1, 2017 - September 30, 2017 (Payment Quarter)

Leatherstocking Collaborative Health Partners - Project 3.g.i

Project Snapshot								
Project Domain	Clinical Improvement Projects (Domain 3)							
Project ID	3.g.i							
Project Title	Integration of palliative care into the PCMH model							

Payment Snapshot	
DY3, Q2 Payment Earned	\$ 278,390
DY3, Q2 Payment Earned	\$ 241,271

		3.g.i Scores	heet											
Domain	Component	Review Status	AVs Available	Net AVs Awarded	Percentage AV	Domain Funding % (DY3)	Domain Funding % (DY3, Q2)	Payment Available (\$)	Net Payment Earned (\$)					
	Domain 1 Organizational	Complete	5.00	5.00	100%	40%								
Domain 1	Project Implementation Speed	N/A	0.00	0.00	0%		80%	222,712	185,593					
	Patient Engagement Speed	Complete	1.00	0.00	0%									
	Domain 1 Subtotal		6.00	5.00	83%	40%	80%	222,712	185,593					
Domain 3	Domain 3 Pay for Reporting (P4R)	Complete	5.00	5.00	100%	10%	20%	55,678	55,678					
Domain 5	Domain 3 Pay for Performance (P4P)	N/A	N/A	N/A	N/A	50%	0%	-	-					
	Domain 2 Subtotal			5.00	100%	60%	20%	55,678	55,678					
Total Complete			11.00	10.00	91%	100%	100%	278,390	241,271					

Total Project 3.g.i AVs Awarded: 10 out of 11

Hide Reviewer Comments

	Domain 1 Project Milestones Project 3.g.i									
AV Driving	Project Requirement and Metric/Deliverable	Required Due Date	Committed Due Date	Milestone Status	Reviewer Status	AVs Awarded				
	Module 1 - Major risks to implementation and mitigation strategies	Ongoing	N/A	In Process	Pass & Ongoing	N/A				



Print			3		.,				
Enter Reviewer Comment									
Module 2 - Project Implementation Speed	Ongoing	N/A	In Process	Pass & Ongoing	0.00				
Enter Reviewer Comment									
Module 3 - Patient Engagement Speed	Ongoing	N/A	In Process	Fail	0				
Enter Reviewer Comment									
Total									

	Domain 1 Project Prescribed Milestones Project 3.g.i								
AV Driving	Project Requirement and Metric/Deliverable		Committed Due Date	Milestone Status	Reviewer Status	AVs Awarded			
	1. Integrate Palliative Care into appropriate participating PCPs that have, or will have, achieved NCQA PCMH and/or APCM certification.			In Process	Pass & Ongoing	N/A			
	Develop partnerships with community and provider resources including Hospice to bring the palliative care supports and services into	3/31/2017	3/31/2017	Completed	Pass & Complete	N/A			
	3. Develop and adopt clinical guidelines agreed to by all partners including services and eligibility.	3/31/2017	3/31/2017	Completed	Pass & Complete	N/A			
	4. Engage staff in trainings to increase role-appropriate competence in palliative care skills and protocols developed by the PPS.	3/31/2017	3/31/2017	Completed	Pass & Complete	N/A			



Print		Leatherst	ocking Collab	orative Health Partners - I	Project 3.g.i
5. Engage with Medicaid Managed Care to address coverage of services.			In Process	Pass & Ongoing	N/A
6. Use EHRs or other IT platforms to track all patients engaged in this project.	3/31/2017	3/31/2017	Completed	Pass & Complete	N/A
Total					0.00

	Domain 3 Pay for Performance and Pay for Reporting Project 3.g.i (all Milestones are P4R in DY2)								
AV Driving	Measure	Reviewer Status	AVs Awarded						
	Percentage of members who remained stable or demonstrated improvement in pain	Pass & Ongoing	1						
	Advanced Directives – Talked about Appointing for Health Decisions	Pass & Ongoing	1						
	Percentage of members whose pain was not controlled ±	Pass & Ongoing	1						
	Depressive feelings - percentage of members who experienced some depression feeling ±	Pass & Ongoing	1						
	Percentage of members who had severe or more intense daily pain ±	Pass & Ongoing	1						



Save & Return

Achievement Value (AV) Scorecard DY3, Q2 July 1, 2017 - September 30, 2017 (Payment Quarter)

Leatherstocking Collaborative Health Partners - Project 3.g.i

Print

Total 5.00



Print

Achievement Value (AV) Scorecard DY3, Q2 July 1, 2017 - September 30, 2017 (Payment Quarter)

Leatherstocking Collaborative Health Partners - Project 4.a.iii

	Project Snapshot					
Project Domain Domain 4: Population-wide Projects: New York'						
Project ID	4.a.iii					
Project Title	Strengthen Mental Health and Substance Abuse Infrastructure Across Systems					

Payment Snapshot	
DY3, Q2 Payment Earned	\$ 556,073
DY3, Q2 Payment Earned	\$ 556,073

	4.a.iii Scoresheet								
Domain	Component	Review Status	AVs Available	Net AVs Awarded	Percentage AV	Domain Funding % (DY3)	Domain Funding % (DY3, Q2)	Payment Available (\$)	Net Payment Earned (\$)
	Domain 1 Organizational	Complete	5.00	5.00	100%	40%	40%	222,429	222,429
Domain 1	Project Implementation Speed	N/A	0.00	0.00	0%				
	Patient Engagement Speed	N/A	0.00	0.00	0%				
	Domain 1 Subtotal		5.00	5.00	100%	40%	40%	222,429	222,429
Domain 4	Domain 4 Pay for Reporting (P4R)	Complete	11.00	11.00	100%	60%	60%	333,644	333,644
Domain 4	Domain 4 Pay for Performance (P4P)	N/A	N/A	N/A	N/A	0%	0%	-	-
Domain 4 Subtotal		11.00	11.00	100%	60%	60%	333,644	333,644	
	Total	Complete	16.00	16.00	100%	100%	100%	556,073	556,073

Total Project 4.a.iii AVs Awarded: 16 out of 16

Hide Reviewer Comments

	Domain 4 Pay for Performance and Pay for Reporting Project 4.a.iii (all Milestones are P4R in DY2)					
AV Driving	Measure	Reviewer Status	AVs Awarded			
	Age-adjusted preventable hospitalizations rate per 10,000 - Aged 18+ years – Ratio of Hispanics to White non-Hispanics	Pass & Ongoing	1			



Save & Return

Print

Trine		
Enter Reviewer Comment		
Age-adjusted suicide death rate per 100,000	Pass & Ongoing	1
Enter Reviewer Comment		
Percentage of adults with health insurance - Aged 18- 64 years	Pass & Ongoing	1
Enter Reviewer Comment		
Percentage of premature death (before age 65 years)	Pass & Ongoing	1
Enter Reviewer Comment		
Percentage of premature death (before age 65 years) – Ratio of Black non-Hispanics to White non-Hispanics	Pass & Ongoing	1
Enter Reviewer Comment		
Percentage of premature death (before age 65 years) – Ratio of Hispanics to White non-Hispanics	Pass & Ongoing	1
Enter Reviewer Comment		
Age-adjusted percentage of adult binge drinking during the past month	Pass & Ongoing	1
Enter Reviewer Comment		
Age-adjusted percentage of adults who have a regular health care provider - Aged 18+ years	Pass & Ongoing	1
Enter Reviewer Comment		



Save & Return

Achievement Value (AV) Scorecard DY3, Q2 July 1, 2017 - September 30, 2017 (Payment Quarter)

Leatherstocking Collaborative Health Partners - Project 4.a.iii

Print

Age-adjusted percentage of adults with poor mental health for 14 or more days in the last month	Pass & Ongoing	1
Enter Reviewer Comment		
Age-adjusted preventable hospitalizations rate per 10,000 - Aged 18+ years	Pass & Ongoing	1
Enter Reviewer Comment		
Age-adjusted preventable hospitalizations rate per 10,000 - Aged 18+ years – Ratio of Black non-Hispanics to White non-Hispanics	Pass & Ongoing	1
Enter Reviewer Comment		
Total		11.00



Print

Achievement Value (AV) Scorecard DY3, Q2 July 1, 2017 - September 30, 2017 (Payment Quarter)

Leatherstocking Collaborative Health Partners - Project 4.b.i

Project Snapshot					
Project Domain Domain 4: Population-wide Projects: New York's					
Project ID 4.b.i					
	Promote Tobacco Use Cessation, especially among				
Project Title	low SES populations and those with poor mental				
	health				

Payment Snapshot	
DY3, Q2 Payment Earned	\$ 639,484
DY3, Q2 Payment Earned	\$ 639,484

Domain	Component	Review Status	AVs Available	Net AVs Awarded	Percentage AV	Domain Funding % (DY3)	Domain Funding % (DY3, Q2)	Payment Available (\$)	Net Payment Earned (\$)
	Domain 1 Organizational	Complete	5.00	5.00	100%	40%		255,794	255,794
Domain 1	Project Implementation Speed	N/A	0.00	0.00	0%		40% 40%		
	Patient Engagement Speed	N/A	0.00	0.00	0%				
	Domain 1 Subtotal		5.00	5.00	100%	40%	40%	255,794	255,794
Domain 4	Domain 4 Pay for Reporting (P4R)	Complete	17.00	17.00	100%	60%	60%	383,690	383,690
Domain 4	Domain 4 Pay for Performance (P4P)	N/A	N/A	N/A	N/A	0%	0%	-	-
Domain 4 Subtotal		17.00	17.00	100%	60%	60%	383,690	383,690	
	Total	Complete	22.00	22.00	100%	100%	100%	639,484	639,484

Total Project 4.b.i AVs Awarded: 22 out of 22

Hide Reviewer Comments

Domain 4 Pay for Performance and Pay for Reporting Project 4.b.i (all Milestones are P4R in DY2)					
AV Driving	Measure	Reviewer Status	AVs Awarded		
	Percentage of premature death (before age 65 years)	Pass & Ongoing	1		



	Print Print				
	Enter Reviewer Comment				
	Percentage of premature death (before age 65 years) – Ratio of Black non-Hispanics to White non-Hispanics	Pass & Ongoing	1		
	Enter Reviewer Comment				
	Percentage of premature death (before age 65 years) – Ratio of Hispanics to White non-Hispanics	Pass & Ongoing	1		
	Enter Reviewer Comment				
	Age-adjusted preventable hospitalizations rate per 10,000 - Aged 18+ years	Pass & Ongoing	1		
	Enter Reviewer Comment				
	Age-adjusted preventable hospitalizations rate per 10,000 - Aged 18+ years – Ratio of Black non-Hispanics to White non-Hispanics	Pass & Ongoing	1		
	Enter Reviewer Comment				
	Age-adjusted preventable hospitalizations rate per 10,000 - Aged 18+ years – Ratio of Hispanics to White non-Hispanics	Pass & Ongoing	1		
	Enter Reviewer Comment				
	Percentage of adults with health insurance - Aged 18- 64 years	Pass & Ongoing	1		
	Enter Reviewer Comment				
	Age-adjusted percentage of adults who have a regular health care provider - Aged 18+ years	Pass & Ongoing	1		
	Enter Reviewer Comment				



Print

•	Percentage of adults who are obese	Pass & Ongoing	1
	Enter Reviewer Comment		
	Percentage of children and adolescents who are obese	Pass & Ongoing	1
	Enter Reviewer Comment		
	Percentage of cigarette smoking among adults	Pass & Ongoing	1
	Enter Reviewer Comment		
	Percentage of adults who receive a colorectal cancer screening based on the most recent guidelines - Aged 50-75 years	Pass & Ongoing	1
	Enter Reviewer Comment		
	Asthma emergency department visit rate per 10,000	Pass & Ongoing	1
	Enter Reviewer Comment		
	Asthma emergency department visit rate per 10,000 - Aged 0-4 years	Pass & Ongoing	1
	Enter Reviewer Comment		
•	Age-adjusted heart attack hospitalization rate per 10,000	Pass & Ongoing	1
	Enter Reviewer Comment		
	Rate of hospitalizations for short-term complications of diabetes per 10,000 - Aged 6- 17 years	Pass & Ongoing	1



Save & Return Achievement Value (AV) Scorecard DY3, Q2 July 1, 2017 - September 30, 2017 (Payment Quarter) Leatherstocking Collaborative Health Partners - Project 4.b.i					
	Enter Reviewer Comment				
•	Rate of hospitalizations for short-term complications of diabetes per 10,000 – Aged 18+ years	Pass & Ongoing	1		
	Enter Reviewer Comment				
Total					