

## Achievement Value (AV) Scorecard

Finger Lakes Performing Provider Systems, Inc.

General Instructions										
Step	Description/Link	Image								
1. Enable Content	Click "Enable Content" at the top of the screen to enable macros.	<b>SECURITY WARNING Macros have been disabled.</b> Enable Content								
2. Review AV Scorecard Overview	The AV scorecard Overview is a summary of the report	Click to Access AV Scorecard Overview								

	Functionality	
Step	Description/Link	Image
1. Print	All tabs include a print button in the upper left hand corner. The AV Scorecard Overview tab also includes a "Print All" button which will print all relevany reports.	Print All
2. Access Detailed Project Reports and return to AV Scorecard Overview	The AV Scorecard Overview tab is the landing page from which detailed project reports can be viewed. From the AV Scorecard Overview" click the relevant project button to access the project tab. From the project tab click "Save and Return" to access the AV Scorecard Overview	Project Link (fick on the purgle finite below to access each biofiddual project report) Domain 1= Organizational (Adl ProjectL) Adv Adjustmentos (Column 1) 2 + a 2 +
3. Show or Hide reviewer comments	Each project tab includes a Show/Hide Reviewer Comments button on the left hand side of the screen. Click "Show Reviewer Comments" to show comments and "Hide Reviewer Comments" to hide comments.	Hide Reviewer Comments



> Achievement Value (AV) Scorecard Finger Lakes Performing Provider Systems, Inc.

PPS Information								
Quarter	DY3, Q2 July 1, 2017 - September 30, 2017 (Payment Quarter)							
PPS	Finger Lakes Performing Provider Systems, Inc.							
PPS Number	9							

A	chievement V	/alue (AV) Sco	recard Summa	ary				
Project Link (click on the purple link below to access		AV [	Data		Payment Data			
each individual project report)	AVs Available	AVs Awarded	AV Adjustment	Net AVs Awarded	DY2 Q4 Payment Available	DY2 Q4 Payment Earned		
Domain I Organizational (All Projects)	5.00	5.00	0.00	5.00		nds are embedded oject's payment		
2.a.i	20.00	20.00	0.00	20.00	\$ 5,185,857	\$ 5,185,857		
2.b.iii	21.00	21.00	0.00	21.00	\$ 3,809,906	\$ 3,809,906		
2.b.iv	21.00	21.00	0.00	21.00	\$ 3,622,223	\$ 3,622,223		
2.b.vi	21.00	21.00	0.00	21.00	\$ 4,352,415	\$ 4,352,415		
2.d.i	10.00	10.00	0.00	10.00	\$ 3,193,758	\$ 3,193,758		
3.a.i	16.00	9.00	0.00	9.00	\$ 6,749,376	\$ 3,768,402		
3.a.ii	16.00	10.00	0.00	10.00	\$ 6,354,840	\$ 3,971,775		
3.a.v	10.00	9.00	0.00	9.00	\$ 7,408,367	\$ 5,556,275		
3.f.i	13.00	13.00	0.00	13.00	\$ 5,926,693	\$ 5,926,693		

Print Summary Print All

NEW YORK STATE Department of Health Redesign Team			Delivery			-	ment of Health DSRIP) Program
Print Summary Print All				Finger Lai	Achievement Vo Performing Pro		(AV) Scorecard r Systems, Inc.
4.a.iii	16.00	16.00	0.00	16.00	\$ 3,704,183	\$	3,704,183
4.b.ii	22.00	22.00	0.00	22.00	\$ 3,148,556	\$	3,148,556
AV Adjustments (Column F)							
Total	186.00	172.00	0.00	172.00	\$ 53,456,175	\$	46,240,043



Print

New York State Department of Health Delivery System Reform Incentive Payment (DSRIP) Program

Achievement Value (AV) Scorecard DY3, Q2 July 1, 2017 - September 30, 2017 (Payment Finger Lakes Performing Provider Systems, Inc. - Domain 1 Organizational AVs

D	Domain I Organizational Scoresheet										
Domain I Organizational	Review Status	AVs Available	AVs Awarded	Adjustments	Net AVs	AV					
Workforce Strategy	Complete	1.00	1.00	0.00	1.00	100%					
Section 01 - Budget	Complete	1.00	1.00	0.00	1.00	100%					
Section 02 - Governance	Complete	1.00	1.00	0.00	1.00	100%					
Section 03 - Financial Sustainability	Complete	1.00	1.00	0.00	1.00	100%					
Section 04 - Cultural Competency & Health Literacy	Complete	1.00	1.00	0.00	1.00	100%					
Section 05 - IT Systems and Processes	Complete	N/A	N/A	N/A	N/A	N/A					
Section 06 - Performance Reporting	Complete	N/A	N/A	N/A	N/A	N/A					
Section 07 - Practitioner Engagement	Complete	N/A	N/A	N/A	N/A	N/A					
Section 08 - Population Health Management	Complete	N/A	N/A	N/A	N/A	N/A					
Section 09 - Clinical Integration	Complete	N/A	N/A	N/A	N/A	N/A					
Section 10 - General Project Reporting	Complete	N/A	N/A	N/A	N/A	N/A					
Total	Complete	5.00	5.00	0.00	5.00	100%					

Net Organizational AVs Awarded: 5 out of 5

Hide Reviewer Comments

			Workforce S	Strategy			
Process Measure	AV Driving	Milestone	Required Due Date	Committed Due Date	Milestone Status	Reviewer Status	AV Awar
Workforce Strategy Budget Updates		Workforce Strategy Spending (Baseline)	Ongoing	N/A	Completed	Pass & Complete	



S	ave & Re	eturn				2 July 1, 2017 - September 30,
A	Print		Fi	nger Lakes Perj	forming Provide	r Systems, Inc Domain 1 Orge
		<ol> <li>Define target workforce state (in line with DSRIP program's goals)</li> </ol>	N/A	N/A	In Process	Pass & Ongoing
		<ol> <li>Create a workforce transition roadmap for achieving defined target workforce</li> </ol>	N/A	N/A	In Process	Pass & Ongoing
Additional Workforce		3. Perform detailed gap analysis between current state assessment of workforce and projected future state	N/A	N/A	In Process	Pass & Ongoing
Strategy Budget					1	
Updates (non AV-		<ol> <li>Produce a compensation and benefit analysis, covering impacts on both</li> </ol>				
driving)		retrained and redeployed staff, as well as new hires, particularly focusing on full and	6/30/2016	N/A	Completed	Pass & Complete
		partial placements				
			12/21/2010	NI / A	Completed	Dass & Complete
		5. Develop training strategy	12/31/2016	N/A	Completed	Pass & Complete
		Major Risks to Implementation & Risk Mitigation Strategies	N/A	N/A	In Process	Pass & Ongoing



Sa	ve & R	eturn				2 July 1, 2017 - September 30,				
	Print		Finger Lakes Performing Provider Systems, Inc Domain 1 Or							
	•	Major Dependencies on Organizational Workstreams	N/A	N/A	In Process	Pass & Ongoing				
litional	•	Roles and Responsibilities	N/A	N/A	In Process	Pass & Ongoing				
rkforce ategy bic Areas	•	Key Stakeholders	N/A	N/A	In Process	Pass & Ongoing				
	•	IT Expectations	N/A	N/A	In Process	Pass & Ongoing				
	•	Progress Reporting	N/A	N/A	In Process	Pass & Ongoing				
			Total							

Section 01 Budget **Required Due Committed Due** Process AV Milestone **Reviewer Status** AV Awarded Milestone Measure Driving Date Date Status Pass & Complete Module 1.1 - PPS Budget Report (Baseline) Ongoing N/A Completed



Save & Return Print Achievement Value (AV) Scorecard DY3, Q2 July 1, 2017 - September 30, 2017 (Payment Finger Lakes Performing Provider Systems, Inc. - Domain 1 Organizational AVs

	Module 1.2 - PPS Budget Report (Quarterly	Ongoing	N/A	In Process	Pass & Ongoing	
Quarterly Project						
Reports, Project	Module 1.3 - PPS Flow of Funds (Baseline)	Ongoing	N/A	Completed	Pass & Complete	1
Budget and Flow of						
Funds	Module 1.4 - PPS Flow of Funds (Quarterly)	Ongoing	N/A	In Process	Pass & Ongoing	
	Quarterly Progress Reports	N/A	N/A	In Process	Pass & Ongoing	
		Total				1

			Section 02 G	overnance			
Process Measure	AV Driving	Milestone	Required Due Date	Committed Due Date	Milestone Status	Reviewer Status	AV Awarded
		1. Finalize governance structure and sub- committee structure	9/30/2015	N/A	Completed	Pass & Complete	
		2. Establish a clinical governance					
Governance		structure, including clinical quality	12/31/2015	N/A	Completed	Pass & Complete	
Structure		committees for each DSRIP project					



Save & Return	
Print	

Achievement Value (AV) Scorecard DY3, Q2 July 1, 2017 - September 30, 2017 (Payment Finger Lakes Performing Provider Systems, Inc. - Domain 1 Organizational AVs

Updates							1
		3. Finalize bylaws and policies or Committee Guidelines where applicable	9/30/2015	N/A	Completed	Pass & Complete	
Governance Process		4. Establish governance structure reporting and monitoring processes	12/31/2015	N/A	Completed	Pass & Complete	
Update							
	•	5. Finalize community engagement plan, including communications with the public and non-provider organizations (e.g. schools, churches, homeless services,	N/A	N/A	Completed	Pass & Complete	
				-			
		6. Finalize partnership agreements or contracts with CBOs	N/A	N/A	Completed	Pass & Complete	
Additional							
Governance Milestones (non AV- driving)	•	<ul> <li>Finalize agency coordination plan</li> <li>aimed at engaging appropriate public</li> <li>sector agencies at state and local levels</li> <li>(e.g. local departments of health and</li> </ul>	N/A	N/A	Completed	Pass & Complete	N/A
unving)							
		8. Finalize workforce communication and engagement plan	N/A	N/A	Completed	Pass & Complete	



Save & Return

New York State Department of Health Delivery System Reform Incentive Payment (DSRIP) Program

Print 9. Inclusion of CBOs in PPS Pass & Complete N/A N/A Completed Implementation Major Risks to Implementation & Risk N/A N/A Pass & Ongoing In Process Mitigation Strategies Major Dependencies on Organizational N/A N/A Pass & Ongoing In Process Workstreams Roles and Responsibilities N/A N/A Pass & Ongoing In Process Additional Governance N/A Key Stakeholders N/A Topic Areas N/A In Process Pass & Ongoing IT Expectations N/A N/A Pass & Ongoing In Process Pass & Ongoing N/A N/A Progress Reporting In Process Total 1

Achievement Value (AV) Scorecard DY3, Q2 July 1, 2017 - September 30, 2017 (Payment Finger Lakes Performing Provider Systems, Inc. - Domain 1 Organizational AVs

Section 03 Financial Sustainability



### Save & Return

Print

Achievement Value (AV) Scorecard DY3, Q2 July 1, 2017 - September 30, 2017 (Payment Finger Lakes Performing Provider Systems, Inc. - Domain 1 Organizational AVs

Process Measure	AV Driving	Milestone	Required Due Date	Committed Due Date	Milestone Status	Reviewer Status	AV Awarded
		1. Finalize PPS finance structure, including reporting structure	12/31/2015	N/A	Completed	Pass & Complete	
		2. Perform network financial health current state assessment and develop financial sustainability strategy to address key issues.	3/31/2016	N/A	Completed	Pass & Complete	
Financial							
Stability Update		<ol> <li>Finalize Compliance Plan consistent with New York State Social Services Law</li> <li>363-d</li> </ol>	12/31/2015	N/A	Completed	Pass & Complete	1
		4. Develop a Value Based Needs Assessment "VNA"	3/31/2017	N/A	Completed	Pass & Complete	
		Major Risks to Implementation & Risk Mitigation Strategies	N/A	N/A	In Process	Pass & Ongoing	
		Major Dependencies on Organizational Workstreams	N/A	N/A	In Process	Pass & Ongoing	

Achievement Value (AV) Scorecard DY3, Q2 July 1, 2017 - September 30, 2017 (Payment

Achievement Value (AV) Scorecard DY3, Q2 July 1, 2017 - September 30, 2017 (Payment Finger Lakes Performing Provider Systems, Inc. - Domain 1 Organizational AVs

	Roles and Responsibilities	N/A	N/A	In Process	Pass & Ongoing	
Additional Financial						N/A
Stability Topic Areas	Key Stakeholders	N/A	N/A	In Process	Pass & Ongoing	N/A
	IT Expectations	N/A	N/A	In Process	Pass & Ongoing	
	Progress Reporting	N/A	N/A	In Process	Pass & Ongoing	
		Total				1

		Section 04	Cultural Compe	tency & Health	Literacy		
Process Measure	AV Driving	Milestone	Required Due Date	Committed Due Date	Milestone Status	Reviewer Status	AV Awarded
		<ol> <li>Finalize cultural competency / health literacy strategy.</li> </ol>	12/31/2015	N/A	Completed	Pass & Complete	
Cultural Competency /Health Literacy	•	2. Develop a training strategy focused on addressing the drivers of health disparities (beyond the availability of language- appropriate material).	6/30/2016	N/A	Completed	Pass & Complete	1



Save & Return

Print



Achievement Value (AV) Scorecard DY3, Q2 July 1, 2017 - September 30, 2017 (Payment Finger Lakes Performing Provider Systems, Inc. - Domain 1 Organizational AVs

	Major Risks to Implementation & Risk Mitigation Strategies	N/A	N/A	In Process	Pass & Ongoing	
	Major Dependencies on Organizational Workstreams	N/A	N/A	In Process	Pass & Ongoing	
_						
Additional	Roles and Responsibilities	N/A	N/A	In Process	Pass & Ongoing	
Cultural Competency						N/A
/Health Literacy	Key Stakeholders	N/A	N/A	In Process	Pass & Ongoing	.,,
Topic Areas						
	IT Expectations	N/A	N/A	In Process	Pass & Ongoing	
-						
	Progress Reporting	N/A	N/A	In Process	Pass & Ongoing	
		Total				1

		Sec	tion 05 IT Syster	ns and Processe	s		
Process Measure	AV Driving	Milestone	Required Due Date	Committed Due Date	Milestone Status	Reviewer Status	AV Awarded

Save & Return

Print



Sa	ave & Re	eturn				2 July 1, 2017 - September 30, 2	
	Print		Fi	nger Lakes Perf	forming Provide	r Systems, Inc Domain 1 Orga	inizational AVs
	•	1. Perform current state assessment of IT capabilities across network, identifying any critical gaps, including readiness for data sharing and the implementation of interoperable IT platform(s).	6/30/2016	N/A	Complete	Pass & Complete	
	•	2. Develop an IT Change Management Strategy.	6/30/2016	N/A	Complete	Pass & Complete	
IT Systems and Processes	•	3. Develop roadmap to achieving clinical data sharing and interoperable systems across PPS network	N/A	N/A	In Process	Pass & Ongoing	N/A
		4. Develop a specific plan for engaging attributed members in Qualifying Entities	N/A	N/A	In Process	Pass & Ongoing	
		5. Develop a data security and confidentiality plan.	9/30/2016	N/A	Complete	Pass & Complete	
		Major Risks to Implementation & Risk Mitigation Strategies	N/A	N/A	In Process	Pass & Ongoing	
		Major Dependencies on Organizational Workstreams	N/A	N/A	In Process	Pass & Ongoing	



Save & Return

New York State Department of Health Delivery System Reform Incentive Payment (DSRIP) Program

	Print			<u> </u>	5	
Additional	-					
IT Systems and		Roles and Responsibilities	N/A	N/A	In Process	Pass & Ongoing
Processes Topic Areas						
Topic Aleas		Key Stakeholders	N/A	N/A	In Process	Pass & Ongoing
		Progress Reporting	N/A	N/A	In Process	Pass & Ongoing
			Total			

		Sec	tion 06 Perform	nance Reporting			
Process Measure	AV Driving	Milestone	Required Due Date	Committed Due Date	Milestone Status	Reviewer Status	AV Awarded
		<ol> <li>Establish reporting structure for PPS- wide performance reporting and communication.</li> </ol>	N/A	N/A	In Process	Pass & Ongoing	N/A
Performanc e Reporting	•	2. Develop training program for organizations and individuals throughout the network, focused on clinical quality and performance reporting.	N/A	N/A	In Process	Pass & Ongoing	N/A

Achievement Value (AV) Scorecard DY3, Q2 July 1, 2017 - September 30, 2017 (Payment Finger Lakes Performing Provider Systems, Inc. - Domain 1 Organizational AVs



Achievement Value (AV) Scorecard DY3, Q2 July 1, 2017 - September 30, 2017 (Payment Finger Lakes Performing Provider Systems, Inc. - Domain 1 Organizational AVs

		Total				0
	Progress Reporting	N/A	N/A	In Process	Pass & Ongoing	
	IT Expectations	N/A	N/A	In Process	Pass & Ongoing	
e Reporting Topic Areas	Key Stakeholders	N/A	N/A	In Process	Pass & Ongoing	N/A
Additional Performanc						N/A
	Roles and Responsibilities	N/A	N/A	In Process	Pass & Ongoing	
	Major Dependencies on Organizational Workstreams	N/A	N/A	In Process	Pass & Ongoing	
	Major Risks to Implementation & Risk Mitigation Strategies	N/A	N/A	In Process	Pass & Ongoing	

Section 07 Practitioner Engagement **Required Due** AV **Committed Due** Process Milestone Milestone **Reviewer Status** AV Awarded Driving Date Measure Date Status 1. Develop Practitioners communication Pass & Ongoing N/A N/A In Process and engagement plan.

Save & Return


Print



#### Print 2. Develop training / education plan Practitioner N/A targeting practioners and other Engagement professional groups, designed to educate N/A N/A In Process Pass & Ongoing them about the DSRIP program and your PPS-specific quality improvement agenda. Major Risks to Implementation & Risk N/A N/A Pass & Ongoing In Process Mitigation Strategies Major Dependencies on Organizational N/A Pass & Ongoing N/A In Process Workstreams **Roles and Responsibilities** N/A N/A In Process Pass & Ongoing Additional Practitioner N/A Engagement Key Stakeholders N/A N/A Pass & Ongoing In Process Topic Areas N/A Pass & Ongoing **IT Expectations** N/A In Process Pass & Ongoing Progress Reporting N/A N/A In Process

Save & Return

Achievement Value (AV) Scorecard DY3, Q2 July 1, 2017 - September 30, 2017 (Payment Finger Lakes Performing Provider Systems, Inc. - Domain 1 Organizational AVs



Section 08 Population Health Management							
Process Measure	AV Driving	Milestone	Required Due Date	Committed Due Date	Milestone Status	Reviewer Status	AV Awarde
		<ol> <li>Develop population health management roadmap.</li> </ol>	N/A	N/A	In Process	Pass & Ongoing	N/A
Population							
Health		2. Finalize PPS-wide bed reduction plan.	N/A	N/A	In Process	Pass & Ongoing	N/A
							N/A
		Major Risks to Implementation & Risk Mitigation Strategies	N/A	N/A	In Process	Pass & Ongoing	
		Major Dependencies on Organizational Workstreams	N/A	N/A	In Process	Pass & Ongoing	
		Roles and Responsibilities	N/A	N/A	In Process	Pass & Ongoing	
Additional Population							N/A
Health Topic Areas		Key Stakeholders	N/A	N/A	In Process	Pass & Ongoing	



Achievement Value (AV) Scorecard DY3, Q2 July 1, 2017 - September 30, 2017 (Payment

Finger Lakes Performing Provider Systems, Inc. - Domain 1 Organizational AVs

ІТ	Expectations	N/A	N/A	In Process	Pass & Ongoing
Pr	rogress Reporting	N/A	N/A	In Process	Pass & Ongoing
		Total			

Section 09 Clinical Integration Process AV **Required Due Committed Due** Milestone Milestone **Reviewer Status** AV Awarded Measure Driving Date Date Status 1. Perform a clinical integration 'needs 12/31/2016 Pass & Complete N/A Complete assessment'. N/A Clinical Integration 2. Develop a Clinical Integration strategy. 3/31/2017 N/A Complete Pass & Complete N/A Major Risks to Implementation & Risk N/A N/A Pass & Ongoing In Process Mitigation Strategies Major Dependencies on Organizational N/A Pass & Ongoing N/A In Process Workstreams Roles and Responsibilities N/A N/A In Process Pass & Ongoing

Save & Return

Print



S	ave & Re	turn				2 July 1, 2017 - September 30, 2	
	Print		Fi	nger Lakes Perf	orming Provide	r Systems, Inc Domain 1 Orga	nizational AVs
Additional Clinical							N/A
Integration Topic Areas		Key Stakeholders	N/A	N/A	In Process	Pass & Ongoing	
		IT Expectations	N/A	N/A	In Process	Pass & Ongoing	
		Progress Reporting	N/A	N/A	In Process	Pass & Ongoing	
			Total				0





AV Adjustment Scoresheet										
	AV/s Dor	AVs Per Projects		Total AVs Awarded		Adjusted	Net AVs Awarded			
Adjustment	Project			Net	Percentage		Net	Percentage AV		
		Selected	Available	Awarded	AV	Avs	Awarded	Percentage AV		
Organizational Adjustments (applied to all projects)	5.00	11.00	55.00	55.00	100%	0.00	55.00	100%		
Project Adjustments (applied to one project only)	Various	11.00	131.00	117.00	89%	0.00	117.00	89%		
Total			186.00	172.00	92%	0.00	172.00	92%		

Hid	e Reviewer Comments	Organizational	Project Adjustments						
	No AV Adjustments								
	Please note that there are no AV adjustments for Finger Lakes Performing Provider Systems, Inc. in DY2, Q1								
	·								



Save & Return Print Achievement Value (AV) Scorecard DY3, Q2 July 1, 2017 - September 30, 2017 (Payment Quarter) Finger Lakes Performing Provider Systems, Inc. - Project 2.a.i

	Project Snapshot							
<b>Project Domain</b>	System Transformation Projects (Domain 2)							
Project ID 2.a.i								
	Create an Integrated Delivery System focused on							
Project Title	Evidence Based Medicine and Population Health							
	Management							

Payment Snapshot	
DY3, Q2 Payment Available	\$ 5,185,857
DY3, Q2 Payment Earned	\$ 5,185,857

			2.a.i Scores	heet					
Domain	Component	Review Status	AVs Available	Net AVs Awarded	Percentage AV	Domain Funding % (DY3)	Domain Funding % (DY3, Q2)	Payment Available (\$)	Net Payment Earned (\$)
	Domain 1 Organizational	Complete	5.00	5.00	100%		80%		
Domain 1	Project Implementation Speed	N/A	0.00	0.00	0%	40%		4,148,685	4,148,685.35
	Patient Engagement Speed	N/A	0.00	0.00	0%				
	Domain 1 Subtotal		5.00	5.00	100%	40%	80%	4,148,685	4,148,685
Domain 2	Domain 2 Pay for Reporting (P4R)	Complete	15.00	15.00	100%	10%	20%	1,037,171	1,037,171.34
Domain 2	Domain 2 Pay for Performance (P4P	N/A	N/A	N/A	N/A	50%	0%	-	-
	Domain 2 Subtotal		15.00	15.00	100%	60%	20%	1,037,171	1,037,171
	Total	Complete	20.00	20.00	100%	100%	100%	5,185,857	5,185,857

Total Project 2.a.i AVs Awarded: 20 out of 20

### Hide Reviewer Comments

	Domain 1 Project Milestones Project 2.a.i								
AV Driving	Project Requirement and Metric/Deliverable	Required Due Date	Committed Due Date	Milestone Status	Reviewer Status	AVs Awarded			
	Module 1 - Major risks to implementation and mitigation strategies	Ongoing	N/A		Pass & Ongoing	N/A			
	Enter Reviewer Comment								



# Save & Return Print

•	Module 2 - Project Implementation Speed	Ongoing	N/A	In Process	Pass & Ongoing	0.00
	Enter Reviewer Comment					
	Total					0.00

	Domain 1 Project Prescribed M	lilestones P	roject 2.a.i						
AV Driving	Project Requirement and Metric/Deliverable	Required Due Date	Committed Due Date	Milestone Status	Reviewer Status	AVs Awarded			
•	1. All PPS providers must be included in the Integrated Delivery System. The IDS should include all medical, behavioral, post-acute, long-term care, and community-based service providers within the PPS network; additionally, the IDS structure must include payers and social service organizations, as necessary to support its strategy.			In Process	Pass & Ongoing	N/A			
	Enter Revie	wer Commer	nt						
	2. Utilize partnering HH and ACO population health management systems and capabilities to implement the PPS' strategy towards evolving into an IDS.	3/31/2017	3/31/2017	In Process	Pass & Complete	N/A			
	Enter Reviewer Comment								
	3. Ensure patients receive appropriate health care and community support, including medical and behavioral health, post-acute care, long term care and public health services.	3/31/2017	3/31/2017	In Process	Pass & Complete	N/A			
	Enter Reviewer Comment								
	4. Ensure that all PPS safety net providers are actively sharing EHR systems with local health information exchange/RHIO/SHIN-NY and sharing health information among clinical partners, including directed exchange (secure messaging), alerts and patient record look up, by the end of Demonstration Year (DY) 3.			In Process	Pass & Ongoing	N/A			



# Save & Return Print

	Enter Revie	wer Commer	nt						
	5. Ensure that EHR systems used by participating safety net providers meet Meaningful Use and PCMH Level 3 standards and/or APCM by the end of Demonstration Year 3.			In Process	Pass & Ongoing	N/A			
	Enter Revie	wer Commer	nt						
	6. Perform population health management by actively using EHRs and other IT platforms, including use of targeted patient registries, for all participating safety net providers.			In Process	Pass & Ongoing	N/A			
	Enter Revie	wer Commer	nt						
	7. Achieve 2014 Level 3 PCMH primary care certification and/or meet state-determined criteria for Advanced Primary Care Models for all participating PCPs, expand access to primary care providers, and meet EHR Meaningful Use standards by the end of DY 3.			In Process	Pass & Ongoing	N/A			
	Enter Reviewer Comment								
	8. Contract with Medicaid Managed Care Organizations and other payers, as appropriate, as an integrated system and establish value-based payment arrangements.			In Process	Pass & Ongoing	N/A			
	Enter Revie	wer Commer	nt						
	9. Establish monthly meetings with Medicaid MCOs to discuss utilization trends, performance issues, and payment reform.	3/31/2017	3/31/2017	In Process	Pass & Complete	N/A			
Enter Reviewer Comment									
	10. Re-enforce the transition towards value-based payment reform by aligning provider compensation to patient outcomes.			In Process	Pass & Ongoing	N/A			
	Enter Revie	wer Commer	nt						



# Save & Return Print

11. Engage patients in the integrated delivery system through outreach and navigation activities, leveraging community health workers, peers, and culturally competent community-based organizations, as		In Process	Pass & Ongoing	N/A
Enter Reviewer C	omment			
Total				0.00

	Domain 2 Pay for Performance and Pay for Reporting Project 2.a.i		
AV Driving	Measure	Reviewer Status	AVs Awarded
	Adult Access to Preventive or Ambulatory Care - 20 to 44 years	Pass & Ongoing	0.3333333
	Enter Reviewer Comment		
	Adult Access to Preventive or Ambulatory Care - 45 to 64 years	Pass & Ongoing	0.3333333
	Enter Reviewer Comment		
	Adult Access to Preventive or Ambulatory Care - 65 and older	Pass & Ongoing	0.3333333
	Enter Reviewer Comment		
	CAHPS Measures - Care Coordination with provider up-to-date about care received from other providers	Pass & Ongoing	1
	Enter Reviewer Comment		
	Children's Access to Primary Care- 12 to 24 months	Pass & Ongoing	0.25
	Enter Reviewer Comment		



Save & Return Print

Children's Access to Primary Care- 25 months to 6 years	Pass & Ongoing	0.25
Enter Reviewer Comment		
Children's Access to Primary Care- 7 to 11 years	Pass & Ongoing	0.25
Enter Reviewer Comment		
Children's Access to Primary Care- 12 to 19 years	Pass & Ongoing	0.25
Enter Reviewer Comment		
Getting Timely Appointments, Care and information (Q6, 8, 10, and 12)	Pass & Ongoing	0.5
Enter Reviewer Comment		
Helpful, Courteous, and Respectful Office Staff (Q24 and 25)	Pass & Ongoing	0.5
Enter Reviewer Comment	·	
H-CAHPS – Care Transition Metrics	Pass & Ongoing	1
Enter Reviewer Comment		
Medicaid Spending on ER and Inpatient Services ±	Pass & Ongoing	1
Enter Reviewer Comment		
Medicaid spending on Primary Care and community based behavioral health care	Pass & Ongoing	1



### Save & Return Achievement Value (AV) Scorecard DY3, Q2 July 1, 2017 - September 30, 2017 (Payment Quarter) Finger Lakes Performing Provider Systems, Inc. - Project 2.a.i Print Enter Reviewer Comment Pass & Ongoing PDI 90- Composite of all measures +/-1 Enter Reviewer Comment Percent of eligible providers with participating agreements with RHIOs, meeting Meaningful Use criteria and Pass & Ongoing 1 able to participate in bidirectional exchange Enter Reviewer Comment Percent of PCP meeting PCMH (NCQA) or Advance Primary Care (SHIP) standards Pass & Ongoing 1 Enter Reviewer Comment Percent of total Medicaid provider reimbursement received through sub-capitation or other forms of non-FFS Pass & Ongoing 1 reimbursement Enter Reviewer Comment Potentially Avoidable Emergency Room Visits Pass & Ongoing 1 Enter Reviewer Comment Pass & Ongoing Potentially Avoidable Readmissions 1 Enter Reviewer Comment PQI 90 - Composite of all measures +/-Pass & Ongoing 1

Enter Reviewer Comment

New YORK STATEDepartment of HealthMedicaid Redesign TeamNew York State Department of Delivery System Reform Incentive Payment (DSRIP) I				
Save & Return       Achievement Value (AV) Scorecard DY3, Q2 July 1, 2017 - September 30, 2017 (Payment Quart         Print       Finger Lakes Performing Provider Systems, Inc Project 2				
	Primary Care - Length of Relationship - Q3		Pass & Ongoing	0.5
		Enter Reviewer Comment		
	Primary Care - Usual Source of Care - Q2		Pass & Ongoing	0.5
		Enter Reviewer Comment		
Total 1				



Save & Return Print Achievement Value (AV) Scorecard DY3, Q2 July 1, 2017 - September 30, 2017 (Payment Quarter) Finger Lakes Performing Provider Systems, Inc. - Project 2.b.iii

	Project Snapshot	Payment Snaps	hot
<b>Project Domain</b>	System Transformation Projects	DY3, Q2 Payment Available	\$ 3,809,906
Project ID	2.b.iii	DY3, Q2 Payment Earned	\$ 3,809,906
Project Title	ED care triage for at-risk populations		

	2.b.iii Scoresheet								
Domain	Component	Review Status	AVs Available	Net AVs Awarded	Percentage AV	Domain Funding % (DY3)	Domain Funding % (DY3, Q2)	Payment Available (\$)	Net Payment Earned (\$)
	Domain 1 Organizational	Complete	5.00	5.00	100%	40%	80%	3,047,925	3,047,925
Domain 1	Project Implementation Speed	N/A	0.00	0.00	0%				
	Patient Engagement Speed	Complete	1.00	1.00	100%				
	Domain 1 Subtotal		6.00	6.00	100%	40%	80%	3,047,925	3,047,925
Domain 2	Domain 2 Pay for Reporting (P4R)	Complete	15.00	15.00	100%	10%	20%	761,981	761,981
Domain 2	Domain 2 Pay for Performance (P4P)	N/A	N/A	N/A	N/A	50%	0%	-	-
	Domain 2 Subtotal			15.00	100%	60%	20%	761,981	761,981
	Total	Complete	21.00	21.00	100%	100%	100%	3,809,906	3,809,906

Total Project 2.b.iii AVs Awarded: 21 out of 21

### Hide Reviewer Comments

Domain 1 Project Milestones Project 2.b.iii						
AV Driving	Project Requirement and Metric/Deliverable	Required Due Date	Committed Due Date	Milestone Status	Reviewer Status	AVs Awarded
	Module 1 - Major risks to implementation and mitigation strategies	Ongoing	N/A	In Process	Pass & Ongoing	N/A

Achievement Value (AV) Scorecard DY3, Q2 July 1, 2017 - September 30, 2017 (Payment Quarter) Finger Lakes Performing Provider Systems, Inc. - Project 2.b.iii

	Enter Reviewer Comment					
	Module 2 - Project Implementation Speed	Ongoing	N/A	In Process	Pass & Ongoing	0.00
	Enter Reviewer Comment					
	Module 3 - Patient Engagement Speed	Ongoing	N/A	In Process	Pass & Ongoing	1
	Enter Reviewer Comment					
Total						1.00

	Domain 1 Project Prescribed M	ilestones Pr	oject 2.b.iii				
AV Driving	Project Requirement and Metric/Deliverable	Required Due Date	Committed Due Date	Milestone Status	Reviewer Status	AVs Awarded	
	1. Establish ED care triage program for at-risk populations			In Process	Pass & Ongoing	N/A	
	Enter Reviewer Comment						
•	<ol> <li>Participating EDs will establish partnerships to community primary care providers with an emphasis on those that are PCMHs and have open access scheduling.</li> <li>a. Achieve NCQA 2014 Level 3 Medical Home standards or NYS Advanced Primary Care Model standards by the end of DSRIP Year 3.</li> <li>b. Develop process and procedures to establish connectivity between the emergency department and community primary care providers.</li> </ol>			In Process	Pass & Ongoing	N/A	
	Enter Reviewer Comment						



Save & Return Print



	Save & Return Achievement Value (A	AV) Scorecard			ptember 30, 2017 (Payme Provider Systems, Inc P	
•	<ul> <li>3. For patients presenting with minor illnesses who do not have a primary care provider:</li> <li>a. Patient navigators will assist the presenting patient to receive an immediate appointment with a primary care provider, after required medical screening examination, to validate a non-emergency need.</li> <li>b. Patient navigator will assist the patient with identifying and accessing needed community support resources.</li> <li>c. Patient navigator will assist the member in receiving a timely appointment with that provider's office (for patients with a primary care</li> </ul>			In Process	Pass & Ongoing	N/A
	Enter Reviewer Comment					
	4. Established protocols allowing ED and first responders - under supervision of the ED practitioners - to transport patients with non-acute disorders to alternate care sites including the PCMH to receive more appropriate level of care. (This requirement is optional.)	3/31/2017	3/31/2017	Completed	Pass (with Exception) & Complete	N/A
	Enter Reviewer Comment					
	5. Use EHRs and other technical platforms to track all patients engaged in the project.	3/31/2017	3/31/2017	Completed	Pass & Complete	N/A
	Enter Reviewer Comment					
	Total					0.00

	Domain 2 Pay for Performance and Pay for Reporting Project 2.b.iii						
AV Driving	Measure	Reviewer Status	AVs Awarded				
	Adult Access to Preventive or Ambulatory Care - 20 to 44 years	Pass & Ongoing	0.3333333				
	Enter Reviewer Comment						

Page 31
---------

Achievement Value (AV) Scorecard DY3, Q2 July 1, 2017 - September 30, 2017 (Payment Quarter)
Finger Lakes Performing Provider Systems, Inc Project 2.b.iii

	Adult Access to Preventive or Ambulatory Care - 45 to 64 years	Pass & Ongoing	0.3333333
	Enter Reviewer Comment		
	Adult Access to Preventive or Ambulatory Care - 65 and older	Pass & Ongoing	0.3333333
	Enter Reviewer Comment		
	CAHPS Measures - Care Coordination with provider up-to-date about care received from other providers	Pass & Ongoing	1
	Enter Reviewer Comment		
	Children's Access to Primary Care- 12 to 19 years	Pass & Ongoing	0.25
	Enter Reviewer Comment		
	Children's Access to Primary Care- 12 to 24 months	Pass & Ongoing	0.25
	Enter Reviewer Comment		
	Children's Access to Primary Care- 25 months to 6 years	Pass & Ongoing	0.25
	Enter Reviewer Comment		
	Children's Access to Primary Care- 7 to 11 years	Pass & Ongoing	0.25
	Enter Reviewer Comment		
	Getting Timely Appointments, Care and information (Q6, 8, 10, and 12)	Pass & Ongoing	0.5
-			



Save & Return Print



Save & Return	
Print	

Enter Reviewer Comment		
Helpful, Courteous, and Respectful Office Staff (Q24 and 25)	Pass & Ongoing	0.5
Enter Reviewer Comment		
H-CAHPS – Care Transition Metrics	Pass & Ongoing	1
Enter Reviewer Comment		
Medicaid Spending on ER and Inpatient Services ±	Pass & Ongoing	1
Enter Reviewer Comment		·
Medicaid spending on Primary Care and community based behavioral health care	Pass & Ongoing	1
Enter Reviewer Comment		·
PDI 90– Composite of all measures +/-	Pass & Ongoing	1
Enter Reviewer Comment		
Percent of eligible providers with participating agreements with RHIOs, meeting Meaningful Use criteria and able to participate in bidirectional exchange	Pass & Ongoing	1
Enter Reviewer Comment		
Percent of PCP meeting PCMH (NCQA) or Advance Primary Care (SHIP) standards	Pass & Ongoing	1
Enter Reviewer Comment		



### Save & Return Achievement Value (AV) Scorecard DY3, Q2 July 1, 2017 - September 30, 2017 (Payment Quarter) Finger Lakes Performing Provider Systems, Inc. - Project 2.b.iii Print Percent of total Medicaid provider reimbursement received through sub-capitation or other forms of non-FFS Pass & Ongoing 1 reimbursement Enter Reviewer Comment Potentially Avoidable Emergency Room Visits Pass & Ongoing 1 Enter Reviewer Comment Potentially Avoidable Readmissions Pass & Ongoing 1 Enter Reviewer Comment PQI 90 - Composite of all measures +/-Pass & Ongoing 1 Enter Reviewer Comment Primary Care - Length of Relationship - Q3 Pass & Ongoing 0.5 Enter Reviewer Comment Primary Care - Usual Source of Care - Q2 Pass & Ongoing 0.5 Enter Reviewer Comment Total 15.00



Save & Return Print Achievement Value (AV) Scorecard DY3, Q2 July 1, 2017 - September 30, 2017 (Payment Quarter) Finger Lakes Performing Provider Systems, Inc. - Project 2.b.iv

	Project Snapshot	Payment Snapshot	
<b>Project Domain</b>	System Transformation Projects (Domain 2)	DY3, Q2 Payment Available	\$ 3,622,223
Project ID	2.b.iv	DY3, Q2 Payment Earned	\$ 3,622,223
Project Title	Care transitions intervention patients with a care transition plan developed prior to discharge.		

	2.b.iv Scoresheet											
Domain	Component	Review Status	AVs Available	Net AVs Awarded	Percentage AV	Domain Funding % (DY3)	Domain Funding % (DY3, Q2)	Payment Available (\$)	Net Payment Earned (\$)			
	Domain 1 Organizational	Complete	5.00	5.00	100%	40%						
Domain 1	Project Implementation Speed	N/A	0.00	0.00	0%		80%	2,897,778	2,897,778			
	Patient Engagement Speed	Complete	1.00	1.00	100%							
	Domain 1 Subtotal		6.00	6.00	100%	40%	80%	2,897,778	2,897,778			
Domain 2	Domain 2 Pay for Reporting (P4R)	Complete	15.00	15.00	100%	10%	20%	724,445	724,445			
Domain 2	Domain 2 Pay for Performance (P4P)	N/A	N/A	N/A	N/A	50%	0%	-	-			
	Domain 2 Subtotal			15.00	100%	60%	20%	724,445	724,445			
	Total	Complete	21.00	21.00	100%	100%	100%	3,622,223	3,622,223			

Total Project 2.b.iv AVs Awarded: 21 out of 21

### Hide Reviewer Comments

Domain 1 Project Milestones Project 2.b.iv						
AV Driving	Project Requirement and Metric/Deliverable	Required Due Date	Committed Due Date	Milestone Status	Reviewer Status	AVs Awarded
	Module 1 - Major risks to implementation and mitigation strategies	Ongoing	N/A	In Process	Pass & Ongoing	N/A

## Achievement Value (AV) Scorecard DY3, Q2 July 1, 2017 - September 30, 2017 (Payment Quarter) Finger Lakes Performing Provider Systems, Inc. - Project 2.b.iv

-	Enter Reviewer Comment					
	Module 2 - Project Implementation Speed	Ongoing	N/A	Completed	Pass & Complete	0.00
	Enter Reviewer Comment					
	Module 3 - Patient Engagement Speed	Ongoing	N/A	In Process	Pass & Ongoing	1
	Enter Reviewer Comment					
	Total					1.00

	Domain 1 Project Prescribed M	lilestones Pr	oject 2.b.iv				
AV Driving	Project Requirement and Metric/Deliverable	Required Due Date	Committed Due Date	Milestone Status	Reviewer Status	AVs Awarded	
	<ol> <li>Develop standardized protocols for a Care Transitions Intervention Model with all participating hospitals, partnering with a home care service or other appropriate community agency.</li> </ol>	3/31/2017	3/31/2017	Completed	Pass & Complete	N/A	
	Enter Reviewer Comment						
	<ol> <li>Engage with the Medicaid Managed Care Organizations and Health Homes to develop transition of care protocols that will ensure appropriate post-discharge protocols are followed.</li> </ol>			In Process	Pass & Ongoing	N/A	
	Enter Reviewer Comment						
	3. Ensure required social services participate in the project.			In Process	Pass & Ongoing	N/A	
	Enter Revie	ewer Commer	nt				

NEW<br/>YORK<br/>STATEDepartment<br/>Of HealthMedicaid<br/>Redesign Team



Print



Print		5	, <u>,</u>	Provider Systems, Inc I		
4. Transition of care protocols will include early notification of planned	2/24/2017	2/24/2047		David Commission		
discharges and the ability of the transition care manager to visit the patient in the hospital to develop the transition of care services.	3/31/2017	3/31/2017	Completed	Pass & Complete	N/A	
Enter Revie	ewer Commer	nt				
5. Protocols will include care record transitions with timely updates provided to the members' providers, particularly primary care provider.	3/31/2017	3/31/2017	Completed	Pass & Complete	N/A	
Enter Revie	ewer Commer	nt				
6. Ensure that a 30-day transition of care period is established.	3/31/2017	3/31/2017	Completed	Pass & Complete	N/A	
Enter Reviewer Comment						
 7. Use EHRs and other technical platforms to track all patients engaged in the project.	3/31/2017	3/31/2017	Completed	Pass & Complete	N/A	

	Domain 2 Pay for Performance and Pay for Reporting Project 2.b.iv						
AV Driving	g Measure Reviewer Status						
	Adult Access to Preventive or Ambulatory Care - 20 to 44 years	Pass & Ongoing	0.3333333				
	Enter Reviewer Comment						
	Adult Access to Preventive or Ambulatory Care - 45 to 64 years	Pass & Ongoing	0.3333333				
	Enter Reviewer Comment						



Save	&	Return	
	Pri	int	

Adult Access to Preventive or Ambulatory Care - 65 and older	Pass & Ongoing	0.3333333
Enter Reviewer Comment		
CAHPS Measures - Care Coordination with provider up-to-date about care received from other providers	Pass & Ongoing	1
Enter Reviewer Comment		
Children's Access to Primary Care- 12 to 19 years	Pass & Ongoing	0.25
Enter Reviewer Comment		
Children's Access to Primary Care- 12 to 24 months	Pass & Ongoing	0.25
Enter Reviewer Comment		
Children's Access to Primary Care- 25 months to 6 years	Pass & Ongoing	0.25
Enter Reviewer Comment		
Children's Access to Primary Care- 7 to 11 years	Pass & Ongoing	0.25
Enter Reviewer Comment		
Getting Timely Appointments, Care and information (Q6, 8, 10, and 12)	Pass & Ongoing	0.5
Enter Reviewer Comment		
Helpful, Courteous, and Respectful Office Staff (Q24 and 25)	Pass & Ongoing	0.5



#### Save & Return Achievement Value (AV) Scorecard DY3, Q2 July 1, 2017 - September 30, 2017 (Payment Quarter) Finger Lakes Performing Provider Systems, Inc. - Project 2.b.iv Print Enter Reviewer Comment H-CAHPS – Care Transition Metrics Pass & Ongoing 1 Enter Reviewer Comment Medicaid Spending on ER and Inpatient Services ± Pass & Ongoing 1 Enter Reviewer Comment Medicaid spending on Primary Care and community based behavioral health care Pass & Ongoing 1 Enter Reviewer Comment PDI 90- Composite of all measures +/-Pass & Ongoing 1 Enter Reviewer Comment Percent of eligible providers with participating agreements with RHIOs, meeting Meaningful Use criteria and Pass & Ongoing 1 able to participate in bidirectional exchange Enter Reviewer Comment Percent of PCP meeting PCMH (NCQA) or Advance Primary Care (SHIP) standards Pass & Ongoing 1 Enter Reviewer Comment Percent of total Medicaid provider reimbursement received through sub-capitation or other forms of non-FFS Pass & Ongoing 1 reimbursement Enter Reviewer Comment

NY S	NEW YORK     Department of Health     Medicaid     New York State Department on Delivery System Reform Incentive Payment (DSRIP) In Delivery System Reform Incentive Payment (DSRIP) I					
	Save & Return Print	Achievement Value (AV) Scorecard DY3, Q2 July 1, 2017 - Se Finger Lakes Performing	ptember 30, 2017 (Payme Provider Systems, Inc F			
	Potentially Avoidable Emergency Room Visits		Pass & Ongoing	1		
		Enter Reviewer Comment				
	Potentially Avoidable Readmissions		Pass & Ongoing	1		
		Enter Reviewer Comment				
	PQI 90 – Composite of all measures +/-		Pass & Ongoing	1		
		Enter Reviewer Comment				
	Primary Care - Length of Relationship - Q3		Pass & Ongoing	0.5		
		Enter Reviewer Comment				
	Primary Care - Usual Source of Care - Q2		Pass & Ongoing	0.5		
		Enter Reviewer Comment				
		Total		15.00		



Save & Return Print Achievement Value (AV) Scorecard DY3, Q2 July 1, 2017 - September 30, 2017 (Payment Quarter) Finger Lakes Performing Provider Systems, Inc. - Project 2.b.vi

	Project Snapshot	Payment Snapshot		
Project Domain	System Transformation Projects (Domain 2)	DY3, Q2 Payment Available	\$	4,352,415
Project ID	2.b.vi	DY3, Q2 Payment Earned	\$	4,352,415
Project Title	Transitional supportive housing services			

			2.b.vi Scores	heet					
Domain	Component	Review Status	AVs Available	Net AVs Awarded	Percentage AV	Domain Funding % (DY3)	Domain Funding % (DY3, Q2)	Payment Available (\$)	Net Payment Earned (\$)
	Domain 1 Organizational	Complete	5.00	5.00	100%			3,481,932	3,481,932
Domain 1	Project Implementation Speed	N/A	0.00	0.00	0%	40%	80%		
	Patient Engagement Speed	Complete	1.00	1.00	100%				
	Domain 1 Subtotal		6.00	6.00	100%	40%	80%	3,481,932	3,481,932
Domain 2	Domain 2 Pay for Reporting (P4R)	Complete	15.00	15.00	100%	10%	20%	870,483	870,483
Domain 2	Domain 2 Pay for Performance (P4P) N/A		N/A	N/A	N/A	50%	0%	-	-
	Domain 2 Subtotal		15.00	15.00	100%	60%	20%	870,483	870,483
	Total	Complete	21.00	21.00	100%	100%	100%	4,352,415	4,352,415

Total Project 2.b.vi AVs Awarded: 21 out of 21

Domain 1 Project Milestones Project 2.b.vi						
AV Driving	Project Requirement and Metric/Deliverable	Required Due Date	Committed Due Date	Milestone Status	Reviewer Status	AVs Awarded
	Module 1 - Major risks to implementation and mitigation strategies	Ongoing	N/A	In Process	Pass & Ongoing	N/A

Achievement Value (AV) Scorecard DY3, Q2 July 1, 2017 - September 30, 2017 (Payment Quarter) Finger Lakes Performing Provider Systems, Inc. - Project 2.b.vi

-	Enter Reviewer Comment								
	Module 2 - Project Implementation Speed	Ongoing	N/A	In Process	Pass & Ongoing	0.00			
	Enter Reviewer Comment								
	Module 3 - Patient Engagement Speed	Ongoing	N/A	In Process	Pass & Ongoing	1			
	Enter Reviewer Comment								
	Total					1.00			

	Domain 1 Project Prescribed M	ilestones Pr	oject 2.b.vi							
AV Driving	Project Requirement and Metric/Deliverable	Required Due Date	Committed Due Date	Milestone Status	Reviewer Status	AVs Awarded				
	1. Partner with community housing providers and home care service organizations to develop transitional supportive housing for high-risk patients.			In Process	Pass & Ongoing	N/A				
	Enter Reviewer Comment									
	2. Develop protocols to identify chronically ill super-utilizers who qualify for this service. Once identified, this targeted population will be monitored using a priority listing for access to transitional supportive housing.	3/31/2017	3/31/2017	In Process	Pass & Complete	N/A				
	Enter Revie	wer Commer	nt							
	3. Establish MOUs and other service agreements between participating hospitals and community housing providers to allow the supportive housing and home care services staff to meet with patients in the hospital and coordinate the transition.	3/31/2017	3/31/2017	In Process	Pass & Complete	N/A				

#### YORK YORK STATE of Health Medicaid Redesign Team

Save & Return Print



# Save & Return Print

# Achievement Value (AV) Scorecard DY3, Q2 July 1, 2017 - September 30, 2017 (Payment Quarter) Finger Lakes Performing Provider Systems, Inc. - Project 2.b.vi

	Enter Reviewer Comment								
	4. Establish coordination of care strategies with Medicaid Managed Care Organizations to ensure needed services at discharge are covered and in place at the transitional supportive housing site.			In Process	Pass & Ongoing	N/A			
	Enter Revie	wer Commer	ot						
	5. Develop transition of care protocols to ensure all chronically ill super- utilizers receive appropriate health care and community support including medical, behavioral health, post-acute care, long-term care and public health services.	3/31/2017	3/31/2017	In Process	Pass & Complete	N/A			
	Enter Reviewer Comment								
	6. Ensure medical records and post-discharge care plans are transmitted in a timely manner to the patient's primary care provider and frequently used specialists.			In Process	Pass & Ongoing	N/A			
	Enter Reviewer Comment								
	7. Establish procedures to connect the patient to their Health Home (if a HH member) care manager in the development of the transitional housing plan or provide a "warm" referral for assessment and enrollment into a Health Home (with assignment of a care manager).	3/31/2017	3/31/2017	In Process	Pass & Complete	N/A			
	Enter Revie	wer Commer	nt						
	8. Use EHRs and other technical platforms to track all patients engaged in the project.	3/31/2017	3/31/2017	In Process	Pass & Complete	N/A			
	Enter Reviewer Comment								
Total 0.0									

Domain 2 Pay for Performance and Pay for Reporting Project 2.b.vi

Enter Reviewer Comment

New York State Department of Health **Delivery System Reform Incentive Payment (DSRIP) Program** 

0.3333333

0.3333333

1

0.25

0.25

0.25

	Save & Return		Achievement Value (AV) Scorecard DY3, Q2 July 1, 2017 - September 30, 2017 (Payment Quarter)							
	Print	Finger Lakes Performing Provider Systems, Inc Project 2.b.vi								
g		Measure	Reviewer Status	AVs Awarded						
	Adult Access to Preventive c	r Ambulatory Care - 20 to 44 years	Pass & Ongoing	0.3333333						

Adult Access to Preventive or Ambulatory Care - 45 to 64 years       Pass & Ongoing         Image: Adult Access to Preventive or Ambulatory Care - 65 and Older       Pass & Ongoing         Adult Access to Preventive or Ambulatory Care - 65 and Older       Pass & Ongoing         Image: Adult Access to Preventive or Ambulatory Care - 65 and Older       Pass & Ongoing         Image: Adult Access to Preventive or Ambulatory Care - 65 and Older       Pass & Ongoing         Image: Adult Access to Preventive or Ambulatory Care - 65 and Older       Pass & Ongoing         Image: Adult Access to Preventive or Ambulatory Care - 65 and Older       Pass & Ongoing         Image: Adult Access to Preventive or Ambulatory Care - 65 and Older       Pass & Ongoing         Image: Adult Access to Preventive or Ambulatory Care - 65 and Older       Pass & Ongoing         Image: Adult Access to Preventive or Ambulatory Care - 25 to 0.14 per variable       Pass & Ongoing         Image: Adult Access to Primary Care - 25 months to 6 years       Pass & Ongoing         Image: Adult Access to Primary Care - 25 months to 6 years       Pass & Ongoing         Image: Adult Access to Primary Care - 25 months to 6 years       Pass & Ongoing         Image: Adult Access to Primary Care - 25 months to 6 years       Pass & Ongoing         Image: Adult Access to Primary Care - 25 months to 6 years       Pass & Ongoing         Image: Adult Access to Primary Care - 25 months to 6 years       Pass &		
Adult Access to Preventive or Ambulatory Care - 65 and older       Pass & Ongoing         Enter Reviewer Comment       Pass & Ongoing         CHPS Measures - Care Coordination with provider up-to-date about care received from other providers       Pass & Ongoing         Children's Access to Primary Care- 12 to 19 years       Pass & Ongoing         Children's Access to Primary Care- 12 to 24 months       Pass & Ongoing         Children's Access to Primary Care- 12 to 24 months       Pass & Ongoing         Children's Access to Primary Care- 12 to 24 months       Pass & Ongoing         Children's Access to Primary Care- 25 months to 6 years       Pass & Ongoing	Adult Access to Preventive or Ambulatory Care - 45 to 64 years	Pass & Ongoing
Image: Constant of the series of the seri	Enter Reviewer Comment	
CAHPS Measures - Care Coordination with provider up-to-date about care received from other providers       Pass & Ongoing         Image: Children's Access to Primary Care-12 to 19 years       Pass & Ongoing         Image: Children's Access to Primary Care-12 to 19 years       Pass & Ongoing         Image: Children's Access to Primary Care-12 to 24 months       Pass & Ongoing         Image: Children's Access to Primary Care-12 to 24 months       Pass & Ongoing         Image: Children's Access to Primary Care-25 months to 6 years       Pass & Ongoing         Image: Children's Access to Primary Care-25 months to 6 years       Pass & Ongoing	Adult Access to Preventive or Ambulatory Care - 65 and older	Pass & Ongoing
Image: state in the state	Enter Reviewer Comment	
Children's Access to Primary Care- 12 to 19 years       Pass & Ongoing         Enter Reviewer Comment       Pass & Ongoing         Children's Access to Primary Care- 12 to 24 months       Pass & Ongoing         Enter Reviewer Comment       Pass & Ongoing         Children's Access to Primary Care- 12 to 24 months       Pass & Ongoing         Children's Access to Primary Care- 12 to 24 months       Pass & Ongoing         Children's Access to Primary Care- 25 months to 6 years       Pass & Ongoing	CAHPS Measures - Care Coordination with provider up-to-date about care received from other providers	Pass & Ongoing
Image: Problem in the second secon	Enter Reviewer Comment	
Children's Access to Primary Care- 12 to 24 months Enter Reviewer Comment Children's Access to Primary Care- 25 months to 6 years Pass & Ongoing Pass & Ongoing	Children's Access to Primary Care- 12 to 19 years	Pass & Ongoing
Children's Access to Primary Care- 25 months to 6 years Pass & Ongoing	Enter Reviewer Comment	
Children's Access to Primary Care- 25 months to 6 years Pass & Ongoing	Children's Access to Primary Care- 12 to 24 months	Pass & Ongoing
	Enter Reviewer Comment	
Enter Reviewer Comment	Children's Access to Primary Care- 25 months to 6 years	Pass & Ongoing
	Enter Reviewer Comment	
	·	

AV Driving

NEW YORK STATE Department of Health Medicaid Redesign Team



Save & Return	
Print	

Children's Access to Primary Care- 7 to 11 years	Pass & Ongoing	0.25
Enter Reviewer Comment		
Getting Timely Appointments, Care and information (Q6, 8, 10, and 12)		0.5
Enter Reviewer Comment		
Helpful, Courteous, and Respectful Office Staff (Q24 and 25)	Pass & Ongoing	0.5
Enter Reviewer Comment		
H-CAHPS – Care Transition Metrics	Pass & Ongoing	1
Enter Reviewer Comment		
Medicaid Spending on ER and Inpatient Services ±	Pass & Ongoing	1
Enter Reviewer Comment		
Medicaid spending on Primary Care and community based behavioral health care	Pass & Ongoing	1
Enter Reviewer Comment		
PDI 90– Composite of all measures +/-	Pass & Ongoing	1
Enter Reviewer Comment		
Percent of eligible providers with participating agreements with RHIOs, meeting Meaningful Use criteria and able to participate in bidirectional exchange	Pass & Ongoing	1
	Enter Reviewer Comment         Getting Timely Appointments, Care and information (Q6, 8, 10, and 12)         Enter Reviewer Comment         Helpful, Courteous, and Respectful Office Staff (Q24 and 25)         Enter Reviewer Comment         H-CAHPS – Care Transition Metrics         Medicaid Spending on ER and Inpatient Services ±         Medicaid spending on Primary Care and community based behavioral health care         Enter Reviewer Comment         PDI 90– Composite of all measures +/-         Enter Reviewer Comment	Enter Reviewer Comment         Getting Timely Appointments, Care and information (Q6, 8, 10, and 12)       Pass & Ongoing         Enter Reviewer Comment       Pass & Ongoing         Helpful, Courteous, and Respectful Office Staff (Q24 and 25)       Pass & Ongoing         Enter Reviewer Comment       Pass & Ongoing         H-CAHPS - Care Transition Metrics       Pass & Ongoing         Enter Reviewer Comment       Pass & Ongoing         Medicaid Spending on ER and Inpatient Services ±       Pass & Ongoing         Enter Reviewer Comment       Pass & Ongoing         Medicaid spending on Primary Care and community based behavioral health care       Pass & Ongoing         Enter Reviewer Comment       Pass & Ongoing         PDI 90- Composite of all measures +/-       Pass & Ongoing         Enter Reviewer Comment       Pass & Ongoing         Percent of eligible providers with participating agreements with RHIOs, meeting Meaningful Use criteria and Pass & Ongoing       Pass & Ongoing



	New York State Department of Health
Delivery S	System Reform Incentive Payment (DSRIP) Program

NEW YORK STATE	Department of Health	Medicaid Redesign Team	
----------------------	-------------------------	---------------------------	--

Save & Return

Print

Enter Reviewer Comment		
Percent of PCP meeting PCMH (NCQA) or Advance Primary Care (SHIP) standards	Pass & Ongoing	1
Enter Reviewer Comment		
Percent of total Medicaid provider reimbursement received through sub-capitation or other forms of non-FFS reimbursement	Pass & Ongoing	1
Enter Reviewer Comment		
Potentially Avoidable Emergency Room Visits	Pass & Ongoing	1
Enter Reviewer Comment		
Potentially Avoidable Readmissions	Pass & Ongoing	1
Enter Reviewer Comment		
PQI 90 – Composite of all measures +/-	Pass & Ongoing	1
Enter Reviewer Comment		
Primary Care - Length of Relationship - Q3	Pass & Ongoing	0.5
Enter Reviewer Comment		
Primary Care - Usual Source of Care - Q2	Pass & Ongoing	0.5
Enter Reviewer Comment		
Total		15.00



Save & Return Print Achievement Value (AV) Scorecard DY3, Q2 July 1, 2017 - September 30, 2017 (Payment Quarter) Finger Lakes Performing Provider Systems, Inc. - Project 2.d.i

	Project Snapshot	Payment Snapsh	ot	
<b>Project Domain</b>	System Transformation Projects (Domain 2)	DY3, Q2 Payment Available	\$	3,193,758
Project ID	2.d.i	DY3, Q2 Payment Earned	\$	3,193,758
	Implementation of Patient Activation Activities to			
Project Title	Engage, Educate and Integrate the uninsured and			
	low/non-utilizing Medicaid populations into			

	2.d.i Scoresheet								
Domain	Component	Review Status	AVs Available	Net AVs Awarded	Percentage AV	Domain Funding % (DY3)	Domain Funding % (DY3, Q2)	Payment Available (\$)	Net Payment Earned (\$)
	Domain 1 Organizational	Complete	5.00	5.00	100%			2,555,006	2,555,006
Domain 1	Project Implementation Speed	N/A	0.00	0.00	0%	40%	80%		
	Patient Engagement Speed	Complete	1.00	1.00	100%				
	Domain 1 Subtotal		6.00	6.00	100%	40%	80%	2,555,006	2,555,006
Domain 2	Domain 2 Pay for Reporting (P4R)	Complete	4.00	4.00	100%	10%	20%	638,752	638,752
Domain 2	Domain 2 Pay for Performance (P4P)	N/A	N/A	N/A	N/A	50%	0%	-	-
	Domain 2 Subtotal		4.00	4.00	100%	60%	20%	638,752	638,752
	Total	Complete	10.00	10.00	100%	100%	100%	3,193,758	3,193,758

Total Project 2.d.i AVs Awarded: 10 out of 10

	Domain 1 Project Milestones Project 2.d.i						
AV Driving Project Requirement and Metric/Deliverable		Required Due Date	Committed Due Date	Milestone Status	Reviewer Status	AVs Awarded	
		Module 1 - Major risks to implementation and mitigation strategies	Ongoing	N/A	In Process	Pass & Ongoing	N/A



Print Enter Reviewer Comment Module 2 - Project Implementation Speed N/A Pass & Complete Ongoing Completed 0.00 Module 3 - Patient Engagement Speed Pass & Ongoing N/A Ongoing In Process 1 Enter Reviewer Comment Total 1.00

Domain 1 Project Prescribed Milestones Project 2.d.i Required Committed Milestone AVs **Project Requirement and Metric/Deliverable Reviewer Status AV Driving** Due Date Due Date Status Awarded 1. Contract or partner with community-based organizations (CBOs) to engage target populations using PAM<sup>®</sup> and other patient activation In Process Pass & Ongoing N/A techniques. The PPS must provide oversight and ensure that engagement is sufficient and appropriate. Enter Reviewer Comment 2. Establish a PPS-wide training team, comprised of members with 3/31/2017 3/31/2017 Completed Pass & Complete N/A training in PAM<sup>®</sup> and expertise in patient activation and engagement. Enter Reviewer Comment 3. Identify UI, NU, and LU "hot spot" areas (e.g., emergency rooms). Contract or partner with CBOs to perform outreach within the identified 3/31/2017 3/31/2017 Completed Pass & Complete N/A "hot spot" areas. Enter Reviewer Comment

Save & Return



# Save & Return Print

	4. Survey the targeted population about healthcare needs in the PPS' region.	3/31/2017	3/31/2017	Completed	Pass & Complete	N/A
	Enter Revie	wer Commer	t			
	5. Train providers located within "hot spots" on patient activation techniques, such as shared decision-making, measurements of health literacy, and cultural competency.			In Process	Pass & Ongoing	N/A
	Enter Revie	wer Commen	t			
	6. Obtain list of PCPs assigned to NU and LU enrollees from MCOs. Along with the member's MCO and assigned PCP, reconnect beneficiaries to his/her designated PCP (see outcome measurements in #10).	3/31/2017	3/31/2017	Completed	Pass & Complete	N/A
	Enter Revie	wer Commen	t			
•	7. Baseline each beneficiary cohort (per method developed by state) to appropriately identify cohorts using PAM <sup>®</sup> during the first year of the project and again, at set intervals. Baselines, as well as intervals towards improvement, must be set for each cohort at the beginning of each performance period.			In Process	Pass & Ongoing	N/A
	Enter Revie	wer Commen	t			
	8. Include beneficiaries in development team to promote preventive care.	3/31/2017	3/31/2017	Completed	Pass & Complete	N/A
	Enter Reviewer Comment					
	9. Measure PAM <sup>®</sup> components			In Process	Pass & Ongoing	N/A
	Enter Reviewer Comment					
	10. Increase the volume of non-emergent (primary, behavioral, dental) care provided to UI, NU, and LU persons.			In Process	Pass & Ongoing	N/A



N/A

N/A

N/A

N/A

N/A

#### Save & Return Achievement Value (AV) Scorecard DY3, Q2 July 1, 2017 - September 30, 2017 (Payment Quarter) Finger Lakes Performing Provider Systems, Inc. - Project 2.d.i Print Enter Reviewer Comment 11. Contract or partner with CBOs to develop a group of community navigators who are trained in connectivity to healthcare coverage, Pass & Ongoing In Process community healthcare resources (including for primary and preventive services) and patient education. Enter Reviewer Comment 12. Develop a process for Medicaid recipients and project participants to 3/31/2017 3/31/2017 Pass & Complete Completed report complaints and receive customer service. Enter Reviewer Comment 13. Train community navigators in patient activation and education, including how to appropriately assist project beneficiaries using the 3/31/2017 3/31/2017 Completed Pass & Complete PAM<sup>®</sup>. Enter Reviewer Comment 14. Ensure direct hand-offs to navigators who are prominently placed at "hot spots," partnered CBOs, emergency departments, or community In Process Pass & Ongoing events, so as to facilitate education regarding health insurance coverage, age-appropriate primary and preventive healthcare services and Enter Reviewer Comment 15. Inform and educate navigators about insurance options and Pass & Ongoing In Process healthcare resources available to UI, NU, and LU populations. Enter Reviewer Comment

16. Ensure appropriate and timely access for navigators when attempting Pass & Ongoing In Process N/A to establish primary and preventive services for a community member. Enter Reviewer Comment



Save	&	Return	
------	---	--------	--

Dutint	
Print	

17. Perform population health management by actively using EHRs and other IT platforms, including use of targeted patient registries, to track all patients engaged in the project.	3/31/2017	3/31/2017	Completed	Pass & Complete	N/A
Enter Reviewer Comment					
Total					0.00

	Domain 2 Pay for Performance and Pay for Reporting Project 2.d.i							
AV Driving	Measure	Reviewer Status	AVs Awarded					
	C&G CAHPS by PPS for uninsured- Getting timely appointments, care, and information	Pass & Ongoing	0.25					
	Enter Reviewer Comment							
	C&G CAHPS by PPS for uninsured- Patients' rating of the provider (or doctor)	Pass & Ongoing	0.25					
	Enter Reviewer Comment							
	C&G CAHPS by PPS for uninsured- How well providers (or doctors) communicate with patients	Pass & Ongoing	0.25					
	Enter Reviewer Comment							
	C&G CAHPS by PPS for uninsured- Helpful, courteous, and respectful office staff	Pass & Ongoing	0.25					
	Enter Reviewer Comment							
	ED use by uninsured	Pass & Ongoing	1					
	Enter Reviewer Comment							

NE ST		New York State Departme n Incentive Payment (DSF				
	Save & Return       Achievement Value (AV) Scorecard DY3, Q2 July 1, 2017 - Sep         Print       Finger Lakes Performing	ptember 30, 2017 (Payme 9 Provider Systems, Inc	-			
	PAM Level	Pass & Ongoing	1			
	Enter Reviewer Comment					
	Use of primary and preventive care services Percent of attributed Medicaid members with no claims history for primary care and preventive services in measurement year compared to same in baseline year	Pass & Ongoing	1			
	Enter Reviewer Comment					
	Total 4.00					



Save & Return Print Achievement Value (AV) Scorecard DY3, Q2 July 1, 2017 - September 30, 2017 (Payment Quarter) Finger Lakes Performing Provider Systems, Inc. - Project 3.a.i

	Project Snapshot				
Project Domain	Clinical Improvement Projects (Domain 3)				
Project ID 3.a.i					
Project Title	Integration of primary care and behavioral health services				

Payment Snapshot	
DY3, Q2 Payment Available	\$ 6,749,376
DY3, Q2 Payment Earned	\$ 3,768,402

	3.a.i Scoresheet								
Domain	Component	Review Status	AVs Available	Net AVs Awarded	Percentage AV	Domain Funding % (DY3)	Domain Funding % (DY3, Q2)	Payment Available (\$)	Net Payment Earned (\$)
	Domain 1 Organizational	Complete	5.00	5.00	100%				
Domain 1	Project Implementation Speed	N/A	0.00	0.00	0%	40%	40%	2,699,750	2,249,792
	Patient Engagement Speed	Complete	1.00	0.00	0%				
	Domain 1 Subtotal		6.00	5.00	83%	40%	40%	2,699,750	2,249,792
Domain 3	Domain 3 Pay for Reporting (P4R)	Complete	2.00	2.00	100%	10%	10%	674,938	674,938
Domain 5	Domain 3 Pay for Performance	complete	8.00	2.00	25%	50%	50%	3,374,688	843,672
	Domain 3 Subtotal		10.00	4.00	40%	<b>60%</b>	60%	4,049,626	1,518,610
	Total	Complete	16.00	9.00	56%	100%	100%	6,749,376	3,768,402

Total Project 3.a.i AVs Awarded: 9 out of 16

	Domain 1 Project Milestones Project 3.a.i					
AV Driving	Project Requirement and Metric/Deliverable	Required Due Date	Committed Due Date	Milestone Status	Reviewer Status	AVs Awarded
	Module 1 - Major risks to implementation and mitigation strategies	Ongoing	N/A	In Process	Pass & Ongoing	N/A
	Enter Reviewer Comment					



Save & Return	
Print	

Module 2 - Project Implementation Speed	Ongoing	N/A	In Process	Pass & Ongoing	0.00
Enter Review	er Comment				
Module 3 - Patient Engagement Speed	Ongoing	N/A	In Process	Fail	0
Enter Reviewer Comment					
Total					

	Domain 1 Project Prescribed Milestones Project 3.a.i Models 1, 2 and 3							
		J 3.a.i Model 1 J 3.a.i	Model 2	✓ 3.a.i Model	3			
Model	AV Driving	Project Requirement and Metric/Deliverable	Required Due Date	Committed Due Date	Milestone Status	Reviewer Status	AVs Awarded	
	•	1. Co-locate behavioral health services at primary care practice sites. All participating primary care practices must meet 2014 NCQA level 3 PCMH or Advance Primary Care Model standards by DY 3.			In Process	Pass & Ongoing	N/A	
		En	ter Reviewer	Comment				
		2. Develop collaborative evidence-based standards of care including medication management and care engagement process.	3/31/2017	3/31/2017	Completed	Pass & Complete	N/A	
3.a.i Model 1		En	Enter Reviewer Comment					
	health screenings (PHQ-2 or 9 for those screening positiv	3. Conduct preventive care screenings, including behavioral health screenings (PHQ-2 or 9 for those screening positive, SBIRT) implemented for all patients to identify unmet needs.			In Process	Pass & Ongoing	N/A	
		Enter Reviewer Comment						



#### Save & Return Print 4. Use EHRs or other technical platforms to track all patients 3/31/2017 3/31/2017 Pass & Complete Completed N/A engaged in this project. Enter Reviewer Comment 5. Co-locate primary care services at behavioral health sites. In Process Pass & Ongoing N/A Enter Reviewer Comment 6. Develop collaborative evidence-based standards of care including medication management and care engagement 3/31/2017 Pass & Complete N/A 3/31/2017 Completed process. Enter Reviewer Comment 3.a.i Model 2 7. Conduct preventive care screenings, including behavioral health screenings (PHQ-2 or 9 for those screening positive, Pass & Ongoing In Process N/A SBIRT) implemented for all patients to identify unmet needs. Enter Reviewer Comment 8. Use EHRs or other technical platforms to track all patients 3/31/2017 3/31/2017 Completed Pass & Complete N/A engaged in this project. Enter Reviewer Comment 9. Implement IMPACT Model at Primary Care Sites. Pass & Ongoing In Process N/A Enter Reviewer Comment 10. Utilize IMPACT Model collaborative care standards, including developing coordinated evidence-based care 3/31/2017 3/31/2017 Completed Pass & Complete N/A standards and policies and procedures for care engagement.



#### Save & Return Print Enter Reviewer Comment 11. Employ a trained Depression Care Manager meeting 3/31/2017 3/31/2017 Completed Pass & Complete N/A requirements of the IMPACT model. Enter Reviewer Comment 12. Designate a Psychiatrist meeting requirements of the Pass & Complete 3.a.i Model 3 3/31/2017 3/31/2017 Completed N/A IMPACT Model. Enter Reviewer Comment 13. Measure outcomes as required in the IMPACT Model. Pass & Ongoing In Process N/A Enter Reviewer Comment 14. Provide "stepped care" as required by the IMPACT Model. Pass & Ongoing In Process N/A Enter Reviewer Comment 15. Use EHRs or other technical platforms to track all patients Pass & Complete 3/31/2017 3/31/2017 Completed N/A engaged in this project. Enter Reviewer Comment 0 Total

Domain 3 Pay for Performance and Pay for Reporting					
AV Driving	Measure	Reviewer Status	AVs Awarded		
	Adherence to Antipsychotic Medications for People with Schizophrenia	Fail	0		
	P4P Measure DY3Q2				



Save & Return

Print

New York State Department of Health Delivery System Reform Incentive Payment (DSRIP) Program

Antidepressant Medication Management - Effective Acute Phase Treatment	Fail	0
P4P Measure DY3Q2		
Antidepressant Medication Management - Effective Continuation Phase Treatment	Fail	0
P4P Measure DY3Q2		
Cardiovascular Monitoring for People with Cardiovascular Disease and Schizophrenia	Pass & Ongoing	1
P4P Measure DY3Q2		
Diabetes Monitoring for People with Diabetes and Schizophrenia	Fail	0
P4P Measure DY3Q2		
Diabetes Screening for People with Schizophrenia or Bipolar Disease who are Using Antipsychotic Medication	Fail	0
P4P Measure DY3Q2		
Follow-up after hospitalization for Mental Illness - within 30 days	Fail	0
P4P Measure DY3Q2		
Follow-up after hospitalization for Mental Illness - within 7 days	Fail	0
P4P Measure DY3Q2		
Follow-up care for Children Prescribed ADHD Medications - Continuation Phase	Pass & Ongoing	0.5
P4R Measure DY3Q2		



Save & Return

New York State Department of Health Delivery System Reform Incentive Payment (DSRIP) Program

Finger Lakes Performing Provider Systems, Inc. - Project 3.a.i

Achievement Value (AV) Scorecard DY3, Q2 July 1, 2017 - September 30, 2017 (Payment Quarter)

Print Finger Lakes Performing	Provider Systems, Inc	Project 3.a.i
Follow-up care for Children Prescribed ADHD Medications - Initiation Phase	Pass & Ongoing	0.5
P4R Measure DY3Q2		
Engagement of Alcohol and Other Drug Dependence Treatment (initiation and 2 visits within 44 days)	Fail	0
P4P Measure DY3Q2		
Initiation of Alcohol and Other Drug Dependence Treatment (1 visit within 14 days)	Fail	0
P4P Measure DY3Q2		
Potentially Preventable Emergency Department Visits (for persons with BH diagnosis) $\pm$	Pass & Ongoing	1
P4P Measure DY3Q2		
Screening for Clinical Depression and follow-up	Pass & Ongoing	1
P4R Measure DY3Q2		
Total		4




Save & Return Print Achievement Value (AV) Scorecard DY3, Q2 July 1, 2017 - September 30, 2017 (Payment Quarter) Finger Lakes Performing Provider Systems, Inc. - Project 3.a.ii

	Project Snapshot	Payment Sna	apshot
<b>Project Domain</b>	Clinical Improvement Projects (Domain 3)	DY3, Q2 Payment Available	\$ 6,354
Project ID	3.a.ii	DY3, Q2 Payment Earned	\$ 3,971
Project Title	Behavioral health community crisis stabilization services		

		3.a.ii Scores	heet						
Domain	Component	Review Status	AVs Available	Net AVs Awarded	Percentage AV	Domain Funding % (DY3)	Domain Funding % (DY3, Q2)	Payment Available (\$)	Net Payment Earned (\$)
	Domain 1 Organizational	Complete	5.00	5.00	100%				
Domain 1	Project Implementation Speed	N/A	0.00	0.00	0%	40%	40%	2,541,936	2,541,936
	Patient Engagement Speed	Complete	1.00	1.00	100%				
	Domain 1 Subtotal		6.00	6.00	100%	40%	40%	2,541,936	2,541,936
Domain 3	Domain 3 Pay for Reporting (P4R)	Complete	2.00	2.00	100%	10%	10%	635,484	635,484
Domain 5	Domain 3 Pay for Performance (P4P)	Complete	8.00	2.00	25%	50%	50%	3,177,420	794,355
	Domain 2 Subtotal		10.00	4.00	40%	60%	60%	3,812,904	1,429,839
	Total	Complete	16.00	10.00	63%	100%	100%	6,354,840	3,971,775

Total Project 3.a.ii AVs Awarded: 10 out of 16

Domain 1 Project Milestones Project 3.a.ii						
AV Driving	Project Requirement and Metric/Deliverable	Required Due Date	Committed Due Date	Milestone Status	Reviewer Status	AVs Awarded
	Module 1 - Major risks to implementation and mitigation strategies	Ongoing	N/A	In Process	Pass & Ongoing	N/A



#### NEW YORK STATE Of Health Medicaid Redesign Team

Save & Return

Print

Enter Reviewer Comment						
Module 2 - Project Implementation Speed	Ongoing	N/A	In Process	Pass & Ongoing	0.00	
Enter Reviewer Comment						
Module 3 - Patient Engagement Speed	Ongoing	N/A	Completed	Pass & Ongoing	1	
Enter Reviewer Comment						
Total						

	Domain 1 Project Prescribed M	lilestones P	roject 3.a.ii					
AV Driving	Project Requirement and Metric/Deliverable	Required Due Date	Committed Due Date	Milestone Status	<b>Reviewer Status</b>	AVs Awarded		
	1. Implement a crisis intervention program that, at a minimum, includes outreach, mobile crisis, and intensive crisis services.			In Process	Pass & Ongoing	N/A		
	Enter Reviewer Comment							
	2. Establish clear linkages with Health Homes, ER and hospital services to develop and implement protocols for diversion of patients from emergency room and inpatient services.			In Process	Pass & Ongoing	N/A		
	Enter Reviewer Comment							
	3. Establish agreements with the Medicaid Managed Care organizations serving the affected population to provide coverage for the service array under this project.			In Process	Pass & Ongoing	N/A		
	Enter Reviewer Comment							
	<ol> <li>Develop written treatment protocols with consensus from participating providers and facilities.</li> </ol>	3/31/2017	3/31/2017	Completed	Pass & Complete	N/A		



# Save & Return

Print

#### Achievement Value (AV) Scorecard DY3, Q2 July 1, 2017 - September 30, 2017 (Payment Quarter) Finger Lakes Performing Provider Systems, Inc. - Project 3.a.ii

Enter Reviewer Comment 5. Include at least one hospital with specialty psychiatric services and Pass & Complete crisis-oriented psychiatric services; expansion of access to specialty 3/31/2017 3/31/2017 Completed N/A psychiatric and crisis-oriented services. Enter Reviewer Comment 6. Expand access to observation unit within hospital outpatient or at an off campus crisis residence for stabilization monitoring services (up to 48 In Process Pass & Ongoing NA hours). Enter Reviewer Comment 7. Deploy mobile crisis team(s) to provide crisis stabilization services In Process Pass & Ongoing NA using evidence-based protocols developed by medical staff. Enter Reviewer Comment 8. Ensure that all PPS safety net providers have actively connected EHR systems with local health information exchange/RHIO/SHIN-NY and share health information among clinical partners, including direct exchange In Process Pass & Ongoing NA (secure messaging), alerts and patient record look up by the end of Demonstration Year (DY) 3. Enter Reviewer Comment 9. Establish central triage service with agreements among participating psychiatrists, mental health, behavioral health, and substance abuse Pass & Ongoing In Process NA providers. Enter Reviewer Comment 10. Ensure quality committee is established for oversight and 3/31/2017 3/31/2017 Completed Pass & Complete N/A surveillance of compliance with protocols and guality of care.





Enter Reviewer Comment					
11. Use EHRs or other technical platforms to track all patients engaged in this project.	3/31/2017	3/31/2017	Completed	Pass & Complete	N/A
Enter Reviewer Comment					
Total					

	Domain 3 Pay for Performance and Pay for Reporting								
AV Driving	Measure	Reviewer Status	AVs Awarded						
	Adherence to Antipsychotic Medications for People with Schizophrenia	Fail	0						
	P4P Measure DY3Q2								
	Antidepressant Medication Management - Effective Acute Phase Treatment	Fail	0						
	P4P Measure DY3Q2								
	Antidepressant Medication Management - Effective Continuation Phase Treatment	Fail	0						
	P4P Measure DY3Q2								
	Cardiovascular Monitoring for People with Cardiovascular Disease and Schizophrenia	Pass & Ongoing	1						
	P4P Measure DY3Q2		·						
	Diabetes Monitoring for People with Diabetes and Schizophrenia	Fail	0						
	P4P Measure DY3Q2		-						



# Save & Return

Print

Diabetes Screening for People with Schizophrenia or Bipolar Disease who are Using Antipsychotic Medication	Fail	0				
P4P Measure DY3Q2						
Follow-up after hospitalization for Mental Illness - within 30 days	Fail	0				
P4P Measure DY3Q2						
Follow-up after hospitalization for Mental Illness - within 7 days	Fail	0				
P4P Measure DY3Q2						
Follow-up care for Children Prescribed ADHD Medications - Continuation Phase	Pass & Ongoing	0.5				
P4R Measure DY3Q2						
Follow-up care for Children Prescribed ADHD Medications - Initiation Phase	Pass & Ongoing	0.5				
P4R Measure DY3Q2						
Engagement of Alcohol and Other Drug Dependence Treatment (initiation and 2 visits within 44 days)	Fail	0				
P4P Measure DY3Q2						
Initiation of Alcohol and Other Drug Dependence Treatment (1 visit within 14 days)	Fail	0				
P4P Measure DY3Q2						
Potentially Preventable Emergency Department Visits (for persons with BH diagnosis) ±	Pass & Ongoing	1				

NYS	EW ORK TATE of Health Medicaid Redesign Team		New York State Departme n Incentive Payment (DSR	
	Save & Return Print	Achievement Value (AV) Scorecard DY3, Q2 July 1, 2017 - Se Finger Lakes Performing	ptember 30, 2017 (Payme Provider Systems, Inc F	-
		P4P Measure DY3Q2		
	Screening for Clinical Depression and follow-up		Pass & Ongoing	1
		P4R Measure DY3Q2		
		Total		4



Save & Return Print Achievement Value (AV) Scorecard DY3, Q2 July 1, 2017 - September 30, 2017 (Payment Quarter) Finger Lakes Performing Provider Systems, Inc. - Project 3.a.v

	Project Snapshot	Payment Snapshot	
<b>Project Domain</b>	Clinical Improvement Projects(Domain 3)	DY3, Q2 Payment Available	\$ 7,408,367
Project ID	3.a.v	DY3, Q2 Payment Earned	\$ 5,556,275
Project Title	Behavioral Interventions Paradigm (BIP) in Nursing Homes		

	3.a.v Scoresheet								
Domain	Component	Review Status	AVs Available	Net AVs Awarded	Percentage AV	Domain Funding % (DY3)	Domain Funding % (DY3, Q2)	Payment Available (\$)	Net Payment Earned (\$)
	Domain 1 Organizational	Complete	5.00	5.00	100%				
Domain 1	Project Implementation Speed	N/A	0.00	0.00	0%	40%	40%	2,963,347	2,963,347
	Patient Engagement Speed	Complete	1.00	1.00	100%				
	Domain 1 Subtotal		6.00	6.00	100%	40%	40%	2,963,347	2,963,347
Domain 3	Domain 3 Pay for Reporting (P4R)	Complete	2.00	2.00	100%	10%	10%	740,837	740,837
Domain 5	Domain 3 Pay for Performance (P4P)	complete	2.00	1.00	50%	50%	50%	3,704,183	1,852,092
	Domain 2 Subtotal		4.00	3.00	75%	60%	60%	4,445,020	2,592,928
	Total	Complete	10.00	9.00	90%	100%	100%	7,408,367	5,556,275

Total Project 3.a.v AVs Awarded: 9 out of 10

Domain 1 Project Milestones Project 3.a.v						
AV Driving	Project Requirement and Metric/Deliverable	Required Due Date	Committed Due Date	Milestone Status	Reviewer Status	AVs Awarded
	Module 1 - Major risks to implementation and mitigation strategies	Ongoing	N/A	In Process	Pass & Ongoing	N/A

Achievement Value (AV) Scorecard DY3, Q2 July 1, 2017 - September 30, 2017 (Payment Quarter) Finger Lakes Performing Provider Systems, Inc. - Project 3.a.v

-	Enter Reviewer Comment							
	Module 2 - Project Implementation Speed	3/31/2017	N/A	Completed	Pass & Ongoing	0.00		
	Enter Reviewer Comment							
	Module 3 - Patient Engagement Speed	Ongoing	N/A	In Process	Pass & Ongoing	1		
	Enter Reviewer Comment							
	Total					1.00		

	Domain 1 Project Prescribed M	lilestones P	roject 3.a.v							
AV Driving	Project Requirement and Metric/Deliverable	Required Due Date	Committed Due Date	Milestone Status	Reviewer Status	AVs Awarded				
	1. Implement BIP Model in Nursing Homes model using SNF skilled nurse practitioners (NP) and psychiatric social workers to provide early assessment, reassessment, intervention, and care coordination for at risk residents to reduce the risk of crisis requiring transfer to higher level of care.	3/31/2017	3/31/2017	Completed	Pass & Complete	N/A				
	Enter Reviewer Comment									
	<ol><li>Augment skills of the clinical professionals in managing behavioral health issues.</li></ol>	3/31/2017	3/31/2017	Completed	Pass & Complete	N/A				
	Enter Reviewer Comment									
	3. Enable the non-clinical staff to effectively interact with a behavioral population	3/31/2017	3/31/2017	Completed	Pass & Complete	N/A				
	Enter Reviewer Comment									

YORK STATE Of Health Medicaid Redesign Team

Save & Return

Print

		Delivery S

NEW YORK STATE

Department Medicaid Redesign Team

of Health

Save & Return

Print

## New York State Department of Health System Reform Incentive Payment (DSRIP) Program

Achievement Value (A	AV) Scorecard			ptember 30, 2017 (Payme Provider Systems, Inc F		
Training as a coordinator of care.	3/31/2017	3/31/2017	Completed	Pass & Complete	N/A	

4. Assign a NP with Behavioral Health Training as a coordinator of care.	3/31/2017	3/31/2017	Completed	Pass & Complete	N/A				
Enter Revie	wer Commer	t							
5. Implement a Behavior Management Interdisciplinary Team Approach to care.	3/31/2017	3/31/2017	Completed	Pass & Complete	N/A				
Enter Revie	wer Commer	t							
6. Implement a medication reduction and reconciliation program.	3/31/2017	3/31/2017	Completed	Pass & Complete	N/A				
Enter Revie	wer Commer	t							
7. Increase the availability of psychiatric and psychological services via telehealth and urgently available providers.	3/31/2017	3/31/2017	Completed	Pass & Complete	N/A				
Enter Revie	wer Commer	t							
8. Provide holistic psychological Interventions.	3/31/2017	3/31/2017	Completed	Pass & Complete	N/A				
Enter Reviewer Comment									
9. Provide enhanced recreational services.	3/31/2017	3/31/2017	Completed	Pass & Complete	N/A				
Enter Revie	wer Commer	t							
10. Develop crisis intervention strategies via development of an algorithm for staff intervention and utilization of sitter services.	3/31/2017	3/31/2017	Completed	Pass & Complete	N/A				
Enter Revie	wer Commer	t							
11. Improve documentation and communication re: patient status.	3/31/2017	3/31/2017	Completed	Pass & Complete	N/A				



Save & Return
Print

Enter Reviewer Comment									
12. Modify the facility environment.	3/31/2017	3/31/2017	Completed	Pass & Complete	N/A				
Enter Revie	wer Commer	nt							
13. Formal agreements with the Medicaid Managed Care organizations (including MLTC and FIDA plans) serving the affected population to provide coverage for the service array under this project.	3/31/2017	3/31/2017	Completed	Fail	N/A				
Enter Reviewer Comment									
14. Use EHRs or other technical platforms to track all patients engaged in this project.	3/31/2017	3/31/2017	Completed	Pass & Complete	N/A				
Enter Reviewer Comment									
Total					0.00				

	Domain 3 Pay for Performance and Pay for Reporting		
AV Driving	Measure	Reviewer Status	AVs Awarded
	Antipsychotic Use in Persons with Dementia	Pass & Ongoing	1
	P4P Measure DY3Q2		
	Percent of Long Stay Residents who have Depressive Symptoms	Fail	0
	P4P Measure DY3Q2		
	Antipsychotic Use in Persons with Dementia	Pass & Ongoing	1

NY ST	EW DRK TATE of Health		New York State Departme m Incentive Payment (DSF		
	Save & Return       Achievement Value (AV) Scorecard DY3, Q2 July 1, 2017 - September 30, 2017 (Payment Q         Print       Finger Lakes Performing Provider Systems, Inc Projet				
		P4R Measure DY3Q2			
	Percent of Long Stay Re	esidents who have Depressive Symptoms	Pass & Ongoing	1	
		P4R Measure DY3Q2			
		Total		3.00	



Save & Return Print Achievement Value (AV) Scorecard DY3, Q2 July 1, 2017 - September 30, 2017 (Payment Quarter) Finger Lakes Performing Provider Systems, Inc. - Project 3.f.i

	Project Snapshot	Payment Snapshot	
<b>Project Domain</b>	Clinical Improvement Projects (Domain 3)	DY3, Q2 Payment Available	\$ 5,926,693
Project ID	3.f.i	DY3, Q2 Payment Earned	\$ 5,926,693
Project Title	Increase support programs for maternal and child health (including high risk pregnancies)		

3.f.i Scoresheet											
Domain	Component	Review Status	AVs Available	Net AVs Awarded	Percentage AV	Domain Funding % (DY3)	Domain Funding % (DY3, Q2)	Payment Available (\$)	Net Payment Earned (\$)		
	Domain 1 Organizational	Complete	5.00	5.00	100%	40%					
Domain 1	Project Implementation Speed	N/A	0.00	N/A	0%		40%	2,370,677	2,370,677		
	Patient Engagement Speed	Complete	1.00	1.00	100%						
	Domain 1 Subtotal		6.00	6.00	100%	40%	40%	2,370,677	2,370,677		
Domain 3	Domain 3 Pay for Reporting (P4R)	Complete	6.00	6.00	100%	10%	10%	592,669	592,669		
Domain 5	Domain 3 Pay for Performance	complete	1.00	1.00	100%	50%	50%	2,963,347	2,963,347		
	Domain 3 Subtotal		7.00	7.00	100%	60%	60%	3,556,016	3,556,016		
Total Comp		Complete	13.00	13.00	100%	100%	100%	5,926,693	5,926,693		

Total Project 3.f.i AVs Awarded: 13 out of 13

	Domain 1 Project Milestones Project 3.f.i						
AV	/ Driving	Project Requirement and Metric/Deliverable	Required Due Date	Committed Due Date	Milestone Status	Reviewer Status	AVs Awarded
		Module 1 - Major risks to implementation and mitigation strategies	Ongoing	N/A	In Process	Pass & Ongoing	N/A

Achievement Value (AV) Scorecard DY3, Q2 July 1, 2017 - September 30, 2017 (Payment Quarter) Finger Lakes Performing Provider Systems, Inc. - Project 3.f.i

Enter Reviewer Comment								
Module 2 - Project Implementation Speed	9/30/2016	9/30/2016	Completed	Pass & Complete	N/A			
Enter Reviewer Comment								
Module 3 - Patient Engagement Speed	Ongoing	N/A	In Process	Pass & Ongoing	1			
Enter Reviewer Comment								
Total					1			

	Domain 1 Project Prescribed Milestones Project 3.f.i Models 1, 2 and 3										
	✓ 3.f.i Model 1 ✓ 3.f.i Model 2 ✓ 3.f.i Model 3										
Model	AV Driving	Project Requirement and Metric/Deliverable	Required Due Date	Committed Due Date	Milestone Status	Reviewer Status	AVs Awarded				
		1. Implement an evidence-based home visitation model, such as the Nurse Family Partnership, for pregnant high- risk mothers including high-risk first time mothers.	9/30/2016	9/30/2016	Completed	N/A	N/A				
		Ent	ter Reviewer	Comment							
		2. Develop a referral system for early identification of women who are or may be at high-risk.	9/30/2016	9/30/2016	Completed	N/A	N/A				
3.f.i Model 1		Ent	ter Reviewer	Comment							
S.I.I WOUEL I		3. Establish a quality oversight committee of OB/GYN and primary care providers to monitor quality outcomes and implement new or change activities as appropriate.	9/30/2016	9/30/2016	Completed	N/A	N/A				
		Ent	ter Reviewer	Comment							



Save & Return

Print



Save	& Returr	Achievement Value (A	V) Scorecard	-	-	otember 30, 2017 (Payme	-			
Bernard and the second	Print			Finger Lak	es Performin	g Provider Systems, Inc	Project 3.f.i			
		4. Use EHRs or other IT platforms to track all patients engaged in this project.	9/30/2016	9/30/2016	Completed	N/A	N/A			
		Ent	ter Reviewer	Comment						
		5. Identify and engage a regional medical center with expertise in management of high-risk pregnancies and infants (must have Level 3 NICU services or Regional Perinatal Center).	9/30/2016	9/30/2016	Completed	N/A	N/A			
		Ent	ter Reviewer	Comment						
		6. Develop a multidisciplinary team of experts with clinical and social support expertise who will co-manage care of the high- risk mother and infant with local community obstetricians and pediatric providers.	9/30/2016	9/30/2016	Completed	N/A	N/A			
		Enter Reviewer Comment								
		7. Develop service MOUs between multidisciplinary team and OB/GYN providers.	9/30/2016	9/30/2016	Completed	N/A	N/A			
		Ent	Enter Reviewer Comment							
3.f.i Model 2		8. Utilize best evidence care guidelines for management of high risk pregnancies and newborns and implement uniform clinical protocols based upon evidence-based guidelines.	9/30/2016	9/30/2016	Completed	N/A	N/A			
3.1.1 Wodel 2		Ent	ter Reviewer	Comment						



Save & Retur	n Achievement Value (A	NV) Scorecard	-	-	otember 30, 2017 (Payme g Provider Systems, Inc	-		
Print					g i lotiaci oystems, mei			
•	9. Ensure that all PPS safety net providers are actively sharing EHR systems or other IT platforms with local health information exchange/RHIO/SHIN-NY and sharing health information among clinical partners, including direct exchange (secure messaging), alerts and patient record look up, by the end of DY 3.	9/30/2016	9/30/2016	Completed	N/A	N/A		
	Ent	ter Reviewer	Comment					
	10. Ensure that EHR systems or other IT platforms used by participating safety net providers meet Meaningful Use and PCMH Level 3 standards and/or APCM by the end of Demonstration Year 3.	9/30/2016	9/30/2016	Completed	N/A	N/A		
	Ent	ter Reviewer	Comment					
	11. Use EHRs or other IT platforms to track all patients engaged in this project.	9/30/2016	9/30/2016	Completed	N/A	N/A		
	Enter Reviewer Comment							
	the model of the Maternal and Infant Community Health	9/30/2016	9/30/2016	Completed	N/A	N/A		
		ter Reviewer	Comment					
	13. Employ a Community Health Worker Coordinator responsible for supervision of 4 – 6 community health workers. Duties and qualifications are per NYS DOH criteria.	9/30/2016	9/30/2016	Completed	N/A	N/A		
		ter Reviewer	Comment					
	14. Employ qualmed candidates for community realth Workers who meet criteria such as cultural competence, communication, and appropriate experience and training	9/30/2016	9/30/2016	Completed	N/A	N/A		

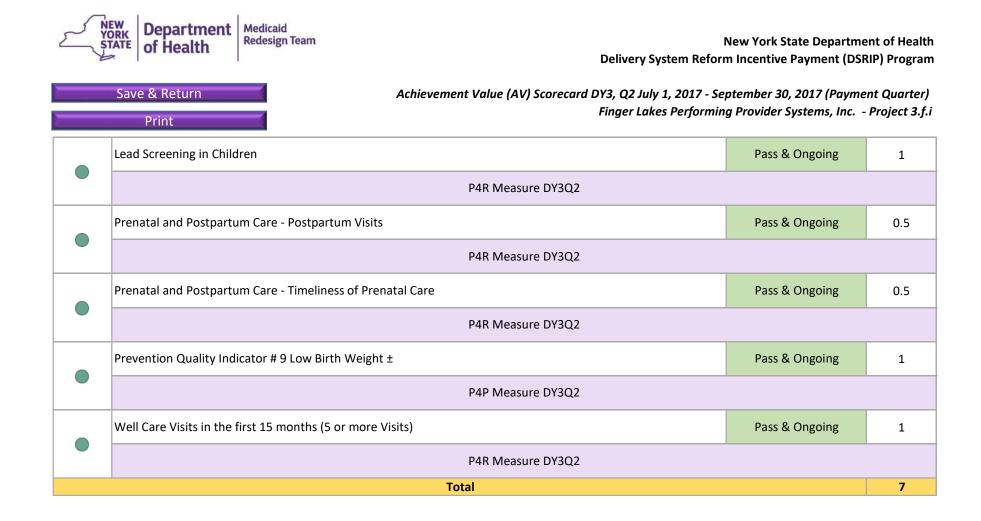


Save & Return

New York State Department of Health Delivery System Reform Incentive Payment (DSRIP) Program

#### Print 3.f.i Model 3 Enter Reviewer Comment 15. Establish protocols for deployment of CHW. 9/30/2016 Completed N/A 9/30/2016 N/A Enter Reviewer Comment 16. Coordinate with the Medicaid Managed Care organizations 9/30/2016 9/30/2016 Completed N/A N/A serving the target population. Enter Reviewer Comment 17. Use EHRs or other IT platforms to track all patients N/A 9/30/2016 9/30/2016 Completed N/A engaged in this project. Enter Reviewer Comment Total 0

	Domain 3 Pay for Performance and Pay for Reporting								
AV Driving	Measure	Reviewer Status	AVs Awarded						
	Childhood Immunization Status (Combination 3 – 4313314)	Pass & Ongoing	1						
	P4R Measure DY3Q2								
	Early Elective Deliveries ±	Pass & Ongoing	1						
	P4R Measure DY3Q2								
	Frequency of Ongoing Prenatal Care (81% or more)	Pass & Ongoing	1						
	P4R Measure DY3Q2								





Save & Return Print Achievement Value (AV) Scorecard DY3, Q2 July 1, 2017 - September 30, 2017 (Payment Quarter) Finger Lakes Performing Provider Systems, Inc. - Project 4.a.iii

	Project Snapshot		Payment Snapshot	-	
Project Domain	Domain 4: Population-wide Projects: New York's	1	DY3, Q2 Payment Available	\$	3,704,183
Project ID	4.a.iii		DY3, Q2 Payment Earned	\$	3,704,183
Project Title	Strengthen Mental Health and Substance Abuse Infrastructure Across Systems				

	4.a.iii Scoresheet											
Domain	Component	Review Status	AVs Available	Net AVs Awarded	Percentage AV	Domain Funding % (DY3)	Domain Funding % (DY3, Q2)	Payment Available (\$)	Net Payment Earned (\$)			
	Domain 1 Organizational	Complete	5.00	5.00	100%		40%					
Domain 1	Project Implementation Speed	N/A	0.00	0.00	0%	40%		1,481,673	1,481,673			
	Patient Engagement Speed	N/A	0.00	0.00	0%							
	Domain 1 Subtotal		5.00	5.00	100%	40%	40%	1,481,673	1,481,673			
Domain 4	Domain 4 Pay for Reporting (P4R)	Complete	11.00	11.00	100%	60%	60%	2,222,510	2,222,510			
Domain 4	Domain 4 Pay for Performance (P4P) N/A		N/A	N/A	N/A	0%	0%	-	-			
	Domain 4 Subtotal			11.00	100%	60%	60%	2,222,510	2,222,510			
	Total	Complete	16.00	16.00	100%	100%	100%	3,704,183	3,704,183			

Total Project 4.a.iii AVs Awarded: 16 out of 16

	Domain 4 Pay for Performance and Pay for Reporting Project 4.a.iii (all Milestones are P4R in DY2)							
AV Di	riving	Measure	Reviewer Status	AVs Awarded				
		Age-adjusted preventable hospitalizations rate per 10,000 - Aged 18+ years – Ratio of Hispanics to White non- Hispanics	Pass & Ongoing	1				



#### Print Enter Reviewer Comment Pass & Ongoing Age-adjusted suicide death rate per 100,000 1 Enter Reviewer Comment Percentage of adults with health insurance - Aged 18- 64 years Pass & Ongoing 1 Enter Reviewer Comment Percentage of premature death (before age 65 years) Pass & Ongoing 1 Enter Reviewer Comment Percentage of premature death (before age 65 years) – Ratio of Black non-Hispanics to White non-Hispanics Pass & Ongoing 1 Enter Reviewer Comment Percentage of premature death (before age 65 years) – Ratio of Hispanics to White non-Hispanics Pass & Ongoing 1 Enter Reviewer Comment Age-adjusted percentage of adult binge drinking during the past month Pass & Ongoing 1 Enter Reviewer Comment Age-adjusted percentage of adults who have a regular health care provider - Aged 18+ years Pass & Ongoing 1 Enter Reviewer Comment

Save & Return



Save & Return	ptember 30, 2017 (Payme									
 Print Finger Lakes Performing Provider Systems, Inc Project										
Age-adjusted percentage of	adults with poor mental health for 14 or more days in the last month	Pass & Ongoing	1							
	Enter Reviewer Comment									
Age-adjusted preventable h	ospitalizations rate per 10,000 - Aged 18+ years	Pass & Ongoing	1							
	Enter Reviewer Comment									
Age-adjusted preventable h White non-Hispanics	ospitalizations rate per 10,000 - Aged 18+ years – Ratio of Black non-Hispanics to	Pass & Ongoing	1							
	Enter Reviewer Comment									
	Total		11.00							



Save & Return Print Achievement Value (AV) Scorecard DY3, Q2 July 1, 2017 - September 30, 2017 (Payment Quarter) Finger Lakes Performing Provider Systems, Inc. - Project 4.b.ii

Project Snapshot							
Project Domain	Domain 4: Population-wide Projects: New York's						
Project ID 4.b.ii							
	Increase Access to High Quality Chronic Disease						
Project Title	Preventive Care and Management in Both Clinical						
	and Community Settings						

	Payment Snapshot	
1	DY3, Q2 Payment Available	\$ 3,148,556
	DY3, Q2 Payment Earned	\$ 3,148,556

	4.b.ii Scoresheet										
Domain	Component	Review Status	AVs Available	Net AVs Awarded	Percentage AV	Domain Funding % (DY3)	Domain Funding % (DY3, Q2)	Payment Available (\$)	Net Payment Earned (\$)		
	Domain 1 Organizational	Complete	5.00	5.00	100%						
Domain 1	Project Implementation Speed	N/A	0.00	0.00	0%	40%	40% 40%		1,259,422		
	Patient Engagement Speed	N/A	0.00	0.00	0%						
	Domain 1 Subtotal		5.00	5.00	100%	40%	40%	1,259,422	1,259,422		
Domain 4	Domain 4 Pay for Reporting (P4R)	Complete	17.00	17.00	100%	60%	60%	1,889,134	1,889,134		
Domain 4	Domain 4 Pay for Performance (P4P) N/A		N/A	N/A	N/A	0%	0%	-	-		
	Domain 4 Subtotal			17.00	100%	60%	60%	1,889,134	1,889,134		
	Total	Complete	22.00	22.00	100%	100%	100%	3,148,556	3,148,556		

Total Project 4.b.ii AVs Awarded: 22 out of 22

	Domain 4 Pay for Performance and Pay for Reporting						
AV Driving	Measure	Reviewer Status	AVs Awarded				
	Percentage of premature death (before age 65 years)	Pass & Ongoing	1				



Save	&	Return	

Print

	Enter Reviewer Comment		
	Percentage of premature death (before age 65 years) – Ratio of Black non-Hispanics to White non-Hispanics	Pass & Ongoing	1
	Enter Reviewer Comment		
	Percentage of premature death (before age 65 years) – Ratio of Hispanics to White non-Hispanics	Pass & Ongoing	1
	Enter Reviewer Comment		
	Age-adjusted preventable hospitalizations rate per 10,000 - Aged 18+ years	Pass & Ongoing	1
	Enter Reviewer Comment		
	Age-adjusted preventable hospitalizations rate per 10,000 - Aged 18+ years – Ratio of Black non-Hispanics to White non-Hispanics	Pass & Ongoing	1
	Enter Reviewer Comment		
	Age-adjusted preventable hospitalizations rate per 10,000 - Aged 18+ years – Ratio of Hispanics to White non- Hispanics	Pass & Ongoing	1
	Enter Reviewer Comment		
	Percentage of adults with health insurance - Aged 18- 64 years	Pass & Ongoing	1
	Enter Reviewer Comment		
	Age-adjusted percentage of adults who have a regular health care provider - Aged 18+ years	Pass & Ongoing	1
	Enter Reviewer Comment		



Save & Return	Achievement Value (AV) Scorecard DY3, Q2 July 1, 2017 - September 30, 2017 (Payment Quarter)				
Print	Finger Lakes Performing	Provider Systems, Inc I	Project 4.b.ii		
Percentage of adults who ar	e obese	Pass & Ongoing	1		
Enter Reviewer Comment					
Percentage of children and a	adolescents who are obese	Pass & Ongoing	1		
	Enter Reviewer Comment				
Percentage of cigarette smo	king among adults	Pass & Ongoing	1		
Enter Reviewer Comment					
Percentage of adults who re 75 years	ceive a colorectal cancer screening based on the most recent guidelines - Aged 50-	Pass & Ongoing	1		

		00	
	Enter Reviewer Comment		
	Percentage of children and adolescents who are obese	Pass & Ongoing	1
	Enter Reviewer Comment		
Perce	Percentage of cigarette smoking among adults	Pass & Ongoing	1
	Enter Reviewer Comment		
	Percentage of adults who receive a colorectal cancer screening based on the most recent guidelines - Aged 50- 75 years	Pass & Ongoing	1
	Enter Reviewer Comment		
	Asthma emergency department visit rate per 10,000	Pass & Ongoing	1
	Enter Reviewer Comment		
• F	Asthma emergency department visit rate per 10,000 - Aged 0-4 years	Pass & Ongoing	1
	Enter Reviewer Comment		
A	Age-adjusted heart attack hospitalization rate per 10,000	Pass & Ongoing	1
	Enter Reviewer Comment		
	Rate of hospitalizations for short-term complications of diabetes per 10,000 - Aged 6- 17 years	Pass & Ongoing	1

NEW YORK STATEDepartment of HealthMedicaid Redesign TeamNew York State Department of HealthNew York State Department of HealthDelivery System Reform Incentive Payment (DSRIP) Program			
Save & Return       Achievement Value (AV) Scorecard DY3, Q2 July 1, 2017 - September 30, 2017 (Payment Quar         Print       Finger Lakes Performing Provider Systems, Inc Project 4			
	Enter Reviewer Comment		
	Rate of hospitalizations for short-term complications of diabetes per 10,000 – Aged 18+ years	Pass & Ongoing	1
	Enter Reviewer Comment		
Total			