

> Achievement Value (AV) Scorecard Millennium Collaborative Care

General Instructions										
Step	Description/Link	Image								
1. Enable Content	Click "Enable Content" at the top of the screen to enable macros.	U SECURITY WARNING Macros have been disabled. Enable Content								
2. Review AV Scorecard Overview	The AV scorecard Overview is a summary of the report	Click to Access AV Scorecard Overview								

Functionality										
Step	Description/Link	Image								
1. Print	All tabs include a print button in the upper left hand corner. The AV Scorecard Overview tab also includes a "Print All" button which will print all relevany reports.	Print All								
2. Access Detailed Project Reports and return to AV Scorecard Overview	The AV Scorecard Overview tab is the landing page from which detailed project reports can be viewed. From the AV Scorecard Overview" click the relevant project button to access the project tab. From the project tab click "Save and Return" to access the AV Scorecard Overview	Project tilk (rick on the purple fink below to access each inkinklaur project report) Domain (- Organizational (All Projects) All Adjustments (Column) 2.8.5 2.8.5 2.8.5 2.8.5 2.8.5 2.8.5								
3. Show or Hide reviewer comments	Each project tab includes a Show/Hide Reviewer Comments button on the left hand side of the screen. Click "Show Reviewer Comments" to show comments and "Hide Reviewer Comments" to hide comments.	Hide Reviewer Comments								



Print Summary Print All Achievement Value (AV) Scorecard Millennium Collaborative Care

PPS Information							
Quarter DY3, Q2 July 1, 2017 - September 30, 2017 (Payment Quarter)							
PPS	Millennium Collaborative Care						
PPS Number	48						

Achievement Value (AV) Scorecard Summary										
Project Link (click on the purple link below to access		AV [Data	Payme	ent Data					
each individual project report)	AVs Available	AVs Awarded	AV Adjustment	Net AVs Awarded	DY3, Q2 Payment Available	DY3, Q2 Payment Earned				
Domain I Organizational (All Projects)	5.00	5.00	0.00	5.00	Organizational funds are embed within each project's paymen					
2.a.i	20.00	20.00	0.00	20.00	\$ 1,819,379	\$ 1,819,379				
2.b.iii	22.00	21.67	0.00	21.67	\$ 1,364,916	\$ 1,312,919				
2.b.vii	21.00	21.00	0.00	21.00	\$ 1,332,045	\$ 1,332,045				
2.b.viii	21.00	21.00	0.00	21.00	\$ 1,462,001	\$ 1,462,001				
2.d.i	10.00	9.00	0.00	9.00	\$ 1,336,958	\$ 1,158,697				
3.a.i	17.00	9.50	0.00	9.50	\$ 2,514,751	\$ 1,342,697				
3.a.ii	16.00	9.00	0.00	9.00	\$ 2,404,179	\$ 1,352,351				
3.b.i	14.00	14.00	0.00	14.00	\$ 1,914,760	\$ 1,914,760				
3.f.i	13.00	13.00	0.00	13.00	\$ 2,079,290	\$ 2,079,290				

NEW YORK STATE Of Health Medicaid Redesign Team		New York State Department of Health Delivery System Reform Incentive Payment (DSRIP) Program									
Print Summary Print All					A			(AV) Scorecard aborative Care			
4.a.i	16.00	16.00	0.00	16.00	\$	1,299,556	\$	1,299,556			
4.d.i	32.00	32.00	0.00	32.00	\$	1,559,467	\$	1,559,467			
AV Adjustments (Column F)											
Total	202.00	186.17	0.00	186.17	\$	19,087,302	\$	16,633,162			



Print

New York State Department of Health Delivery System Reform Incentive Payment (DSRIP) Program

Achievement Value (AV) Scorecard DY3, Q2 July 1, 2017 - September 30, 2017 (Payment Millennium Collaborative Care - Domain 1 Organizational AVs

Domain I Organizational Scoresheet											
Domain I Organizational	Review Status	AVs Available	AVs Awarded	Adjustments	Net AVs	AV					
Workforce Strategy	Complete	1.00	1.00	0.00	1.00	100%					
Section 01 - Budget	Complete	1.00	1.00	0.00	1.00	100%					
Section 02 - Governance	Complete	1.00	1.00	0.00	1.00	100%					
Section 03 - Financial Sustainability	Complete	1.00	1.00	0.00	1.00	100%					
Section 04 - Cultural Competency & Health Literacy	Complete	1.00	1.00	0.00	1.00	100%					
Section 05 - IT Systems and Processes	Complete	N/A	N/A	N/A	N/A	N/A					
Section 06 - Performance Reporting	Complete	N/A	N/A	N/A	N/A	N/A					
Section 07 - Practitioner Engagement	Complete	N/A	N/A	N/A	N/A	N/A					
Section 08 - Population Health Management	Complete	N/A	N/A	N/A	N/A	N/A					
Section 09 - Clinical Integration	Complete	N/A	N/A	N/A	N/A	N/A					
Section 10 - General Project Reporting	Complete	N/A	N/A	N/A	N/A	N/A					
Total	Complete	5.00	5.00	0.00	5.00	100%					

Net Organizational AVs Awarded: 5 out of 5

Hide Reviewer Comments

	Workforce Strategy										
Process Measure	AV Driving	Milestone	Required Due Date	Committed Due Date	Milestone Status	Reviewer Status	AV Awarde				
Workforce Strategy Budget Updates		Workforce Strategy Spending (Baseline)	Ongoing	N/A	Completed	Pass & Complete					



S	ave & R	eturn	Achieveme			Q2 July 1, 2017 - September 30,					
	Prin	t	Millennium Collaborative Care - Domain 1 Organiz								
	•	1. Define target workforce state (in line with DSRIP program's goals)	6/30/2016	N/A	Completed	Pass & Complete					
	•	2. Create a workforce transition roadmap for achieving defined target workforce	9/30/2016	N/A	Completed	Pass & Complete					
Additional Workforce Strategy	•	 Perform detailed gap analysis between current state assessment of workforce and projected future state 	9/30/2016	N/A	Completed	Pass & Complete					
Budget											
Updates (non AV- driving)		4. Produce a compensation and benefit analysis, covering impacts on both retrained and redeployed staff, as well as new hires, particularly focusing on full and partial placements	6/30/2016	N/A	Completed	Pass & Complete					
		5. Develop training strategy	9/30/2016	N/A	Completed	Pass & Complete					
		Major Risks to Implementation & Risk Mitigation Strategies	N/A	N/A	In Process	Pass & Ongoing					



Sa	ive & R	eturn	Achievem			2 July 1, 2017 - September 30,	
2000 - P. 1990 - P. 1990	Prin				Millennium Colle	aborative Care - Domain 1 Orgo	anizational AV
	•	Major Dependencies on Organizational Workstreams	N/A	N/A	In Process	Pass & Ongoing	
Additional Workforce	•	Roles and Responsibilities	N/A	N/A	In Process	Pass & Ongoing	
Strategy Topic Areas	•	Key Stakeholders	N/A	N/A	In Process	Pass & Ongoing	N/A
	•	IT Expectations	N/A	N/A	In Process	Pass & Ongoing	
	•	Progress Reporting	N/A	N/A	In Process	Pass & Ongoing	
			Total				1

Section 01 Budget **Required Due Committed Due** Process AV Milestone **Reviewer Status** AV Awarded Milestone Measure Driving Date Date Status Pass & Complete Module 1.1 - PPS Budget Report (Baseline) Ongoing N/A Completed



Save & Return
Print

Achievement Value (AV) Scorecard DY3, Q2 July 1, 2017 - September 30, 2017 (Payment Millennium Collaborative Care - Domain 1 Organizational AVs

	Module 1.2 - PPS Budget Report (Quarterly	Ongoing	N/A	In Process	Pass & Ongoing	
Quarterly Project						
Reports, Project	Module 1.3 - PPS Flow of Funds (Baseline)	Ongoing	N/A	Completed	Pass & Complete	
Budget and Flow of						
Funds	Module 1.4 - PPS Flow of Funds (Quarterly)	Ongoing	N/A	In Process	Pass & Ongoing	
	Quarterly Progress Reports	N/A	N/A	In Process	Pass & Ongoing	
		Total				

	Section 02 Governance									
Process Measure	AV Driving	Milestone	Required Due Date	Committed Due Date	Milestone Status	Reviewer Status	AV Awarded			
		1. Finalize governance structure and sub- committee structure	9/30/2015	N/A	Completed	Pass & Complete				
Governance Structure		 Establish a clinical governance structure, including clinical quality committees for each DSRIP project 	12/31/2015	N/A	Completed	Pass & Complete				



Achievement Value (AV) Scorecard DY3, Q2 July 1, 2017 - September 30, 2017 (Payment Millennium Collaborative Care - Domain 1 Organizational AVs Print Updates 1 3. Finalize bylaws and policies or 9/30/2015 N/A Pass & Complete Completed Committee Guidelines where applicable 4. Establish governance structure Governance 12/31/2015 N/A Pass & Complete Completed reporting and monitoring processes Process Update 5. Finalize community engagement plan, including communications with the public Pass & Complete N/A N/A Completed and non-provider organizations (e.g. schools, churches, homeless services, 6. Finalize partnership agreements or N/A N/A Pass & Complete Completed contracts with CBOs Additional 7. Finalize agency coordination plan Governance aimed at engaging appropriate public N/A Milestones N/A N/A Completed Pass & Complete sector agencies at state and local levels (non AV-(e.g. local departments of health and driving) 8. Finalize workforce communication and N/A N/A Completed Pass & Complete engagement plan

Save & Return



Save & Return		Achievem	Achievement Value (AV) Scorecard DY3, Q2 July 1, 2017 - September Millennium Collaborative Care - Domain 1				
	Print				Millennium Collai	borative Care - Domain 1 Org	
		9. Inclusion of CBOs in PPS Implementation	N/A	N/A	Completed	Pass & Complete	
		Major Risks to Implementation & Risk Mitigation Strategies	N/A	N/A	In Process	Pass & Ongoing	
		Major Dependencies on Organizational Workstreams	N/A	N/A	In Process	Pass & Ongoing	
	•	Roles and Responsibilities	N/A	N/A	In Process	Pass & Ongoing	
dditional							
opic Areas		Key Stakeholders	N/A	N/A	In Process	Pass & Ongoing	
		IT Expectations	N/A	N/A	In Process	Pass & Ongoing	
			2	-			
		Progress Reporting	N/A	N/A	In Process	Pass & Ongoing	
			Total				

Section 03 Financial Sustainability



Save & Return

Print

Achievement Value (AV) Scorecard DY3, Q2 July 1, 2017 - September 30, 2017 (Payment Millennium Collaborative Care - Domain 1 Organizational AVs

Process Measure	AV Driving	Milestone	Required Due Date	Committed Due Date	Milestone Status	Reviewer Status	AV Awarded
		1. Finalize PPS finance structure, including reporting structure	12/31/2015	N/A	Completed	Pass & Complete	
	•	2. Perform network financial health current state assessment and develop financial sustainability strategy to address key issues.	3/31/2016	N/A	Completed	Pass & Complete	
Financial							
Stability Update		 Finalize Compliance Plan consistent with New York State Social Services Law 363-d 	12/31/2015	N/A	Completed	Pass & Complete	1
		4. Develop a Value Based Needs Assessment "VNA"	3/31/2017	N/A	Completed	Pass & Complete	
		Major Risks to Implementation & Risk Mitigation Strategies	N/A	N/A	In Process	Pass & Ongoing	
-							
		Major Dependencies on Organizational Workstreams	N/A	N/A	In Process	Pass & Ongoing	



Save & Return

Print

New York State Department of Health Delivery System Reform Incentive Payment (DSRIP) Program

Achievement Value (AV) Scorecard DY3, Q2 July 1, 2017 - September 30, 2017 (Payment Millennium Collaborative Care - Domain 1 Organizational AVs

		Roles and Responsibilities	N/A	N/A	In Process	Pass & Ongoing	
Additional Financial	•						N/A
Stability Topic Areas		Key Stakeholders	N/A	N/A	In Process	Pass & Ongoing	N/A
		IT Expectations	N/A	N/A	In Process	Pass & Ongoing	
		Progress Reporting	N/A	N/A	In Process	Pass & Ongoing	
			Total				1

Section 04 Cultural Competency & Health Literacy									
Process Measure	AV Driving	Milestone	Required Due Date	Committed Due Date	Milestone Status	Reviewer Status	AV Awarded		
		 Finalize cultural competency / health literacy strategy. 	12/31/2015	N/A	Completed	Pass & Complete			
Cultural Competency /Health Literacy	•	2. Develop a training strategy focused on addressing the drivers of health disparities (beyond the availability of language- appropriate material).	6/30/2016	N/A	Completed	Pass & Complete	1		



Achievement Value (AV) Scorecard DY3, Q2 July 1, 2017 - September 30, 2017 (Payment

	Print				Millennium Collo	aborative Care - Domain 1 Orga
		Major Risks to Implementation & Risk Mitigation Strategies	N/A	N/A	In Process	Pass & Ongoing
Additional Cultural Competency /Health Literacy		Major Dependencies on Organizational Workstreams	N/A	N/A	In Process	Pass & Ongoing
		Roles and Responsibilities	N/A	N/A	In Process	Pass & Ongoing
		Key Stakeholders	N/A	N/A	In Process	Pass & Ongoing
pic Areas						
		IT Expectations	N/A	N/A	In Process	Pass & Ongoing
-						
		Progress Reporting	N/A	N/A	In Process	Pass & Ongoing
			Total			

	Section 05 IT Systems and Processes							
Process Measure	AV Driving	Milestone	Required Due Date	Committed Due Date	Milestone Status	Reviewer Status	AV Awarded	

Save & Return



_

New York State Department of Health Delivery System Reform Incentive Payment (DSRIP) Program

S	ave & R	eturn	Achievement Value (AV) Scorecard DY3, Q2 July 1, 2017 - September 30, 2017 (Pay						
	Prin	t			Millennium Coll	aborative Care - Domain 1 Orga	inizational AVs		
	•	1. Perform current state assessment of IT capabilities across network, identifying any critical gaps, including readiness for data sharing and the implementation of interoperable IT platform(s).	9/30/2016	N/A	Complete	Pass & Complete			
		2. Develop an IT Change Management Strategy.	12/31/2016	N/A	Complete	Pass & Complete			
IT Systems and Processes									
		3. Develop roadmap to achieving clinical data sharing and interoperable systems across PPS network	12/31/2016	N/A	Complete	Pass (with Exception) & Complete	N/A		
		4. Develop a specific plan for engaging attributed members in Qualifying Entities	N/A	N/A	In Process	Pass & Ongoing			
		5. Develop a data security and confidentiality plan.	N/A	N/A	In Process	Pass & Ongoing			
		Major Risks to Implementation & Risk Mitigation Strategies	N/A	N/A	In Process	Pass & Ongoing			
		Major Dependencies on Organizational Workstreams	N/A	N/A	In Process	Pass & Ongoing			



Progress Reporting

0

New York State Department of Health Delivery System Reform Incentive Payment (DSRIP) Program

Pass & Ongoing

Pass & Ongoing

Pass & Ongoing

N/A

0

S	ave & Re	turn	Achieveme	ent Value (AV
	Print			
Additional				
IT Systems and Processes Topic Areas		Roles and Responsibilities	N/A	N/A
		Key Stakeholders	N/A	N/A

Achievement Value (AV) Scorecard DY3, Q2 July 1, 2017 - September 30, 2017 (Payment Millennium Collaborative Care - Domain 1 Organizational AVs

In Process

In Process

In Process

N/A

Section 06 Performance Reporting								
Process Measure	AV Driving	Milestone	Required Due Date	Committed Due Date	Milestone Status	Reviewer Status	AV Awarded	
		1. Establish reporting structure for PPS- wide performance reporting and communication.	N/A	N/A	In Process	Pass & Ongoing	N/A	
Performanc e Reporting	•	2. Develop training program for organizations and individuals throughout the network, focused on clinical quality and performance reporting.	N/A	N/A	In Process	Pass & Ongoing	N/A	

N/A

Total



Save & Return

New York State Department of Health Delivery System Reform Incentive Payment (DSRIP) Program

	Print				Willennium Colle	aborative Care - Domain 1 Orga	nizational AVs
		Major Risks to Implementation & Risk Mitigation Strategies	N/A	N/A	In Process	Pass & Ongoing	
	•	Major Dependencies on Organizational Workstreams	N/A	N/A	In Process	Pass & Ongoing	
							N/A
		Roles and Responsibilities	N/A	N/A	In Process	Pass & Ongoing	
Additional Performanc							
e Reporting Topic Areas		Key Stakeholders	N/A	N/A	In Process	Pass & Ongoing	
		IT Expectations	N/A	N/A	In Process	Pass & Ongoing	
		Progress Reporting	N/A	N/A	In Process	Pass & Ongoing	
			Total				0

Achievement Value (AV) Scorecard DY3, Q2 July 1, 2017 - September 30, 2017 (Payment Millennium Collaborative Care - Domain 1 Organizational AVs

	Section 07 Practitioner Engagement								
Process Measure	AV Driving	Milestone	Required Due Date	Committed Due Date	Milestone Status	Reviewer Status	AV Awarded		
		1. Develop Practitioners communication and engagement plan.	12/31/2016	N/A	Completed	Pass & Complete			



Achievement Value (AV) Scorecard DY3, Q2 July 1, 2017 - September 30, 2017 (Payment

Millennium Collaborative Care - Domain 1 Organizational AVs Print 2. Develop training / education plan Practitioner N/A targeting practioners and other Engagement Pass & Complete professional groups, designed to educate 12/31/2016 N/A Completed them about the DSRIP program and your PPS-specific quality improvement agenda. Major Risks to Implementation & Risk N/A N/A Pass & Ongoing In Process Mitigation Strategies Major Dependencies on Organizational N/A Pass & Ongoing N/A In Process Workstreams **Roles and Responsibilities** N/A N/A In Process Pass & Ongoing Additional Practitioner N/A Engagement Key Stakeholders N/A N/A Pass & Ongoing In Process Topic Areas N/A Pass & Ongoing **IT Expectations** N/A In Process Pass & Ongoing Progress Reporting N/A N/A In Process

Save & Return

NEW YORK STATE Of Health Medicaid Redesign Team	New York State Depart Delivery System Reform Incentive Payment (I	
Save & Return	Achievement Value (AV) Scorecard DY3, Q2 July 1, 2017 - September 30, 2	
Print	Millennium Collaborative Care - Domain 1 Orga	nizational AVs
	Total	0

Section 08 Population Health Management									
Process Measure	AV Driving	Milestone	Required Due Date	Committed Due Date	Milestone Status	Reviewer Status	AV Awarc		
		 Develop population health management roadmap. 	N/A	N/A	In Process	Pass & Ongoing	N/A		
Population									
Health		2. Finalize PPS-wide bed reduction plan.	N/A	N/A	In Process	Pass & Ongoing	N/A		
		Major Risks to Implementation & Risk Mitigation Strategies	N/A	N/A	In Process	Pass & Ongoing			
		Major Dependencies on Organizational Workstreams	N/A	N/A	In Process	Pass & Ongoing			
		Roles and Responsibilities	N/A	N/A	In Process	Pass & Ongoing			
Additional Population							N/A		
Health Topic Areas		Key Stakeholders	N/A	N/A	In Process	Pass & Ongoing	,,,		



Save & Return

New York State Department of Health Delivery System Reform Incentive Payment (DSRIP) Program

Achievement Value (AV) Scorecard DY3, Q2 July 1, 2017 - September 30, 2017 (Payment

Print			1	Millennium Colle	aborative Care - Domain 1 Orgo
	IT Expectations	N/A	N/A	In Process	Pass & Ongoing
			·		
	Progress Reporting	N/A	N/A	In Process	Pass & Ongoing
		Total			

			Section 09 Clinic	al Integration			
Process Measure	AV Driving	Milestone	Required Due Date	Committed Due Date	Milestone Status	Reviewer Status	AV Awarded
		1. Perform a clinical integration 'needs assessment'.	N/A	N/A	In Process	Pass & Ongoing	N/A
Clinical							N/A
Integration		2. Develop a Clinical Integration strategy.	N/A	N/A	In Process	Pass & Ongoing	N/A
							N/A
		Major Risks to Implementation & Risk Mitigation Strategies	N/A	N/A	In Process	Pass & Ongoing	
		Major Dependencies on Organizational Workstreams	N/A	N/A	In Process	Pass & Ongoing	
		Roles and Responsibilities	N/A	N/A	In Process	Pass & Ongoing	



Save & Return		turn	Achievement Value (AV) Scorecard DY3, Q2 July 1, 2017 - September 30, 2 Millennium Collaborative Care - Domain 1 Orga					
	Print			I	Villennium Colle	aborative Care - Domain 1 Orga	nizational AVs	
Additional Clinical Integration Topic Areas							N/A	
		Key Stakeholders	N/A	N/A	In Process	Pass & Ongoing	1974	
		IT Expectations	N/A	N/A	In Process	Pass & Ongoing		
		Progress Reporting	N/A	N/A	In Process	Pass & Ongoing		
			Total				0	





AV Adjustment Scoresheet									
	AVs Per	Total	Total AVs	Total AVs Awarded		Adjusted	Net AVs Awarded		
Adjustment	Project	Projects	Available	Net	Percentage		Net	Percentage AV	
		Selected		Awarded	AV	Avs	Awarded	reitentage Av	
Organizational Adjustments (applied to all projects)	5.00	11.00	55.00	55.00	100%	0.00	55.00	100%	
Project Adjustments (applied to one project only)	Various	11.00	147.00	131.17	89%	0.00	131.17	89%	
Total			202.00	186.17	92%	0.00	186.17	92%	

Hid	le Reviewer Comments	Organizational	Project Adjustments							
	No AV Adjustments									
	Please note that there are no AV adjustments for Millennium Collaborative Care in DY2, Q1									



Save & Return

Print

New York State Department of Health Delivery System Reform Incentive Payment (DSRIP) Program

Millennium Collaborative Care - Project 2.a.i

\$

1,819,379

 Project Snapshot

 Project Domain
 System Transformation Projects (Domain 2)

 Project ID
 2.a.i

 Project Title
 Create an Integrated Delivery System focused on Evidence Based Medicine and Population Health Management

Payment Snaps	shot	
DY3. O2 Payment Available	Ś	1.819.379

Achievement Value (AV) Scorecard DY3, Q2 July 1, 2017 - September 30, 2017 (Payment Quarter)

			2.a.i Scores	heet					
Domain	Component	Review Status	AVs Available	Net AVs Awarded	Percentage AV	Domain Funding % (DY3)	Domain Funding % (DY3, Q2)	Payment Available (\$)	Net Payment Earned (\$)
	Domain 1 Organizational	Complete	5.00	5.00	100%	40%	80%	1,455,503	1,455,503
Domain 1	Project Implementation Speed	N/A	0.00	0.00	0%				
	Patient Engagement Speed	N/A	0.00	0.00	0%				
	Domain 1 Subtotal		5.00	5.00	100%	40%	80%	1,455,503	1,455,503
Domain 2	Domain 2 Pay for Reporting (P4R)	Complete	15.00	15.00	100%	10%	20%	363,876	363,876
Domain 2	Domain 2 Pay for Performance (P4P	N/A	N/A	N/A	N/A	50%	0%	-	-
	Domain 2 Subtotal			15.00	100%	60%	20%	363,876	363,876
	Total Complete			20.00	100%	100%	100%	1,819,379	1,819,379

DY3, Q2 Payment Earned

Total Project 2.a.i AVs Awarded: 20 out of 20

Hide Reviewer Comments

	Domain 1 Project Milestones Project 2.a.i									
AV Driving	Project Requirement and Metric/Deliverable	Required Due Date	Committed Due Date	Milestone Status	Reviewer Status	AVs Awarded				
	Module 1 - Major risks to implementation and mitigation strategies	Ongoing	N/A		Pass & Ongoing	N/A				
	Enter Reviewer Comment									



Save & Return Print

•	Module 2 - Project Implementation Speed	Ongoing	N/A	In Process	Pass & Ongoing	0.00	
	Enter Revie	wer Commen	nt				
	Total						

	Domain 1 Project Prescribed N	lilestones P	roject 2.a.i						
AV Driving	Project Requirement and Metric/Deliverable	Required Due Date	Committed Due Date	Milestone Status	Reviewer Status	AVs Awarded			
	1. All PPS providers must be included in the Integrated Delivery System. The IDS should include all medical, behavioral, post-acute, long-term care, and community-based service providers within the PPS network; additionally, the IDS structure must include payers and social service organizations, as necessary to support its strategy.			In Process	Pass & Ongoing	N/A			
	Enter Reviewer Comment								
	2. Utilize partnering HH and ACO population health management systems and capabilities to implement the PPS' strategy towards evolving into an IDS.	3/31/2017	3/31/2017	In Process	Pass & Complete	N/A			
	Enter Reviewer Comment								
	3. Ensure patients receive appropriate health care and community support, including medical and behavioral health, post-acute care, long term care and public health services.	3/31/2017	3/31/2017	In Process	Pass & Complete	N/A			
	Enter Reviewer Comment								
	4. Ensure that all PPS safety net providers are actively sharing EHR systems with local health information exchange/RHIO/SHIN-NY and sharing health information among clinical partners, including directed exchange (secure messaging), alerts and patient record look up, by the end of Demonstration Year (DY) 3.			In Process	Pass & Ongoing	N/A			



Save & Return Print

Enter Reviewer Comment								
5. Ensure that EHR systems used by participating safety net providers meet Meaningful Use and PCMH Level 3 standards and/or APCM by the end of Demonstration Year 3.			In Process	Pass & Ongoing	N/A			
Enter Reviewer Comment								
6. Perform population health management by actively using EHRs and other IT platforms, including use of targeted patient registries, for all participating safety net providers.			In Process	Pass & Ongoing	N/A			
Enter Reviewer Comment								
7. Achieve 2014 Level 3 PCMH primary care certification and/or meet state-determined criteria for Advanced Primary Care Models for all participating PCPs, expand access to primary care providers, and meet EHR Meaningful Use standards by the end of DY 3.			In Process	Pass & Ongoing	N/A			
Enter Reviewer Comment								
8. Contract with Medicaid Managed Care Organizations and other payers, as appropriate, as an integrated system and establish value-based payment arrangements.			In Process	Pass & Ongoing	N/A			
Enter Reviewer Comment								
9. Establish monthly meetings with Medicaid MCOs to discuss utilization trends, performance issues, and payment reform.	3/31/2017	3/31/2017	In Process	Pass & Complete	N/A			
Enter Reviewer Comment								
10. Re-enforce the transition towards value-based payment reform by aligning provider compensation to patient outcomes.			In Process	Pass & Ongoing	N/A			
Enter Reviewer Comment								



Save & Return Print

11. Engage patients in the integrated delivery system through outreach and navigation activities, leveraging community health workers, peers, and culturally competent community-based organizations, as		In Process	Pass & Ongoing	N/A		
Enter Reviewer Comment						
Total						

	Domain 2 Pay for Performance and Pay for Reporting Project 2.a.i		
AV Driving	Measure	Reviewer Status	AVs Awarded
	Adult Access to Preventive or Ambulatory Care - 20 to 44 years	Pass & Ongoing	0.3333333
	Enter Reviewer Comment		
	Adult Access to Preventive or Ambulatory Care - 45 to 64 years	Pass & Ongoing	0.3333333
	Enter Reviewer Comment		
	Adult Access to Preventive or Ambulatory Care - 65 and older	Pass & Ongoing	0.3333333
	Enter Reviewer Comment		
	CAHPS Measures - Care Coordination with provider up-to-date about care received from other providers	Pass & Ongoing	1
	Enter Reviewer Comment		
	Children's Access to Primary Care- 12 to 24 months	Pass & Ongoing	0.25
	Enter Reviewer Comment		



Save & Return Print

Children's Access to Primary Care- 25 months to 6 years	Pass & Ongoing	0.25
Enter Reviewer Comment		
Children's Access to Primary Care- 7 to 11 years	Pass & Ongoing	0.25
Enter Reviewer Comment		
Children's Access to Primary Care- 12 to 19 years	Pass & Ongoing	0.25
Enter Reviewer Comment		
Getting Timely Appointments, Care and information (Q6, 8, 10, and 12)	Pass & Ongoing	0.5
Enter Reviewer Comment		
Helpful, Courteous, and Respectful Office Staff (Q24 and 25)	Pass & Ongoing	0.5
Enter Reviewer Comment		
H-CAHPS – Care Transition Metrics	Pass & Ongoing	1
Enter Reviewer Comment		
Medicaid Spending on ER and Inpatient Services ±	Pass & Ongoing	1
Enter Reviewer Comment		
Medicaid spending on Primary Care and community based behavioral health care	Pass & Ongoing	1
	Enter Reviewer Comment Children's Access to Primary Care- 7 to 11 years Enter Reviewer Comment Children's Access to Primary Care- 12 to 19 years Children's Access to Primary Care- 12 to 19 years Getting Timely Appointments, Care and information (Q6, 8, 10, and 12) Enter Reviewer Comment Helpful, Courteous, and Respectful Office Staff (Q24 and 25) Enter Reviewer Comment H-CAHPS – Care Transition Metrics Enter Reviewer Comment Medicaid Spending on ER and Inpatient Services ± Enter Reviewer Comment	Enter Reviewer Comment Children's Access to Primary Care- 7 to 11 years Pass & Ongoing Enter Reviewer Comment Pass & Ongoing Children's Access to Primary Care- 12 to 19 years Pass & Ongoing Enter Reviewer Comment Pass & Ongoing Children's Access to Primary Care- 12 to 19 years Pass & Ongoing Enter Reviewer Comment Pass & Ongoing Getting Timely Appointments, Care and information (Q6, 8, 10, and 12) Pass & Ongoing Enter Reviewer Comment Pass & Ongoing Helpful, Courteous, and Respectful Office Staff (Q24 and 25) Pass & Ongoing H+CAHPS - Care Transition Metrics Pass & Ongoing Enter Reviewer Comment Pass & Ongoing Medicaid Spending on ER and Inpatient Services ± Pass & Ongoing Enter Reviewer Comment Pass & Ongoing



Save & Return Achievement Value (AV) Scorecard DY3, Q2 July 1, 2017 - September 30, 2017 (Payment Quarter) Millennium Collaborative Care - Project 2.a.i Print Enter Reviewer Comment Pass & Ongoing PDI 90- Composite of all measures +/-1 Enter Reviewer Comment Percent of eligible providers with participating agreements with RHIOs, meeting Meaningful Use criteria and Pass & Ongoing 1 able to participate in bidirectional exchange Enter Reviewer Comment Pass & Ongoing Percent of PCP meeting PCMH (NCQA) or Advance Primary Care (SHIP) standards 1 Enter Reviewer Comment Percent of total Medicaid provider reimbursement received through sub-capitation or other forms of non-FFS Pass & Ongoing 1 reimbursement Enter Reviewer Comment Potentially Avoidable Emergency Room Visits Pass & Ongoing 1 Enter Reviewer Comment Pass & Ongoing Potentially Avoidable Readmissions 1 Enter Reviewer Comment PQI 90 - Composite of all measures +/-Pass & Ongoing 1 Enter Reviewer Comment

NY S	Department TATE of Health	Medicaid Redesign Team		New York State Departme m Incentive Payment (DSF	
	Save & Return Print		Achievement Value (AV) Scorecard DY3, Q2 July 1, 2017 - Se Millen	ptember 30, 2017 (Payme nium Collaborative Care -	-
	Primary Care - Length	of Relationship - Q3		Pass & Ongoing	0.5
			Enter Reviewer Comment		
	Primary Care - Usual S	Source of Care - Q2		Pass & Ongoing	0.5
			Enter Reviewer Comment		
Total 15.0					



Save & Return Print Achievement Value (AV) Scorecard DY3, Q2 July 1, 2017 - September 30, 2017 (Payment Quarter) Millennium Collaborative Care - Project 2.b.iii

	Project Snapshot	Payment Snapshot	
Project Domain	System Transformation Projects	DY3, Q2 Payment Available	\$ 1,364,916
Project ID	2.b.iii	DY3, Q2 Payment Earned	\$ 1,312,919
Project Title	ED care triage for at-risk populations		

	2.b.iii Scoresheet									
Domain	Component	Review Status	AVs Available	Net AVs Awarded	Percentage AV	Domain Funding % (DY3)	Domain Funding % (DY3, Q2)	Payment Available (\$)	Net Payment Earned (\$)	
	Domain 1 Organizational	Complete	5.00	5.00	100%	40% 8				
Domain 1	Project Implementation Speed	Complete	1.00	0.67	67%		80%	1,091,932	1,039,936	
	Patient Engagement Speed	Complete	1.00	1.00	100%					
	Domain 1 Subtotal		7.00	6.67	95%	40%	80%	1,091,932	1,039,936	
Domain 2	Domain 2 Pay for Reporting (P4R)	Complete	15.00	15.00	100%	10%	20%	272,983	272,983	
Domain 2	Domain 2 Pay for Performance (P4P)	N/A	N/A	N/A	N/A	50%	0%	-	-	
	Domain 2 Subtotal			15.00	100%	60%	20%	272,983	272,983	
	Total	Complete	22.00	21.67	98%	100%	100%	1,364,916	1,312,919	

Total Project 2.b.iii AVs Awarded: 21.67 out of 22

Hide Reviewer Comments

Domain 1 Project Milestones Project 2.b.iii								
AV Driving	Project Requirement and Metric/Deliverable	Required Due Date	Committed Due Date	Milestone Status	Reviewer Status	AVs Awarded		
	Module 1 - Major risks to implementation and mitigation strategies	Ongoing	N/A	In Process	Pass & Ongoing	N/A		

Achievement Value (AV) Scorecard DY3, Q2 July 1, 2017 - September 30, 2017 (Payment Quarter) Millennium Collaborative Care - Project 2.b.iii

-	Enter Reviewer Comment							
	Module 2 - Project Implementation Speed	Ongoing	N/A	In Process	Pass & Ongoing	0.67		
	Enter Reviewer Comment							
	Module 3 - Patient Engagement Speed	Ongoing	N/A	In Process	Pass & Ongoing	1		
	Enter Reviewer Comment							
	Total					1.67		

	Domain 1 Project Prescribed M	ilestones Pr	oject 2.b.iii					
AV Driving	Project Requirement and Metric/Deliverable	Required Due Date	Committed Due Date	Milestone Status	Reviewer Status	AVs Awarded		
	1. Establish ED care triage program for at-risk populations	9/30/2017	9/30/2017	Completed	Pass & Complete	0.33		
	Enter Reviewer Comment							
•	 Participating EDs will establish partnerships to community primary care providers with an emphasis on those that are PCMHs and have open access scheduling. a. Achieve NCQA 2014 Level 3 Medical Home standards or NYS Advanced Primary Care Model standards by the end of DSRIP Year 3. b. Develop process and procedures to establish connectivity between the emergency department and community primary care providers. 	9/30/2017	9/30/2017	Completed	Fail			
	Enter Reviewer Comment							

NEW
YORK
STATEDepartmentMedicaid
Redesign TeamSTATEof Health

Save & Return Print



	Save & Return Achievement Value (A	AV) Scorecard	l DY3, Q2 July	-	ptember 30, 2017 (Payme	-		
·	Print			willenni	ium Collaborative Care - P	roject 2.D.II		
	 3. For patients presenting with minor illnesses who do not have a primary care provider: a. Patient navigators will assist the presenting patient to receive an immediate appointment with a primary care provider, after required medical screening examination, to validate a non-emergency need. b. Patient navigator will assist the patient with identifying and accessing needed community support resources. c. Patient navigator will assist the member in receiving a timely appointment with that provider's office (for patients with a primary care 	9/30/2017	9/30/2017	Completed	Pass & Complete	0.33		
	Enter Reviewer Comment							
	4. Established protocols allowing ED and first responders - under supervision of the ED practitioners - to transport patients with non-acute disorders to alternate care sites including the PCMH to receive more appropriate level of care. (This requirement is optional.)	3/31/2017	3/31/2017	Completed	Pass (with Exception) & Complete	N/A		
		ewer Commer	nt .					
	5. Use EHRs and other technical platforms to track all patients engaged in the project.	3/31/2017	3/31/2017	Completed	Pass & Complete	N/A		
	Enter Reviewer Comment							
	Total					0.67		

	Domain 2 Pay for Performance and Pay for Reporting Project 2.b.iii								
AV Driving	Measure	Reviewer Status	AVs Awarded						
	Adult Access to Preventive or Ambulatory Care - 20 to 44 years	Pass & Ongoing	0.3333333						
	Enter Reviewer Comment								



_	Save	&	Return	
		Pri	int	

	Adult Access to Preventive or Ambulatory Care - 45 to 64 years	Pass & Ongoing	0.3333333
	Enter Reviewer Comment		
	Adult Access to Preventive or Ambulatory Care - 65 and older	Pass & Ongoing	0.3333333
	Enter Reviewer Comment		
	CAHPS Measures - Care Coordination with provider up-to-date about care received from other providers	Pass & Ongoing	1
	Enter Reviewer Comment		
	Children's Access to Primary Care- 12 to 19 years	Pass & Ongoing	0.25
	Enter Reviewer Comment		
	Children's Access to Primary Care- 12 to 24 months	Pass & Ongoing	0.25
	Enter Reviewer Comment		
	Children's Access to Primary Care- 25 months to 6 years	Pass & Ongoing	0.25
	Enter Reviewer Comment		
	Children's Access to Primary Care- 7 to 11 years	Pass & Ongoing	0.25
	Enter Reviewer Comment		
	Getting Timely Appointments, Care and information (Q6, 8, 10, and 12)	Pass & Ongoing	0.5
-			



Save &	Return	
Pr	int	

Enter Reviewer Comment		
Helpful, Courteous, and Respectful Office Staff (Q24 and 25)	Pass & Ongoing	0.5
Enter Reviewer Comment		
H-CAHPS – Care Transition Metrics	Pass & Ongoing	1
Enter Reviewer Comment		
Medicaid Spending on ER and Inpatient Services ±	Pass & Ongoing	1
Enter Reviewer Comment		
Medicaid spending on Primary Care and community based behavioral health care	Pass & Ongoing	1
Enter Reviewer Comment		
PDI 90– Composite of all measures +/-	Pass & Ongoing	1
Enter Reviewer Comment		
Percent of eligible providers with participating agreements with RHIOs, meeting Meaningful Use criteria and able to participate in bidirectional exchange	Pass & Ongoing	1
Enter Reviewer Comment		
Percent of PCP meeting PCMH (NCQA) or Advance Primary Care (SHIP) standards	Pass & Ongoing	1
Enter Reviewer Comment		



Save & Return Achievement Value (AV) Scorecard DY3, Q2 July 1, 2017 - September 30, 2017 (Payment Quart					
2	Print	ium Collaborative Care - P	Project 2.b.iii		
	Percent of total Medicaid provider reimbursement received through sub-capitation or other forms of non-FFS reimbursement	Pass & Ongoing	1		
	Enter Reviewer Comment				
	Potentially Avoidable Emergency Room Visits	Pass & Ongoing	1		
	Enter Reviewer Comment				
	Potentially Avoidable Readmissions	Pass & Ongoing	1		
	Enter Reviewer Comment				
	PQI 90 – Composite of all measures +/-	Pass & Ongoing	1		
	Enter Reviewer Comment				
	Primary Care - Length of Relationship - Q3	Pass & Ongoing	0.5		
	Enter Reviewer Comment				
	Primary Care - Usual Source of Care - Q2	Pass & Ongoing	0.5		
	Enter Reviewer Comment				
	Total		15.00		



Save & Return Print Achievement Value (AV) Scorecard DY3, Q2 July 1, 2017 - September 30, 2017 (Payment Quarter) Millennium Collaborative Care - Project 2.b.vii

	Project Snapshot	Payment Snapsh	ot	
Project Domain	System Transformation Projects (Domain 2)	DY3, Q2 Payment Available	\$	1,332,045
Project ID	2.b.vii	DY3, Q2 Payment Earned	\$	1,332,045
Project Title	Implementing the INTERACT project (inpatient transfer avoidance program for SNF)			

	2.b.vii Scoresheet								
Domain	Component	Review Status	AVs Available	Net AVs Awarded	Percentage AV	Domain Funding % (DY3)	Domain Funding % (DY3, Q2)	Payment Available (\$)	Net Payment Earned (\$)
	Domain 1 Organizational	Complete	5.00	5.00	100%	40%		1,065,636	1,065,636
Domain 1	Project Implementation Speed	N/A	0.00	0.00	0%		80%		
	Patient Engagement Speed	Complete	1.00	1.00	100%				
	Domain 1 Subtotal		6.00	6.00	100%	40%	80%	1,065,636	1,065,636
Domain 2	Domain 2 Pay for Reporting (P4R)	Complete	15.00	15.00	100%	10%	20%	266,409	266,409
Domain 2	Domain 2 Pay for Performance (P4P)	N/A	N/A	N/A	N/A	50%	0%	-	-
	Domain 2 Subtotal		15.00	15.00	100%	60%	20%	266,409	266,409
	Total	Complete	21.00	21.00	100%	100%	100%	1,332,045	1,332,045

Total Project 2.b.vii AVs Awarded: 21 out of 21

Hide Reviewer Comments

Domain 1 Project Milestones Project 2.b.vii						
AV Driving	Project Requirement and Metric/Deliverable	Required Due Date	Committed Due Date	Milestone Status	Reviewer Status	AVs Awarded
	Module 1 - Major risks to implementation and mitigation strategies	Ongoing	N/A	In Process	Pass & Ongoing	N/A

Achievement Value (AV) Scorecard DY3, Q2 July 1, 2017 - September 30, 2017 (Payment Quarter) Millennium Collaborative Care - Project 2.b.vii

	Enter Reviewer Comment						
•	Module 2 - Project Implementation Speed	9/30/2016	9/30/2016	Completed	Pass & Ongoing	0.00	
	Enter Reviewer Comment						
	Module 3 - Patient Engagement Speed	Ongoing	N/A	In Process	Pass & Ongoing	1	
	Enter Reviewer Comment						
	Total						

	Domain 1 Project Prescribed Mi	ilestones Pr	oject 2.b.vii				
AV Driving	Project Requirement and Metric/Deliverable	Required Due Date	Committed Due Date	Milestone Status	Reviewer Status	AVs Awarded	
	1. Implement INTERACT at each participating SNF, demonstrated by active use of the INTERACT 3.0 toolkit and other resources available at http://interact2.net.	9/30/2016	9/30/2016	Completed	Fail	N/A	
	Enter Reviewer Comment						
	2. Identify a facility champion who will engage other staff and serve as a coach and leader of INTERACT program.	9/30/2016	9/30/2016	Completed	Pass & Complete	N/A	
	Enter Reviewer Comment						
	3. Implement care pathways and other clinical tools for monitoring chronically ill patients, with the goal of early identification of potential instability and intervention to avoid hospital transfer.	9/30/2016	9/30/2016	Completed	Pass & Complete	N/A	
	Enter Reviewer Comment						
	4. Educate all staff on care pathways and INTERACT principles.	9/30/2016	9/30/2016	Completed	Pass & Complete	N/A	



Save & Return

Print



Save & Return Achievement Value (AV) Scorecard DY3, Q2 July 1, 2017 - Se							
	Print				willennit	ım Collaborative Care - Pı	OJECT Z.D.VII
	Enter Reviewer Comment						
	5. Implement Advance Care Planning tools to assist residents and in expressing and documenting their wishes for near end of life an of life care.		9/30/2016	9/30/2016	Completed	Pass & Complete	N/A
	En	ter Revie	wer Commen	nt			
	6. Create coaching program to facilitate and support implementa	ition.	9/30/2016	9/30/2016	Completed	Pass & Complete	N/A
	Enter Reviewer Comment						
	 Educate patient and family/caretakers, to facilitate participation planning of care. 	on in	9/30/2016	9/30/2016	Completed	Pass & Complete	N/A
	Enter Reviewer Comment						
	8. Establish enhanced communication with acute care hospitals, preferably with EHR and HIE connectivity.		9/30/2016	9/30/2016	Completed	Pass & Complete	N/A
	Enter Reviewer Comment						
	9. Measure outcomes (including quality assessment/root cause a of transfer) in order to identify additional interventions.	nalysis	9/30/2016	9/30/2016	Completed	Pass & Complete	N/A
	Enter Reviewer Comment						
	10. Use EHRs and other technical platforms to track all patients e in the project.	engaged	9/30/2016	9/30/2016	Completed	Pass & Complete	N/A
	Enter Reviewer Comment						
	Tota	al					0.00

Domain 2 Pay for Performance and Pay for Reporting

Achievement Value (AV) Scorecard DY3, Q2 July 1, 2017 - September 30, 2017 (Payment Quarter)
Millennium Collaborative Care - Project 2.b.vii

AV Driving	Measure	Reviewer Status	AVs Awarded
	Adult Access to Preventive or Ambulatory Care - 20 to 44 years	Pass & Ongoing	0.3333333
	Enter Reviewer Comment		
	Adult Access to Preventive or Ambulatory Care - 45 to 64 years	Pass & Ongoing	0.3333333
	Enter Reviewer Comment		
	Adult Access to Preventive or Ambulatory Care - 65 and older	Pass & Ongoing	0.3333333
	Enter Reviewer Comment		
	CAHPS Measures - Care Coordination with provider up-to-date about care received from other providers	Pass & Ongoing	1
	Enter Reviewer Comment		
	Children's Access to Primary Care- 12 to 19 years	Pass & Ongoing	0.25
	Enter Reviewer Comment		
	Children's Access to Primary Care- 12 to 24 months	Pass & Ongoing	0.25
	Enter Reviewer Comment		
	Children's Access to Primary Care- 25 months to 6 years	Pass & Ongoing	0.25
	Enter Reviewer Comment		

NEW YORK STATE Department of Health Medicaid Redesign Team -

Save & Return



Save & Return
Print

Children's Access to Primary Care- 7 to 11 years	Pass & Ongoing	0.25
Enter Reviewer Comment		
Getting Timely Appointments, Care and information (Q6, 8, 10, and 12)	Pass & Ongoing	0.5
Enter Reviewer Comment		
Helpful, Courteous, and Respectful Office Staff (Q24 and 25)	Pass & Ongoing	0.5
Enter Reviewer Comment		
H-CAHPS – Care Transition Metrics	Pass & Ongoing	1
Enter Reviewer Comment		
Medicaid Spending on ER and Inpatient Services ±	Pass & Ongoing	1
Enter Reviewer Comment		
Medicaid spending on Primary Care and community based behavioral health care	Pass & Ongoing	1
Enter Reviewer Comment		
PDI 90– Composite of all measures +/-	Pass & Ongoing	1
Enter Reviewer Comment		
Percent of eligible providers with participating agreements with RHIOs, meeting Meaningful Use criteria and able to participate in bidirectional exchange	Pass & Ongoing	1
	Enter Reviewer Comment Getting Timely Appointments, Care and information (Q6, 8, 10, and 12) Enter Reviewer Comment Helpful, Courteous, and Respectful Office Staff (Q24 and 25) Enter Reviewer Comment H-CAHPS – Care Transition Metrics Enter Reviewer Comment Medicaid Spending on ER and Inpatient Services ± Medicaid spending on Primary Care and community based behavioral health care Enter Reviewer Comment PDI 90– Composite of all measures +/- Enter Reviewer Comment Percent of eligible providers with participating agreements with RHIOs, meeting Meaningful Use criteria and	Enter Reviewer Comment Getting Timely Appointments, Care and information (Q6, 8, 10, and 12) Pass & Ongoing Enter Reviewer Comment Pass & Ongoing Helpful, Courteous, and Respectful Office Staff (Q24 and 25) Pass & Ongoing Enter Reviewer Comment Pass & Ongoing H-CAHPS - Care Transition Metrics Pass & Ongoing Enter Reviewer Comment Pass & Ongoing Medicaid Spending on ER and Inpatient Services ± Pass & Ongoing Enter Reviewer Comment Pass & Ongoing Medicaid spending on Primary Care and community based behavioral health care Pass & Ongoing Enter Reviewer Comment Pass & Ongoing PDI 90- Composite of all measures +/- Pass & Ongoing Enter Reviewer Comment Pass & Ongoing Percent of eligible providers with participating agreements with RHIOs, meeting Meaningful Use criteria and Pass & Ongoing Pass & Ongoing



Save & Return	
Print	

Enter Reviewer Comment		
Percent of PCP meeting PCMH (NCQA) or Advance Primary Care (SHIP) standards	Pass & Ongoing	1
Enter Reviewer Comment		
Percent of total Medicaid provider reimbursement received through sub-capitation or other forms of non-FFS reimbursement	Pass & Ongoing	1
Enter Reviewer Comment		
Potentially Avoidable Emergency Room Visits	Pass & Ongoing	1
Enter Reviewer Comment		
Potentially Avoidable Readmissions	Pass & Ongoing	1
Enter Reviewer Comment		
PQI 90 – Composite of all measures +/-	Pass & Ongoing	1
Enter Reviewer Comment		
Primary Care - Length of Relationship - Q3	Pass & Ongoing	0.5
Enter Reviewer Comment		
Primary Care - Usual Source of Care - Q2	Pass & Ongoing	0.5
Enter Reviewer Comment		
Total		15.00



Save & Return Print Achievement Value (AV) Scorecard DY3, Q2 July 1, 2017 - September 30, 2017 (Payment Quarter) Millennium Collaborative Care - Project 2.b.viii

	Project Snapshot	Payment Snapsh	not
Project Domain	System Transformation Projects (Domain 2)	DY3, Q2 Payment Available	\$ 1,462,00
Project ID	2.b.viii	DY3, Q2 Payment Earned	\$ 1,462,00
Project Title	Hospital-Home Care Collaboration Solutions		

	2.b.viii Scoresheet																																																		
Domain	Component	Review Status	AVs Available	Net AVs Awarded	Percentage AV	Domain Funding % (DY3)	Domain Funding % (DY3, Q2)	Payment Available (\$)	Net Payment Earned (\$)																																										
	Domain 1 Organizational	Complete	5.00	5.00	100%																																														
Domain 1	Project Implementation Speed	N/A	0.00	0.00	0%	40%	40%	40%	40%	40%	40%	40%	40%	40%	40%	40%	40%	40%	40%	40%	40%	40%	40%	40%	40%	40%	40%	40%	40%	40%	40%	40%	40%	40%	40%	40%	40%	40%	40%	40%	40%	40%	40%	40%	80%)% 80%	80%	1,169,601	1,169,601	1,169,601	1,169,601
	Patient Engagement Speed	Complete	1.00	1.00	100%																																														
	Domain 1 Subtotal		6.00	6.00	100%	40%	80%	1,169,601	1,169,601																																										
Domain 2	Domain 2 Pay for Reporting (P4R)	Complete	15.00	15.00	100%	10%	20%	292,400	292,400																																										
Domain 2	Domain 2 Pay for Performance (P4P)	N/A	N/A	N/A	N/A	50%	0%	-	-																																										
	Domain 2 Subtotal		15.00	15.00	100%	60%	20%	292,400	292,400																																										
	Total	Complete	21.00	21.00	100%	100%	100%	1,462,001	1,462,001																																										

Total Project 2.b.viii AVs Awarded: 21 out of 21

Domain 1 Project Milestones Project 2.b.viii						
AV Driving	Project Requirement and Metric/Deliverable	Required Due Date	Committed Due Date	Milestone Status	Reviewer Status	AVs Awarded
	Module 1 - Major risks to implementation and mitigation strategies	Ongoing	N/A	In Process	Pass & Ongoing	N/A



Achievement Value (AV) Scorecard DY3, Q2 July 1, 2017 - September 30, 2017 (Payment Quarter)

New York State Department of Health **Delivery System Reform Incentive Payment (DSRIP) Program**

Millennium Collaborative Care - Project 2.b.viii Print Enter Reviewer Comment Module 2 - Project Implementation Speed 9/30/2016 9/30/2016 Completed Pass & Ongoing 0.00 Enter Reviewer Comment Module 3 - Patient Engagement Speed Pass & Ongoing Ongoing N/A In Process 1 Enter Reviewer Comment Total 1.00

	Domain 1 Project Prescribed Milestones Project 2.b.viii						
AV Driving	Project Requirement and Metric/Deliverable	Required Due Date	Committed Due Date	Milestone Status	Reviewer Status	AVs Awarded	
	1. Assemble Rapid Response Teams (hospital/home care) to facilitate patient discharge to home and assure needed home care services are in place, including, if appropriate, hospice.	9/30/2016	9/30/2016	Completed	Pass & Complete	N/A	
	Enter Revie	wer Commen	t				
	2. Ensure home care staff have knowledge and skills to identify and respond to patient risks for readmission, as well as to support evidence-based medicine and chronic care management.	9/30/2016	9/30/2016	Completed	Pass & Complete	N/A	
	Enter Reviewer Comment						
	3. Develop care pathways and other clinical tools for monitoring chronically ill patients, with the goal of early identification of potential instability and intervention to avoid hospital transfer.	9/30/2016	9/30/2016	Completed	Pass & Complete	N/A	

NEW YORK STATE Department of Health Medicaid Redesign Team

Save & Return



Save & Return	
Print	

Enter Reviewer Comment								
4. Educate all staff on care pathways and INTERACT-like principles.	9/30/2016	9/30/2016	Completed	Pass & Complete	N/A			
Enter Revie	wer Commen	nt						
5. Develop Advance Care Planning tools to assist residents and families in expressing and documenting their wishes for near end of life and end of life care.	9/30/2016	9/30/2016	Completed	Pass & Complete	N/A			
Enter Reviewer Comment								
6. Create coaching program to facilitate and support implementation.	9/30/2016	9/30/2016	Completed	Pass & Complete	N/A			
Enter Reviewer Comment								
7. Educate patient and family/caretakers, to facilitate participation in planning of care.	9/30/2016	9/30/2016	Completed	Pass & Complete	N/A			
Enter Reviewer Comment								
8. Integrate primary care, behavioral health, pharmacy, and other services into the model in order to enhance coordination of care and medication management.	9/30/2016	9/30/2016	Completed	Pass & Complete	N/A			
Enter Reviewer Comment								
9. Utilize telehealth/telemedicine to enhance hospital-home care collaborations.	9/30/2016	9/30/2016	Completed	Pass & Complete	N/A			
Enter Reviewer Comment								



Save & Return Print

	10. Utilize interoperable EHR to enhance communication and avoid medication errors and/or duplicative services.	9/30/2016	9/30/2016	Completed	Pass & Complete	N/A		
	Enter Revie	wer Commer	nt					
	11. Measure outcomes (including quality assessment/root cause analysis of transfer) in order to identify additional interventions.	9/30/2016	9/30/2016	Completed	Pass & Complete	N/A		
	Enter Revie	Enter Reviewer Comment						
	12. Use EHRs and other technical platforms to track all patients engaged in the project.	9/30/2016	9/30/2016	Completed	Pass & Complete	N/A		
	Enter Reviewer Comment							
Total								

	Domain 2 Pay for Performance and Pay for Reporting Project 2.b.viii					
AV Driving	Measure	Reviewer Status	AVs Awarded			
	Adult Access to Preventive or Ambulatory Care - 20 to 44 years	Pass & Ongoing	0.3333333			
	Enter Reviewer Comment					
	Adult Access to Preventive or Ambulatory Care - 45 to 64 years	Pass & Ongoing	0.3333333			
	Enter Reviewer Comment					
•	Adult Access to Preventive or Ambulatory Care - 65 and older	Pass & Ongoing	0.3333333			
	Enter Reviewer Comment					



S	ave 8	k Return	
	P	rint	

CAHPS Measures - Care Coordination with provider up-to-date about care received from other providers	Pass & Ongoing	1
Enter Reviewer Comment		
Children's Access to Primary Care- 12 to 19 years	Pass & Ongoing	0.25
Enter Reviewer Comment		
Children's Access to Primary Care- 12 to 24 months	Pass & Ongoing	0.25
Enter Reviewer Comment		
Children's Access to Primary Care- 25 months to 6 years	Pass & Ongoing	0.25
Enter Reviewer Comment		
Children's Access to Primary Care- 7 to 11 years	Pass & Ongoing	0.25
Enter Reviewer Comment		
Getting Timely Appointments, Care and information (Q6, 8, 10, and 12)	Pass & Ongoing	0.5
Enter Reviewer Comment		
 Helpful, Courteous, and Respectful Office Staff (Q24 and 25)	Pass & Ongoing	0.5
Enter Reviewer Comment		
H-CAHPS – Care Transition Metrics	Pass & Ongoing	1



0.0

New York State Department of Health Delivery System Reform Incentive Payment (DSRIP) Program

ave & Return	Achievement Value (AV) Scorecara DY3, Q2 July 1, 2017 - Sej Millenniu	
Print		
	Enter Reviewer Comment	
edicaid Spending on ER and	d Inpatient Services ±	Pass
	Enter Reviewer Comment	
edicaid spending on Prima	ry Care and community based behavioral health care	Pass
	Enter Reviewer Comment	
DI 90– Composite of all me	asures +/-	Pass

A - I- : (4) () ([•] 30, 2017 (Payment Quarter) borative Care - Project 2.b.viii

 Enter Reviewer Comment		
Medicaid Spending on ER and Inpatient Services ±	Pass & Ongoing	1
Enter Reviewer Comment		
Medicaid spending on Primary Care and community based behavioral health care	Pass & Ongoing	1
Enter Reviewer Comment		
PDI 90– Composite of all measures +/-	Pass & Ongoing	1
Enter Reviewer Comment		-
Percent of eligible providers with participating agreements with RHIOs, meeting Meaningful Use criteria and able to participate in bidirectional exchange	Pass & Ongoing	1
Enter Reviewer Comment		
Percent of PCP meeting PCMH (NCQA) or Advance Primary Care (SHIP) standards	Pass & Ongoing	1
Enter Reviewer Comment		
Percent of total Medicaid provider reimbursement received through sub-capitation or other forms of non-FFS reimbursement	Pass & Ongoing	1
Enter Reviewer Comment		-
Potentially Avoidable Emergency Room Visits	Pass & Ongoing	1
Enter Reviewer Comment		

- Non	VORK FTATE of Health Medicaid Redesign Team	New York State Depart Delivery System Reform Incentive Payment (D	
	Save & Return Achievement Value (AV)) Scorecard DY3, Q2 July 1, 2017 - September 30, 2017 (Payı Millennium Collaborative Care -	
	Potentially Avoidable Readmissions	Pass & Ongoing	1
	Enter Reviewe	er Comment	
	PQI 90 – Composite of all measures +/-	Pass & Ongoing	1
	Enter Reviewe	er Comment	
	Primary Care - Length of Relationship - Q3	Pass & Ongoing	0.5
	Enter Reviewe	er Comment	
	Primary Care - Usual Source of Care - Q2	Pass & Ongoing	0.5
	Enter Reviewe	er Comment	
	Total		15.00



Save & Return Print Achievement Value (AV) Scorecard DY3, Q2 July 1, 2017 - September 30, 2017 (Payment Quarter) Millennium Collaborative Care - Project 2.d.i

	Project Snapshot	Payment Sna	apshot
Project Domain	System Transformation Projects (Domain 2)	DY3, Q2 Payment Available	\$ 1,336,958
Project ID	2.d.i	DY3, Q2 Payment Earned	\$ 1,158,697
	Implementation of Patient Activation Activities to		
Project Title	Engage, Educate and Integrate the uninsured and		
	low/non-utilizing Medicaid populations into		

			2.d.i Scores	heet					
Domain	Component	Review Status	AVs Available	Net AVs Awarded	Percentage AV	Domain Funding % (DY3)	Domain Funding % (DY3, Q2)	Payment Available (\$)	Net Payment Earned (\$)
	Domain 1 Organizational	Complete	5.00	5.00	100%	40%	40% 80%	1,069,567	
Domain 1	Project Implementation Speed	N/A	0.00	0.00	0%				891,305
	Patient Engagement Speed	Complete	1.00	0.00	0%				
	Domain 1 Subtotal		6.00	5.00	83%	40%	80%	1,069,567	891,305
Domain 2	Domain 2 Pay for Reporting (P4R)	Complete	4.00	4.00	100%	10%	20%	267,392	267,392
Domain 2	Domain 2 Pay for Performance (P4P)	N/A	N/A	N/A	N/A	50%	0%	-	-
	Domain 2 Subtotal		4.00	4.00	100%	60%	20%	267,392	267,392
	Total	Complete	10.00	9.00	90%	100%	100%	1,336,958	1,158,697

Total Project 2.d.i AVs Awarded: 9 out of 10

Domain 1 Project Milestones Project 2.d.i						
AV Driving Project Requirement and Metric/Deliverable		Required Due Date	Committed Due Date	Milestone Status	Reviewer Status	AVs Awarded
	Module 1 - Major risks to implementation and mitigation strategies	Ongoing	N/A	In Process	Pass & Ongoing	N/A



	Domain 1 Project Prescribed Milestones Project 2.d.i						
AV Driving	Project Requirement and Metric/Deliverable	Required Due Date	Committed Due Date	Milestone Status	Reviewer Status	AVs Awarded	
	1. Contract or partner with community-based organizations (CBOs) to engage target populations using PAM [®] and other patient activation techniques. The PPS must provide oversight and ensure that engagement is sufficient and appropriate.	3/31/2017	3/31/2017	Completed	Pass & Complete	N/A	
	Enter Reviewer Comment						
	2. Establish a PPS-wide training team, comprised of members with training in PAM [®] and expertise in patient activation and engagement.	3/31/2017	3/31/2017	Completed	Pass & Complete	N/A	
	Enter Reviewer Comment						
	3. Identify UI, NU, and LU "hot spot" areas (e.g., emergency rooms). Contract or partner with CBOs to perform outreach within the identified "hot spot" areas.	3/31/2017	3/31/2017	Completed	Pass & Complete	N/A	
	Enter Reviewer Comment						



Sav	e &	Ret	urn

Drint	

	4. Survey the targeted population about healthcare needs in the PPS' region.	3/31/2017	3/31/2017	Completed	Pass & Complete	N/A			
	Enter Reviewer Comment								
	5. Train providers located within "hot spots" on patient activation techniques, such as shared decision-making, measurements of health literacy, and cultural competency.	3/31/2017	3/31/2017	Completed	Pass & Complete	N/A			
	Enter Revie	wer Commen	nt						
	6. Obtain list of PCPs assigned to NU and LU enrollees from MCOs. Along with the member's MCO and assigned PCP, reconnect beneficiaries to his/her designated PCP (see outcome measurements in #10).	3/31/2017	3/31/2017	Completed	Pass & Complete	N/A			
	Enter Reviewer Comment								
•	7. Baseline each beneficiary cohort (per method developed by state) to appropriately identify cohorts using PAM [®] during the first year of the project and again, at set intervals. Baselines, as well as intervals towards improvement, must be set for each cohort at the beginning of each performance period.	3/31/2017	3/31/2017	Completed	Pass & Complete	N/A			
	Enter Reviewer Comment								
	8. Include beneficiaries in development team to promote preventive care.	3/31/2017	3/31/2017	Completed	Pass & Complete	N/A			
	Enter Reviewer Comment								
	9. Measure PAM [®] components	3/31/2017	3/31/2017	Completed	Pass & Complete	N/A			
	Enter Reviewer Comment								
	10. Increase the volume of non-emergent (primary, behavioral, dental) care provided to UI, NU, and LU persons.	3/31/2017	3/31/2017	Completed	Pass & Complete	N/A			



Save & Return Print

Enter Reviewer Comment								
11. Contract or partner with CBOs to develop a group of community navigators who are trained in connectivity to healthcare coverage, community healthcare resources (including for primary and preventive services) and patient education.	3/31/2017	3/31/2017	Completed	Pass & Complete	N/A			
Enter Revie	wer Commer	t						
12. Develop a process for Medicaid recipients and project participants to report complaints and receive customer service.	3/31/2017	3/31/2017	Completed	Pass & Complete	N/A			
Enter Revie	Enter Reviewer Comment							
13. Train community navigators in patient activation and education, including how to appropriately assist project beneficiaries using the PAM [®] .	3/31/2017	3/31/2017	Completed	Pass & Complete	N/A			
Enter Reviewer Comment								
14. Ensure direct hand-offs to navigators who are prominently placed at "hot spots," partnered CBOs, emergency departments, or community events, so as to facilitate education regarding health insurance coverage, age-appropriate primary and preventive healthcare services and	3/31/2017	3/31/2017	Completed	Pass & Complete	N/A			
Enter Reviewer Comment								
15. Inform and educate navigators about insurance options and healthcare resources available to UI, NU, and LU populations.	3/31/2017	3/31/2017	Completed	Pass & Complete	N/A			
Enter Reviewer Comment								
16. Ensure appropriate and timely access for navigators when attempting to establish primary and preventive services for a community member.	3/31/2017	3/31/2017	Completed	Pass & Complete	N/A			
Enter Reviewer Comment								



Save & Return
Print

	17. Perform population health management by actively using EHRs and other IT platforms, including use of targeted patient registries, to track all patients engaged in the project.	3/31/2017	3/31/2017	Completed	Pass & Complete	N/A	
	Enter Reviewer Comment						
	Total						

	Domain 2 Pay for Performance and Pay for Reporting Project 2.d.i		
AV Driving	Measure	Reviewer Status	AVs Awarded
	C&G CAHPS by PPS for uninsured- Getting timely appointments, care, and information	Pass & Ongoing	0.25
	Enter Reviewer Comment		
	C&G CAHPS by PPS for uninsured- Patients' rating of the provider (or doctor)	Pass & Ongoing	0.25
	Enter Reviewer Comment		
	C&G CAHPS by PPS for uninsured- How well providers (or doctors) communicate with patients	Pass & Ongoing	0.25
	Enter Reviewer Comment		
	C&G CAHPS by PPS for uninsured- Helpful, courteous, and respectful office staff	Pass & Ongoing	0.25
	Enter Reviewer Comment		
	ED use by uninsured	Pass & Ongoing	1
	Enter Reviewer Comment		

NE YO		New York State Departme n Incentive Payment (DSI	
	Save & Return Achievement Value (AV) Scorecard DY3, Q2 July 1, 2017 - Sep Print Millenn	otember 30, 2017 (Payme nium Collaborative Care -	-
	PAM Level	Pass & Ongoing	1
	Enter Reviewer Comment		
	Use of primary and preventive care services Percent of attributed Medicaid members with no claims history for primary care and preventive services in measurement year compared to same in baseline year	Pass & Ongoing	1
	Enter Reviewer Comment		
	Total		4.00




Save & Return Print Achievement Value (AV) Scorecard DY3, Q2 July 1, 2017 - September 30, 2017 (Payment Quarter) Millennium Collaborative Care - Project 3.a.i

	Project Snapshot	Payment Snapshot	
Project Domain	Clinical Improvement Projects (Domain 3)	DY3, Q2 Payment Available	\$ 2,514,751
Project ID	3.a.i	DY3, Q2 Payment Earned	\$ 1,342,697
Project Title	Integration of primary care and behavioral health services		

3.a.i Scoresheet											
Domain	Component	Review Status	AVs Available	Net AVs Awarded	Percentage AV	Domain Funding % (DY3)	Domain Funding % (DY3, Q2)	Payment Available (\$)	Net Payment Earned (\$)		
	Domain 1 Organizational	Complete	5.00	5.00	100%	40%					
Domain 1	Project Implementation Speed	Complete	1.00	0.50	50%		40%	1,005,900	934,050		
	Patient Engagement Speed	Complete	1.00	1.00	100%						
	Domain 1 Subtotal		7.00	6.50	93%	40%	40%	1,005,900	934,050		
Domain 3	Domain 3 Pay for Reporting (P4R)	Complete	2.00	2.00	100%	10%	10%	251,475	251,475		
Domain 5	Domain 3 Pay for Performance	complete	8.00	1.00	13%	50%	50%	1,257,375	157,172		
	Domain 3 Subtotal			3.00	30%	60%	60%	1,508,850	408,647		
	Total Complete			9.50	56%	100%	100%	2,514,751	1,342,697		

Total Project 3.a.i AVs Awarded: 9.5 out of 17

Domain 1 Project Milestones Project 3.a.i						
AV Driving	g Project Requirement and Metric/Deliverable		Committed Due Date	Milestone Status	Reviewer Status	AVs Awarded
	Module 1 - Major risks to implementation and mitigation strategies	Ongoing	N/A	In Process	Pass & Ongoing	N/A



Print Enter Reviewer Comment Module 2 - Project Implementation Speed N/A Pass & Ongoing Ongoing In Process 0.50 Enter Reviewer Comment Module 3 - Patient Engagement Speed Pass & Ongoing Ongoing N/A In Process 1 Enter Reviewer Comment Total 1

		Domain 1 Project Prescribed Milestones	Project 3.a	.i Models 1,	2 and 3			
		✓ 3.a.i Model 1 ✓ 3.a.i	Model 2	3.a.i Model	3			
Model	Ddel Project Requirement and Metric/Deliverable		Required Due Date	Committed Due Date	Milestone Status	Reviewer Status	AVs Awarded	
		1. Co-locate behavioral health services at primary care practice sites. All participating primary care practices must meet 2014 NCQA level 3 PCMH or Advance Primary Care Model standards by DY 3.	9/30/2017	9/30/2017	Completed	Fail	0	
		Ent	Enter Reviewer Comment					
		2. Develop collaborative evidence-based standards of care including medication management and care engagement process.	3/31/2017	3/31/2017	Completed	Pass & Complete	N/A	
3.a.i Model 1		Ent	Enter Reviewer Comment					

Save & Return






Save & Return

New York State Department of Health Delivery System Reform Incentive Payment (DSRIP) Program

Achievement Value (AV) Scorecard DY3, Q2 July 1, 2017 - September 30, 2017 (Payment Quarter)

Millennium Collaborative Care - Project 3.a.i Print 3. Conduct preventive care screenings, including behavioral health screenings (PHQ-2 or 9 for those screening positive, Fail 9/30/2017 9/30/2017 Completed 0 SBIRT) implemented for all patients to identify unmet needs. Enter Reviewer Comment 4. Use EHRs or other technical platforms to track all patients Pass & Complete 3/31/2017 3/31/2017 Completed N/A engaged in this project. Enter Reviewer Comment 5. Co-locate primary care services at behavioral health sites. Pass & Complete 9/30/2017 9/30/2017 Completed 0.25 Enter Reviewer Comment 6. Develop collaborative evidence-based standards of care including medication management and care engagement 3/31/2017 3/31/2017 Completed Pass & Complete N/A process. Enter Reviewer Comment 3.a.i Model 2 7. Conduct preventive care screenings, including behavioral health screenings (PHQ-2 or 9 for those screening positive, 9/30/2017 9/30/2017 Completed Pass & Complete 0.25 SBIRT) implemented for all patients to identify unmet needs. Enter Reviewer Comment 8. Use EHRs or other technical platforms to track all patients Pass & Complete 3/31/2017 3/31/2017 Completed N/A engaged in this project. Enter Reviewer Comment Total 0.5



Domain 3 Pay for Performance and Pay for Reporting AVs **AV Driving Reviewer Status** Measure Awarded Adherence to Antipsychotic Medications for People with Schizophrenia Fail 0 P4P Measure DY3Q2 Antidepressant Medication Management - Effective Acute Phase Treatment Fail 0 P4P Measure DY3Q2 Antidepressant Medication Management - Effective Continuation Phase Treatment Fail 0 P4P Measure DY3Q2 Cardiovascular Monitoring for People with Cardiovascular Disease and Schizophrenia Fail 0 P4P Measure DY3Q2 Diabetes Monitoring for People with Diabetes and Schizophrenia Fail 0 P4P Measure DY3Q2 Diabetes Screening for People with Schizophrenia or Bipolar Disease who are Using Antipsychotic Medication Pass & Ongoing 1 P4P Measure DY3Q2 Follow-up after hospitalization for Mental Illness - within 30 days Fail 0

Achievement Value (AV) Scorecard DY3, Q2 July 1, 2017 - September 30, 2017 (Payment Quarter) Millennium Collaborative Care - Project 3.a.i

Save & Return

Print

NEW YORK

STATE

of Health Redesign Team

Medicaid

Department

P4P Measure DY3Q2



Save	&	Return	
	Pri	int	

Follow-up after hospitalization for Mental Illness - within 7 days	Fail	0
P4P Measure DY3Q2		
Follow-up care for Children Prescribed ADHD Medications - Continuation Phase	Pass & Ongoing	0.5
P4R Measure DY3Q2		
Follow-up care for Children Prescribed ADHD Medications - Initiation Phase	Pass & Ongoing	0.5
P4R Measure DY3Q2		
Engagement of Alcohol and Other Drug Dependence Treatment (initiation and 2 visits within 44 days)	Fail	0
P4P Measure DY3Q2		
Initiation of Alcohol and Other Drug Dependence Treatment (1 visit within 14 days)	Fail	0
P4P Measure DY3Q2		
Potentially Preventable Emergency Department Visits (for persons with BH diagnosis) ±	Fail	0
P4P Measure DY3Q2		
Screening for Clinical Depression and follow-up	Pass & Ongoing	1
P4R Measure DY3Q2		·
Total		3.00




Save & Return Print Achievement Value (AV) Scorecard DY3, Q2 July 1, 2017 - September 30, 2017 (Payment Quarter) Millennium Collaborative Care - Project 3.a.ii

	Project Snapshot	Payment Snapshot				
Project Domain	Clinical Improvement Projects (Domain 3)	DY3, Q2 Payment Available	\$	2,404,179		
Project ID	3.a.ii	DY3, Q2 Payment Earned	\$	1,352,351		
Project Title	Behavioral health community crisis stabilization services					

	3.a.ii Scoresheet																
Domain Component		Review Status	AVs Available	Net AVs Awarded	Percentage AV	Domain Funding % (DY3)	Domain Funding % (DY3, Q2)	Payment Available (\$)	Net Payment Earned (\$)								
	Domain 1 Organizational	Complete	5.00	5.00	100%	40%	40%	40%	40%	40% 40%							
Domain 1	Project Implementation Speed	N/A	0.00	0.00	0%						40%	961,672	961,672				
	Patient Engagement Speed	Complete	1.00	1.00	100%												
	Domain 1 Subtotal				100%	40%	40%	961,672	961,672								
Domain 3	Domain 3 Pay for Reporting (P4R)	Complete	2.00	2.00	100%	10%	10%	240,418	240,418								
Domain 5	Domain 3 Pay for Performance (P4P)	complete	8.00	1.00	13%	50%	50%	1,202,090	150,261								
	Domain 2 Subtotal			3.00	30%	60%	60%	1,442,507	390,679								
Total Complete			16.00	9.00	56%	100%	100%	2,404,179	1,352,351								

Total Project 3.a.ii AVs Awarded: 9 out of 16

Domain 1 Project Milestones Project 3.a.ii							
AV Driving	ng Project Requirement and Metric/Deliverable		Committed Due Date	Milestone Status	Reviewer Status	AVs Awarded	
	Module 1 - Major risks to implementation and mitigation strategies	Ongoing	N/A	In Process	Pass & Ongoing	N/A	



Print Enter Reviewer Comment Module 2 - Project Implementation Speed N/A Pass & Ongoing Ongoing In Process 0.00 Enter Reviewer Comment Module 3 - Patient Engagement Speed Pass & Ongoing Ongoing N/A Completed 1 Enter Reviewer Comment Total 1.00

	Domain 1 Project Prescribed Milestones Project 3.a.ii							
AV Driving	Project Requirement and Metric/Deliverable	Required Due Date	Committed Due Date	Milestone Status	Reviewer Status	AVs Awarded		
	1. Implement a crisis intervention program that, at a minimum, includes outreach, mobile crisis, and intensive crisis services.			In Process	Pass & Ongoing	N/A		
	Enter Reviewer Comment							
	2. Establish clear linkages with Health Homes, ER and hospital services to develop and implement protocols for diversion of patients from emergency room and inpatient services.			In Process	Pass & Ongoing	N/A		
	Enter Reviewer Comment							
	3. Establish agreements with the Medicaid Managed Care organizations serving the affected population to provide coverage for the service array under this project.			In Process	Pass & Ongoing	N/A		
	Enter Reviewer Comment							
	4. Develop written treatment protocols with consensus from participating providers and facilities.	3/31/2017	3/31/2017	Completed	Pass & Complete	N/A		

NEW YORK STATE Department of Health Medicaid Redesign Team

Save & Return



Save & Return

Print

Enter Reviewer Comment								
5. Include at least one hospital with specialty psychiatric services and crisis-oriented psychiatric services; expansion of access to specialty psychiatric and crisis-oriented services.	3/31/2017	3/31/2017	Completed	Pass & Complete	N/A			
Enter Revie	wer Commer	it						
6. Expand access to observation unit within hospital outpatient or at an off campus crisis residence for stabilization monitoring services (up to 48 hours).			In Process	Pass & Ongoing	N/A			
Enter Reviewer Comment								
7. Deploy mobile crisis team(s) to provide crisis stabilization services using evidence-based protocols developed by medical staff.			In Process	Pass & Ongoing	N/A			
Enter Reviewer Comment								
8. Ensure that all PPS safety net providers have actively connected EHR systems with local health information exchange/RHIO/SHIN-NY and share health information among clinical partners, including direct exchange (secure messaging), alerts and patient record look up by the end of Demonstration Year (DY) 3.			In Process	Pass & Ongoing	N/A			
Enter Reviewer Comment								
9. Establish central triage service with agreements among participating psychiatrists, mental health, behavioral health, and substance abuse providers.			In Process	Pass & Ongoing	N/A			
Enter Reviewer Comment								
10. Ensure quality committee is established for oversight and surveillance of compliance with protocols and quality of care.	3/31/2017	3/31/2017	Completed	Pass & Complete	N/A			



Save & Return	
Print	

Enter Reviewer Comment						
11. Use EHRs or other technical platforms to track all patients engaged in this project.	3/31/2017	3/31/2017	Completed	Pass & Complete	N/A	
Enter Reviewer Comment						
Total						

Domain 3 Pay for Performance and Pay for Reporting							
AV Driving	Measure	Reviewer Status	AVs Awarded				
	Adherence to Antipsychotic Medications for People with Schizophrenia	Fail	0				
	P4P Measure DY3Q2						
	Antidepressant Medication Management - Effective Acute Phase Treatment	Fail	0				
	P4P Measure DY3Q2						
	Antidepressant Medication Management - Effective Continuation Phase Treatment	Fail	0				
	P4P Measure DY3Q2						
	Cardiovascular Monitoring for People with Cardiovascular Disease and Schizophrenia	Fail	0				
	P4P Measure DY3Q2						
	Diabetes Monitoring for People with Diabetes and Schizophrenia	Fail	0				
	P4P Measure DY3Q2						



Save & Return	
---------------	--

Print

	Diabetes Screening for People with Schizophrenia or Bipolar Disease who are Using Antipsychotic Medication	Pass & Ongoing	1			
	P4P Measure DY3Q2					
	Follow-up after hospitalization for Mental Illness - within 30 days	Fail	0			
	P4P Measure DY3Q2					
	Follow-up after hospitalization for Mental Illness - within 7 days	Fail	0			
	P4P Measure DY3Q2					
	Follow-up care for Children Prescribed ADHD Medications - Continuation Phase	Pass & Ongoing	0.5			
	P4R Measure DY3Q2					
	Follow-up care for Children Prescribed ADHD Medications - Initiation Phase	Pass & Ongoing	0.5			
	P4R Measure DY3Q2					
	Engagement of Alcohol and Other Drug Dependence Treatment (initiation and 2 visits within 44 days)	Fail	0			
	P4P Measure DY3Q2					
	Initiation of Alcohol and Other Drug Dependence Treatment (1 visit within 14 days)	Fail	0			
	P4P Measure DY3Q2					
	Potentially Preventable Emergency Department Visits (for persons with BH diagnosis) ±	Fail	0			

A STAN	Department ORK TATE of Health	Medicaid Redesign Team		New York State Departme m Incentive Payment (DSF	
Save & Return Print			Achievement Value (AV) Scorecard DY3, Q2 July 1, 2017 - Se Millenn	ptember 30, 2017 (Payme ium Collaborative Care - I	-
			P4P Measure DY3Q2		
	Screening for Clinical D	Depression and follow-up		Pass & Ongoing	1
	P4R Measure DY3Q2				
Total 3.00					



Save & Return Print Achievement Value (AV) Scorecard DY3, Q2 July 1, 2017 - September 30, 2017 (Payment Quarter) Millennium Collaborative Care - Project 3.b.i

	Project Snapshot	Payment Snapshot	
Project Domain	Clinical Improvement Projects (Domain 3)	DY3, Q2 Payment Available	\$ 1,914,760
Project ID	3.b.i	DY3, Q2 Payment Earned	\$ 1,914,760
Project Title	Evidence-based strategies for disease management in high risk/affected populations. (adult only)		

	3.b.i Scoresheet											
Domain	Component	Review Status	AVs Available	Net AVs Awarded	Percentage AV	Domain Funding % (DY3)	Domain Funding % (DY3, Q2)	Payment Available (\$)	Net Payment Earned (\$)			
	Domain 1 Organizational	Complete	5.00	5.00	100%	40%		765,904	765,904			
Domain 1	Project Implementation Speed	N/A	0.00	0.00	0%		40%					
	Patient Engagement Speed	Complete	1.00	1.00	100%							
	Domain 1 Subtotal		6.00	6.00	100%	40%	40%	765,904	765,904			
Domain 3	Domain 3 Pay for Reporting (P4R)	Complete	8.00	8.00	100%	10%	60%	1,148,856	1,148,856			
Domain 5	Domain 3 Pay for Performance (P4P)		0.00	0.00	N/A	50%	0%	-	-			
	Domain 2 Subtotal			8.00	100%	60%	60%	1,148,856	1,148,856			
Total Complete			14.00	14.00	100%	100%	100%	1,914,760	1,914,760			

Total Project 3.b.i AVs Awarded: 14 out of 14

Domain 1 Project Milestones Project 3.b.i									
AV Driving	Project Requirement and Metric/Deliverable	Required Due Date	Committed Due Date	Milestone Status	Reviewer Status	AVs Awarded			
	Module 1 - Major risks to implementation and mitigation strategies	Ongoing	N/A	In Process	Pass & Ongoing	N/A			

Achievement Value (AV) Scorecard DY3, Q2 July 1, 2017 - September 30, 2017 (Payment Quarter) Millennium Collaborative Care - Project 3.b.i

Enter Reviewer Comment								
Module 2 - Project Implementation Speed	Ongoing	N/A	In Process	Pass & Ongoing	0.00			
Enter Revie	wer Commen	nt						
Module 3 - Patient Engagement Speed	Ongoing	N/A	In Process	Pass & Ongoing	1			
Enter Reviewer Comment								
Total 1								

	Domain 1 Project Prescribed Milestones Project 3.b.i									
AV Driving	hg Project Requirement and Metric/Deliverable Required Due Date Due Date Status Reviewer		Reviewer Status	AVs Awarded						
	 Implement program to improve management of cardiovascular disease using evidence-based strategies in the ambulatory and community care setting. 			In Process	Pass & Ongoing	N/A				
	Enter Reviewer Comment									
•	2. Ensure that all PPS safety net providers are actively connected to EHR systems with local health information exchange/RHIO/SHIN-NY and share health information among clinical partners, including direct exchange (secure messaging), alerts and patient record look up, by the end of DY 3.			In Process	Pass & Ongoing	N/A				
	Enter Reviewer Comment									
•	3. Ensure that EHR systems used by participating safety net providers meet Meaningful Use and PCMH Level 3 standards and/or APCM by the end of Demonstration Year 3.			In Process	Pass & Ongoing	N/A				
	Enter Revie	wer Commer	nt							



Save & Return



Save & Return

Achievement Value (AV) Scorecard DY3, Q2 July 1, 2017 - September 30, 2017 (Payment Quarter) Millennium Collaborative Care - Project 3.b.i

4. Use EHRs or other technical platforms to track all patients engaged in this project.	3/31/2017	3/31/2017	Completed	Pass & Complete	N/A				
Enter Revie	wer Commen	nt							
5. Use the EHR to prompt providers to complete the 5 A's of tobacco control (Ask, Assess, Advise, Assist, and Arrange).			In Process	Pass & Ongoing	N/A				
Enter Revie	wer Commen	nt							
6. Adopt and follow standardized treatment protocols for hypertension and elevated cholesterol.	3/31/2017	3/31/2017	Completed	Pass & Complete	N/A				
Enter Revie	wer Commen	nt							
7. Develop care coordination teams including use of nursing staff, pharmacists, dieticians and community health workers to address lifestyle changes, medication adherence, health literacy issues, and patient self-efficacy and confidence in self-management.	3/31/2017	3/31/2017	Completed	Pass & Complete	N/A				
Enter Reviewer Comment									
8. Provide opportunities for follow-up blood pressure checks without a copayment or advanced appointment.			In Process	Pass & Ongoing	N/A				
Enter Reviewer Comment									
9. Ensure that all staff involved in measuring and recording blood pressure are using correct measurement techniques and equipment.	3/31/2017	3/31/2017	Completed	Pass & Complete	N/A				
Enter Reviewer Comment									
10. Identify patients who have repeated elevated blood pressure readings in the medical record but do not have a diagnosis of hypertension and schedule them for a hypertension visit.			In Process	Pass & Ongoing	N/A				
Enter Revie	Enter Reviewer Comment								



Save & Return

Achievement Value (AV) Scorecard DY3, Q2 July 1, 2017 - September 30, 2017 (Payment Quarter) Millennium Collaborative Care - Project 3.b.i

11. 'Prescribe once-daily regimens or fixed-dose combination pills when appropriate.	3/31/2017	3/31/2017	Completed	Pass & Complete	N/A			
Enter Reviewer Comment								
12. Document patient driven self-management goals in the medical record and review with patients at each visit.			In Process	Pass & Ongoing	N/A			
Enter Revie	wer Commen	nt						
13. Follow up with referrals to community based programs to document participation and behavioral and health status changes.			In Process	Pass & Ongoing	N/A			
Enter Revie	wer Commer	nt						
14. Develop and implement protocols for home blood pressure monitoring with follow up support.	3/31/2017	3/31/2017	Completed	Pass & Complete	N/A			
Enter Reviewer Comment								
15. Generate lists of patients with hypertension who have not had a recent visit and schedule a follow up visit.	3/31/2017	3/31/2017	Completed	Pass & Complete	N/A			
Enter Reviewer Comment								
16. Facilitate referrals to NYS Smoker's Quitline.	3/31/2017	3/31/2017	Completed	Pass & Complete	N/A			
Enter Revie	wer Commen	nt						
17. Perform additional actions including "hot spotting" strategies in high risk neighborhoods, linkages to Health Homes for the highest risk			In Process	Pass & Ongoing	N/A			
Enter Reviewer Comment								
18. Adopt strategies from the Million Hearts Campaign.	3/31/2017	3/31/2017	Completed	Pass & Ongoing	N/A			

Achievement Value (AV) Scorecard DY3, Q2 July 1, 2017 - Septen	nber 30, 2017 (Payment Quarter)
Millennium	Collaborative Care - Project 3.b.i

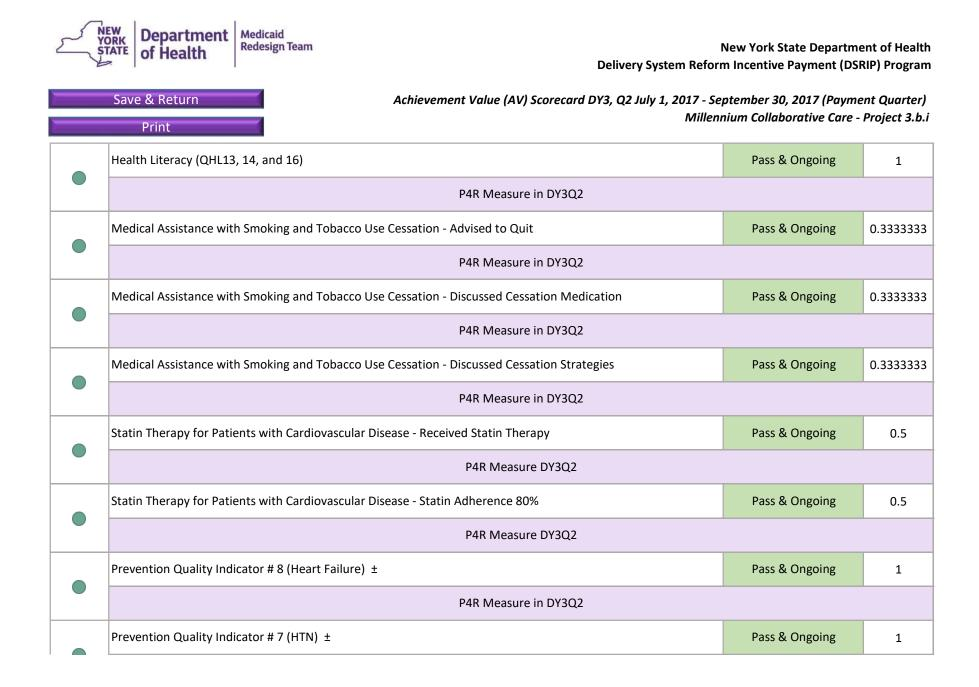
Enter Reviewer Comment								
19. Form agreements with the Medicaid Managed Care organizations serving the affected population to coordinate services under this project.			In Process	Pass & Ongoing	N/A			
Enter Reviewer Comment								
20. Engage a majority (at least 80%) of primary care providers in this project.	3/31/2017	3/31/2017	Completed	Pass & Ongoing	N/A			
Enter Reviewer Comment								
Total								

	Domain 3 Pay for Performance and Pay for Reporting								
AV Driving	Measure	Reviewer Status	AVs Awarded						
	Aspirin Use	Pass & Ongoing	0.5						
	P4R Measure in DY3Q2								
	Discussion of Risks and Benefits of Aspirin Use	Pass & Ongoing	0.5						
	P4R Measure in DY3Q2								
	Controlling High Blood Pressure	Pass & Ongoing	1						
	P4R Measure in DY3Q2								
	Flu Shots for Adults Ages 18 – 64	Pass & Ongoing	1						
	P4R Measure in DY3Q2								

Page 68



Save & Return Print



NEW YORK STATE	Department of Health	Medicaid Redesign Team	New York State Departme Delivery System Reform Incentive Payment (DSR	
Sa	ve & Return		Achievement Value (AV) Scorecard DY3, Q2 July 1, 2017 - September 30, 2017 (Payme	
Barren and a second	Print		Millennium Collaborative Care - I	Project 3.b.i
			P4R Measure in DY3Q2	
			Total	8.00



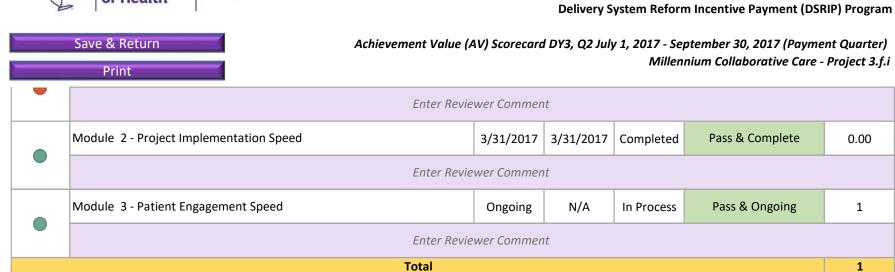
Save & Return Print Achievement Value (AV) Scorecard DY3, Q2 July 1, 2017 - September 30, 2017 (Payment Quarter) Millennium Collaborative Care - Project 3.f.i

	Project Snapshot	Payment Snapshot	
Project Domain	Clinical Improvement Projects (Domain 3)	DY3, Q2 Payment Available	\$ 2,079,290
Project ID	3.f.i	DY3, Q2 Payment Earned	\$ 2,079,290
Project Title	Increase support programs for maternal and child health (including high risk pregnancies)		

	3.f.i Scoresheet								
Domain	Component	Review Status	AVs Available	Net AVs Awarded	Percentage AV	Domain Funding % (DY3)	Domain Funding % (DY3, Q2)	Payment Available (\$)	Net Payment Earned (\$)
	Domain 1 Organizational	Complete	5.00	5.00	100%				
Domain 1	Project Implementation Speed	N/A	0.00	0.00	0%	40%	40%	831,716	831,716
	Patient Engagement Speed	Complete	1.00	1.00	100%				
	Domain 1 Subtotal		6.00	6.00	100%	40%	40%	831,716	831,716
Domain 3	Domain 3 Pay for Reporting (P4R)	Complete	7.00	7.00	100%	10%	60%	1,247,574	1,247,574
Domain 5	Domain 3 Pay for Performance	complete	0.00	0.00	N/A	50%	0%	-	-
	Domain 3 Subtotal				100%	60%	60%	1,247,574	1,247,574
	Total	Complete	13.00	13.00	100%	100%	100%	2,079,290	2,079,290

Total Project 3.f.i AVs Awarded: 13 out of 13

	Domain 1 Project Milestones Project 3.f.i							
AV	/ Driving	Project Requirement and Metric/Deliverable	Required Due Date	Committed Due Date	Milestone Status	Reviewer Status	AVs Awarded	
		Module 1 - Major risks to implementation and mitigation strategies	Ongoing	N/A	In Process	Pass & Ongoing	N/A	



New York State Department of Health

	Domain 1 Project Prescribed Milestones Project 3.f.i Models 1, 2 and 3									
	3.f.i Model 1 3.f.i Model 2 3.f.i Model 3									
Model	AV Driving	Project Requirement and Metric/Deliverable	Required Due Date	Committed Due Date	Milestone Status	Reviewer Status	AVs Awarded			
	the model of the Maternal and Infant Community Health			3/31/2017	Completed	Pass & Complete	N/A			
		Enter Reviewer Comment								
		13. Employ a Community Health Worker Coordinator responsible for supervision of 4 – 6 community health workers. Duties and qualifications are per NYS DOH criteria.	3/31/2017	3/31/2017	Completed	Pass & Complete	N/A			
			ter Reviewer	Comment						
		Workers who meet criteria such as cultural competence,	3/31/2017	3/31/2017	Completed	Pass & Complete	N/A			
3.f.i Model 3 Enter Reviewer Comment										

NEW YORK STATE Medicaid Redesign Team Department of Health



Millennium Collaborative Care - Project 3.f.i

Achievement Value (AV) Scorecard DY3, Q2 July 1, 2017 - September 30, 2017 (Payment Quarter)

Print				Millen	nium Collaborative Care -	Project 3.f		
	15. Establish protocols for deployment of CHW.	3/31/2017	3/31/2017	Completed	Pass & Complete	N/A		
	Ent	ter Reviewer	Comment					
	16. Coordinate with the Medicaid Managed Care organizations serving the target population.	3/31/2017	3/31/2017	Completed	Pass & Complete	N/A		
	Enter Reviewer Comment							
	17. Use EHRs or other IT platforms to track all patients engaged in this project.	3/31/2017	3/31/2017	Completed	Pass & Complete	N/A		
	Ent	ter Reviewer	Comment					
	Total					0.000		

	Domain 3 Pay for Performance and Pay for Reporting						
AV Driving	Measure	Reviewer Status	AVs Awarded				
	Childhood Immunization Status (Combination 3 – 4313314)	Pass & Ongoing	1				
	P4R Measure DY3Q2						
	Early Elective Deliveries ±	Pass & Ongoing	1				
	P4R Measure DY3Q2						
	Frequency of Ongoing Prenatal Care (81% or more)	Pass & Ongoing	1				
	P4R Measure DY3Q2						
	Lead Screening in Children	Pass & Ongoing	1				

Save & Return

Page 73



_	Save	&	Return

Print

P4R Measure DY3Q2						
Prenatal and Postpartum Care - Postpartum Visits	Pass & Ongoing	0.5				
P4R Measure DY3Q2						
Prenatal and Postpartum Care - Timeliness of Prenatal Care	Pass & Ongoing	0.5				
P4R Measure DY3Q2						
Prevention Quality Indicator # 9 Low Birth Weight ±	Pass & Ongoing	1				
P4R Measure DY3Q2						
Well Care Visits in the first 15 months (5 or more Visits)	Pass & Ongoing	1				
P4R Measure DY3Q2						
Total 7						



> 1,299,556 1,299,556

Save & Return Print Achievement Value (AV) Scorecard DY3, Q2 July 1, 2017 - September 30, 2017 (Payment Quarter) Millennium Collaborative Care - Project 4.a.i

	Project Snapshot	Payment Snapshot				
Project Domain	Domain 4: Population-wide Projects: New York's	DY3, Q2 Payment Available	\$			
Project ID	4.a.i	DY3, Q2 Payment Earned	\$			
Project Title	Promote mental, emotional and behavioral (MEB) well-being in communities					

	4.a.i Scoresheet								
Domain	Component	Review Status	AVs Available	Net AVs Awarded	Percentage AV	Domain Funding % (DY3)	Domain Funding % (DY3, Q2)	Payment Available (\$)	Net Payment Earned (\$)
	Domain 1 Organizational	Complete	5.00	5.00	100%				
Domain 1	Project Implementation Speed	N/A	0.00	0.00	0%	40%	40%	519,822	519,822
	Patient Engagement Speed	N/A	0.00	0.00	0%				
	Domain 1 Subtotal		5.00	5.00	100%	40%	40%	519,822	519,822
Domain 4	Domain 4 Pay for Reporting (P4R)	Complete	11.00	11.00	100%	60%	60%	779,734	779,734
Domain 4	Domain 4 Pay for Performance (P4P)	N/A	N/A	N/A	N/A	0%	0%	-	-
	Domain 4 Subtotal			11.00	100%	60%	60%	779,734	779,734
	Total	Complete	16.00	16.00	100%	100%	100%	1,299,556	1,299,556

Total Project 4.a.i AVs Awarded: 16 out of 16

	Domain 4 Pay for Performance and Pay for Reporting Project 4.a.i (all Milestones are P4R	in DY2)	
AV Driv	ng Measure	Reviewer Status	AVs Awarded
	Age-adjusted preventable hospitalizations rate per 10,000 - Aged 18+ years – Ratio of Hispanics to White non- Hispanics	Pass & Ongoing	1



Save & Return Achievement Value (AV) Scorecard DY3, Q2 July 1, 2017 - September 30, 2017 (Payment Quarter) Millennium Collaborative Care - Project 4.a.i Print Enter Reviewer Comment Pass & Ongoing Age-adjusted suicide death rate per 100,000 1 Enter Reviewer Comment Percentage of adults with health insurance - Aged 18- 64 years Pass & Ongoing 1 Enter Reviewer Comment Percentage of premature death (before age 65 years) Pass & Ongoing 1 Enter Reviewer Comment Percentage of premature death (before age 65 years) – Ratio of Black non-Hispanics to White non-Hispanics Pass & Ongoing 1 Enter Reviewer Comment Percentage of premature death (before age 65 years) – Ratio of Hispanics to White non-Hispanics Pass & Ongoing 1 Enter Reviewer Comment Age-adjusted percentage of adult binge drinking during the past month Pass & Ongoing 1 Enter Reviewer Comment Age-adjusted percentage of adults who have a regular health care provider - Aged 18+ years Pass & Ongoing 1

Enter Reviewer Comment



	Save & Return	Achievement Value (AV) Scorecard DY3, Q2 July 1, 2017 - Se Millen	ptember 30, 2017 (Payme nium Collaborative Care -	-
14	Print			110,000 4.0.1
	Age-adjusted percentage of a	adults with poor mental health for 14 or more days in the last month	Pass & Ongoing	1
		Enter Reviewer Comment		
	Age-adjusted preventable ho	spitalizations rate per 10,000 - Aged 18+ years	Pass & Ongoing	1
		Enter Reviewer Comment		
	Age-adjusted preventable ho White non-Hispanics	spitalizations rate per 10,000 - Aged 18+ years – Ratio of Black non-Hispanics to	Pass & Ongoing	1
		Enter Reviewer Comment		
		Total		11.00



Save & Return Print Achievement Value (AV) Scorecard DY3, Q2 July 1, 2017 - September 30, 2017 (Payment Quarter) Millennium Collaborative Care - Project 4.d.i

	Project Snapshot	Payment Snapshot	
Project Domain	Domain 4: Population-wide Projects: New York's	DY3, Q2 Payment Available	\$ 1,559,467
Project ID	4.d.i	DY3, Q2 Payment Earned	\$ 1,559,467
Project Title	Reduce Premature Births		

	4.d.i Scoresheet								
Domain	Component	Review Status	AVs Available	Net AVs Awarded	Percentage AV	Domain Funding % (DY3)	Domain Funding % (DY3, Q2)	Payment Available (\$)	Net Payment Earned (\$)
	Domain 1 Organizational	Complete	5.00	5.00	100%	40% 40	40% 40%	40% 623,787	623,787
Domain 1	Project Implementation Speed	N/A	0.00	0.00	0%				
	Patient Engagement Speed	N/A	0.00	0.00	0%				
	Domain 1 Subtotal			5.00	100%	40%	40%	623,787	623,787
Domain 4	Domain 4 Pay for Reporting (P4R)	Complete	27.00	27.00	100%	60%	60%	935,680	935,680
Domain 4	Domain 4 Pay for Performance (P4P) N/A		N/A	N/A	N/A	0%	0%	-	-
	Domain 4 Subtotal			27.00	100%	60%	60%	935,680	935,680
Total Complete			32.00	32.00	100%	100%	100%	1,559,467	1,559,467

Total Project 4.d.i AVs Awarded: 32 out of 32

	Domain 4 Pay for Performance and Pay for Reporting Project 4.d.i (all Milestones are P4R in DY2)				
4	AV Driving	Measure	Reviewer Status	AVs Awarded	
		Adolescent pregnancy rate per 1,000 females - Aged 15- 17 years	Pass & Ongoing	1	



Save & Return

Print

	Enter Reviewer Comment		
•	Adolescent pregnancy rate per 1,000 females - Aged 15- 17 years – Ratio of Black non-Hispanics to White nonHispanics	Pass & Ongoing	1
	Enter Reviewer Comment		
	Adolescent pregnancy rate per 1,000 females - Aged 15- 17 years—Ratio of Hispanics to White non-Hispanics	Pass & Ongoing	1
	Enter Reviewer Comment		
	Age-adjusted percentage of adults who have a regular health care provider - Aged 18+ years	Pass & Ongoing	1
	Enter Reviewer Comment		
	Age-adjusted preventable hospitalizations rate per 10,000 - Aged 18+ years	Pass & Ongoing	1
	Enter Reviewer Comment		
	Age-adjusted preventable hospitalizations rate per 10,000 - Aged 18+ years – Ratio of Black non-Hispanics to White non-Hispanics	Pass & Ongoing	1
	Enter Reviewer Comment		
	Age-adjusted preventable hospitalizations rate per 10,000 - Aged 18+ years – Ratio of Hispanics to White non- Hispanics	Pass & Ongoing	1
	Enter Reviewer Comment		
	Maternal mortality rate per 100,000 births	Pass & Ongoing	1
	Enter Reviewer Comment		

Page 80

New York State Department of Health Delivery System Reform Incentive Payment (DSRIP) Program

Achievement Value (AV) Scorecard DY3, Q2 July 1, 2017 - September 30, 2017 (Payment Quarter) Millennium Collaborative Care - Project 4.d.i

	Percentage of adults with health insurance - Aged 18- 64 years	Pass & Ongoing	1
	Enter Reviewer Comment		
	Percentage of children with any kind of health insurance - Aged under 19 years	Pass & Ongoing	1
	Enter Reviewer Comment		
	Percentage of infants exclusively breastfed in the hospital	Pass & Ongoing	1
	Enter Reviewer Comment		
	Percentage of infants exclusively breastfed in the hospital – Ratio of Black nonHispanics to White nonHispanics	Pass & Ongoing	1
	Enter Reviewer Comment		
	Percentage of infants exclusively breastfed in the hospital – Ratio of Hispanics to White non-Hispanics	Pass & Ongoing	1
	Enter Reviewer Comment		
	Percentage of infants exclusively breastfed in the hospital – Ratio of Medicaid births to non-Medicaid births	Pass & Ongoing	1
	Enter Reviewer Comment		
	Percentage of live births that occur within 24 months of a previous pregnancy	Pass & Ongoing	1
	Enter Reviewer Comment		
	Percentage of premature death (before age 65 years)	Pass & Ongoing	1



Save & Return Print



	Save & Return Achievement Value (AV) Scorecard DY3, Q2 July 1, 2017 - September 30, 2017 (Payment Quar					
	Print Millennium Collaborative Care - Project 4.d.i					
		Enter Reviewer Comment				
	Percentage of premature dea	ath (before age 65 years) – Ratio of Black non-Hispanics to White non-Hispanics	Pass & Ongoing	1		
		Enter Reviewer Comment				
	Percentage of premature dea	ath (before age 65 years) – Ratio of Hispanics to White non-Hispanics	Pass & Ongoing	1		
		Enter Reviewer Comment				
	Percentage of preterm births	5	Pass & Ongoing	1		
		Enter Reviewer Comment				
	Percentage of preterm births	s – Ratio of Black nonHispanics to White nonHispanics	Pass & Ongoing	1		
		Enter Reviewer Comment				
	Percentage of preterm births	s – Ratio of Hispanics to White non-Hispanics	Pass & Ongoing	1		
		Enter Reviewer Comment				
•	Percentage of preterm births	s – Ratio of Medicaid births to non-Medicaid births	Pass & Ongoing	1		
		Enter Reviewer Comment				
•	Percentage of unintended pr	regnancy among live births	Pass & Ongoing	1		
		Enter Reviewer Comment				



	Save & Return Achievement Value (AV) Scorecard DY3, Q2 July 1, 2017 - September 30, 2017 (Payment Que Print Millennium Collaborative Care - Proje					
•	Percentage of unintended pregnancy among live births – Ratio of Black nonHispanics to White nonHispanics	Pass & Ongoing	1			
	Enter Reviewer Comment					
	Percentage of unintended pregnancy among live births—Ratio of Hispanics to White non-Hispanics	Pass & Ongoing	1			
	Enter Reviewer Comment					
	Percentage of unintended pregnancy among live births—Ratio of Medicaid births to non-Medicaid births	Pass & Ongoing	1			
	Enter Reviewer Comment					
	Percentage of women with health coverage - Aged 18-64 years	Pass & Ongoing	1			
	Enter Reviewer Comment					
Total 27.00						