

# Achievement Value (AV) Scorecard Community Partners of Western New York

	General Instructions								
Step	Description/Link	Image							
1. Enable Content	Click "Enable Content" at the top of the screen to enable macros.	SECURITY WARNING Macros have been disabled.     Enable Content							
2. Review AV Scorecard Overview	The AV scorecard Overview is a summary of the report	Click to Access AV Scorecard Overview							

	Functionality Functionality								
Step	Description/Link	Image							
1. Print	All tabs include a print button in the upper left hand corner. The AV Scorecard Overview tab also includes a "Print All" button which will print all relevany reports.	Print All							
Access Detailed Project Reports and return to AV Scorecard Overview	The AV Scorecard Overview tab is the landing page from which detailed project reports can be viewed. From the AV Scorecard Overview" click the relevant project button to access the project tab. From the project tab click "Save and Return" to access the AV Scorecard Overview	Project Link (click on the purple finis below to access each look/dual project report)  Domain IT-Organizational (All Project)  AV Adjustments (collisms 1)  2 x I  2 x I  3 x V  2 x V							
3. Show or Hide reviewer comments	Each project tab includes a Show/Hide Reviewer Comments button on the left hand side of the screen. Click "Show Reviewer Comments" to show comments and "Hide Reviewer Comments" to hide comments.	Hide Reviewer Comments							



**Print Summary** 

Print All

Achievement Value (AV) Scorecard Community Partners of Western New York

	PPS Information					
Quarter	DY3, Q2 July 1, 2017 - September 30, 2017 (Payment Quarter)					
PPS	Community Partners of Western New York					
PPS Number	46					

Achievement Value (AV) Scorecard Summary										
Project Link (click on the purple link below to access		AV [	Data		Payment Data					
each individual project report)	AVs Available	AVs Awarded	AV Adjustment	Net AVs Awarded	DY3, Q2 Payment Available	DY3, Q2 Payment Earned				
Domain I Organizational (All Projects)	5.00	5.00	0.00	5.00	Organizational funds are embedde within each project's payment					
2.a.i	20.00	20.00	0.00	20.00	\$ 482,419	\$ 482,419				
2.b.iii	21.00	20.00	0.00	20.00	\$ 385,059	\$ 333,718				
2.b.iv	21.00	21.00	0.00	21.00	\$ 369,667	\$ 369,667				
2.c.ii	21.00	20.00	0.00	20.00	\$ 301,206	\$ 261,045				
3.a.i	15.00	10.00	0.00	10.00	\$ 684,084	\$ 439,768				
3.b.i	14.00	14.00	0.00	14.00	\$ 493,119	\$ 493,119				
3.f.i	14.00	13.00	0.00	13.00	\$ 541,608	\$ 505,501				
3.g.i	11.00	10.00	0.00	10.00	\$ 184,783	\$ 160,146				
4.a.i	16.00	16.00	0.00	16.00	\$ 372,023	\$ 372,023				



Print Summary Print All				Com				(AV) Scorecard stern New York
4.b.i	22.00	22.00	0.00	22.00	\$	446,951	\$	446,951
AV Adjustments (Column F)								
Total	175.00	166.00	0.00	166.00	Ś	4.260.919	Ś	3.864.356





Print

Achievement Value (AV) Scorecard DY3, Q2 July 1, 2017 - September 30, 2017 (Payment Community Partners of Western New York - Domain 1 Organizational AVs

Do	Domain I Organizational Scoresheet										
Domain I Organizational	Review Status	AVs Available	AVs Awarded	Adjustments	Net AVs	AV					
Workforce Strategy	Complete	1.00	1.00	0.00	1.00	100%					
Section 01 - Budget	Complete	1.00	1.00	0.00	1.00	100%					
Section 02 - Governance	Complete	1.00	1.00	0.00	1.00	100%					
Section 03 - Financial Sustainability	Complete	1.00	1.00	0.00	1.00	100%					
Section 04 - Cultural Competency & Health Literacy	Complete	1.00	1.00	0.00	1.00	100%					
Section 05 - IT Systems and Processes	Complete	N/A	N/A	N/A	N/A	N/A					
Section 06 - Performance Reporting	Complete	N/A	N/A	N/A	N/A	N/A					
Section 07 - Practitioner Engagement	Complete	N/A	N/A	N/A	N/A	N/A					
Section 08 - Population Health Management	Complete	N/A	N/A	N/A	N/A	N/A					
Section 09 - Clinical Integration	Complete	N/A	N/A	N/A	N/A	N/A					
Section 10 - General Project Reporting	Complete	N/A	N/A	N/A	N/A	N/A					
Total	Complete	5.00	5.00	0.00	5.00	100%					

Net Organizational AVs Awarded: 5 out of 5

### **Hide Reviewer Comments**

	Workforce Strategy								
Process Measure	AV Driving	Milestone	Required Due Date	Committed Due Date	Milestone Status	Reviewer Status	AV Award		
Workforce Strategy Budget Updates		Workforce Strategy Spending (Baseline)	Ongoing	N/A	Completed	Pass & Complete			



	Prin	t		Community	Partners of Wes	tern New York - Domain 1 Orgo
		Define target workforce state (in line with DSRIP program's goals)	12/31/2016	N/A	Completed	Pass & Complete
	•	Create a workforce transition roadmap for achieving defined target workforce	12/31/2016	N/A	Completed	Pass & Complete
Additional Workforce Strategy	•	3. Perform detailed gap analysis between current state assessment of workforce and projected future state	12/31/2016	N/A	In Process	Pass & Ongoing
Budget Updates (non AV- driving)	•	4. Produce a compensation and benefit analysis, covering impacts on both retrained and redeployed staff, as well as new hires, particularly focusing on full and partial placements	6/30/2016	N/A	Completed	Pass & Complete
		5. Develop training strategy	12/31/2016	N/A	Completed	Pass & Complete
		Major Risks to Implementation & Risk Mitigation Strategies	N/A	N/A	In Process	Pass & Ongoing



	Prin	t		Community	Partners of Wes	tern New York - Domain 1 Orga	ınizatio
	•	Major Dependencies on Organizational Workstreams	N/A	N/A	In Process	Pass & Ongoing	
Additional	•	Roles and Responsibilities	N/A	N/A	In Process	Pass & Ongoing	
Workforce Strategy Topic Areas	•	Key Stakeholders	N/A	N/A	In Process	Pass & Ongoing	N
	•	IT Expectations	N/A	N/A	In Process	Pass & Ongoing	
	•	Progress Reporting	N/A	N/A	In Process	Pass & Ongoing	
			Total				1

			Section 01	Budget			
Process Measure	AV Driving	Milestone	Required Due Date	Committed Due Date	Milestone Status	Reviewer Status	AV Awarded
		Module 1.1 - PPS Budget Report (Baseline)	Ongoing	N/A	Completed	Pass & Complete	



Print

-	Module 1.2 - PPS Budget Report (Quarterly	Ongoing	N/A	In Process	Pass & Ongoing
Quarterly Project					
Reports, Project	Module 1.3 - PPS Flow of Funds (Baseline)	Ongoing	N/A	Completed	Pass & Complete
Budget and Flow of					
Funds	Module 1.4 - PPS Flow of Funds (Quarterly)	Ongoing	N/A	In Process	Pass & Ongoing
	Quarterly Progress Reports	N/A	N/A	In Process	Pass & Ongoing
		Total			

			Section 02 G	overnance			
Process Measure	AV Driving	Milestone	Required Due Date	Committed Due Date	Milestone Status	Reviewer Status	AV Awarded
		1. Finalize governance structure and subcommittee structure	9/30/2015	N/A	Completed	Pass & Complete	
Governance Structure		Establish a clinical governance structure, including clinical quality committees for each DSRIP project	12/31/2015	N/A	Completed	Pass & Complete	



Print

Updates						
-		3. Finalize bylaws and policies or Committee Guidelines where applicable	9/30/2015	N/A	Completed	Pass & Complete
Governance		4. Establish governance structure reporting and monitoring processes	12/31/2015	N/A	Completed	Pass & Complete
Update						
	•	5. Finalize community engagement plan, including communications with the public and non-provider organizations (e.g. schools, churches, homeless services,	3/31/2016	N/A	Completed	Pass & Complete
		6. Finalize partnership agreements or contracts with CBOs	3/31/2016	N/A	Completed	Pass & Complete
Additional -						
Governance Milestones (non AV- driving)	•	7. Finalize agency coordination plan aimed at engaging appropriate public sector agencies at state and local levels (e.g. local departments of health and	12/31/2016	N/A	Completed	Pass & Complete
urrving)						
		8. Finalize workforce communication and engagement plan	3/31/2017	N/A	Completed	Pass & Complete



		9. Inclusion of CBOs in PPS Implementation	3/31/2016	N/A	Completed	Pass & Complete				
		Major Risks to Implementation & Risk Mitigation Strategies	N/A	N/A	In Process	Pass & Ongoing				
		Major Dependencies on Organizational Workstreams	N/A	N/A	In Process	Pass & Ongoing				
	•	Roles and Responsibilities	N/A	N/A	In Process	Pass & Ongoing	N/A			
Additional Governance										
Topic Areas		Key Stakeholders	N/A	N/A	In Process	Pass & Ongoing				
		IT Expectations	N/A	N/A	In Process	Pass & Ongoing				
		Progress Reporting	N/A	N/A	In Process	Pass & Ongoing				
	Total									



Print

Process Measure	AV Driving	Milestone	Required Due Date	Committed Due Date	Milestone Status	Reviewer Status	AV Awarded
		1. Finalize PPS finance structure, including reporting structure	12/31/2015	N/A	Completed	Pass & Complete	
		2. Perform network financial health current state assessment and develop financial sustainability strategy to address key issues.	3/31/2016	N/A	Completed	Pass & Complete	
Financial							
Stability Update		3. Finalize Compliance Plan consistent with New York State Social Services Law 363-d	12/31/2015	N/A	Completed	Pass & Complete	1
		4. Develop a Value Based Needs Assessment "VNA"	3/31/2017	N/A	Completed	Pass & Complete	
		Major Risks to Implementation & Risk Mitigation Strategies	N/A	N/A	In Process	Pass & Ongoing	
		Major Dependencies on Organizational Workstreams	N/A	N/A	In Process	Pass & Ongoing	



P	Print			_	-		
		Roles and Responsibilities	N/A	N/A	In Process	Pass & Ongoing	
Additional Financial							N/A
Stability Topic Areas		Key Stakeholders	N/A	N/A	In Process	Pass & Ongoing	IN/F
		IT Expectations	N/A	N/A	In Process	Pass & Ongoing	
		Progress Reporting	N/A	N/A	In Process	Pass & Ongoing	
			Total				1

	Section 04 Cultural Competency & Health Literacy									
Process Measure	AV Driving	Milestone	Required Due Date	Committed Due Date	Milestone Status	Reviewer Status	AV Awarded			
		Finalize cultural competency / health literacy strategy.	12/31/2015	N/A	Completed	Pass & Complete				
Cultural Competency /Health Literacy	•	2. Develop a training strategy focused on addressing the drivers of health disparities (beyond the availability of language-appropriate material).	6/30/2016	N/A	Completed	Pass & Complete	1			



	Major Risks to Implementation & Risk Mitigation Strategies	N/A	N/A	In Process	Pass & Ongoing	
	Major Dependencies on Organizational Workstreams	N/A	N/A	In Process	Pass & Ongoing	
dditional	Roles and Responsibilities	N/A	N/A	In Process	Pass & Ongoing	
ultural ompetency						N/A
Health iteracy	Key Stakeholders	N/A	N/A	In Process	Pass & Ongoing	,,,
opic Areas						
-	IT Expectations	N/A	N/A	In Process	Pass & Ongoing	
	Progress Reporting	N/A	N/A	In Process	Pass & Ongoing	
		Total				1

	Section 05 IT Systems and Processes									
Process	AV	Milestone	Required Due	<b>Committed Due</b>	Milestone	Reviewer Status	AV Awarded			
Measure	Driving	ivillestoffe	Date	Date	Status	Reviewei Status	Av Awarueu			



	•	1. Perform current state assessment of IT capabilities across network, identifying any critical gaps, including readiness for data sharing and the implementation of interoperable IT platform(s).	9/30/2016	N/A	Complete	Pass & Complete	
		Develop an IT Change Management     Strategy.	9/30/2016	N/A	Complete	Pass & Complete	
Systems — nd rocesses	•	3. Develop roadmap to achieving clinical data sharing and interoperable systems across PPS network	N/A	N/A	In Process	Pass & Ongoing	N/A
		4. Develop a specific plan for engaging attributed members in Qualifying Entities	N/A	N/A	In Process	Pass & Ongoing	
		5. Develop a data security and confidentiality plan.	N/A	N/A	In Process	Pass & Ongoing	
		Major Risks to Implementation & Risk Mitigation Strategies	N/A	N/A	In Process	Pass & Ongoing	
		Major Dependencies on Organizational Workstreams	N/A	N/A	In Process	Pass & Ongoing	



	Print				· uruners of tres	centrical fork Bonnam I Orga	
Additional							
IT Systems		Roles and Responsibilities	N/A	N/A	In Process	Pass & Ongoing	N/
Processes opic Areas							IN/
Topic Areas		Key Stakeholders	N/A	N/A	In Process	Pass & Ongoing	
		Progress Reporting	N/A	N/A	In Process	Pass & Ongoing	
			Total				0

	Section 06 Performance Reporting									
Process Measure	AV Driving	Milestone	Required Due Date	Committed Due Date	Milestone Status	Reviewer Status	AV Awarded			
	•	Establish reporting structure for PPS-wide performance reporting and communication.	3/31/2016	N/A	Complete	Pass & Complete	N/A			
Performanc e Reporting	•	2. Develop training program for organizations and individuals throughout the network, focused on clinical quality and performance reporting.	3/31/2016	N/A	Complete	Pass & Complete	N/A			



		Major Risks to Implementation & Risk Mitigation Strategies	N/A	N/A	In Process	Pass & Ongoing	
		Major Dependencies on Organizational Workstreams	N/A	N/A	In Process	Pass & Ongoing	
							,
		Roles and Responsibilities	N/A	N/A	In Process	Pass & Ongoing	
erformanc			I				N/A
Reporting opic Areas		Key Stakeholders	N/A	N/A	In Process	Pass & Ongoing	
_			I				
		IT Expectations	N/A	N/A	In Process	Pass & Ongoing	
-							
		Progress Reporting	N/A	N/A	In Process	Pass & Ongoing	
	_						_
			Total				0

	Section 07 Practitioner Engagement										
Process	AV	Milestone	Required Due	Committed Due	Milestone	Reviewer Status	AV/ Avvouded				
Measure	Driving	Milestone	Date	Date	Status		AV Awarded				
		1. Develop Practitioners communication and engagement plan.	3/31/2016	N/A	Complete	Pass & Complete					



Print

Practitioner Engagement	•	2. Develop training / education plan targeting practioners and other professional groups, designed to educate them about the DSRIP program and your PPS-specific quality improvement agenda.	6/30/2016	N/A	Complete	Pass & Complete	r
		Major Risks to Implementation & Risk	N/A	N/A	In Process	Pass & Ongoing	
		Mitigation Strategies	<u> </u>	<u> </u>		5 5	
		Major Dependencies on Organizational Workstreams	N/A	N/A	In Process	Pass & Ongoing	
Additional		Roles and Responsibilities	N/A	N/A	In Process	Pass & Ongoing	
Practitioner					I		N
Engagement Topic Areas		Key Stakeholders	N/A	N/A	In Process	Pass & Ongoing	
		IT Expectations	N/A	N/A	In Process	Pass & Ongoing	
		Progress Reporting	N/A	N/A	In Process	Pass & Ongoing	



Achievement Value (AV) Scorecard DY3, Q2 July 1, 2017 - September 30, 2017 (Payment Community Partners of Western New York - Domain 1 Organizational AVs

Total 0

Section 08 Population Health Management								
Process Measure	AV Driving	Milestone	Required Due Date	Committed Due Date	Milestone Status	Reviewer Status	AV Awarded	
		Develop population health management roadmap.	6/30/2016	N/A	Complete	Pass & Complete	N/A	
Population							.,,,,	
Health		2. Finalize PPS-wide bed reduction plan.	3/31/2017	N/A	Complete	Pass & Complete	N/A	
		Major Risks to Implementation & Risk Mitigation Strategies	N/A	N/A	In Process	Pass & Ongoing		
		Major Dependencies on Organizational Workstreams	N/A	N/A	In Process	Pass & Ongoing		
		Roles and Responsibilities	N/A	N/A	In Process	Pass & Ongoing		
Additional Population							N/A	
Health Topic Areas		Key Stakeholders	N/A	N/A	In Process	Pass & Ongoing	1975	



Prin	Print			Community Partners of Western New York - Domain 1 Organ				
	IT Expectations	N/A	N/A	In Process	Pass & Ongoing			
	Progress Reporting	N/A	N/A	In Process	Pass & Ongoing			
Total								

Section 09 Clinical Integration								
Process Measure	AV Driving	Milestone	Required Due Date	Committed Due Date	Milestone Status	Reviewer Status	AV Awarded	
		<ol> <li>Perform a clinical integration 'needs assessment'.</li> </ol>	N/A	N/A	In Process	Pass & Ongoing	N/A	
Clinical Integration							IN/A	
		2. Develop a Clinical Integration strategy.	9/30/2016	N/A	Completed	Pass & Complete	N/A	
							IN/A	
		Major Risks to Implementation & Risk Mitigation Strategies	N/A	N/A	In Process	Pass & Ongoing		
		Major Dependencies on Organizational Workstreams	N/A	N/A	In Process	Pass & Ongoing		
		Roles and Responsibilities	N/A	N/A	In Process	Pass & Ongoing		



### Save & Return

	Print			Community	Partners of Wes	tern New York - Domain 1 Orgo	inizational AVs
Additional Clinical Integration Topic Areas							N/A
		Key Stakeholders	N/A	N/A	In Process	Pass & Ongoing	IV/A
	•	IT Expectations	N/A	N/A	In Process	Pass & Ongoing	
							,
		Progress Reporting	N/A	N/A	In Process	Pass & Ongoing	
			Total				0



Save & Return

Print

Achievement Value (AV) Scorecard DY3, Q2 July 1, 2017 - September 30, 2017 (Payment Quarter)

Community Partners of Western New York AV Adjustmer

AV Adjustment Scoresheet									
	AVs Per	Total	Total AVs	Total AV	Awarded	Adjusted	Net A	AVs Awarded	
Adjustment	Project Projects		Available	Net	Percentage		Net	Percentage AV	
	Project	Selected	Available	Awarded	AV	AVS	Awarded	reiteiltage AV	
Organizational Adjustments (applied to all projects)	5.00	10.00	50.00	50.00	100%	0.00	50.00	100%	
Project Adjustments (applied to one project only)	Various	10.00	125.00	116.00	93%	0.00	116.00	93%	
Total			175.00	166.00	95%	0.00	166.00	95%	

Hide Reviewer Comments

Organizational

Project Adjustments

No AV Adjustments

Please note that there are no AV adjustments for Community Partners of Western New York in DY2, Q1



Print

Achievement Value (AV) Scorecard DY3, Q2 July 1, 2017 - September 30, 2017 (Payment Quarter)

Community Partners of Western New York - Project 2.a.i

	Project Snapshot						
Project Domain   System Transformation Projects (Domain 2)							
Project ID 2.a.i							
	Create an Integrated Delivery System focused on						
<b>Project Title</b>	Evidence Based Medicine and Population Health						
	Management						

Payment Snapshot	
DY3, Q2 Payment Available	\$ 482,419
DY3, Q2 Payment Earned	\$ 482,419

	2.a.i Scoresheet								
Domain	Component	Review Status	AVs Available	Net AVs Awarded	Percentage AV	Domain Funding % (DY3)	Domain Funding % (DY3, Q2)	Payment Available (\$)	Net Payment Earned (\$)
	Domain 1 Organizational	Complete	5.00	5.00	100%	40%		385,935	
Domain 1	Project Implementation Speed	N/A	0.00	0.00	0%		80%		385,935
	Patient Engagement Speed	N/A	0.00	0.00	0%				
	Domain 1 Subtotal		5.00	5.00	100%	40%	80%	385,935	385,935
Domain 2	Domain 2 Pay for Reporting (P4R)	Complete	15.00	15.00	100%	10%	20%	96,484	96,484
Domain 2	Domain 2 Pay for Performance (P4P	N/A	N/A	N/A	N/A	50%	0%	-	-
	Domain 2 Subtotal			15.00	100%	60%	20%	96,484	96,484
	Total	Complete	20.00	20.00	100%	100%	100%	482,419	482,419

Total Project 2.a.i AVs Awarded: 20 out of 20


#### Hide Reviewer Comments

	Domain 1 Project Milestones Project 2.a.i								
AV Driving	Project Requirement and Metric/Deliverable	Required Due Date	Committed Due Date	Milestone Status	Reviewer Status	AVs Awarded			
	Module 1 - Major risks to implementation and mitigation strategies	N/A		Pass & Ongoing	N/A				
	Enter Reviewer Comment								



Module 2 - Project Implementation Speed	Ongoing	N/A	In Process	Pass & Ongoing	0.00	
Enter Reviewer Comment						
Total						

	Domain 1 Project Prescribed N	lilestones P	roject 2.a.i				
AV Driving	Project Requirement and Metric/Deliverable	Required Due Date	Committed Due Date	Milestone Status	Reviewer Status	AVs Awarded	
	1. All PPS providers must be included in the Integrated Delivery System.						
	The IDS should include all medical, behavioral, post-acute, long-term						
	care, and community-based service providers within the PPS network;	9/30/2017		In Process	Pass & Ongoing	N/A	
	additionally, the IDS structure must include payers and social service						
	organizations, as necessary to support its strategy.						
Enter Reviewer Comment							
	2. Utilize partnering HH and ACO population health management						
	systems and capabilities to implement the PPS' strategy towards evolving	3/31/2017	3/31/2017	In Process	Pass & Complete	N/A	
	into an IDS.						
	Enter Reviewer Comment						
	3. Ensure patients receive appropriate health care and community						
	support, including medical and behavioral health, post-acute care, long	3/31/2017	3/31/2017	In Process	Pass & Complete	N/A	
	term care and public health services.						
	Enter Reviewer Comment						
	4. Ensure that all PPS safety net providers are actively sharing EHR						
	systems with local health information exchange/RHIO/SHIN-NY and						
	sharing health information among clinical partners, including directed			In Process	Pass & Ongoing	N/A	
	exchange (secure messaging), alerts and patient record look up, by the						
	end of Demonstration Year (DY) 3.						






	Enter Reviewer Comment						
	5. Ensure that EHR systems used by participating safety net providers meet Meaningful Use and PCMH Level 3 standards and/or APCM by the end of Demonstration Year 3.			In Process	Pass & Ongoing	N/A	
	Enter Revie	wer Commen	nt				
	6. Perform population health management by actively using EHRs and other IT platforms, including use of targeted patient registries, for all participating safety net providers.			In Process	Pass & Ongoing	N/A	
	Enter Revie	wer Commen	nt				
•	7. Achieve 2014 Level 3 PCMH primary care certification and/or meet state-determined criteria for Advanced Primary Care Models for all participating PCPs, expand access to primary care providers, and meet EHR Meaningful Use standards by the end of DY 3.			In Process	Pass & Ongoing	N/A	
	Enter Reviewer Comment						
	8. Contract with Medicaid Managed Care Organizations and other payers, as appropriate, as an integrated system and establish value-based payment arrangements.			In Process	Pass & Ongoing	N/A	
	Enter Revie	wer Commen	nt				
	9. Establish monthly meetings with Medicaid MCOs to discuss utilization trends, performance issues, and payment reform.	3/31/2017	3/31/2017	In Process	Pass & Complete	N/A	
Enter Reviewer Comment							
	10. Re-enforce the transition towards value-based payment reform by aligning provider compensation to patient outcomes.			In Process	Pass & Ongoing	N/A	
Enter Reviewer Comment							



	11. Engage patients in the integrated delivery system through outreach and navigation activities, leveraging community health workers, peers, and culturally competent community-based organizations, as		In Process	Pass & Ongoing	N/A	
	Enter Reviewer Comment					
Total					0.00	

	Domain 2 Pay for Performance and Pay for Reporting Project 2.a.i						
AV Driving	Measure	Reviewer Status	AVs Awarded				
	Adult Access to Preventive or Ambulatory Care - 20 to 44 years	Pass & Ongoing	0.3333333				
	Enter Reviewer Comment						
	Adult Access to Preventive or Ambulatory Care - 45 to 64 years	Pass & Ongoing	0.3333333				
	Enter Reviewer Comment						
	Adult Access to Preventive or Ambulatory Care - 65 and older	Pass & Ongoing	0.3333333				
	Enter Reviewer Comment						
	CAHPS Measures - Care Coordination with provider up-to-date about care received from other providers	Pass & Ongoing	1				
	Enter Reviewer Comment						
	Children's Access to Primary Care- 12 to 24 months	Pass & Ongoing	0.25				
	Enter Reviewer Comment						





Children's Access to Primary Care- 25 months to 6 years	Pass & Ongoing	0.25
Enter Reviewer Comment		
Children's Access to Primary Care- 7 to 11 years	Pass & Ongoing	0.25
Enter Reviewer Comment		
Children's Access to Primary Care- 12 to 19 years	Pass & Ongoing	0.25
Enter Reviewer Comment		
Getting Timely Appointments, Care and information (Q6, 8, 10, and 12)	Pass & Ongoing	0.5
Enter Reviewer Comment		
Helpful, Courteous, and Respectful Office Staff (Q24 and 25)	Pass & Ongoing	0.5
Enter Reviewer Comment		
H-CAHPS – Care Transition Metrics	Pass & Ongoing	1
Enter Reviewer Comment		
Medicaid Spending on ER and Inpatient Services ±	Pass & Ongoing	1
Enter Reviewer Comment		
Medicaid spending on Primary Care and community based behavioral health care	Pass & Ongoing	1



Enter Reviewer Comment		
PDI 90– Composite of all measures +/-	Pass & Ongoing	1
Enter Reviewer Comment		
Percent of eligible providers with participating agreements with RHIOs, meeting Meaningful Use criteria and able to participate in bidirectional exchange	Pass & Ongoing	1
Enter Reviewer Comment		
Percent of PCP meeting PCMH (NCQA) or Advance Primary Care (SHIP) standards	Pass & Ongoing	1
Enter Reviewer Comment		
Percent of total Medicaid provider reimbursement received through sub-capitation or other forms of non-FFS reimbursement	Pass & Ongoing	1
Enter Reviewer Comment		
Potentially Avoidable Emergency Room Visits	Pass & Ongoing	1
Enter Reviewer Comment		
Potentially Avoidable Readmissions	Pass & Ongoing	1
Enter Reviewer Comment		
PQI 90 – Composite of all measures +/-	Pass & Ongoing	1
Enter Reviewer Comment		



# Save & Return Print

Primary Care - Length of Relationship - Q3	Pass & Ongoing	0.5		
Enter Reviewer Comment				
Primary Care - Usual Source of Care - Q2	Pass & Ongoing	0.5		
Enter Reviewer Comment				
Total				



Print

Achievement Value (AV) Scorecard DY3, Q2 July 1, 2017 - September 30, 2017 (Payment Quarter)

Community Partners of Western New York - Project 2.b.iii

Project Snapshot				
<b>Project Domain</b>	System Transformation Projects			
Project ID	2.b.iii			
Project Title	ED care triage for at-risk populations			

Payment Snapshot	
DY3, Q2 Payment Available	\$ 385,059
DY3, Q2 Payment Earned	\$ 333,718

	2.b.iii Scoresheet																			
Domain	Component	Review Status	AVs Available	Net AVs Awarded	Percentage AV	Domain Funding % (DY3)	Domain Funding % (DY3, Q2)	Payment Available (\$)	Net Payment Earned (\$)											
	Domain 1 Organizational	Complete	5.00	5.00	100%	40%	40%	40%	40% 80%											
Domain 1	Project Implementation Speed	N/A	0.00	0.00	0%					80%	308,047	256,706								
	Patient Engagement Speed	Complete	1.00	0.00	0%															
	Domain 1 Subtotal		6.00	5.00	83%	40%	80%	308,047	256,706											
Domain 2	Domain 2 Pay for Reporting (P4R)	Complete	15.00	15.00	100%	10%	20%	77,012	77,012											
Domain 2	Domain 2 Pay for Performance (P4P)	N/A	N/A	N/A	N/A	50%	0%	-	-											
Domain 2 Subtotal			15.00	15.00	100%	60%	20%	77,012	77,012											
Total Complete		21.00	20.00	95%	100%	100%	385,059	333,718												

Total Project 2.b.iii AVs Awarded: 20 out of 21

#### **Hide Reviewer Comments**

	Domain 1 Project Milestones Project 2.b.iii							
AV	V Driving Project Requirement and Metric/Deliverable		Required Due Date	Committed Due Date	Milestone Status	Reviewer Status	AVs Awarded	
		Module 1 - Major risks to implementation and mitigation strategies	Ongoing	N/A	In Process	Pass & Ongoing	N/A	

### Save & Return

	Print		•	ancy i arener	og western went fork 't	,		
	Enter Reviewer Comment							
	Module 2 - Project Implementation Speed	Ongoing	N/A	In Process	Pass & Ongoing	0.00		
	Enter Reviewer Comment							
	Module 3 - Patient Engagement Speed	Ongoing	N/A	In Process	Fail	0		
	Enter Reviewer Comment							
Total						0.00		

	Domain 1 Project Prescribed Milestones Project 2.b.iii							
AV Driving	Project Requirement and Metric/Deliverable	Required Due Date	Committed Due Date	Milestone Status	Reviewer Status	AVs Awarded		
	1. Establish ED care triage program for at-risk populations			In Process	Pass & Ongoing	N/A		
	Enter Reviewer Comment							
•	<ol> <li>Participating EDs will establish partnerships to community primary care providers with an emphasis on those that are PCMHs and have open access scheduling.</li> <li>Achieve NCQA 2014 Level 3 Medical Home standards or NYS Advanced Primary Care Model standards by the end of DSRIP Year 3.</li> <li>Develop process and procedures to establish connectivity between the emergency department and community primary care providers.</li> </ol>			In Process	Pass & Ongoing	N/A		
	Enter Reviewer Comment							



Print		Commi	inity Partner	s of Western New York - P	roject 2.b.iii	
3. For patients presenting with minor illnesses who do not have a primary care provider:  a. Patient navigators will assist the presenting patient to receive an immediate appointment with a primary care provider, after required medical screening examination, to validate a non-emergency need.  b. Patient navigator will assist the patient with identifying and accessing needed community support resources.  c. Patient navigator will assist the member in receiving a timely appointment with that provider's office (for patients with a primary care			In Process	Pass & Ongoing	N/A	
Enter Reviewer Comment						
4. Established protocols allowing ED and first responders - under supervision of the ED practitioners - to transport patients with non-acute disorders to alternate care sites including the PCMH to receive more appropriate level of care. (This requirement is optional.)	3/31/2017	3/31/2017	Completed	Pass (with Exception) & Complete	N/A	
Enter Reviewer Comment						
5. Use EHRs and other technical platforms to track all patients engaged in the project.	3/31/2017	3/31/2017	Completed	Pass & Complete	N/A	
Enter Reviewer Comment						
Total					0.00	

	Domain 2 Pay for Performance and Pay for Reporting Project 2.b.iii							
AV Driving	Measure	Reviewer Status	AVs Awarded					
	Adult Access to Preventive or Ambulatory Care - 20 to 44 years	Pass & Ongoing	0.3333333					
	Enter Reviewer Comment							



Print

	Adult Access to Preventive or Ambulatory Care - 45 to 64 years	Pass & Ongoing	0.3333333
	Enter Reviewer Comment		
	Adult Access to Preventive or Ambulatory Care - 65 and older	Pass & Ongoing	0.3333333
	Enter Reviewer Comment		
	CAHPS Measures - Care Coordination with provider up-to-date about care received from other providers	Pass & Ongoing	1
	Enter Reviewer Comment		
	Children's Access to Primary Care- 12 to 19 years	Pass & Ongoing	0.25
	Enter Reviewer Comment		
	Children's Access to Primary Care- 12 to 24 months	Pass & Ongoing	0.25
	Enter Reviewer Comment		
	Children's Access to Primary Care- 25 months to 6 years	Pass & Ongoing	0.25
	Enter Reviewer Comment		
	Children's Access to Primary Care- 7 to 11 years	Pass & Ongoing	0.25
	Enter Reviewer Comment		
	Getting Timely Appointments, Care and information (Q6, 8, 10, and 12)	Pass & Ongoing	0.5
L			



Print Community Partners	s of Western New York - P	roject 2.b.iii
Enter Reviewer Comment		
Helpful, Courteous, and Respectful Office Staff (Q24 and 25)	Pass & Ongoing	0.5
Enter Reviewer Comment		
H-CAHPS – Care Transition Metrics	Pass & Ongoing	1
Enter Reviewer Comment		
Medicaid Spending on ER and Inpatient Services ±	Pass & Ongoing	1
Enter Reviewer Comment		
Medicaid spending on Primary Care and community based behavioral health care	Pass & Ongoing	1
Enter Reviewer Comment		
PDI 90– Composite of all measures +/-	Pass & Ongoing	1
Enter Reviewer Comment		
Percent of eligible providers with participating agreements with RHIOs, meeting Meaningful Use criteria and able to participate in bidirectional exchange	Pass & Ongoing	1
Enter Reviewer Comment		
Percent of PCP meeting PCMH (NCQA) or Advance Primary Care (SHIP) standards	Pass & Ongoing	1
Enter Reviewer Comment		



Print

Percent of total Medicaid provider reimbursement received through sub-capitation or other forms of non-FFS reimbursement	Pass & Ongoing	1
Enter Reviewer Comment		
Potentially Avoidable Emergency Room Visits	Pass & Ongoing	1
Enter Reviewer Comment		
Potentially Avoidable Readmissions	Pass & Ongoing	1
Enter Reviewer Comment		
PQI 90 – Composite of all measures +/-	Pass & Ongoing	1
Enter Reviewer Comment		
Primary Care - Length of Relationship - Q3	Pass & Ongoing	0.5
Enter Reviewer Comment		
Primary Care - Usual Source of Care - Q2	Pass & Ongoing	0.5
Enter Reviewer Comment		
Total		15.00



Print

Achievement Value (AV) Scorecard DY3, Q2 July 1, 2017 - September 30, 2017 (Payment Quarter)

Community Partners of Western New York - Project 2.b.iv

	Project Snapshot						
Project Domain   System Transformation Projects (Domain 2)							
Project ID	2.b.iv						
Project Title	Care transitions intervention patients with a care transition plan developed prior to discharge.						

Payment Snapshot	
DY3, Q2 Payment Available	\$ 369,667
DY3, Q2 Payment Earned	\$ 369,667

	2.b.iv Scoresheet										
Domain	Component	Review Status	AVs Available	Net AVs Awarded	Percentage AV	Domain Funding % (DY3)	Domain Funding % (DY3, Q2)	Payment Available (\$)	Net Payment Earned (\$)		
	Domain 1 Organizational	Complete	5.00	5.00	100%	40%	40%				
Domain 1	Project Implementation Speed	N/A	0.00	0.00	0%			80%	295,734	295,734	
	Patient Engagement Speed	Complete	1.00	1.00	100%						
	Domain 1 Subtotal		6.00	6.00	100%	40%	80%	295,734	295,734		
Domain 2	Domain 2 Pay for Reporting (P4R)	Complete	15.00	15.00	100%	10%	20%	73,933	73,933		
Domain 2	Domain 2 Pay for Performance (P4P)	N/A	N/A	N/A	N/A	50%	0%	-	-		
	Domain 2 Subtotal			15.00	100%	60%	20%	73,933	73,933		
	Total	Complete	21.00	21.00	100%	100%	100%	369,667	369,667		

Total Project 2.b.iv AVs Awarded: 21 out of 21

#### **Hide Reviewer Comments**

	Domain 1 Project Milestones Project 2.b.iv								
Δ	V Driving	ving Project Requirement and Metric/Deliverable		Committed Due Date	Milestone Status	Reviewer Status	AVs Awarded		
		Module 1 - Major risks to implementation and mitigation strategies	Ongoing	N/A	In Process	Pass & Ongoing	N/A		

### Save & Return

	Print Print							
	Enter Reviewer Comment							
	Module 2 - Project Implementation Speed	3/31/2017	3/31/2017	Completed	Pass & Complete	0.00		
	Enter Reviewer Comment							
	Module 3 - Patient Engagement Speed	Ongoing	N/A	In Process	Pass & Ongoing	1		
	Enter Reviewer Comment							
Total						1.00		

	Domain 1 Project Prescribed M	ilestones Pr	oject 2.b.iv					
AV Driving	Project Requirement and Metric/Deliverable	Required Due Date	Committed Due Date	Milestone Status	Reviewer Status	AVs Awarded		
	1. Develop standardized protocols for a Care Transitions Intervention							
	Model with all participating hospitals, partnering with a home care	3/31/2017	3/31/2017	Completed	Pass & Complete	N/A		
	service or other appropriate community agency.							
	Enter Reviewer Comment							
	2. Engage with the Medicaid Managed Care Organizations and Health							
	Homes to develop transition of care protocols that will ensure			In Process	Pass & Ongoing	N/A		
	appropriate post-discharge protocols are followed.							
	Enter Reviewer Comment							
	3. Ensure required social services participate in the project.			In Process	Pass & Ongoing	N/A		
	Enter Reviewer Comment							



Print

	4. Transition of care protocols will include early notification of planned discharges and the ability of the transition care manager to visit the patient in the hospital to develop the transition of care services.	3/31/2017	3/31/2017	Completed	Pass & Complete	N/A	
	Enter Revie	wer Commen	t				
	5. Protocols will include care record transitions with timely updates provided to the members' providers, particularly primary care provider.	3/31/2017	3/31/2017	Completed	Pass & Complete	N/A	
	Enter Reviewer Comment						
	6. Ensure that a 30-day transition of care period is established.	3/31/2017	3/31/2017	Completed	Pass & Complete	N/A	
	Enter Reviewer Comment						
	7. Use EHRs and other technical platforms to track all patients engaged in the project.	3/31/2017	3/31/2017	Completed	Pass & Complete	N/A	
	Enter Reviewer Comment						
Total						0.00	

Domain 2 Pay for Performance and Pay for Reporting Project 2.b.iv			
AV Driving	Measure	Reviewer Status	AVs Awarded
	Adult Access to Preventive or Ambulatory Care - 20 to 44 years	Pass & Ongoing	0.3333333
	Enter Reviewer Comment		
	Adult Access to Preventive or Ambulatory Care - 45 to 64 years	Pass & Ongoing	0.3333333
	Enter Reviewer Comment		



Print

Adult Access to Preventive or Ambulatory Care - 65 and older	Pass & Ongoing	0.3333333
Enter Reviewer Comment		
CAHPS Measures - Care Coordination with provider up-to-date about care received from other providers	Pass & Ongoing	1
Enter Reviewer Comment		
Children's Access to Primary Care- 12 to 19 years	Pass & Ongoing	0.25
Enter Reviewer Comment		
Children's Access to Primary Care- 12 to 24 months	Pass & Ongoing	0.25
Enter Reviewer Comment		
Children's Access to Primary Care- 25 months to 6 years	Pass & Ongoing	0.25
Enter Reviewer Comment		
Children's Access to Primary Care- 7 to 11 years	Pass & Ongoing	0.25
Enter Reviewer Comment		
Getting Timely Appointments, Care and information (Q6, 8, 10, and 12)	Pass & Ongoing	0.5
Enter Reviewer Comment		
Helpful, Courteous, and Respectful Office Staff (Q24 and 25)	Pass & Ongoing	0.5



Drint

Print		
Enter Reviewer Comment		
H-CAHPS – Care Transition Metrics	Pass & Ongoing	1
Enter Reviewer Comment		
Medicaid Spending on ER and Inpatient Services ±	Pass & Ongoing	1
Enter Reviewer Comment		
Medicaid spending on Primary Care and community based behavioral health care	Pass & Ongoing	1
Enter Reviewer Comment		
PDI 90– Composite of all measures +/-	Pass & Ongoing	1
Enter Reviewer Comment		
Percent of eligible providers with participating agreements with RHIOs, meeting Meaningful Use criteria and able to participate in bidirectional exchange	Pass & Ongoing	1
Enter Reviewer Comment		
Percent of PCP meeting PCMH (NCQA) or Advance Primary Care (SHIP) standards	Pass & Ongoing	1
Enter Reviewer Comment		
Percent of total Medicaid provider reimbursement received through sub-capitation or other forms of non-FFS reimbursement	Pass & Ongoing	1
Enter Reviewer Comment		



## Save & Return Print

Potentially Avoidable Emergency Room Visits	Pass & Ongoing	1
Enter Reviewer Comment		
Potentially Avoidable Readmissions	Pass & Ongoing	1
Enter Reviewer Comment		
PQI 90 – Composite of all measures +/-	Pass & Ongoing	1
Enter Reviewer Comment		
Primary Care - Length of Relationship - Q3	Pass & Ongoing	0.5
Enter Reviewer Comment		
Primary Care - Usual Source of Care - Q2	Pass & Ongoing	0.5
Enter Reviewer Comment		
Total		15.00



Print

Achievement Value (AV) Scorecard DY3, Q2 July 1, 2017 - September 30, 2017 (Payment Quarter)

Community Partners of Western New York - Project 2.c.ii

Project Snapshot					
Project Domain System Transformation Projects (Domain 2)					
Project ID 2.c.ii					
	Expand Usage of Telemedicine in Underserved				
Project Title	Areas to Provide Access to otherwise Scarce				
	Services				

Payment Snapshot	
DY3, Q2 Payment Available	\$ 301,206
DY3, Q2 Payment Earned	\$ 261,045

Domain	Component	Review Status	AVs Available	Net AVs Awarded	Percentage AV	Domain Funding % (DY3)	Domain Funding % (DY3, Q2)	Payment Available (\$)	Net Payment Earned (\$)	
	Domain 1 Organizational	Complete	5.00	5.00	100%	40%				
Domain 1	Project Implementation Speed	N/A	0.00	0.00	0%		80%	240,965	200,804	
	Patient Engagement Speed	Complete	1.00	0.00	0%					
	Domain 1 Subtotal		6.00	5.00	83%	40%	80%	240,965	200,804	
Domain 2	Domain 2 Pay for Reporting (P4R)	Complete	15.00	15.00	100%	10%	20%	60,241	60,241	
Domain 2	Domain 2 Pay for Performance (P4P)	N/A	N/A	N/A	N/A	50%	0%	-	-	
	Domain 2 Subtotal			15.00	100%	60%	20%	60,241	60,241	
	Total	Complete	21.00	20.00	95%	100%	100%	301,206	261,045	

Total Project 2.c.ii AVs Awarded: 20 out of 21

#### **Hide Reviewer Comments**

Domain 1 Project Milestones Project 2.c.ii						
AV Driving	Project Requirement and Metric/Deliverable	Required Due Date	Committed Due Date	Milestone Status	Reviewer Status	AVs Awarded
	Module 1 - Major risks to implementation and mitigation strategies	Ongoing	N/A	In Process	Pass & Ongoing	N/A



Print								
	Enter Reviewer Comment							
	Module 2 - Project Implementation Speed	Ongoing	N/A	In Process	Pass & Ongoing	0.00		
	Enter Reviewer Comment							
	Module 3 - Patient Engagement Speed	Ongoing	N/A	In Process	Fail	0		
	Enter Reviewer Comment							
Total						0.00		

	Domain 1 Project Prescribed M	lilestones P	roject 2.c.ii			
AV Driving	Project Requirement and Metric/Deliverable	Required Due Date	Committed Due Date	Milestone Status	Reviewer Status	AVs Awarded
	Implement telemedicine services, aimed at reducing avoidable					
	hospital use by increasing patient access to services not otherwise			In Process	Pass & Ongoing	N/A
	available and/or increasing specialty expertise of primary care providers			1111100033	1 ass & Oligonia	IN/ C
	and their staff in order to increase availability of scarce specialty services.					
	Enter Reviewer Comment					
	2. Provide equipment specifications and rationale for equipment choice (including cost of acquisition, maintenance and sustainability of service).	3/31/2017	3/31/2017	Completed	Pass & Complete	N/A
	Enter Reviewer Comment					
	3. Define service area and participating providers, with clear delineation between telemedicine hub sites versus spoke sites.	3/31/2017	3/31/2017	Completed	Fail	N/A
	Enter Reviewer Comment					



Print

	4. Procure service agreements for provision of telemedicine services such as specialty services, participating primary care and nurse triage monitoring.	3/31/2017	3/31/2017	Completed	Fail	N/A
	Enter Revie	wer Commen	pt			
	5. Develop standard service protocols, as well as consent and confidentiality standards meeting all federal and state requirements.	3/31/2017	3/31/2017	Completed	Pass & Complete	N/A
	Enter Reviewer Comment					
	6. Coordinate with Medicaid Managed Care Organizations to develop and ensure service authorization and payment strategies are in place to support sustainability of patient care uses.			In Process	Pass & Ongoing	N/A
	Enter Reviewer Comment					
	7. Use EHRs and other technical platforms to track all patients engaged in the project.	3/31/2017	3/31/2017	Completed	Pass & Complete	N/A
	Enter Reviewer Comment					
Total						0.00

	Domain 2 Pay for Performance and Pay for Reporting Project 2.c.ii					
AV Driving	Measure	Reviewer Status	AVs Awarded			
	Adult Access to Preventive or Ambulatory Care - 20 to 44 years	Pass & Ongoing	0.3333333			
	Enter Reviewer Comment					
	Adult Access to Preventive or Ambulatory Care - 45 to 64 years	Pass & Ongoing	0.3333333			
	Enter Reviewer Comment					



Print

Adult Access to Preventive or Ambulatory Care - 65 and older	Pass & Ongoing	0.3333333
Enter Reviewer Comment		
CAHPS Measures - Care Coordination with provider up-to-date about care received from other providers	Pass & Ongoing	1
Enter Reviewer Comment		
Children's Access to Primary Care- 12 to 19 years	Pass & Ongoing	0.25
Enter Reviewer Comment		
Children's Access to Primary Care- 12 to 24 months	Pass & Ongoing	0.25
Enter Reviewer Comment		
Children's Access to Primary Care- 25 months to 6 years	Pass & Ongoing	0.25
Enter Reviewer Comment		
Children's Access to Primary Care- 7 to 11 years	Pass & Ongoing	0.25
Enter Reviewer Comment		
Getting Timely Appointments, Care and information (Q6, 8, 10, and 12)	Pass & Ongoing	1
Enter Reviewer Comment		
H-CAHPS – Care Transition Metrics	Pass & Ongoing	1



Print

Print		
Enter Reviewer Comment		
Medicaid Spending on ER and Inpatient Services ±	Pass & Ongoing	1
Enter Reviewer Comment		
Medicaid spending on Primary Care and community based behavioral health care	Pass & Ongoing	1
Enter Reviewer Comment		
PDI 90– Composite of all measures +/-	Pass & Ongoing	1
Enter Reviewer Comment		
Percent of eligible providers with participating agreements with RHIOs, meeting Meaningful Use criteria and able to participate in bidirectional exchange	Pass & Ongoing	1
Enter Reviewer Comment		
Percent of PCP meeting PCMH (NCQA) or Advance Primary Care (SHIP) standards	Pass & Ongoing	1
Enter Reviewer Comment		
Percent of total Medicaid provider reimbursement received through sub-capitation or other forms of non-FFS reimbursement	Pass & Ongoing	1
Enter Reviewer Comment		
Potentially Avoidable Emergency Room Visits	Pass & Ongoing	1
Enter Reviewer Comment		



# Save & Return Print

	Potentially Avoidable Readmissions	Pass & Ongoing	1	
	Enter Reviewer Comment			
	PQI 90 – Composite of all measures +/-	Pass & Ongoing	1	
	Enter Reviewer Comment			
	Primary Care - Length of Relationship - Q3	Pass & Ongoing	0.5	
	Enter Reviewer Comment			
	Primary Care - Usual Source of Care - Q2	Pass & Ongoing	0.5	
	Enter Reviewer Comment			
Total 15.				



Print

Achievement Value (AV) Scorecard DY3, Q2 July 1, 2017 - September 30, 2017 (Payment Quarter)

Community Partners of Western New York - Project 3.a.i

Project Snapshot						
Project Domain   Clinical Improvement Projects (Domain 3)						
Project ID	3.a.i					
Project Title	Integration of primary care and behavioral health services					

Payment Snapshot	
DY3, Q2 Payment Available	\$ 684,084
DY3, Q2 Payment Earned	\$ 439,768

3.a.i Scoresheet									
Domain	Component	Review Status	AVs Available	Net AVs Awarded	Percentage AV	Domain Funding % (DY3)	Domain Funding % (DY3, Q2)	Payment Available (\$)	Net Payment Earned (\$)
	Domain 1 Organizational	Complete	5.00	5.00	100%		40%	273,634	273,634
Domain 1	Project Implementation Speed	N/A	0.00	0.00	0%	40%			
	Patient Engagement Speed	Complete	1.00	1.00	100%				
	Domain 1 Subtotal		6.00	6.00	100%	40%	40%	273,634	273,634
Domain 3	Domain 3 Pay for Reporting (P4R)	Complete	2.00	2.00	100%	10%	10%	68,408	68,408
Domain 5	Domain 3 Pay for Performance	Complete	7.00	2.00	29%	50%	50%	342,042	97,726
	Domain 3 Subtotal				44%	60%	60%	410,450	166,135
Total Complete			15.00	10.00	67%	100%	100%	684,084	439,768

Total Project 3.a.i AVs Awarded: 10 out of 15

#### **Hide Reviewer Comments**

	Domain 1 Project Milestones Project 3.a.i						
AV Dri	iving	Project Requirement and Metric/Deliverable	Required Due Date	Committed Due Date	Milestone Status	Reviewer Status	AVs Awarded
		Module 1 - Major risks to implementation and mitigation strategies	Ongoing	N/A	In Process	Pass & Ongoing	N/A

Save 8	& Return

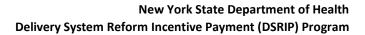
Print Community Partners of Western New York - Project 3.a.i						
	Enter Reviewer Comment					
	Module 2 - Project Implementation Speed	Ongoing	N/A	In Process	Pass & Ongoing	0.00
	Enter Reviewer Comment					
	Module 3 - Patient Engagement Speed	Ongoing	N/A	In Process	Pass & Ongoing	1
	Enter Reviewer Comment					
	Total					1

	Domain 1 Project Prescribed Milestones Project 3.a.i Models 1, 2 and 3							
	✓ 3.a.i Model 1 ✓ 3.a.i Model 2 ☐ 3.a.i Model 3							
Model	AV Project Requirement and Metric/Deliverable Due Date Due Date Status  Required Committed Milestone Due Date Status					AVs Awarded		
	•	1. Co-locate behavioral health services at primary care practice sites. All participating primary care practices must meet 2014 NCQA level 3 PCMH or Advance Primary Care Model standards by DY 3.			In Process	Pass & Ongoing	N/A	
		Enter Reviewer Comment						
		Develop collaborative evidence-based standards of care including medication management and care engagement process.	3/31/2017	3/31/2017	Completed	Pass & Complete	N/A	
3.a.i Model 1		Enter Reviewer Comment						



Print

	Print						
	•	3. Conduct preventive care screenings, including behavioral health screenings (PHQ-2 or 9 for those screening positive, SBIRT) implemented for all patients to identify unmet needs.			In Process	Pass & Ongoing	N/A
		En	ter Reviewer	Comment			
		4. Use EHRs or other technical platforms to track all patients engaged in this project.	3/31/2017	3/31/2017	Completed	Pass & Complete	N/A
		En	ter Reviewer	Comment			
		5. Co-locate primary care services at behavioral health sites.			In Process	Pass & Ongoing	N/A
		Enter Reviewer Comment					
		6. Develop collaborative evidence-based standards of care including medication management and care engagement process.	3/31/2017	3/31/2017	Completed	Pass & Complete	N/A
		Enter Reviewer Comment					
3.a.i Model 2		7. Conduct preventive care screenings, including behavioral health screenings (PHQ-2 or 9 for those screening positive, SBIRT) implemented for all patients to identify unmet needs.			In Process	Pass & Ongoing	N/A
		En	ter Reviewer	Comment			
	•	8. Use EHRs or other technical platforms to track all patients engaged in this project.	3/31/2017	3/31/2017	Completed	Pass & Complete	N/A
		Enter Reviewer Comment					
Total 0							0






Achievement Value (AV) Scorecard DY3, Q2 July 1, 2017 - September 30, 2017 (Payment Quarter)

Community Partners of Western New York - Project 3.a.i

Print

Domain 3 Pay for Performance and Pay for Reporting						
AV Driving	Measure	Reviewer Status	AVs Awarded			
	Adherence to Antipsychotic Medications for People with Schizophrenia	Pass & Ongoing	1			
	P4P Measure DY3Q2					
	Antidepressant Medication Management - Effective Acute Phase Treatment	Fail	0			
	P4P Measure DY3Q2					
	Antidepressant Medication Management - Effective Continuation Phase Treatment	Fail	0			
	P4P Measure DY3Q2					
	Cardiovascular Monitoring for People with Cardiovascular Disease and Schizophrenia	N/A	N/A			
P4P Measure DY3Q2						
	Diabetes Monitoring for People with Diabetes and Schizophrenia	Pass & Ongoing	1			
	P4P Measure DY3Q2					
	Diabetes Screening for People with Schizophrenia or Bipolar Disease who are Using Antipsychotic Medication	Fail	0			
	P4P Measure DY3Q2					
	Follow-up after hospitalization for Mental Illness - within 30 days	Fail	0			
	P4P Measure DY3Q2					





Achievement Value (AV) Scorecard DY3, Q2 July 1, 2017 - September 30, 2017 (Payment Quarter)

Community Partners of Western New York - Project 3.a.i

#### Print Follow-up after hospitalization for Mental Illness - within 7 days Fail 0 P4P Measure DY3Q2 Follow-up care for Children Prescribed ADHD Medications - Continuation Phase Pass & Ongoing 0.5 P4R Measure DY3Q2 Follow-up care for Children Prescribed ADHD Medications - Initiation Phase Pass & Ongoing 0.5 P4R Measure DY3Q2 Engagement of Alcohol and Other Drug Dependence Treatment (initiation and 2 visits within 44 days) Fail 0 P4P Measure DY3Q2 Initiation of Alcohol and Other Drug Dependence Treatment (1 visit within 14 days) Fail 0 P4P Measure DY3Q2 Potentially Preventable Emergency Department Visits (for persons with BH diagnosis) ± Fail 0 P4P Measure DY3Q2 Screening for Clinical Depression and follow-up Pass & Ongoing 1 P4R Measure DY3Q2 Total 4.00



Print

Achievement Value (AV) Scorecard DY3, Q2 July 1, 2017 - September 30, 2017 (Payment Quarter)

Community Partners of Western New York - Project 3.b.i

Project Snapshot							
Project Domain   Clinical Improvement Projects (Domain 3)							
Project ID	3.b.i						
Project Title	Evidence-based strategies for disease management in high risk/affected populations. (adult only)						

Payment Snapshot	
DY3, Q2 Payment Available	\$ 493,119
DY3, Q2 Payment Earned	\$ 493,119

3.b.i Scoreshe				heet									
Domain	Component	Review Status	AVs Available	Net AVs Awarded	Percentage AV	Domain Funding % (DY3)	Domain Funding % (DY3, Q2)	Payment Available (\$)	Net Payment Earned (\$)				
	Domain 1 Organizational	Complete	5.00	5.00	100%	40%	40%	40%					
Domain 1	Project Implementation Speed	N/A	0.00	0.00	0%				40%	197,248	197,248		
	Patient Engagement Speed	Complete	1.00	1.00	100%								
	Domain 1 Subtotal		6.00	6.00	100%	40%	40%	197,248	197,248				
Domain 3	Domain 3 Pay for Reporting (P4R)	Complete	8.00	8.00	100%	10%	60%	295,871	295,871				
Domain 5	Domain 3 Pay for Performance (P4P)	Complete	0.00	0.00	N/A	50%	0%	-	-				
	Domain 3 Subtotal		8.00	8.00	100%	60%	60%	295,871	295,871				
Total Comple		Complete	14.00	14.00	100%	100%	100%	493,119	493,119				

Total Project 3.b.i AVs Awarded: 14 out of 14

#### **Hide Reviewer Comments**

I		Domain 1 Project Milestones Project 3.b.i					
AV Driving Project Requirement and Metric/Deliverable		Required Due Date	Reviewe		Reviewer Status	AVs Awarded	
		Module 1 - Major risks to implementation and mitigation strategies	Ongoing	N/A	In Process	Pass & Ongoing	N/A



Print Print								
Enter Reviewer Comment								
Module 2 - Project Implementation Speed	Ongoing	N/A	In Process	Pass & Ongoing	0.00			
Enter Reviewer Comment								
Module 3 - Patient Engagement Speed	Ongoing	N/A	In Process	Pass & Ongoing	1			
Enter Reviewer Comment								
Total					1.00			

	Domain 1 Project Prescribed Milestones Project 3.b.i									
AV Driving	Project Requirement and Metric/Deliverable	Required Due Date	Committed Due Date	Milestone Status	Reviewer Status	AVs Awarded				
	Implement program to improve management of cardiovascular disease using evidence-based strategies in the ambulatory and community care setting.			In Process	Pass & Ongoing	N/A				
	Enter Reviewer Comment									
	2. Ensure that all PPS safety net providers are actively connected to EHR systems with local health information exchange/RHIO/SHIN-NY and share health information among clinical partners, including direct exchange (secure messaging), alerts and patient record look up, by the end of DY 3.			In Process	Pass & Ongoing	N/A				
	Enter Reviewer Comment									
	3. Ensure that EHR systems used by participating safety net providers meet Meaningful Use and PCMH Level 3 standards and/or APCM by the end of Demonstration Year 3.			In Process	Pass & Ongoing	N/A				
	Enter Reviewer Comment									



Print

4. Use EHRs or other technical platforms to track all patients engaged in this project.	3/31/2017	3/31/2017	Completed	Pass & Complete	N/A				
Enter Reviewer Comment									
5. Use the EHR to prompt providers to complete the 5 A's of tobacco control (Ask, Assess, Advise, Assist, and Arrange).			In Process	Pass & Ongoing	N/A				
Enter Revie	wer Commen	nt							
6. Adopt and follow standardized treatment protocols for hypertension and elevated cholesterol.	3/31/2017	3/31/2017	Completed	Pass & Complete	N/A				
Enter Reviewer Comment									
7. Develop care coordination teams including use of nursing staff, pharmacists, dieticians and community health workers to address lifestyle changes, medication adherence, health literacy issues, and patient self-efficacy and confidence in self-management.	3/31/2017	3/31/2017	Completed	Pass & Complete	N/A				
Enter Reviewer Comment									
8. Provide opportunities for follow-up blood pressure checks without a copayment or advanced appointment.			In Process	Pass & Ongoing	N/A				
Enter Reviewer Comment									
9. Ensure that all staff involved in measuring and recording blood pressure are using correct measurement techniques and equipment.	3/31/2017	3/31/2017	Completed	Pass & Complete	N/A				
Enter Reviewer Comment									
10. Identify patients who have repeated elevated blood pressure readings in the medical record but do not have a diagnosis of hypertension and schedule them for a hypertension visit.			In Process	Pass & Ongoing	N/A				
Enter Reviewer Comment									



Print

11. 'Prescribe once-daily regimens or fixed-dose combination pills when appropriate.	3/31/2017	3/31/2017	Completed	Pass & Complete	N/A			
Enter Revie	wer Commer	nt						
12. Document patient driven self-management goals in the medical record and review with patients at each visit.			In Process	Pass & Ongoing	N/A			
Enter Revie	wer Commer	nt						
13. Follow up with referrals to community based programs to document participation and behavioral and health status changes.			In Process	Pass & Ongoing	N/A			
Enter Revie	wer Commer	nt						
14. Develop and implement protocols for home blood pressure monitoring with follow up support.	3/31/2017	3/31/2017	Completed	Pass & Complete	N/A			
Enter Reviewer Comment								
15. Generate lists of patients with hypertension who have not had a recent visit and schedule a follow up visit.	3/31/2017	3/31/2017	Completed	Pass & Complete	N/A			
Enter Reviewer Comment								
16. Facilitate referrals to NYS Smoker's Quitline.	3/31/2017	3/31/2017	Completed	Pass & Complete	N/A			
Enter Reviewer Comment								
17. Perform additional actions including "hot spotting" strategies in high risk neighborhoods, linkages to Health Homes for the highest risk			In Process	Pass & Ongoing	N/A			
Enter Reviewer Comment								
18. Adopt strategies from the Million Hearts Campaign.	3/31/2017	3/31/2017	Completed	Pass & Complete	N/A			



7	Print								
	Enter Reviewer Comment								
	19. Form agreements with the Medicaid Managed Care organizations serving the affected population to coordinate services under this project.			In Process	Pass & Ongoing	N/A			
	Enter Reviewer Comment								
	20. Engage a majority (at least 80%) of primary care providers in this project.	3/31/2017	3/31/2017	Completed	Pass & Complete	N/A			
	Enter Reviewer Comment								
	Total					0.00			

Domain 3 Pay for Performance and Pay for Reporting					
AV Driving	Measure	Reviewer Status	AVs Awarded		
	Aspirin Use	Pass & Ongoing	0.5		
	P4R Measure D2Q4				
	Discussion of Risks and Benefits of Aspirin Use	Pass & Ongoing	0.5		
	P4R Measure D2Q4				
	Controlling High Blood Pressure	Pass & Ongoing	1		
	P4R Measure D2Q4				
	Flu Shots for Adults Ages 18 – 64	Pass & Ongoing	1		
	P4R Measure D2Q4				



Print

Health Literacy (QHL13, 14, and 16)	Pass & Ongoing	1
P4R Measure D2Q4		
Medical Assistance with Smoking and Tobacco Use Cessation - Advised to Quit	Pass & Ongoing	0.3333333
P4R Measure D2Q4		
Medical Assistance with Smoking and Tobacco Use Cessation - Discussed Cessation Medication	Pass & Ongoing	0.3333333
P4R Measure D2Q4		
Medical Assistance with Smoking and Tobacco Use Cessation - Discussed Cessation Strategies	Pass & Ongoing	0.3333333
P4R Measure D2Q4		
Statin Therapy for Patients with Cardiovascular Disease - Received Statin Therapy	Pass & Ongoing	0.5
P4R Measure DY3Q2		
Statin Therapy for Patients with Cardiovascular Disease - Statin Adherence 80%	Pass & Ongoing	0.5
P4R Measure DY3Q2		
Prevention Quality Indicator # 8 (Heart Failure) ±	Pass & Ongoing	1
P4R Measure in DY3Q2		
Prevention Quality Indicator # 7 (HTN) ±	Pass & Ongoing	1



Save & Return

Z	Print Community Partners of Western New York - Pro	oject 3.b.i
	P4R Measure DY3Q2	
	Total	8.00



Print

Achievement Value (AV) Scorecard DY3, Q2 July 1, 2017 - September 30, 2017 (Payment Quarter)

Community Partners of Western New York - Project 3.f.i

Project Snapshot					
<b>Project Domain</b>	Clinical Improvement Projects (Domain 3)				
Project ID	3.f.i				
Project Title	Increase support programs for maternal and child health (including high risk pregnancies)				

Payment Snapshot	
DY3, Q2 Payment Available	\$ 541,608
DY3, Q2 Payment Earned	\$ 505,501

Domain	Component	Review Status	AVs Available	Net AVs Awarded	Percentage AV	Domain Funding % (DY3)	Domain Funding % (DY3, Q2)	Payment Available (\$)	Net Payment Earned (\$)	
	Domain 1 Organizational	Complete	5.00	5.00	100%					
Domain 1	Project Implementation Speed	N/A	0.00	0.00	0%	40%	40%	40%	216,643	180,536
	Patient Engagement Speed	Complete	1.00	0.00	0%					
	Domain 1 Subtotal		6.00	5.00	83%	40%	40%	216,643	180,536	
Domain 3	Domain 3 Pay for Reporting (P4R)	Complete	7.00	7.00	100%	10%	60%	324,965	324,965	
Domain 5	Domain 3 Pay for Performance	Complete	1.00	1.00	100%	50%	0%	-	-	
Domain 3 Subtotal			8.00	8.00	100%	60%	60%	324,965	324,965	
Total Complete			14.00	13.00	93%	100%	100%	541,608	505,501	

Total Project 3.f.i AVs Awarded: 13 out of 14

#### **Hide Reviewer Comments**

	Domain 1 Project Milestones Project 3.f.i								
AV Dri	iving	Project Requirement and Metric/Deliverable	Required Due Date	Committed Due Date	Milestone Status	Reviewer Status	AVs Awarded		
	М	Module 1 - Major risks to implementation and mitigation strategies	Ongoing	N/A	In Process	Pass & Ongoing	N/A		



Print		Com	inamey raneme	is of western wew rork -	. roject sijii				
Enter Reviewer Comment									
Module 2 - Project Implementation Speed	Ongoing	N/A	In Process	Pass & Complete	0.00				
Enter Revie	wer Commer	nt							
Module 3 - Patient Engagement Speed	Ongoing	N/A	In Process	Fail	0				
Enter Reviewer Comment									
Total					0				

	Domain 1 Project Prescribed Milestones Project 3.f.i Models 1, 2 and 3									
	✓ 3.f.i Model 1									
Model	lodel AV Driving Project Requirement and Metric/Deliverable Due Date Due Date Status Reviewer Status Aw									
		1. Implement an evidence-based home visitation model, such as the Nurse Family Partnership, for pregnant high-risk mothers including high-risk first time mothers.			In Process	Pass & Ongoing	N/A			
		Enter Reviewer Comment								
		2. Develop a referral system for early identification of women who are or may be at high-risk.	3/31/2017	3/31/2017	Completed	Pass & Complete	N/A			
3.f.i Model 1		Ent	ter Reviewer	Comment						
5.1.1 WIGGEL I		3. Establish a quality oversight committee of OB/GYN and primary care providers to monitor quality outcomes and implement new or change activities as appropriate.	3/31/2017	3/31/2017	Completed	Pass & Complete	N/A			
		Ent	ter Reviewer	Comment						



# Save & Return Achievement Value (AV) Scorecard DY3, Q2 July 1, 2017 - September 30, 2017 (Payment Quarter) Community Partners of Western New York - Project 3.f.i 4. Use EHRs or other IT platforms to track all patients engaged in this project. Achievement Value (AV) Scorecard DY3, Q2 July 1, 2017 - September 30, 2017 (Payment Quarter) Community Partners of Western New York - Project 3.f.i N/A Enter Reviewer Comment Total O.000

	Domain 3 Pay for Performance and Pay for Reporting								
AV Driving	Measure	Reviewer Status	AVs Awarded						
	Childhood Immunization Status (Combination 3 – 4313314)	Pass & Ongoing	1						
	Enter Reviewer Comment								
	Early Elective Deliveries ±	Pass & Ongoing	1						
	Enter Reviewer Comment								
	Frequency of Ongoing Prenatal Care (81% or more)	Pass & Ongoing	1						
	Enter Reviewer Comment								
	Lead Screening in Children	Pass & Ongoing	1						
	Enter Reviewer Comment								
	Prenatal and Postpartum Care - Postpartum Visits	Pass & Ongoing	0.5						
	Enter Reviewer Comment								
	Prenatal and Postpartum Care - Timeliness of Prenatal Care	Pass & Ongoing	0.5						



Save & Return

Print	is of western wew rork -	rroject 3.j.
Enter Reviewer Comment		
Prevention Quality Indicator # 9 Low Birth Weight ±	Pass & Ongoing	1
Enter Reviewer Comment		
Well Care Visits in the first 15 months (5 or more Visits)	Pass & Ongoing	1
Enter Reviewer Comment		
Total		7



Print

Achievement Value (AV) Scorecard DY3, Q2 July 1, 2017 - September 30, 2017 (Payment Quarter)

Community Partners of Western New York - Project 3.g.i

Project Snapshot								
Project Domain   Clinical Improvement Projects (Domain 3)								
Project ID 3.g.i								
Project Title	Integration of palliative care into the PCMH model							

Payment Snapshot	
DY3, Q2 Payment Available	\$ 184,783
DY3, Q2 Payment Earned	\$ 160,146

			3.g.i Scores	heet						
Domain	Component	Review Status	AVs Available	Net AVs Awarded	Percentage AV	Domain Funding % (DY3)	Domain Funding % (DY3, Q2)	Payment Available (\$)	Net Payment Earned (\$)	
	Domain 1 Organizational	Complete	5.00	5.00	100%					
Domain 1	Project Implementation Speed	N/A	0.00	0.00	0%	40%	40%	80%	147,827	123,189
	Patient Engagement Speed	Complete	1.00	0.00	0%					
	Domain 1 Subtotal		6.00	5.00	83%	40%	80%	147,827	123,189	
Domain 3	Domain 3 Pay for Reporting (P4R)	Complete	5.00	5.00	100%	10%	20%	36,957	36,957	
Domain 5	Domain 3 Pay for Performance (P4P)	N/A	N/A	N/A	N/A	50%	0%			
	Domain 3 Subtotal		5.00	5.00	100%	60%	20%	36,957	36,957	
	Complete	11.00	10.00	91%	100%	100%	184,783	160,146		

Total Project 3.g.i AVs Awarded: 10 out of 11

#### **Hide Reviewer Comments**

	Domain 1 Project Milestones Project 3.g.i								
AV Driving	Project Requirement and Metric/Deliverable	Required Due Date	Committed Due Date	Milestone Status	Reviewer Status	AVs Awarded			
	Module 1 - Major risks to implementation and mitigation strategies	Ongoing	N/A	In Process	Pass & Ongoing	N/A			



<i>[</i>	Print									
	Enter Reviewer Comment									
	Module 2 - Project Implementation Speed	3/17/2017	N/A	Completed	Pass & Ongoing	0.00				
	Enter Revie	Enter Reviewer Comment								
	Module 3 - Patient Engagement Speed	Ongoing	N/A	In Process	Fail	0				
	Enter Reviewer Comment									
	Total									

	Domain 1 Project Prescribed N	1ilestones P	roject 3.g.i			
AV Driving	Project Requirement and Metric/Deliverable	Required Due Date	Committed Due Date	Milestone Status	Reviewer Status	AVs Awarded
	1. Integrate Palliative Care into appropriate participating PCPs that have, or will have, achieved NCQA PCMH and/or APCM certification.			In Process	Pass & Ongoing	N/A
	Develop partnerships with community and provider resources including Hospice to bring the palliative care supports and services into	3/31/2017	3/31/2017	Completed	Pass & Complete	N/A
	3. Develop and adopt clinical guidelines agreed to by all partners including services and eligibility.	3/31/2017	3/31/2017	Completed	Pass & Complete	N/A
	4. Engage staff in trainings to increase role-appropriate competence in palliative care skills and protocols developed by the PPS.	3/31/2017	3/31/2017	Completed	Pass & Complete	N/A



Print

5. Engage with Medicaid Managed Care to address coverage of services.			In Process	Pass & Ongoing	N/A					
6. Use EHRs or other IT platforms to track all patients engaged in this project.	3/31/2017	3/31/2017	Completed	Pass & Complete	N/A					
Total				Total						

	Domain 3 Pay for Performance and Pay for Reporting Project 3.g.i (all Milestones are P4R in DY2)							
AV Driving	Measure	Reviewer Status	AVs Awarded					
	Percentage of members who remained stable or demonstrated improvement in pain	Pass & Ongoing	1					
	Advanced Directives – Talked about Appointing for Health Decisions	Pass & Ongoing	1					
	Percentage of members whose pain was not controlled ±	Pass & Ongoing	1					
	Depressive feelings - percentage of members who experienced some depression feeling ±	Pass & Ongoing	1					
	Percentage of members who had severe or more intense daily pain ±	Pass & Ongoing	1					



Save & Return

Achievement Value (AV) Scorecard DY3, Q2 July 1, 2017 - September 30, 2017 (Payment Quarter)

Community Partners of Western New York - Project 3.g.i

Print

Total 5.00



Print

Achievement Value (AV) Scorecard DY3, Q2 July 1, 2017 - September 30, 2017 (Payment Quarter)

Community Partners of Western New York - Project 4.a.i

Project Snapshot					
<b>Project Domain</b> Domain 4: Population-wide Projects: New York's					
Project ID	4.a.i				
Project Title	Promote mental, emotional and behavioral (MEB) well-being in communities				

Payment Snapshot	
DY3, Q2 Payment Available	\$ 372,023
DY3, Q2 Payment Earned	\$ 372,023

	4.a.i Scoresheet								
Domain	Component	Review Status	AVs Available	Net AVs Awarded	Percentage AV	Domain Funding % (DY3)	Domain Funding % (DY3, Q2)	Payment Available (\$)	Net Payment Earned (\$)
	Domain 1 Organizational	Complete	5.00	5.00	100%	40%	40%	148,809	148,809
Domain 1	Project Implementation Speed	N/A	0.00	0.00	0%				
	Patient Engagement Speed	N/A	0.00	0.00	0%				
	Domain 1 Subtotal		5.00	5.00	100%	40%	40%	148,809	148,809
Domain 4	Domain 4 Pay for Reporting (P4R)	Complete	11.00	11.00	100%	60%	60%	223,214	223,214
Domain 4	Domain 4 Pay for Performance (P4P)	N/A	N/A	N/A	N/A	0%	0%	-	-
Domain 4 Subtotal			11.00	11.00	100%	60%	60%	223,214	223,214
	Total	Complete	16.00	16.00	100%	100%	100%	372,023	372,023

Total Project 4.a.i AVs Awarded: 16 out of 16

#### **Hide Reviewer Comments**

	Domain 4 Pay for Performance and Pay for Reporting Project 4.a.i (all Milestones are P4R in DY2)						
AV Driving	Measure	Reviewer Status	AVs Awarded				
	Age-adjusted preventable hospitalizations rate per 10,000 - Aged 18+ years – Ratio of Hispanics to White non-Hispanics	Pass & Ongoing	1				



Print Community Partners of Western New York - Project 4.a.i						
Enter Reviewer Comment						
Age-adjusted suicide death rate per 100,000	Pass & Ongoing	1				
Enter Reviewer Comment						
Percentage of adults with health insurance - Aged 18- 64 years	Pass & Ongoing	1				
Enter Reviewer Comment						
Percentage of premature death (before age 65 years)	Pass & Ongoing	1				
Enter Reviewer Comment						
Percentage of premature death (before age 65 years) – Ratio of Black non-Hispanics to White non-Hispanics		1				
Enter Reviewer Comment						
Percentage of premature death (before age 65 years) – Ratio of Hispanics to White non-Hispanics	Pass & Ongoing	1				
Enter Reviewer Comment						
Age-adjusted percentage of adult binge drinking during the past month	Pass & Ongoing	1				
Enter Reviewer Comment						
Age-adjusted percentage of adults who have a regular health care provider - Aged 18+ years	Pass & Ongoing	1				
Enter Reviewer Comment						



Save & Return

Print

Age-adjusted percentage of adults with poor mental health for 14 or more days in the last month	Pass & Ongoing	1				
Enter Reviewer Comment						
Age-adjusted preventable hospitalizations rate per 10,000 - Aged 18+ years		1				
Enter Reviewer Comment						
Age-adjusted preventable hospitalizations rate per 10,000 - Aged 18+ years – Ratio of Black non-Hispanics to White non-Hispanics  Pass & Ongoing						
Enter Reviewer Comment						
Total		11.00				



Print

Achievement Value (AV) Scorecard DY3, Q2 July 1, 2017 - September 30, 2017 (Payment Quarter)

Community Partners of Western New York - Project 4.b.i

Project Snapshot					
<b>Project Domain</b> Domain 4: Population-wide Projects: New York's					
Project ID 4.b.i					
	Promote Tobacco Use Cessation, especially among				
Project Title	low SES populations and those with poor mental				
	health				

Payment Snapshot	
DY3, Q2 Payment Available	\$ 446,951
DY3, Q2 Payment Earned	\$ 446,951

	4.b.i Scoresheet								
Domain	Component	Review Status	AVs Available	Net AVs Awarded	Percentage AV	Domain Funding % (DY3)	Domain Funding % (DY3, Q2)	Payment Available (\$)	Net Payment Earned (\$)
	Domain 1 Organizational	Complete	5.00	5.00	100%	40%		178,780	178,780
Domain 1	Project Implementation Speed	N/A	0.00	0.00	0%		40%		
	Patient Engagement Speed	N/A	0.00	0.00	0%				
	Domain 1 Subtotal		5.00	5.00	100%	40%	40%	178,780	178,780
Domain 4	Domain 4 Pay for Reporting (P4R)	Complete	17.00	17.00	100%	60%	60%	268,171	268,171
Domain 4	Domain 4 Pay for Performance (P4P)	N/A	N/A	N/A	N/A	0%	0%	-	-
	Domain 4 Subtotal			17.00	100%	60%	60%	268,171	268,171
	Total	Complete	22.00	22.00	100%	100%	100%	446,951	446,951

Total Project 4.b.i AVs Awarded: 22 out of 22

#### **Hide Reviewer Comments**

Domain 4 Pay for Performance and Pay for Reporting Project 4.b.i (all Milestones are P4R in DY2)				
AV Driving	Measure	Reviewer Status	AVs Awarded	
	Percentage of premature death (before age 65 years)	Pass & Ongoing	1	



Drint

	Print		
	Enter Reviewer Comment		
	Percentage of premature death (before age 65 years) – Ratio of Black non-Hispanics to White non-Hispanics	Pass & Ongoing	1
	Enter Reviewer Comment		
	Percentage of premature death (before age 65 years) – Ratio of Hispanics to White non-Hispanics	Pass & Ongoing	1
	Enter Reviewer Comment		
	Age-adjusted preventable hospitalizations rate per 10,000 - Aged 18+ years	Pass & Ongoing	1
	Enter Reviewer Comment		
	Age-adjusted preventable hospitalizations rate per 10,000 - Aged 18+ years — Ratio of Black non-Hispanics to White non-Hispanics	Pass & Ongoing	1
	Enter Reviewer Comment		
•	Age-adjusted preventable hospitalizations rate per 10,000 - Aged 18+ years – Ratio of Hispanics to White non-Hispanics	Pass & Ongoing	1
	Enter Reviewer Comment		
•	Percentage of adults with health insurance - Aged 18- 64 years	Pass & Ongoing	1
	Enter Reviewer Comment		
	Age-adjusted percentage of adults who have a regular health care provider - Aged 18+ years	Pass & Ongoing	1
	Enter Reviewer Comment		



Print

	Percentage of adults who are obese	Pass & Ongoing	1
	Enter Reviewer Comment		
•	Percentage of children and adolescents who are obese	Pass & Ongoing	1
	Enter Reviewer Comment		
	Percentage of cigarette smoking among adults	Pass & Ongoing	1
	Enter Reviewer Comment		
	Percentage of adults who receive a colorectal cancer screening based on the most recent guidelines - Aged 50-75 years	Pass & Ongoing	1
	Enter Reviewer Comment		
	Asthma emergency department visit rate per 10,000	Pass & Ongoing	1
	Enter Reviewer Comment		
	Asthma emergency department visit rate per 10,000 - Aged 0-4 years	Pass & Ongoing	1
	Enter Reviewer Comment		
	Age-adjusted heart attack hospitalization rate per 10,000	Pass & Ongoing	1
	Enter Reviewer Comment		
	Rate of hospitalizations for short-term complications of diabetes per 10,000 - Aged 6- 17 years	Pass & Ongoing	1



Save & Return  Achievement Value (AV) Scorecard DY3, Q2 July 1, 2017 - September 30, 2017 (Payment Quarter				
Print Community Partners of Western New York - Project 4.b.i				
	Enter Reviewer Comment			
	Rate of hospitalizations for short-term complications of diabetes per 10,000 – Aged 18+ years	Pass & Ongoing	1	
	Enter Reviewer Comment			
Total			17.00	