

Achievement Value (AV) Scorecard Advocate Community Providers, Inc.

	General Instructions	
Step	Description/Link	Image
1. Enable Content	Click "Enable Content" at the top of the screen to enable macros.	SECURITY WARNING Macros have been disabled. Enable Content
2. Review AV Scorecard Overview	The AV scorecard Overview is a summary of the report	Click to Access AV Scorecard Overview

	Functionality	
Step	Description/Link	Image
1. Print	All tabs include a print button in the upper left hand corner. The AV Scorecard Overview tab also includes a "Print All" button which will print all relevany reports.	Print All
2. Access Detailed Project Reports and return to AV Scorecard Overview	The AV Scorecard Overview tab is the landing page from which detailed project reports can be viewed. From the AV Scorecard Overview" click the relevant project button to access the project tab. From the project tab click "Save and Return" to access the AV Scorecard Overview	Project Link (click on the purple flish below to access each biodividual project report) Domain i-Organizational [All Projects] AV Adjustments (Column 1) 2.8.1 2.8.17 2.8.17 2.8.17
3. Show or Hide reviewer comments	Each project tab includes a Show/Hide Reviewer Comments button on the left hand side of the screen. Click "Show Reviewer Comments" to show comments and "Hide Reviewer Comments" to hide comments.	Hide Reviewer Comments



Print Summary
Print All


Achievement Value (AV) Scorecard Advocate Community Providers, Inc.

	PPS Information
Quarter	DY3, Q4 January 1, 2018 - March 31, 2018 (Payment Quarter)
PPS	Advocate Community Providers, Inc.
PPS Number	25

Achiev	ement Value	(AV) Scorecard	d Summary			
		AV I	Data		Paymei	nt Data
Project Link (click on the purple link below to access each individual project report)	AVs Available	AVs Awarded	AV Adjustment	Net AVs Awarded	DY3, Q4 Payment Available	DY3, Q4 Payment Earned
Domain I Organizational (All Projects)	5.00	5.00	0.00	5.00	Organization embedded v project's	within each
2.a.i	29.00	24.96	0.00	24.96	\$11,031,313	\$7,443,948
2.a.iii	30.00	25.85	0.00	25.85	\$8,952,522	\$6,018,439
2.b.iii	30.00	25.92	0.00	25.92	\$7,807,619	\$5,268,594
2.b.iv	29.00	25.25	0.00	25.25	\$8,392,102	\$5,769,570
3.a.i	16.00	12.50	0.00	12.50	\$5,022,216	\$3,923,606
3.b.i	15.00	15.00	0.00	15.00	\$3,926,374	\$3,926,374
3.c.i	13.00	13.00	0.00	13.00	\$4,053,696	\$4,053,696
3.d.iii	12.00	9.00	0.00	9.00	\$4,142,764	\$1,795,198
4.b.i	22.00	22.00	0.00	22.00	\$3,222,243	\$3,222,243



Print Summary Print All					ment Value (A Community Pi	•
4.b.ii	22.00	22.00	0.00	22.00	\$2,381,658	\$2,381,658
AV Adjustments (Column F)						
Total	218.00	195.48	0.00	195.48	\$58,932,508	\$43,803,326





Print

Achievement Value (AV) Scorecard DY3, Q4 January 1, 2018 - March 31, 2018 (Payment Advocate Community Providers, Inc. - Domain 1 Organizational AVs

Do	main I Organizati	onal Scoresheet				
Domain I Organizational	Review Status	AVs Available	AVs Awarded	Adjustments	Net AVs	AV Percentage
Workforce Strategy	Complete	1.00	1.00	0.00	1.00	100%
Section 01 - Budget	Complete	1.00	1.00	0.00	1.00	100%
Section 02 - Governance	Complete	1.00	1.00	0.00	1.00	100%
Section 03 - Financial Sustainability	Complete	1.00	1.00	0.00	1.00	100%
Section 04 - Cultural Competency & Health Literacy	Complete	1.00	1.00	0.00	1.00	100%
Section 05 - IT Systems and Processes	Complete	N/A	N/A	N/A	N/A	N/A
Section 06 - Performance Reporting	Complete	N/A	N/A	N/A	N/A	N/A
Section 07 - Practitioner Engagement	Complete	N/A	N/A	N/A	N/A	N/A
Section 08 - Population Health Management	Complete	N/A	N/A	N/A	N/A	N/A
Section 09 - Clinical Integration	Complete	N/A	N/A	N/A	N/A	N/A
Section 10 - General Project Reporting	Complete	N/A	N/A	N/A	N/A	N/A
Total	Complete	5.00	5.00	0.00	5.00	100%

Net Organizational AVs Awarded: 5 out of 5

Hide Reviewer Comments

			Workforce S	Strategy			
Process Measure	AV Driving	Milestone	Required Due Date	Committed Due Date	Milestone Status	Reviewer Status	AV Awarded
		Workforce Strategy Spend (Baseline)	N/A	N/A	Completed	Pass & Complete	
Workforce Strategy Budget Updates	•						



Current state assessment of workforce and projected future state Strategy Budget Jpdates A. Produce a compensation and benefit	with DSRIP program's goals) 2. Create a workforce transition roadmap for achieving defined target workforce 3. Perform detailed gap analysis between current state assessment of workforce and projected future state 4. Produce a compensation and benefit analysis, covering impacts on both retrained and redeployed staff, as well as new hires, particularly focusing on full and	with DSRIP program's goals) 2. Create a workforce transition roadmap for achieving defined target workforce 3. Perform detailed gap analysis between current state assessment of workforce and projected future state 3. Perform detailed gap analysis between current state assessment of workforce and projected future state 4. Produce a compensation and benefit analysis, covering impacts on both retrained and redeployed staff, as well as 9/30/2016 N/A Completed Pass & Complete Pass & Complete	with DSRIP program's goals) 2. Create a workforce transition roadmap for achieving defined target workforce 3. Perform detailed gap analysis between current state assessment of workforce and projected future state 4. Produce a compensation and benefit analysis, covering impacts on both retrained and redeployed staff, as well as new hires, particularly focusing on full and partial placements 9/30/2016 N/A Completed Pass & Complete							
Additional Workforce 3. Perform detailed gap analysis between current state assessment of workforce and projected future state 4. Produce a compensation and benefit	for achieving defined target workforce 3. Perform detailed gap analysis between current state assessment of workforce and projected future state 4. Produce a compensation and benefit analysis, covering impacts on both retrained and redeployed staff, as well as new hires, particularly focusing on full and for achieving defined target workforce 9/30/2016 N/A Completed Pass & Complete Pass & Complete	Additional Morkforce 3. Perform detailed gap analysis between current state assessment of workforce and projected future state 4. Produce a compensation and benefit analysis, covering impacts on both retrained and redeployed staff, as well as new hires, particularly focusing on full and partial placements 9/30/2016 N/A Completed Pass & Complete 9/30/2016 N/A Completed Pass & Complete	for achieving defined target workforce Solution So		•		9/30/2016	N/A	Completed	Pass & Complete
Current state assessment of workforce and projected future state Current state assessment of workforce and projected future state Current state assessment of workforce and projected future state Current state assessment of workforce and projected future state Current state assessment of workforce and projected future state Current state assessment of workforce and projected future state Current state assessment of workforce and projected future state Current state assessment of workforce and projected future state Current state assessment of workforce and projected future state Current state assessment of workforce and projected future state Current state assessment of workforce and projected future state Current state assessment of workforce and projected future state Current state assessment of workforce and projected future state Current state assessment of workforce and projected future state Current state assessment of workforce and projected future state Current state assessment of workforce and projected future state Current state assessment of workforce and projected future state Current state assessment of workforce and projected future state Current state assessment of workforce and projected future state Current state assessment of workforce and projected future state Current state assessment of workforce and projected future state Current state assessment of workforce and projected future state Current state assessment of workforce and projected future state Current state assessment of workforce and projected future state Current state assessment of workforce and projected future state Current state assessment of workforce and projected future state Current state assessment of workforce and projected future state Current state assessment of workforce and projected future state assessment of workforce and projected future state assessment of workforce asse	current state assessment of workforce and projected future state 4. Produce a compensation and benefit analysis, covering impacts on both retrained and redeployed staff, as well as new hires, particularly focusing on full and current state assessment of workforce and 9/30/2016 N/A Completed Pass & Complete	Current state assessment of workforce and projected future state Current state assessment of workforce and projected future state Current state assessment of workforce and projected future state Current state assessment of workforce and projected future state Current state assessment of workforce and projected future state Pass & Completed	Current state assessment of workforce and projected future state 4. Produce a compensation and benefit analysis, covering impacts on both retrained and redeployed staff, as well as new hires, particularly focusing on full and partial placements 4. Produce a compensation and benefit analysis, covering impacts on both retrained and redeployed staff, as well as new hires, particularly focusing on full and partial placements 5. Develop training strategy 9/30/2016 N/A Completed Pass & Complete			•	9/30/2016	N/A	Completed	Pass & Complete
Judget Judget 4. Produce a compensation and benefit	4. Produce a compensation and benefit analysis, covering impacts on both retrained and redeployed staff, as well as new hires, particularly focusing on full and	Studget Updates Inon AV- Iriving) 4. Produce a compensation and benefit analysis, covering impacts on both retrained and redeployed staff, as well as new hires, particularly focusing on full and partial placements 4. Produce a compensation and benefit analysis, covering impacts on both retrained and redeployed staff, as well as new hires, particularly focusing on full and partial placements	studget Johates A. Produce a compensation and benefit analysis, covering impacts on both retrained and redeployed staff, as well as new hires, particularly focusing on full and partial placements 4. Produce a compensation and benefit analysis, covering impacts on both retrained and redeployed staff, as well as new hires, particularly focusing on full and partial placements 5. Develop training strategy 9/30/2016 N/A Completed Pass & Complete Major Risks to Implementation & Risk	/orkforce		current state assessment of workforce and	9/30/2016	N/A	Completed	Pass & Complete
	riving) retrained and redeployed staff, as well as new hires, particularly focusing on full and	retrained and redeployed staff, as well as new hires, particularly focusing on full and partial placements 9/30/2016 N/A Completed Pass & Complete Pass & Complete	Iriving) Pass & Complete	udget pdates		Produce a compensation and benefit				



		Major Dependencies on Organizational Workstreams	N/A	N/A	In Process	Pass & Ongoing	
Additional Workforce	•	Roles and Responsibilities	N/A	N/A	In Process	Pass & Ongoing	
Strategy Topic Areas	•	Key Stakeholders	N/A	N/A	In Process	Pass & Ongoing	N/A
	•	IT Expectations	N/A	N/A	In Process	Pass & Ongoing	
	•	Progress Reporting	N/A	N/A	In Process	Pass & Ongoing	
			Total				1

			Section 01	Budget			
Process Measure	AV Driving	Milestone	Required Due Date	Committed Due Date	Milestone Status	Reviewer Status	AV Awarded
		Module 1.1 - PPS Budget Report (Baseline)	Ongoing	N/A	Completed	Pass & Complete	
		Module 1.2 - PPS Budget Report (Quarterly	Ongoing	N/A	In Process	Pass & Ongoing	



	Print			Advoc	ate Community I	Providers, Inc Domain 1 Orga	ınizational AVs
Quarterly Project							
Reports, Project		Module 1.3 - PPS Flow of Funds (Baseline)	Ongoing	N/A	Completed	Pass & Ongoing	1
Budget and Flow of							
Funds		Module 1.4 - PPS Flow of Funds (Quarterly)	Ongoing	N/A	In Process	Pass & Ongoing	
		Quarterly Progress Reports	N/A	N/A	In Process	Pass & Ongoing	
			Total				1

			Section 02 G	overnance			
Process Measure	AV Driving	Milestone	Required Due Date	Committed Due Date	Milestone Status	Reviewer Status	AV Awarded
		1. Finalize governance structure and subcommittee structure	9/30/2015	9/30/2015	Completed	Pass & Complete	
Governance Structure		Establish a clinical governance structure, including clinical quality committees for each DSRIP project	9/30/2015	9/30/2015	Completed	Pass & Complete	
Updates							1
		3. Finalize bylaws and policies or Committee Guidelines where applicable	9/30/2015	9/30/2015	Completed	Pass & Complete	



Print

Governance		4. Establish governance structure					
Process		reporting and monitoring processes	12/31/2015	12/31/2015	Completed	Pass & Complete	
Jpdate							
	•	5. Finalize community engagement plan, including communications with the public and non-provider organizations (e.g. schools, churches, homeless services,	9/30/2015	9/30/2015	Completed	Pass & Complete	
		6. Finalize partnership agreements or contracts with CBOs	N/A	N/A	In Process	Pass & Ongoing	
dditional — Sovernance Milestones non AV-							
	•	7. Finalize agency coordination plan aimed at engaging appropriate public sector agencies at state and local levels (e.g. local departments of health and	N/A	N/A	In Process	Pass & Ongoing	N/i
driving)							
		8. Finalize workforce communication and engagement plan	12/31/2016	N/A	Completed	Pass & Complete	
		9. Inclusion of CBOs in PPS Implementation	N/A	N/A	In Process	Pass & Ongoing	
		Major Risks to Implementation & Risk Mitigation Strategies	N/A	N/A	In Process	Pass & Ongoing	



	Major Dependencies on Organizational Workstreams	N/A	N/A	In Process	Pass & Ongoing	
	Roles and Responsibilities	N/A	N/A	In Process	Pass & Ongoing	
Additional Governance						N/A
Topic Areas	Key Stakeholders	N/A	N/A	In Process	Pass & Ongoing	IV/A
	IT Expectations	N/A	N/A	In Process	Pass & Ongoing	
	Progress Reporting	N/A	N/A	In Process	Pass & Ongoing	
		Total				1

	Section 03 Financial Sustainability									
Process Measure	AV Driving	Milestone	Required Due Date	Committed Due Date	Milestone Status	Reviewer Status	AV Awarded			
		1. Finalize PPS finance structure, including reporting structure	12/31/2015	12/31/2015	Completed	Pass & Complete				



Print

2 Danfanna naturanlı (f. 1911-191			I		
current state assessment and develop financial sustainability strategy to address key issues.	3/31/2016	3/31/2016	Completed	Pass & Complete	
					1
3. Finalize Compliance Plan consistent with New York State Social Services Law 363-d	12/31/2015	12/31/2015	Completed	Pass & Complete	1
4. Develop a Value Based Needs Assessment ("VNA")	3/31/2017	3/31/2017	Completed	Pass & Complete	
Major Risks to Implementation & Risk Mitigation Strategies	N/A	N/A	In Process	Pass & Ongoing	
Major Dependencies on Organizational Workstreams	N/A	N/A	In Process	Pass & Ongoing	
Roles and Responsibilities	N/A	N/A	In Process	Pass & Ongoing	
					N/A
Key Stakeholders	N/A	N/A	In Process	Pass & Ongoing	IN/A
	financial sustainability strategy to address key issues. 3. Finalize Compliance Plan consistent with New York State Social Services Law 363-d 4. Develop a Value Based Needs Assessment ("VNA") Major Risks to Implementation & Risk Mitigation Strategies Major Dependencies on Organizational Workstreams Roles and Responsibilities	current state assessment and develop financial sustainability strategy to address key issues. 3. Finalize Compliance Plan consistent with New York State Social Services Law 363-d 4. Develop a Value Based Needs Assessment ("VNA") Major Risks to Implementation & Risk Mitigation Strategies Major Dependencies on Organizational Workstreams N/A Roles and Responsibilities N/A	current state assessment and develop financial sustainability strategy to address key issues. 3. Finalize Compliance Plan consistent with New York State Social Services Law 363-d 4. Develop a Value Based Needs Assessment ("VNA") Major Risks to Implementation & Risk N/A N/A Mitigation Strategies Major Dependencies on Organizational Workstreams N/A N/A Roles and Responsibilities N/A N/A	current state assessment and develop financial sustainability strategy to address key issues. 3. Finalize Compliance Plan consistent with New York State Social Services Law 363-d 4. Develop a Value Based Needs Assessment ("VNA") 3/31/2017 3/31/2015 12/31/2015 12/31/2015 Completed Assessment ("VNA") And In Process Roles and Responsibilities N/A N/A In Process	current state assessment and develop financial sustainability strategy to address key issues. 3. Finalize Compliance Plan consistent with New York State Social Services Law 363-d 4. Develop a Value Based Needs Assessment ("VNA") Algor Risks to Implementation & Risk Mitigation Strategies Major Dependencies on Organizational Workstreams N/A N/A N/A N/A In Process Pass & Complete Pass & Complete



	PIIIIL					
	•	IT Expectations	N/A	N/A	In Process	Pass & Ongoing
		Progress Reporting	N/A	N/A	In Process	Pass & Ongoing
			Total			

		Section 04	Cultural Compe	tency & Health	Literacy		
Process Measure	AV Driving	Milestone	Required Due Date	Committed Due Date	Milestone Status	Reviewer Status	AV Awarded
		Finalize cultural competency / health literacy strategy.	12/31/2015	12/31/2015	Completed	Pass & Complete	
Cultural							
Competency /Health Literacy		2. Develop a training strategy focused on addressing the drivers of health disparities (beyond the availability of language-appropriate material).	6/30/2016	6/30/2016	Completed	Pass & Complete	1
		Major Risks to Implementation & Risk Mitigation Strategies	N/A	N/A	In Process	Pass & Ongoing	
		Major Dependencies on Organizational Workstreams	N/A	N/A	In Process	Pass & Ongoing	



	Print			Auvoca	ite Community i	Providers, Inc Domain 1 Orga	ilizational Avs
Additional		Roles and Responsibilities	N/A	N/A	In Process	Pass & Ongoing	
Cultural Competency							N/A
/Health Literacy		Key Stakeholders	N/A	N/A	In Process	Pass & Ongoing	N/A
Topic Areas							
		IT Expectations	N/A	N/A	In Process	Pass & Ongoing	
		Progress Reporting	N/A	N/A	In Process	Pass & Ongoing	
			Total				1

		Sec	tion 05 IT Syster	ns and Processes	S		
Process Measure	AV Driving	Milestone	Required Due Date	Committed Due Date	Milestone Status	Reviewer Status	AV Award
		1. Perform current state assessment of IT capabilities across network, identifying any critical gaps, including readiness for data sharing and the implementation of interoperable IT platform(s).	3/31/2016	N/A	Completed	Pass & Complete	
	•	Develop an IT Change Management Strategy.	3/31/2016	N/A	Completed	Pass & Complete	



Print

and Processes	3. Develop roadmap to achieving clinical data sharing and interoperable systems across PPS network	3/31/2016	N/A	Completed	Pass & Complete	N/A
	across FF3 Hetwork					
	4. Develop a specific plan for engaging attributed members in Qualifying Entities	6/30/2016	N/A	Completed	Pass & Complete	
	5. Develop a data security and confidentiality plan.	N/A	N/A	In Process	Pass & Ongoing	
	Major Risks to Implementation & Risk Mitigation Strategies	N/A	N/A	In Process	Pass & Ongoing	
	Major Dependencies on Organizational Workstreams	N/A	N/A	In Process	Pass & Ongoing	
Additional IT Systems and	Roles and Responsibilities	N/A	N/A	In Process	Pass & Ongoing	N/A
Processes Topic Areas						IN/A
	Key Stakeholders	N/A	N/A	In Process	Pass & Ongoing	
	Progress Reporting	N/A	N/A	In Process	Pass & Ongoing	

Save & Return

Print

Achievement Value (AV) Scorecard DY3, Q4 January 1, 2018 - March 31, 2018 (Payment Advocate Community Providers, Inc. - Domain 1 Organizational AVs

Total 0

		Sec	ction 06 Perforn	nance Reporting			
Process Measure	AV Driving	Milestone	Required Due Date	Committed Due Date	Milestone Status	Reviewer Status	AV Awarded
Performanc - e Reporting		Establish reporting structure for PPS-wide performance reporting and communication.	3/31/2016	N/A	Completed	Pass & Complete	N/A
		2. Develop training program for organizations and individuals throughout the network, focused on clinical quality and performance reporting.	3/31/2016	N/A	Completed	Pass & Complete	N/A
		Major Risks to Implementation & Risk Mitigation Strategies	N/A	N/A	In Process	Pass & Ongoing	
		Major Dependencies on Organizational Workstreams	N/A	N/A	In Process	Pass & Ongoing	
		Roles and Responsibilities	N/A	N/A	In Process	Pass & Ongoing	
Additional Performanc							NI/A



	Print			Advoca	ate Community	Providers, Inc Domain 1 Orga	
e Reporting Topic Areas		Key Stakeholders	N/A	N/A	In Process	Pass & Ongoing	IN/A
		IT Expectations	N/A	N/A	In Process	Pass & Ongoing	
		Progress Reporting	N/A	N/A	In Process	Pass & Ongoing	
			Total				0

		Sec	tion 07 Practitio	ner Engagement	t		
Process Measure	AV Driving	Milestone	Required Due Date	Committed Due Date	Milestone Status	Reviewer Status	AV Awarded
		1. Develop Practitioners communication and engagement plan.	9/30/2015	9/30/2015	Completed	Pass & Complete	
Practitioner Engagement	_	2. Develop training / education plan targeting practioners and other professional groups, designed to educate them about the DSRIP program and your PPS-specific quality improvement agenda.	12/31/2015	12/31/2015	Completed	Pass & Complete	N/A
		Major Risks to Implementation & Risk Mitigation Strategies	N/A	N/A	In Process	Pass & Ongoing	



Print

	Major Dependencies on Organizational Workstreams	N/A	N/A	In Process	Pass & Ongoing	
	Roles and Responsibilities	N/A	N/A	In Process	Pass & Ongoing	N/A
Additional Practitioner						
Engagement Topic Areas	Key Stakeholders	N/A	N/A	In Process	Pass & Ongoing	
	IT Expectations	N/A	N/A	In Process	Pass & Ongoing	
	Progress Reporting	N/A	N/A	In Process	Pass & Ongoing	
		Total				0

		Section	08 Population	Health Managen	nent		
Process Measure	AV Driving	Milestone	Required Due Date	Committed Due Date	Milestone Status	Reviewer Status	AV Awarded
		Develop population health management roadmap.	6/30/2016	N/A	Complete	Pass & Complete	NI / A
Population			-				N/A
Health		2. Finalize PPS-wide bed reduction plan.	3/31/2017	N/A	Complete	Pass & Complete	N/A



	Print			Advoc	ate Community	Providers, Inc Domain 1 Orgo	inizational AV
							IV/A
		Major Risks to Implementation & Risk Mitigation Strategies	N/A	N/A	In Process	Pass & Ongoing	
		Major Dependencies on Organizational Workstreams	N/A	N/A	In Process	Pass & Ongoing	
							N/A
	•	Roles and Responsibilities	N/A	N/A	In Process	Pass & Ongoing	
Additional Population							
Health Topic Areas		Key Stakeholders	N/A	N/A	In Process	Pass & Ongoing	
		IT Expectations	N/A	N/A	In Process	Pass & Ongoing	
		Progress Reporting	N/A	N/A	In Process	Pass & Ongoing	
			Total				0

	Section 09 Clinical Integration								
Process	AV	Milestone	Required Due	Committed Due		Reviewer Status	AV Awarded		
Measure	Driving		Date	Date	Status				



		Perform a clinical integration 'needs assessment'.	6/30/216	6/30/216	Completed	Pass & Complete	N/A			
Clinical										
Integration		2. Develop a Clinical Integration strategy.	N/A	N/A	In Process	Pass & Ongoing	N/A			
							N/A			
		Major Risks to Implementation & Risk Mitigation Strategies	N/A	N/A	In Process	Pass & Ongoing				
		Major Dependencies on Organizational Workstreams	N/A	N/A	In Process	Pass & Ongoing				
	•	Roles and Responsibilities	N/A	N/A	In Process	Pass & Ongoing				
Additional Clinical							N1/6			
ntegration Topic Areas		Key Stakeholders	N/A	N/A	In Process	Pass & Ongoing	- N/A			
		IT Expectations	N/A	N/A	In Process	Pass & Ongoing				
		Progress Reporting	N/A	N/A	In Process	Pass & Ongoing				



0

Save & Return

Print

Achievement Value (AV) Scorecard DY3, Q4 January 1, 2018 - March 31, 2018 (Payment Advocate Community Providers, Inc. - Domain 1 Organizational AVs

Total



Save & Return

Print

Achievement Value (AV) Scorecard DY3, Q4 January 1, 2018 - March 31, 2018 (Payment Quarter)

Advocate Community Providers, Inc. AV Adjustments

AV Adjustment Scoresheet									
	AVs Per	Total Total AVs	Total AVs Awarded		Adjusted	Net AVs Awarded			
Adjustment	Project		Available	Net	Percentage	Aujusteu AVs	Net	Percentage AV	
	Project	Selected	Available	Awarded	AV	AVS	Awarded	reiteillage Av	
Organizational Adjustments (applied to all projects)	5.00	10.00	50.00	50.00	100%	0.00	50.00	100%	
Project Adjustments (applied to one project only)	Various	10.00	168.00	145.48	87%	0.00	145.48	87%	
Total			218.00	195.48	90%	0.00	195.48	90%	

Hide Reviewer Comments

☐ Organizational

☐ Project Adjustments

No AV Adjustments

Please note that there are no AV adjustments for Advocate Community Providers, Inc. in DY2, Q1



Print

Achievement Value (AV) Scorecard DY3, Q4 January 1, 2018 - March 31, 2018 (Payment Quarter)

Advocate Community Providers, Inc. - Project 2.a.i

	Project Snapshot								
Project Domain	System Transformation Projects (Domain 2)								
Project ID	2.a.i								
	Create an Integrated Delivery System focused on								
Project Title	Evidence Based Medicine and Population Health								
	Management								

Payment Snapshot	
DY3, Q4 Payment Available	\$ 11,031,313
DY3, Q4 AV Earned	\$ 7,443,948

			2.a.i Scores	heet					
Domain	Component	Review Status	AVs Available	Net AVs Awarded	Percentage AV	Domain Funding % (DY3)	Domain Funding % (DY3, Q4)	Payment Available (\$)	Net Payment Earned (\$)
	Domain 1 Organizational	Complete	5.00	5.00	100%		27%	2,941,684	2,801,603
Domain 1	Project Implementation Speed	Complete	1.00	0.71	71%	40%			
	Patient Engagement Speed	N/A	0.00	0.00	0%				
	Domain 1 Subtotal		6.00	5.71	95%	40%	27%	2,941,684	2,801,603
Domain 2	Domain 2 Pay for Reporting (P4R)	Complete	15.00	15.00	100%	10%	7%	735,421	735,421
Domain 2	Domain 2 Pay for Performance (P4P)	Complete	8.00	4.25	53%	50%	67%	7,354,209	3,906,923
	Domain 2 Subtotal			19.25	84%	60%	73%	8,089,630	4,642,344
	Total Complete			24.96	86%	100%	100%	11,031,313	7,443,948

Total Project 2.a.i AVs Awarded: 24.96 out of 29

Hide Reviewer Comments

	Domain 1 Project Milestones Project 2.a.i								
AV Driving	Project Requirement and Metric/Deliverable		Committed Due Date	Milestone Status	Reviewer Status	AVs Awarded			
	Module 1 - Major risks to implementation and mitigation strategies	Ongoing	N/A	In Process	Pass & Ongoing	N/A			
	Enter Reviewer Comment								



Module 2 - Project Implementation Speed	Ongoing	N/A	In Process	Pass & Ongoing	0.71	
Enter Reviewer Comment						
Total						

	Domain 1 Project Prescribed N	lilestones P	roject 2.a.i					
AV Driving	Project Requirement and Metric/Deliverable	Required Due Date	Committed Due Date	Milestone Status	Reviewer Status	AVs Awarded		
	1. All PPS providers must be included in the Integrated Delivery System.							
	The IDS should include all medical, behavioral, post-acute, long-term care,							
	and community-based service providers within the PPS network;	3/31/2018	3/31/2018	Completed	Pass & Complete	0.14		
	additionally, the IDS structure must include payers and social service							
	organizations, as necessary to support its strategy.							
Enter Reviewer Comment								
	2. Utilize partnering HH and ACO population health management systems							
	and capabilities to implement the PPS' strategy towards evolving into an	3/31/2017	3/31/2017	Completed	Pass & Complete	N/A		
	IDS.							
	Enter Reviewer Comment							
	3. Ensure patients receive appropriate health care and community							
	support, including medical and behavioral health, post-acute care, long	3/31/2017	3/31/2017	Completed	Pass & Complete	N/A		
	term care and public health services.							
	Enter Revie	wer Commer	nt					
	4. Ensure that all PPS safety net providers are actively sharing EHR							
	systems with local health information exchange/RHIO/SHIN-NY and							
	sharing health information among clinical partners, including directed	3/31/2018	3/31/2018	Completed	Pass & Complete	0.14		
	exchange (secure messaging), alerts and patient record look up, by the							
	end of Demonstration Year (DY) 3.							



	Enter Reviewer Comment							
	5. Ensure that EHR systems used by participating safety net providers meet Meaningful Use and PCMH Level 3 standards and/or APCM by the end of Demonstration Year 3.	3/31/2018	3/31/2018	Completed	Fail	0.00		
	Enter Revie	wer Commer	nt					
	6. Perform population health management by actively using EHRs and other IT platforms, including use of targeted patient registries, for all participating safety net providers.	3/31/2018	3/31/2018	Completed	Pass & Complete	0.14		
	Enter Reviewer Comment							
•	7. Achieve 2014 Level 3 PCMH primary care certification and/or meet state-determined criteria for Advanced Primary Care Models for all participating PCPs, expand access to primary care providers, and meet EHR Meaningful Use standards by the end of DY 3.	3/31/2018	3/31/2018	Completed	Fail	0.00		
	Enter Reviewer Comment							
	8. Contract with Medicaid Managed Care Organizations and other payers, as appropriate, as an integrated system and establish value-based payment arrangements.			In Process	Pass & Ongoing	N/A		
	Enter Reviewer Comment							
	9. Establish monthly meetings with Medicaid MCOs to discuss utilization trends, performance issues, and payment reform.	3/31/2017	3/31/2017	Completed	Pass & Complete	N/A		
	Enter Reviewer Comment							
	10. Re-enforce the transition towards value-based payment reform by aligning provider compensation to patient outcomes.	3/31/2018	3/31/2018	Completed	Pass & Complete	0.14		
	Enter Reviewer Comment							



	11. Engage patients in the integrated delivery system through outreach and navigation activities, leveraging community health workers, peers, and culturally competent community-based organizations, as	3/31/2018	3/31/2018	Completed	Pass & Complete	0.14	
	Enter Reviewer Comment						
Total						0.71	

	Domain 2 Pay for Reporting Project 2.a.i		
AV Driving	Measure	Reviewer Status	AVs Awarded
	Adult Access to Preventive or Ambulatory Care - 20 to 44 years	Pass & Ongoing	0.3333333
	Enter Reviewer Comment		
	Adult Access to Preventive or Ambulatory Care - 45 to 64 years	Pass & Ongoing	0.3333333
	Enter Reviewer Comment		
	Adult Access to Preventive or Ambulatory Care - 65 and older	Pass & Ongoing	0.3333333
	Enter Reviewer Comment		
	CAHPS Measures - Care Coordination with provider up-to-date about care received from other providers	Pass & Ongoing	1
	Enter Reviewer Comment		
	Children's Access to Primary Care- 12 to 19 years	Pass & Ongoing	0.25
	Enter Reviewer Comment		
	Children's Access to Primary Care- 12 to 24 months	Pass & Ongoing	0.25



	Enter Reviewer Comment		
	Children's Access to Primary Care- 25 months to 6 years	Pass & Ongoing	0.25
	Enter Reviewer Comment		
	Children's Access to Primary Care- 7 to 11 years	Pass & Ongoing	0.25
	Enter Reviewer Comment		
	Getting Timely Appointments, Care and information (Q6, 8, 10, and 12)	Pass & Ongoing	1
	Enter Reviewer Comment		
	H-CAHPS – Care Transition Metrics	Pass & Ongoing	1
	Enter Reviewer Comment		
	Medicaid Spending on ER and Inpatient Services ±	Pass & Ongoing	1
,	Enter Reviewer Comment		
	Medicaid spending on Primary Care and community based behavioral health care	Pass & Ongoing	1
	Enter Reviewer Comment		
	PDI 90– Composite of all measures +/-	Pass & Ongoing	1
	Enter Reviewer Comment		
	Percent of eligible providers with participating agreements with RHIOs, meeting Meaningful Use criteria and able to participate in bidirectional exchange	Pass & Ongoing	1
	1 1		



Print

Enter Reviewer Comment					
Percent of PCP meeting PCMH (NCQA) or Advance Primary Care (SHIP) standards	Pass & Ongoing	1			
Enter Reviewer Comment					
Percent of total Medicaid provider reimbursement received through sub-capitation or other forms of non-FFS reimbursement	Pass & Ongoing	1			
Enter Reviewer Comment					
Potentially Avoidable Emergency Room Visits	Pass & Ongoing	1			
Enter Reviewer Comment					
Potentially Avoidable Readmissions	Pass & Ongoing	1			
Enter Reviewer Comment					
PQI 90 – Composite of all measures +/-	Pass & Ongoing	1			
Enter Reviewer Comment					
Primary Care - Length of Relationship - Q3	Pass & Ongoing	0.5			
Enter Reviewer Comment					
Primary Care - Usual Source of Care - Q2	Pass & Ongoing	0.5			
Enter Reviewer Comment					
Total		15.00			



Print

	Domain 2 Pay for Performance Project 2.a.i		
AV Driving	Measure	Reviewer Status	Avarded
	Adult Access to Preventive or Ambulatory Care - 20 to 44 years	Fail	0
	Enter Reviewer Comment		
	Adult Access to Preventive or Ambulatory Care - 45 to 64 years	Fail	0
	Enter Reviewer Comment		
	Adult Access to Preventive or Ambulatory Care - 65 and older	Fail	0
	Enter Reviewer Comment		
	CAHPS Measures - Care Coordination with provider up-to-date about care received from other providers	Pass & Ongoing	1
	Enter Reviewer Comment		
	Children's Access to Primary Care- 12 to 19 years	Fail	0
	Enter Reviewer Comment		
	Children's Access to Primary Care- 12 to 24 months	Pass & Ongoing	0.25
	Enter Reviewer Comment		
	Children's Access to Primary Care- 25 months to 6 years	Fail	0
	Enter Reviewer Comment		
	Children's Access to Primary Care- 7 to 11 years	Fail	0
	Enter Reviewer Comment		
	Getting Timely Appointments, Care and information (Q6, 8, 10, and 12)	Pass & Ongoing	1
	Enter Reviewer Comment		
	H-CAHPS – Care Transition Metrics	Fail	0
	Enter Reviewer Comment		
	Potentially Avoidable Emergency Room Visits	Fail	0
	Enter Reviewer Comment		
	Potentially Avoidable Readmissions	Pass & Ongoing	1
	Enter Reviewer Comment		
	Primary Care - Length of Relationship - Q3	Pass & Ongoing	0.5
	Enter Reviewer Comment		
	Primary Care - Usual Source of Care - Q2	Pass & Ongoing	0.5
	Enter Reviewer Comment		
	Total		4.25



Print

Achievement Value (AV) Scorecard DY3, Q4 January 1, 2018 - March 31, 2018 (Payment Quarter)

Advocate Community Providers, Inc. - Project 2.a.iii

Project Snapshot						
Project Domain	System Transformation Projects (Domain 2)					
Project ID	2.a.iii					
	Health Home At-Risk Intervention Program:					
Project Title	Proactive management of higher risk patients not					
	currently eligible for Health Homes through access					

Payment Snapsl	not	
DY3, Q4 Payment Available	\$	8,952,522
DY3, Q4 Payment Earned	\$	6,018,439

	2.a.iii Scoresheet									
Domain	Component	Review Status	AVs Available	Net AVs Awarded	Percentage AV	Domain Funding % (DY3)	Domain Funding % (DY3, Q4)	Payment Available (\$)	Net Payment Earned (\$)	
	Domain 1 Organizational	Complete	5.00	5.00	100%	40%				
Domain 1	Project Implementation Speed	Complete	1.00	0.60	60%		40% 279	27%	2,387,339	2,250,920
	Patient Engagement Speed	Complete	1.00	1.00	100%					
	Domain 1 Subtotal		7.00	6.60	94%	40%	27%	2,387,339	2,250,920	
Domain 2	Domain 2 Pay for Reporting (P4R)	Complete	15.00	15.00	100%	10%	7%	596,835	596,835	
Domain 2	Domain 2 Pay for Performance (P4P)	Complete	8.00	4.25	53%	50%	67%	5,968,348	3,170,685	
	Domain 2 Subtotal		23.00	19.25	84%	60%	73%	6,565,183	3,767,520	
	Total Complete		30.00	25.85	86%	100%	100%	8,952,522	6,018,439	

Total Project 2.a.iii AVs Awarded: 25.85 out of 30

Hide Reviewer Comments

	Domain 1 Project Milestones Project 2.a.iii								
AV Driving	Project Requirement and Metric/Deliverable	Required Due Date	Committed Due Date	Milestone Status	Reviewer Status	AVs Awarded			
	Module 1 - Major risks to implementation and mitigation strategies	Ongoing	N/A	In Process	Pass & Ongoing	N/A			
	Enter Reviewer Comment								



Print

	Module 2 - Project Implementation Speed	Ongoing	N/A	In Process	

	Domain 1 Project Prescribed Milestones Project 2.a.iii							
AV Driving	Project Requirement and Metric/Deliverable	Required Due Date	Committed Due Date	Milestone Status	Reviewer Status	AVs Awarded		
	1. Develop a Health Home At-Risk Intervention Program, utilizing participating HHs as well as PCMH/APC PCPs in care coordination within the program.	3/31/2017	3/31/2017	Completed	Pass & Complete	N/A		
	Enter Reviewer Comment							
•	2. Ensure all primary care providers participating in the project meet NCQA (2011) accredited Patient Centered Medical Home, Level 3 standards and will achieve NCQA 2014 Level 3 PCMH and/or Advanced Primary Care accreditation by Demonstration Year (DY) 3.	3/31/2018	3/31/2018	Completed	Fail	0.00		
	Enter Reviewer Comment							
	3. Ensure that all participating safety net providers are actively sharing EHR systems with local health information exchange/RHIO/SHIN-NY and sharing health information among clinical partners, including direct exchange (secure messaging), alerts and patient record look up.	3/31/2018	3/31/2018	Completed	Pass & Complete	0.20		
	Enter Reviewer Comment							



Print

	TTIIIC						
	4. Ensure that EHR systems used by participating safety net providers meet Meaningful Use and PCMH Level 3 standards and/or APCM.	3/31/2018	3/31/2018	Completed	Fail	0.00	
	Enter Revie	ewer Commen	t				
	5. Perform population health management by actively using EHRs and other IT platforms, including use of targeted patient registries, for all participating safety net providers.	3/31/2018	3/31/2018	Completed	Pass & Complete	0.20	
	Enter Revie	ewer Commer	t				
	6. Develop a comprehensive care management plan for each patient to engage him/her in care and to reduce patient risk factors.	3/31/2018	3/31/2018	Completed	Pass & Complete	0.20	
	Enter Revie	ewer Commer	t				
	7. Establish partnerships between primary care providers and the local Health Home for care management services. This plan should clearly delineate roles and responsibilities for both parties.	3/31/2017	3/31/2017	Completed	Pass & Complete	N/A	
	Enter Reviewer Comment						
•	8. Establish partnerships between the primary care providers, in concert with the Health Home, with network resources for needed services. Where necessary, the provider will work with local government units (such as SPOAs and public health departments).	3/31/2017	3/31/2017	Completed	Pass & Ongoing	N/A	
	Enter Reviewer Comment						
•	9. Implement evidence-based practice guidelines to address risk factor reduction as well as to ensure appropriate management of chronic diseases. Develop educational materials consistent with cultural and linguistic needs of the population.	3/31/2017	3/31/2017	Completed	Pass & Ongoing	N/A	
		ewer Commen	t				
	Total						



Print

	Domain 2 Pay for Reporting Project		
AV Driving	Measure	Reviewer Status	AVs Awarded
	Adult Access to Preventive or Ambulatory Care - 20 to 44 years	Pass & Ongoing	0.3333333
	Enter Reviewer Comment		
	Adult Access to Preventive or Ambulatory Care - 45 to 64 years	Pass & Ongoing	0.3333333
	Enter Reviewer Comment		
	Adult Access to Preventive or Ambulatory Care - 65 and older	Pass & Ongoing	0.3333333
	Enter Reviewer Comment		
	CAHPS Measures - Care Coordination with provider up-to-date about care received from other providers	Pass & Ongoing	1
	Enter Reviewer Comment		
	Children's Access to Primary Care- 12 to 19 years	Pass & Ongoing	0.25
	Enter Reviewer Comment		
	Children's Access to Primary Care- 12 to 24 months	Pass & Ongoing	0.25
	Enter Reviewer Comment		
	Children's Access to Primary Care- 25 months to 6 years	Pass & Ongoing	0.25
	Enter Reviewer Comment		



Print

Children's Access to Primary Care- 7 to 11 years	Pass & Ongoing	0.25
Enter Reviewer Comment		
Getting Timely Appointments, Care and information (Q6, 8, 10, and 12)	Pass & Ongoing	1
Enter Reviewer Comment		
H-CAHPS – Care Transition Metrics	Pass & Ongoing	1
Enter Reviewer Comment		
Medicaid Spending on ER and Inpatient Services ±	Pass & Ongoing	1
Enter Reviewer Comment		
Medicaid spending on Primary Care and community based behavioral health care	Pass & Ongoing	1
Enter Reviewer Comment		
PDI 90– Composite of all measures +/-	Pass & Ongoing	1
Enter Reviewer Comment		
Percent of eligible providers with participating agreements with RHIOs, meeting Meaningful Use criteria and able to participate in bidirectional exchange	Pass & Ongoing	1
Enter Reviewer Comment		
Percent of PCP meeting PCMH (NCQA) or Advance Primary Care (SHIP) standards	Pass & Ongoing	1
Enter Reviewer Comment		



Print

	Percent of total Medicaid provider reimbursement received through sub-capitation or other forms of non-FFS reimbursement	Pass & Ongoing	1			
	Enter Reviewer Comment					
	Potentially Avoidable Emergency Room Visits	Pass & Ongoing	1			
	Enter Reviewer Comment					
	Potentially Avoidable Readmissions	Pass & Ongoing	1			
	Enter Reviewer Comment					
	PQI 90 – Composite of all measures +/-	Pass & Ongoing	1			
	Enter Reviewer Comment					
	Primary Care - Length of Relationship - Q3	Pass & Ongoing	0.5			
	Enter Reviewer Comment					
	Primary Care - Usual Source of Care - Q2	Pass & Ongoing	0.5			
	Enter Reviewer Comment					
Total						

	Domain 2 Pay for Performance Project					
AV Driving	Measure	Reviewer Status	AVS Awardad			
	Adult Access to Preventive or Ambulatory Care - 20 to 44 years	Fail	0			
	Enter Reviewer Comment					



Print

Adult Access to Preventive or Ambulatory Care - 45 to 64 years	Fail	0
Enter Reviewer Comment		
Adult Access to Preventive or Ambulatory Care - 65 and older	Fail	0
Enter Reviewer Comment		
CAHPS Measures - Care Coordination with provider up-to-date about care received from other providers	Pass & Ongoing	1
Enter Reviewer Comment		
Children's Access to Primary Care- 12 to 19 years	Fail	0
Enter Reviewer Comment		
Children's Access to Primary Care- 12 to 24 months	Pass & Ongoing	0.25
Enter Reviewer Comment		
Children's Access to Primary Care- 25 months to 6 years	Fail	0
Enter Reviewer Comment		
Children's Access to Primary Care- 7 to 11 years	Fail	0
Enter Reviewer Comment		
Getting Timely Appointments, Care and information (Q6, 8, 10, and 12)	Pass & Ongoing	1
Enter Reviewer Comment		
H-CAHPS – Care Transition Metrics	Fail	0
Enter Reviewer Comment		
Potentially Avoidable Emergency Room Visits	Fail	0
Enter Reviewer Comment		
Potentially Avoidable Readmissions	Pass & Ongoing	1
Enter Reviewer Comment		
Primary Care - Length of Relationship - Q3	Pass & Ongoing	0.5
Enter Reviewer Comment		
Primary Care - Usual Source of Care - Q2	Pass & Ongoing	0.5
Enter Reviewer Comment		
Total		4.25



Print

Achievement Value (AV) Scorecard DY3, Q4 January 1, 2018 - March 31, 2018 (Payment Quarter)

Advocate Community Providers, Inc. - Project 2.b.iii

Project Snapshot				
Project Domain	System Transformation Projects			
Project ID	2.b.iii			
Project Title	ED care triage for at-risk populations			

Payment Snap	shot	
DY3, Q4 Payment Available	\$	7,807,619
DY3, Q4 Payment Earned	\$	5,268,594

	2.b.iii Scoresheet								
Domain	Component	Review Status	AVs Available	Net AVs Awarded	Percentage AV	Domain Funding % (DY3)	Domain Funding % (DY3, Q4)	Payment Available (\$)	Net Payment Earned (\$)
	Domain 1 Organizational	Complete	5.00	5.00	100%	40%	40% 27%	2,082,032	
Domain 1	Project Implementation Speed	Complete	1.00	0.67	67%				1,982,887
	Patient Engagement Speed	Complete	1.00	1.00	100%				
	Domain 1 Subtotal		7.00	6.67	95%	40%	27%	2,082,032	1,982,887
Domain 2	Domain 2 Pay for Reporting (P4R)	Complete	15.00	15.00	100%	10%	7%	520,508	520,508
Domain 2	Domain 2 Pay for Performance (P4P)	Complete	8.00	4.25	53%	50%	67%	5,205,080	2,765,199
	Domain 2 Subtotal		23.00	19.25	84%	60%	73%	5,725,588	3,285,706
	Total	Complete	30.00	25.92	86%	100%	100%	7,807,619	5,268,594

Total Project 2.b.iii AVs Awarded: 25.92 out of 30

Hide Reviewer Comments

	Domain 1 Project Milestones Project 2.b.iii							
AV Driving	Project Requirement and Metric/Deliverable	Required Due Date	Committed Due Date	Milestone Status	Reviewer Status	AVs Awarded		
	Module 1 - Major risks to implementation and mitigation strategies	Ongoing	N/A	In Process	Pass & Ongoing	N/A		
	Enter Reviewer Comment							



Print

Module 2 - Project Implementation Speed	Ongoing	N/A	In Process	

	Domain 1 Project Prescribed M	ilestones Pr	oject 2.b.iii				
AV Driving	Project Requirement and Metric/Deliverable	Required Due Date	Committed Due Date	Milestone Status	Reviewer Status	AVs Awarded	
	Establish ED care triage program for at-risk populations	3/31/2018	3/31/2018	Completed	Pass & Complete	0.33	
	Enter Reviewer Comment						
	 Participating EDs will establish partnerships to community primary care providers with an emphasis on those that are PCMHs and have open access scheduling. Achieve NCQA 2014 Level 3 Medical Home standards or NYS Advanced Primary Care Model standards by the end of DSRIP Year 3. Develop process and procedures to establish connectivity between the emergency department and community primary care providers. 	3/31/2018	3/31/2018	Completed	Fail	0.00	
	Enter Revie	wer Commer	nt				



	Print		Α	dvocate Com	munity Providers, Inc I	Project 2.b.iii	
•	3. For patients presenting with minor illnesses who do not have a primary care provider: a. Patient navigators will assist the presenting patient to receive an immediate appointment with a primary care provider, after required medical screening examination, to validate a non-emergency need. b. Patient navigator will assist the patient with identifying and accessing needed community support resources. c. Patient navigator will assist the member in receiving a timely appointment with that provider's office (for patients with a primary care	3/31/2018	3/31/2018	Completed	Pass & Complete	0.33	
	Enter Revie	wer Commen	t				
•	4. Established protocols allowing ED and first responders - under supervision of the ED practitioners - to transport patients with non-acute disorders to alternate care sites including the PCMH to receive more appropriate level of care. (This requirement is optional.)	3/31/2017	3/31/2017	Completed	Pass & Ongoing	N/A	
	Enter Reviewer Comment						
	5. Use EHRs and other technical platforms to track all patients engaged in the project.	3/31/2017	3/31/2017	Completed	Pass & Ongoing	N/A	
	Enter Reviewer Comment						
	Total					0.67	

	Domain 2 Pay for Reporting Project						
AV Driving	Measure	Reviewer Status	AVs Awarded				
	Adult Access to Preventive or Ambulatory Care - 20 to 44 years	Pass & Ongoing	0.3333333				
	Enter Reviewer Comment						
	Adult Access to Preventive or Ambulatory Care - 45 to 64 years	Pass & Ongoing	0.3333333				



Print

	Enter Reviewer Comment		
	Adult Access to Preventive or Ambulatory Care - 65 and older	Pass & Ongoing	0.3333333
	Enter Reviewer Comment		
CAHPS Measures - Care Coordination with provider up-to-date about care received from other provide		Pass & Ongoing	1
	Enter Reviewer Comment		
	Children's Access to Primary Care- 12 to 19 years	Pass & Ongoing	0.25
	Enter Reviewer Comment		
	Children's Access to Primary Care- 12 to 24 months	Pass & Ongoing	0.25
	Enter Reviewer Comment		
	Children's Access to Primary Care- 25 months to 6 years	Pass & Ongoing	0.25
	Enter Reviewer Comment		
	Children's Access to Primary Care- 7 to 11 years	Pass & Ongoing	0.25
	Enter Reviewer Comment		
	Getting Timely Appointments, Care and information (Q6, 8, 10, and 12)	Pass & Ongoing	1
	Enter Reviewer Comment		
	H-CAHPS – Care Transition Metrics	Pass & Ongoing	1



Print Advocate Com	munity Providers, Inc P	Project 2.b.iii
Enter Reviewer Comment		
Medicaid Spending on ER and Inpatient Services ±	Pass & Ongoing	1
Enter Reviewer Comment		
Medicaid spending on Primary Care and community based behavioral health care	Pass & Ongoing	1
Enter Reviewer Comment		
PDI 90– Composite of all measures +/-	Pass & Ongoing	1
Enter Reviewer Comment		
Percent of eligible providers with participating agreements with RHIOs, meeting Meaningful Use criteria and able to participate in bidirectional exchange	Pass & Ongoing	1
Enter Reviewer Comment		
Percent of PCP meeting PCMH (NCQA) or Advance Primary Care (SHIP) standards	Pass & Ongoing	1
Enter Reviewer Comment		
Percent of total Medicaid provider reimbursement received through sub-capitation or other forms of non-FFS reimbursement	Pass & Ongoing	1
Enter Reviewer Comment		
Potentially Avoidable Emergency Room Visits	Pass & Ongoing	1
Enter Reviewer Comment		
Potentially Avoidable Readmissions	Pass & Ongoing	1



Save & Return Print

	Fillic					
	Enter Reviewer Comment					
	PQI 90 – Composite of all measures +/-	Pass & Ongoing	1			
	Enter Reviewer Comment					
•	Primary Care - Length of Relationship - Q3	Pass & Ongoing	0.5			
	Enter Reviewer Comment					
	Primary Care - Usual Source of Care - Q2	Pass & Ongoing	0.5			
	Enter Reviewer Comment					
	Total		15.00			

	Domain 2 Pay for Performance Project					
AV Driving	Measure	Reviewer Status	Avarded			
	Adult Access to Preventive or Ambulatory Care - 20 to 44 years	Fail	0			
	Enter Reviewer Comment					
	Adult Access to Preventive or Ambulatory Care - 45 to 64 years	Fail	0			
	Enter Reviewer Comment					
	Adult Access to Preventive or Ambulatory Care - 65 and older	Fail	0			
	Enter Reviewer Comment					
	CAHPS Measures - Care Coordination with provider up-to-date about care received from other providers	Pass & Ongoing	1			
	Enter Reviewer Comment					
	Children's Access to Primary Care- 12 to 19 years	Fail	0			
	Enter Reviewer Comment					
	Children's Access to Primary Care- 12 to 24 months	Pass & Ongoing	0.25			



Print

- Fillit		
Enter Reviewer Comment		
Children's Access to Primary Care- 25 months to 6 years	Fail	0
Enter Reviewer Comment		
Children's Access to Primary Care- 7 to 11 years	Fail	0
Enter Reviewer Comment		
Getting Timely Appointments, Care and information (Q6, 8, 10, and 12)	Pass & Ongoing	1
Enter Reviewer Comment		
H-CAHPS – Care Transition Metrics	Fail	0
Enter Reviewer Comment		
Potentially Avoidable Emergency Room Visits	Fail	0
Enter Reviewer Comment		
Potentially Avoidable Readmissions	Pass & Ongoing	1
Enter Reviewer Comment		
Primary Care - Length of Relationship - Q3	Pass & Ongoing	0.5
Enter Reviewer Comment		
Primary Care - Usual Source of Care - Q2	Pass & Ongoing	0.5
Enter Reviewer Comment		
Total		4.25



Print

Achievement Value (AV) Scorecard DY3, Q4 January 1, 2018 - March 31, 2018 (Payment Quarter)

Advocate Community Providers, Inc. - Project 2.b.iv

	Project Snapshot					
Project Domain System Transformation Projects (Domain 2)						
Project ID 2.b.iv						
Project Title	Care transitions intervention patients with a care transition plan developed prior to discharge.					

Payment Snapshot	
DY3, Q4 Payment Available	\$ 8,392,102
DY3, Q4 Payment Earned	\$ 5,769,570

	2.b.iv Scoresheet								
Domain	Component	Review Status	AVs Available	Net AVs Awarded	Percentage AV	Domain Funding % (DY3)	Domain Funding % (DY3, Q4)	Payment Available (\$)	Net Payment Earned (\$)
	Domain 1 Organizational	Complete	5.00	5.00	100%				
Domain 1	Project Implementation Speed	N/A	0.00	0.00	0%	40%	27%	2,237,894	2,237,894
	Patient Engagement Speed	Complete	1.00	1.00	100%				
	Domain 1 Subtotal		6.00	6.00	100%	40%	27%	2,237,894	2,237,894
Domain 2	Domain 2 Pay for Reporting (P4R)	Complete	15.00	15.00	100%	10%	7%	559,473	559,473
Domain 2	Domain 2 Pay for Performance (P4P)	Complete	8.00	4.25	53%	50%	67%	5,594,735	2,972,203
	Domain 2 Subtotal			19.25	84%	60%	73%	6,154,208	3,531,676
	Total	Complete	29.00	25.25	87%	100%	100%	8,392,102	5,769,570

Total Project 2.b.iv AVs Awarded: 25.25 out of 29

Hide Reviewer Comments

	Domain 1 Project Milestones Project 2.b.iv							
AV Driving	Project Requirement and Metric/Deliverable	Required Due Date	Committed Due Date	Milestone Status	Reviewer Status	AVs Awarded		
	Module 1 - Major risks to implementation and mitigation strategies	Ongoing	N/A	In Process	Pass & Ongoing	N/A		
	Enter Revie	wer Commer	nt					



Print

	Module 2 - Project Implementation Speed	Ongoing	N/A	In Process	Pass & Ongoing	0.00		
	Enter Reviewer Comment							
•	Module 3 - Patient Engagement Speed	Ongoing	N/A	In Process	Pass & Ongoing	1		
	Enter Reviewer Comment							
	Total					1.00		

	Domain 1 Project Prescribed M	lilestones Pr	oject 2.b.iv					
AV Driving	Project Requirement and Metric/Deliverable	Required Due Date	Committed Due Date	Milestone Status	Reviewer Status	AVs Awarded		
	1. Develop standardized protocols for a Care Transitions Intervention Model with all participating hospitals, partnering with a home care service or other appropriate community agency.	3/31/2017	3/31/2017	Completed	Pass & Complete	N/A		
	Enter Reviewer Comment							
	2. Engage with the Medicaid Managed Care Organizations and Health Homes to develop transition of care protocols that will ensure appropriate post-discharge protocols are followed.	3/31/2017	3/31/2017	Completed	Pass & Complete	N/A		
	Enter Reviewer Comment							
	3. Ensure required social services participate in the project.	3/31/2017	3/31/2017	Completed	Pass & Complete	N/A		
	Enter Reviewer Comment							
	4. Transition of care protocols will include early notification of planned discharges and the ability of the transition care manager to visit the patient in the hospital to develop the transition of care services.	3/31/2017	3/31/2017	Completed	Pass & Complete	N/A		



Print

	Enter Reviewer Comment						
	5. Protocols will include care record transitions with timely updates provided to the members' providers, particularly primary care provider.	3/31/2017	3/31/2017	Completed	Pass & Complete	N/A	
	Enter Reviewer Comment						
	6. Ensure that a 30-day transition of care period is established.	3/31/2017	3/31/2017	Completed	Pass & Complete	N/A	
	Enter Reviewer Comment						
	7. Use EHRs and other technical platforms to track all patients engaged in the project.	3/31/2017	3/31/2017	Completed	Pass & Complete	N/A	
Enter Reviewer Comment							
	Total					0.00	

	Domain 2 Pay for Reporting Project 2.b.iv					
AV Driving	Measure	Reviewer Status	AVs Awarded			
	Adult Access to Preventive or Ambulatory Care - 20 to 44 years	Pass & Ongoing	0.3333333			
	Enter Reviewer Comment					
	Adult Access to Preventive or Ambulatory Care - 45 to 64 years	Pass & Ongoing	0.3333333			
	Enter Reviewer Comment					
	Adult Access to Preventive or Ambulatory Care - 65 and older	Pass & Ongoing	0.3333333			
	Enter Reviewer Comment					



Print

CAHPS Measures - Care Coordination with provider up-to-date about care received from other providers	Pass & Ongoing	1
Enter Reviewer Comment		
Children's Access to Primary Care- 12 to 19 years	Pass & Ongoing	0.25
Enter Reviewer Comment		
Children's Access to Primary Care- 12 to 24 months	Pass & Ongoing	0.25
Enter Reviewer Comment		
Children's Access to Primary Care- 25 months to 6 years	Pass & Ongoing	0.25
Enter Reviewer Comment		
Children's Access to Primary Care- 7 to 11 years	Pass & Ongoing	0.25
Enter Reviewer Comment		
Getting Timely Appointments, Care and information (Q6, 8, 10, and 12)	Pass & Ongoing	1
Enter Reviewer Comment		
H-CAHPS – Care Transition Metrics	Pass & Ongoing	1
Enter Reviewer Comment		
Medicaid Spending on ER and Inpatient Services ±	Pass & Ongoing	1
Enter Reviewer Comment		



Print

Medicaid spending on Primary Care and community based behavioral health care	Pass & Ongoing	1
Enter Reviewer Comment		
PDI 90– Composite of all measures +/-	Pass & Ongoing	1
Enter Reviewer Comment		
Percent of eligible providers with participating agreements with RHIOs, meeting Meaningful Use criteria and able to participate in bidirectional exchange	Pass & Ongoing	1
Enter Reviewer Comment		
Percent of PCP meeting PCMH (NCQA) or Advance Primary Care (SHIP) standards	Pass & Ongoing	1
Enter Reviewer Comment		
Percent of total Medicaid provider reimbursement received through sub-capitation or other forms of non-FFS reimbursement	Pass & Ongoing	1
Enter Reviewer Comment		
Potentially Avoidable Emergency Room Visits	Pass & Ongoing	1
Enter Reviewer Comment		
Potentially Avoidable Readmissions	Pass & Ongoing	1
Enter Reviewer Comment		
PQI 90 – Composite of all measures +/-	Pass & Ongoing	1
Enter Reviewer Comment		



Save & Return Print

Primary Care - Length of Relationship - Q3	Pass & Ongoing	0.5
Enter Reviewer Comment		
Primary Care - Usual Source of Care - Q2	Pass & Ongoing	0.5
Enter Reviewer Comment		
Total		15.00

	Domain 2 Pay for Performance Project 2.b.iv		
AV Driving	Measure	Reviewer Status	AVS Awardad
	Adult Access to Preventive or Ambulatory Care - 20 to 44 years	Fail	0
	Enter Reviewer Comment		
	Adult Access to Preventive or Ambulatory Care - 45 to 64 years	Fail	0
	Enter Reviewer Comment		
	Adult Access to Preventive or Ambulatory Care - 65 and older	Fail	0
	Enter Reviewer Comment		
	CAHPS Measures - Care Coordination with provider up-to-date about care received from other providers	Pass & Ongoing	1
	Enter Reviewer Comment		
	Children's Access to Primary Care- 12 to 19 years	Fail	0
	Enter Reviewer Comment		
	Children's Access to Primary Care- 12 to 24 months	Pass & Ongoing	0.25
	Enter Reviewer Comment		
	Children's Access to Primary Care- 25 months to 6 years	Fail	0
	Enter Reviewer Comment		
	Children's Access to Primary Care- 7 to 11 years	Fail	0
	Enter Reviewer Comment		
	Getting Timely Appointments, Care and information (Q6, 8, 10, and 12)	Pass & Ongoing	1



New York State Department of Health Delivery System Reform Incentive Payment (DSRIP) Program

Save & Return

Print	,	.,
Enter Reviewer Comment		
H-CAHPS – Care Transition Metrics	Fail	0
Enter Reviewer Comment		
Potentially Avoidable Emergency Room Visits	Fail	0
Enter Reviewer Comment		
Potentially Avoidable Readmissions	Pass & Ongoing	1
Enter Reviewer Comment		
Primary Care - Length of Relationship - Q3	Pass & Ongoing	0.5
Enter Reviewer Comment		
Primary Care - Usual Source of Care - Q2	Pass & Ongoing	0.5
Enter Reviewer Comment		
Total		4.25



Print

Achievement Value (AV) Scorecard DY3, Q4 January 1, 2018 - March 31, 2018 (Payment Quarter)

Advocate Community Providers, Inc. - Project 3.a.i

	Project Snapshot						
Project Domain	Clinical Improvement Projects (Domain 3)						
Project ID	Project ID 3.a.i						
Project Title	Integration of primary care and behavioral health services						

Payment Snapshot	
DY3, Q4 Payment Available	\$ 5,022,216
DY3, Q4 Payment Earned	\$ 3,923,606

	3.a.i Scoresheet								
Domain	Component	Review Status	AVs Available	Net AVs Awarded	Percentage AV	Domain Funding % (DY3)	Domain Funding % (DY3, Q4)	Payment Available (\$)	Net Payment Earned (\$)
	Domain 1 Organizational	Complete	5.00	5.00	100%	40%	40%	2,008,886	2,008,886
Domain 1	Project Implementation Speed	N/A	0.00	0.00	0%				
	Patient Engagement Speed	Complete	1.00	1.00	100%				
	Domain 1 Subtotal		6.00	6.00	100%	40%	40%	2,008,886	2,008,886
Domain 3	Domain 3 Pay for Reporting (P4R)	Complete	2.00	2.00	100%	10%	10%	502,222	502,222
Domain 3	Domain 3 Pay for Performance	Complete	8.00	4.50	56%	50%	50%	2,511,108	1,412,498
	Domain 3 Subtotal			6.50	65%	60%	60%	\$ 3,013,330	\$ 1,914,720
	Total	Complete	16.00	12.50	78%	100%	100%	5,022,216	3,923,606

Total Project 3.a.i AVs Awarded: 12.93 out of 16

Hide Reviewer Comments

	Domain 1 Project Milestones Project 3.a.i							
AV Driving	Project Requirement and Metric/Deliverable	Required Due Date	Committed Due Date	Milestone Status	Reviewer Status	AVs Awarded		
	Module 1 - Major risks to implementation and mitigation strategies	Ongoing	N/A	In Process	Pass & Ongoing	N/A		
	Enter Reviewer Comment							



Save & Return Print

	Module 2 - Project Implementation Speed	Ongoing	N/A	In Process	Pass & Ongoing	0.00			
	Enter Reviewer Comment								
	Module 3 - Patient Engagement Speed	Ongoing	N/A	In Process	Pass & Ongoing	1			
	Enter Reviewer Comment								
Total									

Domain 1 Project Prescribed Milestones Project 3.a.i Models 1, 2 and 3								
☑ 3.a.i Model 1 ☑ 3.a.i Model 2 ☑ 3.a.i Model 3								
Model	AV Driving	Project Requirement and Metric/Deliverable		Committed Due Date	Milestone Status	Reviewer Status	AVs Awarded	
	•	1. Co-locate behavioral health services at primary care practice sites. All participating primary care practices must meet 2014 NCQA level 3 PCMH or Advance Primary Care Model standards by DY 3.	3/31/2017	3/31/2017	Completed	Pass & Complete	N/A	
		Enter Reviewer Comment						
	•	Develop collaborative evidence-based standards of care including medication management and care engagement process.	3/31/2017	3/31/2017	Completed	Pass & Complete	N/A	
3.a.i Model 1		Enter Reviewer Comment						
		3. Conduct preventive care screenings, including behavioral health screenings (PHQ-2 or 9 for those screening positive, SBIRT) implemented for all patients to identify unmet needs.	3/31/2017	3/31/2017	Completed	Pass & Complete	N/A	
		Ent	ter Reviewer	Comment				



Print

		4. Use EHRs or other technical platforms to track all patients engaged in this project.	3/31/2017	3/31/2017	Completed	Pass & Complete	N/A		
		Enter Reviewer Comment							
		5. Co-locate primary care services at behavioral health sites.	3/31/2017	3/31/2017	Completed	Pass & Complete	N/A		
		En	ter Reviewer	Comment					
		6. Develop collaborative evidence-based standards of care including medication management and care engagement process.	3/31/2017	3/31/2017	Completed	Pass & Complete	N/A		
		Enter Reviewer Comment							
3.a.i Model 2	•	7. Conduct preventive care screenings, including behavioral health screenings (PHQ-2 or 9 for those screening positive, SBIRT) implemented for all patients to identify unmet needs.	3/31/2017	3/31/2017	Completed	Pass & Complete	N/A		
		Enter Reviewer Comment							
		8. Use EHRs or other technical platforms to track all patients engaged in this project.	3/31/2017	3/31/2017	Completed	Pass & Complete	N/A		
		Enter Reviewer Comment							
		9. Implement IMPACT Model at Primary Care Sites.	3/31/2017	3/31/2017	Completed	Pass & Complete	N/A		
		Enter Reviewer Comment							
	•	10. Utilize IMPACT Model collaborative care standards, including developing coordinated evidence-based care standards and policies and procedures for care engagement.	3/31/2017	3/31/2017	Completed	Pass & Complete	N/A		



	Print			•	Aavocate Con	nmunity Providers, Inc	Project 3.a.i		
	Enter Reviewer Comment								
		11. Employ a trained Depression Care Manager meeting requirements of the IMPACT model.	3/31/2017	3/31/2017	Completed	Pass & Complete	N/A		
		En	ter Reviewer	Comment					
3.a.i Model 3		12. Designate a Psychiatrist meeting requirements of the IMPACT Model.	3/31/2017	3/31/2017	Completed	Pass & Complete	N/A		
		Enter Reviewer Comment							
	•	13. Measure outcomes as required in the IMPACT Model.	3/31/2017	3/31/2017	Completed	Pass & Complete	N/A		
		Enter Reviewer Comment							
		14. Provide "stepped care" as required by the IMPACT Model.	3/31/2017	3/31/2017	Completed	Pass & Complete	N/A		
		En	ter Reviewer	Comment					
		15. Use EHRs or other technical platforms to track all patients engaged in this project.	3/31/2017	3/31/2017	Completed	Pass & Complete	N/A		
		0.93							
		Total					0		

	Domain 3 Pay for Reporting							
AV Driving	Measure Reviewer Status							
	Follow-up care for Children Prescribed ADHD Medications - Continuation Phase	Pass & Ongoing	0.5					
	P4R Measure DY3Q4							



Print

	Follow-up care for Children Prescribed ADHD Medications - Initiation Phase	Pass & Ongoing	0.5		
	P4R Measure DY3Q4				
	Screening for Clinical Depression and follow-up	Pass & Ongoing	1		
	P4R Measure DY3Q4				
Total					

	Domain 3 Pay for Performance						
AV Driving	Measure	Reviewer Status	AVS				
	Adherence to Antipsychotic Medications for People with Schizophrenia	Pass & Ongoing	1				
	P4P Measure DY3Q4						
	Antidepressant Medication Management - Effective Acute Phase Treatment	Fail	0				
	P4P Measure DY3Q4						
	Antidepressant Medication Management - Effective Continuation Phase Treatment	Fail	0				
	P4P Measure DY3Q4						
	Cardiovascular Monitoring for People with Cardiovascular Disease and Schizophrenia	Pass & Ongoing	1				
	P4P Measure DY3Q4						
	Diabetes Monitoring for People with Diabetes and Schizophrenia	Fail	0				
	P4P Measure DY3Q4						
	Diabetes Screening for People with Schizophrenia or Bipolar Disease who are Using Antipsychotic Medication	Fail	0				
	P4P Measure DY3Q4						
	Follow-up after hospitalization for Mental Illness - within 30 days	Pass & Ongoing	0.5				
	P4P Measure DY3Q4						
	Follow-up after hospitalization for Mental Illness - within 7 days	Pass & Ongoing	0.5				
	P4P Measure DY3Q4						
	Engagement of Alcohol and Other Drug Dependence Treatment (initiation and 2 visits within 44 days)	Pass & Ongoing	0.5				
	P4P Measure DY3Q4						



New York State Department of Health Delivery System Reform Incentive Payment (DSRIP) Program

Save 8	k Return

	Initiation of Alcohol and Other Drug Dependence Treatment (1 visit within 14 days)	Fail	0	
	P4P Measure DY3Q4			
	Potentially Preventable Emergency Department Visits (for persons with BH diagnosis) ±	Pass & Ongoing	1	
	P4P Measure DY3Q4			
Total				



Print

Achievement Value (AV) Scorecard DY3, Q4 January 1, 2018 - March 31, 2018 (Payment Quarter)

Advocate Community Providers, Inc. - Project 3.b.i

Project Snapshot					
Project Domain Clinical Improvement Projects (Domain 3)					
Project ID	3.b.i				
Project Title	Evidence-based strategies for disease management in high risk/affected populations. (adult only)				

Payment Snapshot	
DY3, Q4 Payment Available	\$ 3,926,374
DY3, Q4 Payment Earned	\$ 3,926,374

	3.b.i Scoresheet								
Domain	Component	Review Status	AVs Available	Net AVs Awarded	Percentage AV	Domain Funding % (DY3)	Domain Funding % (DY3, Q4)	Payment Available (\$)	Net Payment Earned (\$)
	Domain 1 Organizational	Complete	5.00	5.00	100%	40%	40%	1,570,550	
Domain 1	Project Implementation Speed	Complete	1.00	1.00	100%				1,570,550
	Patient Engagement Speed	Complete	1.00	1.00	100%				
	Domain 1 Subtotal		7.00	7.00	100%	40%	40%	1,570,550	1,570,550
Domain 3	Domain 3 Pay for Reporting (P4R)	Complete	8.00	8.00	100%	10%	60%	2,355,825	2,355,825
Domain 3	Domain 3 Pay for Performance (P4P)	Complete	0.00	0.00	N/A	50%	0%	-	-
	Domain 3 Subtotal			8.00	100%	60%	60%	2,355,825	2,355,825
	Total Complete		15.00	15.00	100%	100%	100%	3,926,374	3,926,374

Total Project 3.b.i AVs Awarded: 15 out of 15

Hide Reviewer Comments

	Domain 1 Project Milestones Project 3.b.i										
AV Driving	Project Requirement and Metric/Deliverable		Committed Due Date	Milestone Status	Reviewer Status	AVs Awarded					
	Module 1 - Major risks to implementation and mitigation strategies	Ongoing	N/A	In Process	Pass & Ongoing	N/A					
	Enter Reviewer Comment										



Print

•	Module 2 - Project Implementation Speed	Ongoing	N/A	In Process	
•					

	Domain 1 Project Prescribed Milestones Project 3.b.i								
AV Driving	Project Requirement and Metric/Deliverable		Committed Due Date	Milestone Status	Reviewer Status	AVs Awarded			
	1. Implement program to improve management of cardiovascular disease using evidence-based strategies in the ambulatory and community care setting.	3/31/2018	3/31/2018	Completed	Pass & Complete	0.10			
	Enter Revie	wer Commen	nt						
•	2. Ensure that all PPS safety net providers are actively connected to EHR systems with local health information exchange/RHIO/SHIN-NY and share health information among clinical partners, including direct exchange (secure messaging), alerts and patient record look up, by the end of DY 3.	3/31/2018	3/31/2018	Completed	Pass & Complete	0.10			
	Enter Reviewer Comment								
	3. Ensure that EHR systems used by participating safety net providers meet Meaningful Use and PCMH Level 3 standards and/or APCM by the end of Demonstration Year 3.	3/31/2018	3/31/2018	Completed	Pass & Complete	0.10			
	Enter Reviewer Comment								
	4. Use EHRs or other technical platforms to track all patients engaged in this project.	3/31/2017	3/31/2017	Completed	Pass & Complete	N/A			



Print

	111110									
	Enter Reviewer Comment									
	5. Use the EHR to prompt providers to complete the 5 A's of tobacco control (Ask, Assess, Advise, Assist, and Arrange).	3/31/2018	3/31/2018	Completed	Pass & Complete	0.10				
	Enter Revie	wer Commen	t							
	6. Adopt and follow standardized treatment protocols for hypertension and elevated cholesterol.	3/31/2017	3/31/2017	Completed	Pass & Complete	N/A				
	Enter Revie	wer Commen	t							
•	7. Develop care coordination teams including use of nursing staff, pharmacists, dieticians and community health workers to address lifestyle changes, medication adherence, health literacy issues, and patient self-efficacy and confidence in self-management.	3/31/2017	3/31/2017	Completed	Pass & Complete	N/A				
	Enter Reviewer Comment									
	8. Provide opportunities for follow-up blood pressure checks without a copayment or advanced appointment.	3/31/2018	3/31/2018	Completed	Pass & Complete	0.10				
	Enter Reviewer Comment									
	9. Ensure that all staff involved in measuring and recording blood pressure are using correct measurement techniques and equipment.	3/31/2017	3/31/2017	Completed	Pass & Complete	N/A				
	Enter Reviewer Comment									
	10. Identify patients who have repeated elevated blood pressure readings in the medical record but do not have a diagnosis of hypertension and schedule them for a hypertension visit.	3/31/2018	3/31/2018	Completed	Pass & Complete	0.10				
	Enter Reviewer Comment									
	11. 'Prescribe once-daily regimens or fixed-dose combination pills when appropriate.	3/31/2017	3/31/2017	Completed	Pass & Complete	N/A				



Print

 Print									
Enter Revie	Enter Reviewer Comment								
12. Document patient driven self-management goals in the medical record and review with patients at each visit.	3/31/2018	3/31/2018	Completed	Pass & Complete	0.10				
Enter Revie	wer Commen	nt							
13. Follow up with referrals to community based programs to document participation and behavioral and health status changes.	3/31/2018	3/31/2018	Completed	Pass & Complete	0.10				
Enter Revie	wer Commen	nt							
14. Develop and implement protocols for home blood pressure monitoring with follow up support.	3/31/2017	3/31/2017	Completed	Pass & Complete	N/A				
Enter Revie	wer Commen	nt							
15. Generate lists of patients with hypertension who have not had a recent visit and schedule a follow up visit.	3/31/2017	3/31/2017	Completed	Pass & Complete	N/A				
Enter Reviewer Comment									
16. Facilitate referrals to NYS Smoker's Quitline.	3/31/2017	3/31/2017	Completed	Pass & Complete	N/A				
Enter Reviewer Comment									
17. Perform additional actions including "hot spotting" strategies in high risk neighborhoods, linkages to Health Homes for the highest risk	3/31/2018	3/31/2018	Completed	Pass & Complete	0.10				
Enter Reviewer Comment									
18. Adopt strategies from the Million Hearts Campaign.	3/31/2017	3/31/2017	Completed	Pass & Complete	N/A				
Enter Reviewer Comment									
19. Form agreements with the Medicaid Managed Care organizations serving the affected population to coordinate services under this project.	3/31/2018	3/31/2018	Completed	Pass & Complete	0.10				



Print								
Enter Reviewer Comment								
20. Engage a majority (at least 80%) of primary care providers in this project.	3/31/2017	3/31/2017	Completed	Pass & Complete	N/A			
Enter Reviewer Comment								
Total								

	Domain 3 Pay for Performance and Pay for Reporting								
AV Driving	Measure	Reviewer Status	AVs Awarded						
	Aspirin Use	Pass & Ongoing	0.5						
	P4R Measure DY3Q4								
	Discussion of Risks and Benefits of Aspirin Use	Pass & Ongoing	0.5						
	P4R Measure DY3Q4								
	Controlling High Blood Pressure	Pass & Ongoing	1						
	P4R Measure DY3Q4								
	Flu Shots for Adults Ages 18 – 64	Pass & Ongoing	1						
	P4R Measure DY3Q4								
	Health Literacy	Pass & Ongoing	1						
	P4R Measure DY3Q4								



Print

Time						
Medical Assistance with Smoking and Tobacco Use Cessation - Advised to Quit	Pass & Ongoing	0.3333333				
P4R Measure DY3Q4						
Medical Assistance with Smoking and Tobacco Use Cessation - Discussed Cessation Medication	Pass & Ongoing	0.3333333				
P4R Measure DY3Q4						
Medical Assistance with Smoking and Tobacco Use Cessation - Discussed Cessation Strategies	Pass & Ongoing	0.3333333				
P4R Measure DY3Q4						
Statin Therapy for Patients with Cardiovascular Disease - Received Statin Therapy	Pass & Ongoing	0.5				
P4R Measure DY3Q4						
Statin Therapy for Patients with Cardiovascular Disease - Statin Adherence 80%	Pass & Ongoing	0.5				
P4R Measure DY3Q4						
Prevention Quality Indicator # 8 (Heart Failure) ±	Pass & Ongoing	1				
P4R Measure DY3Q4						
Prevention Quality Indicator # 7 (HTN) ±	Pass & Ongoing	1				
P4R Measure DY3Q4						
Total 8.00						



Print

Achievement Value (AV) Scorecard DY3, Q4 January 1, 2018 - March 31, 2018 (Payment Quarter)

Advocate Community Providers, Inc. - Project 3.c.i

Project Snapshot							
Project Domain Clinical Improvement Projects (Domain 3)							
Project ID	3.c.i						
Project Title	Evidence-based strategies for disease management in high risk/affected populations. (adult only)						

Payment Snapshot	
DY3, Q4 Payment Available	\$ 4,053,696
DY3, Q4 Payment Earned	\$ 4,053,696

	3.c.i Scoresheet													
Domain	Component	Review Status	AVs Available	Net AVs Awarded	Percentage AV	Domain Funding % (DY3)	Domain Funding % (DY3, Q4)	Payment Available (\$)	Net Payment Earned (\$)					
	Domain 1 Organizational	Complete	5.00	5.00	100%	40%								
Domain 1	Project Implementation Speed	Complete	1.00	1.00	100%		40%	1,621,479	1,621,479					
	Patient Engagement Speed	Complete	1.00	1.00	100%									
	Domain 1 Subtotal		7.00	7.00	100%	40%	40%	1,621,479	1,621,479					
Domain 3	Domain 3 Pay for Reporting (P4R)	Complete	6.00	6.00	100%	10%	60%	2,432,218	2,432,218					
Domain 5	Domain 3 Pay for Performance (P4P)	Complete	0.00	0.00	N/A	50%	0%	-	-					
	Domain 3 Subtotal		6.00	6.00	100%	60%	60%	2,432,218	2,432,218					
	Total Complete		13.00	13.00	100%	100%	100%	4,053,696	4,053,696					

Total Project 3.c.i AVs Awarded: 13 out of 13

Hide Reviewer Comments

	Domain 1 Project Milestones Project 3.c.i										
AV Driving	Project Requirement and Metric/Deliverable Required Due Date Due Date Status Required Due Date Status		Reviewer Status	AVs Awarded							
	Module 1 - Major risks to implementation and mitigation strategies	Ongoing	N/A	In Process	Pass & Ongoing	N/A					
	Enter Reviewer Comment										



Print

	Module 2 - Project Implementation Speed	Ongoing	N/A	In Process	Pass & Ongoing	1.00	
	Enter Reviewer Comment						
	Module 3 - Patient Engagement Speed	Ongoing	N/A	In Process	Pass & Ongoing	1	
	Enter Reviewer Comment						
	Total						

	Domain 1 Project Prescribed Milestones P	roject 3.c.i							
AV Driving	Project Requirement and Metric/Deliverable	Committed Due Date	Milestone Status	Reviewer Status	AVs Awarded				
	1. Implement evidence-based best practices for disease management, specific to diabetes, in community and ambulatory care settings.	3/31/2018	Completed	Pass & Complete	0.33				
	Enter Reviewer Comment								
	2. Engage at least 80% of primary care providers within the PPS in the implementation of disease management evidence-based best practices.	3/31/2017	Completed	Pass & Complete	N/A				
	Enter Reviewer Commer	it							
•	3. Develop care coordination teams (including diabetes educators, nursing staff, behavioral health providers, pharmacy, community health workers, and Health Home care managers) to improve health literacy, patient self-efficacy, and patient self-management.	3/31/2017	Completed	Pass & Complete	N/A				
	Enter Reviewer Commer	nt							
	4. Develop "hot spotting" strategies, in concert with Health Homes, to implement programs such as the Stanford Model for chronic diseases in high risk neighborhoods.	3/31/2017	Completed	Pass & Complete	N/A				
	Enter Reviewer Comment								



Print

5. Ensure coordination with the Medicaid Managed Care organizations serving the target population.	3/31/2018	Completed	Pass & Complete	0.33		
Enter Reviewer Comment						
6. Use EHRs or other technical platforms to track all patients engaged in this project.	3/31/2017	Completed	Pass & Complete	N/A		
Enter Reviewer Comment						
7. Meet Meaningful Use and PCMH Level 3 standards and/or APCM by the end of Demonstration Year 3 for EHR systems used by participating safety net providers.	3/31/2018	Completed	Pass & Complete	0.33		
Enter Reviewer Comment						
Total						

	Domain 3 Pay for Performance and Pay for Reporting						
AV Driving	Measure	Reviewer Status	AVs Awarded				
	Comprehensive Diabetes Care: Hemoglobin A1c (HbA1c) Poor Control (>9.0%) ±	Pass & Ongoing	1				
	P4R Measure DY3Q4						
	Comprehensive Diabetes screening – All Four Tests (HbA1c, lipid profile, dilated eye exam, nephropathy monitor)	Pass & Ongoing	1				
	P4R Measure DY3Q4						
	Flu Shots for Adults Ages 18 – 64	Pass & Ongoing	1				
	P4R Measure DY3Q4						
	Health Literacy (QHL13, 14, and 16)	Pass & Ongoing	1				



	Print Advocate Community Providers, Inc Pro							
	P4R Measure DY3Q4							
	Medical Assistance with Smoking and Tobacco Use Cessation - Advised to Quit	Pass & Ongoing	0.3333333					
	P4R Measure DY3Q4							
	Medical Assistance with Smoking and Tobacco Use Cessation - Discussed Cessation Medication	Pass & Ongoing	0.3333333					
	P4R Measure DY3Q4							
	Medical Assistance with Smoking and Tobacco Use Cessation - Discussed Cessation Strategies	Pass & Ongoing	0.3333333					
	P4R Measure DY3Q4							
	Prevention Quality Indicator # 1 (DM Short term complication) ±	Pass & Ongoing	1					
	P4R Measure DY3Q4							
Total 6.								



Print

Achievement Value (AV) Scorecard DY3, Q4 January 1, 2018 - March 31, 2018 (Payment Quarter)

Advocate Community Providers, Inc. - Project 3.d.iii

	Project Snapshot							
Project Domain	Clinical Improvement Projects (Domain 3)							
Project ID	3.d.iii							
Project Title	Implementation of evidence-based medicine guidelines for asthma management							

Payment Snapshot	
DY3, Q4 Payment Available	\$ 4,142,764
DY3, Q4 Payment Earned	\$ 1,795,198

	3.d.iii Scoresheet										
Domain	Component	Review Status	AVs Available	Net AVs Awarded	Percentage AV	Domain Funding % (DY3)	Domain Funding % (DY3, Q4)	Payment Available (\$)	Net Payment Earned (\$)		
	Domain 1 Organizational	Complete	5.00	5.00	100%	40%					
Domain 1	Project Implementation Speed	N/A	0.00	0.00	0%		% 40%	1,657,106	1,380,921		
	Patient Engagement Speed	Complete	1.00	0.00	0%						
	Domain 1 Subtotal		6.00	5.00	83%	40%	40%	1,657,106	1,380,921		
Domain 3	Domain 3 Pay for Reporting (P4R)	Complete	4.00	4.00	100%	10%	10%	414,276	414,276		
Domain 5	Domain 3 Pay for Performance (P4P)	Complete	2.00	0.00	0%	50%	50%	2,071,382	-		
	Domain 3 Subtotal		6.00	4.00	67%	60%	60%	2,485,659	414,276		
	Total Complete		12.00	9.00	75%	100%	100%	4,142,764	1,795,198		

Total Project 3.d.iii AVs Awarded: 9 out of 12

Hide Reviewer Comments

	Domain 1 Project Milestones Project 3.d.iii								
AV Driving	Project Requirement and Metric/Deliverable	Required Due Date	Committed Due Date	Milestone Status	Reviewer Status	AVs Awarded			
	Module 1 - Major risks to implementation and mitigation strategies	Ongoing	N/A	In Process	Pass & Ongoing	N/A			
	Enter Reviewer Comment								



Print

	Module 2 - Project Implementation Speed	Ongoing	N/A	In Process	Pass & Ongoing	0.00	
	Enter Reviewer Comment						
•	Module 3 - Patient Engagement Speed	Ongoing	N/A	In Process	Fail	0	
	Enter Reviewer Comment						
	Total						

	Domain 1 Project Prescribed Milestones Project 3.d.iii							
AV Driving	Project Requirement and Metric/Deliverable	Required Due Date	Committed Due Date	Milestone Status	Reviewer Status	AVs Awarded		
	1. Implement evidence-based asthma management guidelines between primary care practitioners, specialists, and community-based asthma programs (e.g., NYS Regional Asthma Coalitions) to ensure a regional population based approach to asthma management.	3/31/2017	3/31/2017	Completed	Pass & Complete	N/A		
	Enter Reviewer Comment							
	 Establish agreements to adhere to national guidelines for asthma management and protocols for access to asthma specialists, including EHR-HIE connectivity and telemedicine. 	3/31/2017	3/31/2017	Completed	Pass & Complete	N/A		
	Enter Reviewer Comment							
	3. Deliver educational activities addressing asthma management to participating primary care providers.	3/31/2017	3/31/2017	Completed	Pass & Complete	N/A		
	Enter Reviewer Comment							
	4. Ensure coordination with the Medicaid Managed Care organizations and Health Homes serving the affected population.	3/31/2017	3/31/2017	Completed	Pass & Complete	N/A		



PIIIIL								
Enter Reviewer Comment								
5. Use EHRs or other technical platforms to track all patients engaged in this project.	3/31/2017	3/31/2017	Completed	Pass & Complete	N/A			
Enter Reviewer Comment								
Total								

Domain 3 Pay for Reporting								
AV Driving	Measure	Reviewer Status	AVs Awarded					
	Asthma Medication Ratio (5 – 64 Years)	Pass & Ongoing	1					
	P4R Measure DY3Q4							
	Medication Management for People with Asthma (5 - 64 years) - 50% of Treatment days covered	Pass & Ongoing	0.5					
	P4R Measure DY3Q4							
	Medication Management for People with Asthma (5 - 64 years) - 75% of Treatment days covered	Pass & Ongoing	0.5					
	P4R Measure DY3Q4							
	Pediatric Quality Indicator # 14 Pediatric Asthma ±	Pass & Ongoing	1					
	P4R Measure DY3Q4							
	Prevention Quality Indicator # 15 Younger Adult Asthma ±	Pass & Ongoing	1					
	P4R Measure DY3Q4							
Total 4.00								



New York State Department of Health Delivery System Reform Incentive Payment (DSRIP) Program

Save & Return

Print

Domain 3 Pay for Performance							
AV Driving	Measure	Reviewer Status	Avardad				
	Asthma Medication Ratio (5 – 64 Years)	Fail	0				
	P4P Measure DY3Q4						
	Medication Management for People with Asthma (5 - 64 years) - 50% of Treatment days covered	Fail	0				
	P4P Measure DY3Q4						
	Medication Management for People with Asthma (5 - 64 years) - 75% of Treatment days covered	Fail	0				
	P4P Measure DY3Q4						
	Total						



Print

Achievement Value (AV) Scorecard DY3, Q4 January 1, 2018 - March 31, 2018 (Payment Quarter)

Advocate Community Providers, Inc. - Project 4.b.i

Project Snapshot						
Project Domain	Domain 4: Population-wide Projects: New York's					
Project ID 4.b.i						
	Promote Tobacco Use Cessation, especially among					
Project Title	low SES populations and those with poor mental					
	health					

Payment Snapshot	
DY3, Q4 Payment Available	\$ 3,222,243
DY3, Q4 Payment Earned	\$ 3,222,243

	4.b.i Scoresheet								
Domain	Component	Review Status	AVs Available	Net AVs Awarded	Percentage AV	Domain Funding % (DY3)	Domain Funding % (DY3, Q4)	Payment Available (\$)	Net Payment Earned (\$)
	Domain 1 Organizational	Complete	5.00	5.00	100%				
Domain 1	Project Implementation Speed	N/A	0.00	0.00	0%	40%	40%	1,288,897	1,288,897
	Patient Engagement Speed	N/A	0.00	0.00	0%				
	Domain 1 Subtotal		5.00	5.00	100%	40%	40%	1,288,897	1,288,897
Domain 4	Domain 4 Pay for Reporting (P4R)	Complete	17.00	17.00	100%	60%	60%	1,933,346	1,933,346
Domain 4	Domain 4 Pay for Performance (P4P)	N/A	N/A	N/A	N/A	0%	0%	-	-
	Domain 4 Subtotal			17.00	100%	60%	60%	1,933,346	1,933,346
	Total Complete			22.00	100%	100%	100%	3,222,243	3,222,243

Total Project 4.b.i AVs Awarded: 22 out of 22

Hide Reviewer Comments

	Domain 4 Pay for Performance and Pay for Reporting						
AV Driving	Measure	Reviewer Status	AVs Awarded				
	Percentage of premature death (before age 65 years)	Pass & Ongoing	1				
	Enter Reviewer Comment						



Print

Percentage of premature death (before age 65 years) – Ratio of Black non-Hispanics to White non-Hispanics	Pass & Ongoing	1
Enter Reviewer Comment		
Percentage of premature death (before age 65 years) – Ratio of Hispanics to White non-Hispanics	Pass & Ongoing	1
Enter Reviewer Comment		
Age-adjusted preventable hospitalizations rate per 10,000 - Aged 18+ years	Pass & Ongoing	1
Enter Reviewer Comment		
Age-adjusted preventable hospitalizations rate per 10,000 - Aged 18+ years – Ratio of Black non-Hispanics to White non-Hispanics	Pass & Ongoing	1
Enter Reviewer Comment		•
Age-adjusted preventable hospitalizations rate per 10,000 - Aged 18+ years – Ratio of Hispanics to White non-Hispanics	Pass & Ongoing	1
Enter Reviewer Comment		
Percentage of adults with health insurance - Aged 18- 64 years	Pass & Ongoing	1
Enter Reviewer Comment		•
Age-adjusted percentage of adults who have a regular health care provider - Aged 18+ years	Pass & Ongoing	1
Enter Reviewer Comment		
Percentage of adults who are obese	Pass & Ongoing	1
Enter Reviewer Comment		



Print

Percentage of children and adolescents who are obese	Pass & Ongoing	1
Enter Reviewer Comment		
Percentage of cigarette smoking among adults	Pass & Ongoing	1
Enter Reviewer Comment		
Percentage of adults who receive a colorectal cancer screening based on the most recent guidelines - Aged 50-75 years	Pass & Ongoing	1
Enter Reviewer Comment		
Asthma emergency department visit rate per 10,000	Pass & Ongoing	1
Enter Reviewer Comment		
Asthma emergency department visit rate per 10,000 - Aged 0-4 years	Pass & Ongoing	1
Enter Reviewer Comment		
Age-adjusted heart attack hospitalization rate per 10,000	Pass & Ongoing	1
Enter Reviewer Comment		
Rate of hospitalizations for short-term complications of diabetes per 10,000 - Aged 6- 17 years	Pass & Ongoing	1
Enter Reviewer Comment		
Rate of hospitalizations for short-term complications of diabetes per 10,000 – Aged 18+ years	Pass & Ongoing	1
Enter Reviewer Comment		



New York State Department of Health Delivery System Reform Incentive Payment (DSRIP) Program

Save & Return

Achievement Value (AV) Scorecard DY3, Q4 January 1, 2018 - March 31, 2018 (Payment Quarter)

Advocate Community Providers, Inc. - Project 4.b.i

Print



Print

Achievement Value (AV) Scorecard DY3, Q4 January 1, 2018 - March 31, 2018 (Payment Quarter)

Advocate Community Providers, Inc. - Project 4.b.ii

	Project Snapshot					
Project Domain	Domain 4: Population-wide Projects: New York's					
Project ID 4.b.ii						
	Increase Access to High Quality Chronic Disease					
Project Title	Preventive Care and Management in Both Clinical					
	and Community Settings					


Payment Snapshot	
DY3, Q4 Payment Available	\$ 2,381,658
DY3, Q4 Payment Earned	\$ 2,381,658

	4.b.ii Scoresheet								
Domain	Component	Review Status	AVs Available	Net AVs Awarded	Percentage AV	Domain Funding % (DY3)	Domain Funding % (DY3, Q4)	Payment Available (\$)	Net Payment Earned (\$)
	Domain 1 Organizational	Complete	5.00	5.00	100%				
Domain 1	Project Implementation Speed	N/A	0.00	0.00	0%	40%	.0% 40%	952,663	952,663
	Patient Engagement Speed	N/A	0.00	0.00	0%				
	Domain 1 Subtotal		5.00	5.00	100%	40%	40%	952,663	952,663
Domain 4	Domain 4 Pay for Reporting (P4R)	Complete	17.00	17.00	100%	60%	60%	1,428,995	1,428,995
Domain 4	Domain 4 Pay for Performance (P4P)	N/A	N/A	N/A	N/A	0%	0%	-	-
	Domain 4 Subtotal			17.00	100%	60%	60%	1,428,995	1,428,995
	Total Complete			22.00	100%	100%	100%	2,381,658	2,381,658

Total Project 4.b.ii AVs Awarded: 22 out of 22

Hide Reviewer Comments


	Domain 4 Pay for Performance and Pay for Reporting						
AV Driving	Measure	Reviewer Status	AVs Awarded				
	Percentage of premature death (before age 65 years)	Pass & Ongoing	1				
	Enter Reviewer Comment						





Print

•	Percentage of premature death (before age 65 years) – Ratio of Black non-Hispanics to White non-Hispanics	Pass & Ongoing	1
	Enter Reviewer Comment		
	Percentage of premature death (before age 65 years) – Ratio of Hispanics to White non-Hispanics	Pass & Ongoing	1
	Enter Reviewer Comment		
	Age-adjusted preventable hospitalizations rate per 10,000 - Aged 18+ years	Pass & Ongoing	1
	Enter Reviewer Comment		
	Age-adjusted preventable hospitalizations rate per 10,000 - Aged 18+ years – Ratio of Black non-Hispanics to White non-Hispanics	Pass & Ongoing	1
	Enter Reviewer Comment		
	Age-adjusted preventable hospitalizations rate per 10,000 - Aged 18+ years – Ratio of Hispanics to White non-Hispanics	Pass & Ongoing	1
	Enter Reviewer Comment		
•	Percentage of adults with health insurance - Aged 18- 64 years	Pass & Ongoing	1
	Enter Reviewer Comment		
	Age-adjusted percentage of adults who have a regular health care provider - Aged 18+ years	Pass & Ongoing	1
	Enter Reviewer Comment		
•	Percentage of adults who are obese	Pass & Ongoing	1
	Enter Reviewer Comment		





Print

•	Percentage of children and adolescents who are obese	Pass & Ongoing	1
	Enter Reviewer Comment		
•	Percentage of cigarette smoking among adults	Pass & Ongoing	1
	Enter Reviewer Comment		
	Percentage of adults who receive a colorectal cancer screening based on the most recent guidelines - Aged 50-75 years	Pass & Ongoing	1
	Enter Reviewer Comment		
	Asthma emergency department visit rate per 10,000	Pass & Ongoing	1
	Enter Reviewer Comment		
	Asthma emergency department visit rate per 10,000 - Aged 0-4 years	Pass & Ongoing	1
	Enter Reviewer Comment		
•	Age-adjusted heart attack hospitalization rate per 10,000	Pass & Ongoing	1
	Enter Reviewer Comment		
•	Rate of hospitalizations for short-term complications of diabetes per 10,000 - Aged 6- 17 years	Pass & Ongoing	1
	Enter Reviewer Comment		
•	Rate of hospitalizations for short-term complications of diabetes per 10,000 – Aged 18+ years	Pass & Ongoing	1
	Enter Reviewer Comment		



New York State Department of Health Delivery System Reform Incentive Payment (DSRIP) Program

Save & Return

Achievement Value (AV) Scorecard DY3, Q4 January 1, 2018 - March 31, 2018 (Payment Quarter)

Advocate Community Providers, Inc. - Project 4.b.ii

Print

Total 17.00