

Achievement Value (AV) Scorecard NYU Langone Brooklyn PPS

	General Instructions							
Step	Description/Link	Image						
1. Enable Content	Click "Enable Content" at the top of the screen to enable macros.	SECURITY WARNING Macros have been disabled. Enable Content						
2. Review AV Scorecard Overview	The AV scorecard Overview is a summary of the report	Click to Access AV Scorecard Overview						

	Functionality	
Step	Description/Link	Image
1. Print	All tabs include a print button in the upper left hand corner. The AV Scorecard Overview tab also includes a "Print All" button which will print all relevany reports.	Print All
	The AV Scorecard Overview tab is the landing page from which detailed project reports can be viewed. From the AV Scorecard Overview" click the relevant project button to access the project tab. From the project tab click "Save and Return" to access the AV Scorecard Overview	Project Link (click on the purple fish below to access each look/dust project report) Domant Longenizational (All Projects) All Adjustments (Column 1) 2.2.1 2.2.5 2.2.5 2.2.7 2.2.7
3. Show or Hide reviewer comments	Each project tab includes a Show/Hide Reviewer Comments button on the left hand side of the screen. Click "Show Reviewer Comments" to show comments and "Hide Reviewer Comments" to hide comments.	Hide Reviewer Comments



Print Summary

Print All

Achievement Value (AV) Scorecard
NYU Langone Brooklyn PPS

	PPS Information
Quarter	DY3, Q4 January 1, 2018 - March 31, 2018 (Payment Quarter)
PPS	NYU Langone Brooklyn PPS
PPS Number	32

A	Achievement Value (AV) Scorecard Summary								
Project Link (click on the purple link below to access		AV [Data		Payme	ent Data			
each individual project report)	AVs Available	AVs Awarded	AV Adjustment	Net AVs Awarded	DY3, Q4 Payment Available	DY3, Q4 Payment Earned			
Domain I Organizational (All Projects)	5.00	5.00	0.00	5.00	_	nds are embedded oject's payment			
2.a.i	29.00	25.92	0.00	25.92	\$ 2,599,079	\$ 1,964,952			
2.b.iii	30.00	26.92	0.00	26.92	\$ 1,854,773	\$ 1,406,168			
2.b.ix	29.00	26.25	0.00	26.25	\$ 1,666,911	\$ 1,284,911			
2.c.i	29.00	26.25	0.00	26.25	\$ 1,746,225	\$ 1,346,048			
3.a.i	15.50	12.90	0.00	12.90	\$ 1,143,033	\$ 927,992			
3.c.i	13.00	12.67	0.00	12.67	\$ 858,969	\$ 842,608			
3.d.ii	15.00	10.00	0.00	10.00	\$ 889,282	\$ 393,825			
4.b.i	22.00	22.00	0.00	22.00	\$ 765,869	\$ 765,869			
4.c.ii	16.00	16.00	0.00	16.00	\$ 632,855	\$ 632,855			




Print Summary

Print All

Achievement Value (AV) Scorecard
NYU Langone Brooklyn PPS

AV Adjustments (Column F)





Save & Return

Print

Do	omain I Organizati	onal Scoresheet				
Domain I Organizational	Review Status	AVs Available	AVs Awarded	Adjustments	Net AVs	AV Percentage
Workforce Strategy	Complete	1.00	1.00	0.00	1.00	100%
Section 01 - Budget	Complete	1.00	1.00	0.00	1.00	100%
Section 02 - Governance	Complete	1.00	1.00	0.00	1.00	100%
Section 03 - Financial Sustainability	Complete	1.00	1.00	0.00	1.00	100%
Section 04 - Cultural Competency & Health Literacy	Complete	1.00	1.00	0.00	1.00	100%
Section 05 - IT Systems and Processes	Complete	N/A	N/A	N/A	N/A	N/A
Section 06 - Performance Reporting	Complete	N/A	N/A	N/A	N/A	N/A
Section 07 - Practitioner Engagement	Complete	N/A	N/A	N/A	N/A	N/A
Section 08 - Population Health Management	Complete	N/A	N/A	N/A	N/A	N/A
Section 09 - Clinical Integration	Complete	N/A	N/A	N/A	N/A	N/A
Section 10 - General Project Reporting	Complete	N/A	N/A	N/A	N/A	N/A

	Workforce Strategy						
Workforce Strategy	egy	Workforce Strategy Spending (Baseline)	Ongoing	N/A	Completed		
Budget Updates							



4. Produce a compensation and benefit analysis, covering impacts on both retrained and redeployed staff, as well as new hires, particularly focusing on full and partial placements 5. Develop training strategy 9/30/2016 N/A Completed Pass & Complete Pass & Complete							
for achieving defined target workforce 3. Perform detailed gap analysis between current state assessment of workforce and projected future state 4. Produce a compensation and benefit analysis, covering impacts on both retrained and redeployed staff, as well as new hires, particularly focusing on full and partial placements 5. Develop training strategy 9/30/2016 N/A N/A In Process Pass & Ongoing A. Produce a compensation and benefit analysis, covering impacts on both retrained and redeployed staff, as well as new hires, particularly focusing on full and partial placements 5. Develop training strategy 9/30/2016 N/A Completed Pass & Complete				N/A	N/A	In Process	Pass & Ongoing
current state assessment of workforce and projected future state dates on AV- (ving) 4. Produce a compensation and benefit analysis, covering impacts on both retrained and redeployed staff, as well as new hires, particularly focusing on full and partial placements 5. Develop training strategy 9/30/2016 N/A N/A N/A In Process Pass & Ongoing N/A Completed Pass & Complete Pass & Complete Pass & Complete		•		N/A	N/A	In Process	Pass & Ongoing
4. Produce a compensation and benefit analysis, covering impacts on both retrained and redeployed staff, as well as new hires, particularly focusing on full and partial placements 5. Develop training strategy 9/30/2016 N/A Completed Pass & Complete Pass & Complete	orkforce	•	current state assessment of workforce and	N/A	N/A	In Process	Pass & Ongoing
5. Develop training strategy 9/30/2016 N/A Completed Pass & Complete	dget odates on AV- iving)		analysis, covering impacts on both retrained and redeployed staff, as well as	6/30/2016	N/A	Completed	Pass & Complete
	_		partial placements				
Major Risks to Implementation & Risk				9/30/2016	N/A	Completed	Pass & Complete



		Major Dependencies on Organizational Workstreams	N/A	N/A	In Process	
Additional		Roles and Responsibilities	N/A	N/A	In Process	
Workforce Strategy Topic Areas		Key Stakeholders	N/A	N/A	In Process	N/A
		IT Expectations	N/A	N/A	In Process	
		Dragrass Danasting	NI/A	N/A	In Dragge	
	•	Progress Reporting	N/A	N/A	In Process	
			Total			1

			Section 01 -	Budget			
Process Measure	AV Driving	Milestone	Required Due Date	Committed Due Date	Milestone Status	Reviewer Status	AV Awarded
		Module 1.1 - PPS Budget Report (Baseline)	Ongoing	N/A	Completed	Pass & Complete	
		Module 1.2 - PPS Budget Report (Quarterly	Ongoing	N/A	In Process	Pass & Ongoing	



Save & Return Achievement Value (AV) Scorecard DY3, Q4 January 1, 2018 - March 31, 2018 (Payment NYU Langone Brooklyn PPS - Domain 1 Organizational AVs Print Quarterly Project Reports, Module 1.3 - PPS Flow of Funds (Baseline) Ongoing N/A Completed Project 1 **Budget** and Flow of N/A Quarterly Progress Reports N/A In Process

			Section 02 - Go	vernance		
		Finalize governance structure and sub- committee structure	9/30/2015	N/A	Completed	
					,	
Governance Structure	_	Establish a clinical governance structure, including clinical quality committees for each DSRIP project	12/31/2015	N/A	Completed	
Updates						
		3. Finalize bylaws and policies or Committee Guidelines where applicable	9/30/2015	N/A	Completed	



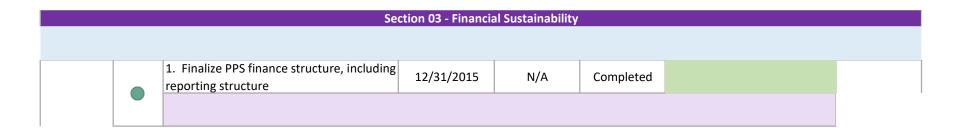
Governance Process		Establish governance structure reporting and monitoring processes	12/31/2015	N/A	Completed	Pass & Complete	
Update							
	•	5. Finalize community engagement plan, including communications with the public and non-provider organizations (e.g. schools, churches, homeless services,	3/31/2016	N/A	Completed	Pass & Complete	
		6. Finalize partnership agreements or contracts with CBOs	N/A	N/A	Completed	Pass & Complete	
Additional –							
Governance Milestones non AV-	•	7. Finalize agency coordination plan aimed at engaging appropriate public sector agencies at state and local levels (e.g. local departments of health and	N/A	N/A	Completed	Pass & Complete	
driving)							
		8. Finalize workforce communication and engagement plan	6/30/2016	N/A	Completed	Pass & Complete	
		9. Inclusion of CBOs in PPS Implementation	N/A	N/A	Completed	Pass & Complete	
		Major Risks to Implementation & Risk Mitigation Strategies	N/A	N/A	In Process	Pass & Ongoing	



Save & Return

Print

	Major Dependencies on Organizational Workstreams	N/A	N/A	In Process	
	Roles and Responsibilities	N/A	N/A	In Process	
Additional Governance -		I			IN/A
Topic Areas	Key Stakeholders	N/A	N/A	In Process	
		ı			
	IT Expectations	N/A	N/A	In Process	
		ı			
	Progress Reporting	N/A	N/A	In Process	





	2. Perform network financial health current state assessment and develop financial sustainability strategy to address key issues.	3/31/2016	N/A	Completed	Pass & Complete
Financial					
Stability Update	3. Finalize Compliance Plan consistent with New York State Social Services Law 363-d	12/31/2015	N/A	Completed	Pass & Complete
	4. Develop a Value Based Needs Assessment "VNA"	3/31/2017	N/A	Completed	Pass & Complete
	Major Risks to Implementation & Risk Mitigation Strategies	N/A	N/A	In Process	Pass & Ongoing
	Major Dependencies on Organizational Workstreams	N/A	N/A	In Process	Pass & Ongoing
	Roles and Responsibilities	N/A	N/A	In Process	Pass & Ongoing
Additional Financial					
Stability Topic Areas	Key Stakeholders	N/A	N/A	In Process	Pass & Ongoing
				-	

1



Save & Return Print

	•	IT Expectations	N/A	N/A	In Process	Pass & Ongoing
		Progress Reporting	N/A	N/A	In Process	Pass & Ongoing
			Total			

	Section 04 - Cultural Competency & Health Literacy								
Process Measure	AV Driving	Milestone	Required Due Date	Committed Due Date	Milestone Status	Reviewer Status	AV Awarded		
		Finalize cultural competency / health literacy strategy.	12/31/2015	N/A	Completed	Pass & Complete			
Cultural									
Competency /Health Literacy		2. Develop a training strategy focused on addressing the drivers of health disparities (beyond the availability of language-appropriate material).	6/30/2016	N/A	Completed	Pass & Complete	1		
		Major Risks to Implementation & Risk Mitigation Strategies	N/A	N/A	In Process	Pass & Ongoing			
		Major Dependencies on Organizational Workstreams	N/A	N/A	In Process	Pass & Ongoing			



						T
Additional		Roles and Responsibilities	N/A	N/A	In Process	
Cultural Competency /Health Literacy						
	•	Key Stakeholders	N/A	N/A	In Process	111/7
Topic Areas						
		IT Expectations	N/A	N/A	In Process	
		Progress Reporting	N/A	N/A	In Process	

	Section 05 - IT Systems and Processes								
•	1. Perform current state assessment of IT capabilities across network, identifying any critical gaps, including readiness for data sharing and the implementation of interoperable IT platform(s).	3/31/2016	N/A	Complete					
	Develop an IT Change Management Strategy.	6/30/2016	N/A	Complete					



Save & Return

Print

IT Systems						
IT Systems and Processes	•	3. Develop roadmap to achieving clinical data sharing and interoperable systems across PPS network	3/31/2017	N/A	Complete	Pass & Complete
		4. Develop a specific plan for engaging attributed members in Qualifying Entities	3/31/2017	N/A	Complete	Pass & Complete
		5. Develop a data security and confidentiality plan.	6/30/2016	N/A	Complete	Pass & Complete
		Major Risks to Implementation & Risk Mitigation Strategies	N/A	N/A	In Process	Pass & Ongoing
		Major Dependencies on Organizational Workstreams	N/A	N/A	In Process	Pass & Ongoing
Additional IT Systems and		Roles and Responsibilities	N/A	N/A	In Process	Pass & Ongoing
Processes Topic Areas						
		Key Stakeholders	N/A	N/A	In Process	Pass & Ongoing



Save & Return

Prii	nt					
	Progress Reporting	N/A	N/A	In Process	Pass & Ongoing	
		Total				

		Sec	ction 06 - Perforn	nance Reporting			
Process Measure	AV Driving	Milestone	Required Due Date	Committed Due Date	Milestone Status	Reviewer Status	AV Awarded
	•	Establish reporting structure for PPS-wide performance reporting and communication.	3/31/2017	N/A	Completed	Pass & Complete	N/A
Performanc e Reporting	•	2. Develop training program for organizations and individuals throughout the network, focused on clinical quality and performance reporting.	N/A	N/A	In Process	Pass & Ongoing	N/A
		Major Risks to Implementation & Risk Mitigation Strategies	N/A	N/A	In Process	Pass & Ongoing	
		Major Dependencies on Organizational Workstreams	N/A	N/A	In Process	Pass & Ongoing	
		Roles and Responsibilities	N/A	N/A	In Process	Pass & Ongoing	



Save & Return

į.	Print				NYU Langone	e Brooklyn PPS - Domain 1 Orgo	anizational AV
Additional Performanc							N/A
e Reporting Topic Areas		Key Stakeholders	N/A	N/A	In Process	Pass & Ongoing	IN/A
		IT Expectations	N/A	N/A	In Process	Pass & Ongoing	
		Progress Reporting	N/A	N/A	In Process	Pass & Ongoing	
			Total				0

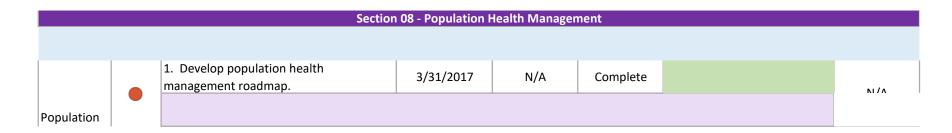
	Section 07 - Practitioner Engagement									
Process Measure	AV Driving	Milestone	Required Due Date	Committed Due Date	Milestone Status	Reviewer Status	AV Awarded			
Practitioner Engagement	•	1. Develop Practitioners communication and engagement plan.	12/31/2016	N/A	Completed	Pass & Complete				
	•	2. Develop training / education plan targeting practioners and other professional groups, designed to educate them about the DSRIP program and your PPS-specific quality improvement agenda.	N/A	N/A	In Process	Pass & Ongoing	N/A			
		Major Risks to Implementation & Risk Mitigation Strategies	N/A	N/A	In Process	Pass & Ongoing				



Save & Return

Print

	Major Dependencies on Organizational Workstreams	N/A	N/A	In Process	
Additional					
	Roles and Responsibilities	N/A	N/A	In Process	
Practitioner					
Engagement Topic Areas	Key Stakeholders	N/A	N/A	In Process	
-					
_	IT Expectations	N/A	N/A	In Process	
	Progress Reporting	N/A	N/A	In Process	



Save & Return Print

Health		2. Finalize PPS-wide bed reduction plan.	N/A	N/A	In Process	NI/A
		Major Risks to Implementation & Risk Mitigation Strategies	N/A	N/A	In Process	
		Major Dependencies on Organizational Workstreams	N/A	N/A	In Process	
		Roles and Responsibilities	N/A	N/A	In Process	
Additional Population						IN/ CA
Health Topic Areas		Key Stakeholders	N/A	N/A	In Process	NA
		IT Expectations	N/A	N/A	In Process	
		Progress Reporting	N/A	N/A	In Process	



Process Measure	AV Driving	Milestone	Required Due Date	Committed Due Date	Milestone Status	Reviewer Status	AV Awarded
		1. Perform a clinical integration 'needs assessment'.	3/31/2017	N/A	Completed	Pass & Complete	NI/A
Clinical							
Integration		2. Develop a Clinical Integration strategy.	N/A	N/A	In Process	Pass & Ongoing	NI/A
		Major Risks to Implementation & Risk Mitigation Strategies	N/A	N/A	In Process	Pass & Ongoing	
	•	Major Dependencies on Organizational Workstreams	N/A	N/A	In Process	Pass & Ongoing	
		Roles and Responsibilities	N/A	N/A	In Process	Pass & Ongoing	
Additional Clinical							13/75
Integration Topic Areas		Key Stakeholders	N/A	N/A	In Process	Pass & Ongoing	
		IT Expectations	N/A	N/A	In Process	Pass & Ongoing	
		Progress Reporting	N/A	N/A	In Process	Pass & Ongoing	



Save & Return		Achievement Value (AV) Scorecard DY3, Q4 January 1, 2018 - March 31, 201				
	Print	NYU Langone Brooklyn PPS - Domain 1 Orga	ınizational AVs			
		Total	0			



Save & Return

Print

Achievement Value (AV) Scorecard DY3, Q4 January 1, 2018 - March 31, 2018 (Payment Quarter)

NYU Langone Brooklyn PPS AV Adjustments

AV Adjustment Scoresheet								
	AVs Per	Per Total Total AVs Total AVs Awarded Adjusted		Total AVs Awarded		Net A	Net AVs Awarded	
Adjustment	Project	Projects	Available	Net	Percentage	Aujusteu AVs	Net	Percentage AV
		Selected	Available	Awarded	AV	Avs	Awarded	reiteillage Av
Organizational Adjustments (applied to all projects)	5.00	9.00	45.00	45.00	100%	0.00	45.00	100%
Project Adjustments (applied to one project only)	Various	9.00	153.50	133.90	87%	0.00	133.90	87%
Total			198.50	178.90	90%	0.00	178.90	90%

Hide Reviewer Comments

□ Organizational

☐ Project Adjustments

No AV Adjustments



Please note that there are no AV adjustments for NYU Langone Brooklyn PPS in DY2, Q1



Save & Return

Print

Achievement Value (AV) Scorecard DY3, Q4 January 1, 2018 - March 31, 2018 (Payment Quarter)

NYU Langone Brooklyn PPS - Project 2.a.i

Project Snapshot	
	DY3, Q4 Payr
	DY3, Q4 Payr DY3, Q4 Payr

Payment Snapshot	
DY3, Q4 Payment Available	\$ 2,599,079
DY3, Q4 Payment Earned	\$ 1,964,952

Domain	Component	Review Status	AVs Available	Net AVs Awarded	Percentage AV	Domain Funding % (DY3)	Domain Funding % (DY3, Q4)	Payment Available (\$)	Net Payment Earned (\$)	
	Domain 1 Organizational	Complete	5.00	5.00	100%					
Domain 1	Project Implementation Speed	Complete	1.00	0.67	67%	40%	27%	693,088	654,583	
	Patient Engagement Speed	N/A	0.00	0.00	0%					
	Domain 1 Subtotal		6.00	5.67	94%	40%	27%	693,088	654,583	
Domain 2	Domain 2 Pay for Reporting (P4R)	Complete	15.00	15.00	100%	10%	7%	173,272	173,272	
Domain 2	Domain 2 Pay for Performance (P4P	Complete	8.00	5.25	66%	50%	67%	1,732,719	1,137,097	
	Domain 2 Subtotal			20.25	88%	60%	73%	1,905,991	1,310,369	
Total Com		Complete	29.00	25.92	89%	100%	100%	2,599,079	1,964,952	

Total Project 2.a.i AVs Awarded: 25.92 out of 29

Hide Reviewer Comments

	Domain 1 Project Milestones Project 2.a.i								
AV Driving	Project Requirement and Metric/Deliverable		Committed Due Date	Milestone Status	Reviewer Status	AVs Awarded			
	Module 1 - Major risks to implementation and mitigation strategies	Ongoing	N/A		Pass & Ongoing	N/A			
	Enter Reviewer Comment								



Achievement Value (AV) Scorecard DY3, Q4 January 1, 2018 - March 31, 2018 (Payment Quarter) NYU Langone Brooklyn PPS - Project 2.a.i

	Module 2 - Project Implementation Speed	Ongoing	N/A	In Process	Pass & Ongoing	0.67
	Enter Revie	wer Commer	nt			
Total						

	Domain 1 Project Prescribed M	lilestones P	roject 2.a.i						
AV Driving	Project Requirement and Metric/Deliverable	Required Due Date	Committed Due Date	Milestone Status	Reviewer Status	AVs Awarded			
•	1. All PPS providers must be included in the Integrated Delivery System. The IDS should include all medical, behavioral, post-acute, long-term care, and community-based service providers within the PPS network; additionally, the IDS structure must include payers and social service organizations, as necessary to support its strategy.			In Process	Pass & Ongoing	N/A			
	Enter Revie	wer Commer	nt						
	2. Utilize partnering HH and ACO population health management systems and capabilities to implement the PPS' strategy towards evolving into an IDS.	3/31/2017	3/31/2017	In Process	Pass & Complete	N/A			
	Enter Reviewer Comment								
	3. Ensure patients receive appropriate health care and community support, including medical and behavioral health, post-acute care, long term care and public health services.	3/31/2017	3/31/2017	In Process	Pass & Complete	N/A			
	Enter Revie	wer Commer	nt						
•	4. Ensure that all PPS safety net providers are actively sharing EHR systems with local health information exchange/RHIO/SHIN-NY and sharing health information among clinical partners, including directed exchange (secure messaging), alerts and patient record look up, by the end of Demonstration Year (DY) 3.	3/31/2018	3/31/2018	Completed	Pass & Complete				



NEW YORK STATE Of Health Medicaid Redesign Team

Save & Return

Print

Achievement Value (AV) Scorecard DY3, Q4 January 1, 2018 - March 31, 2018 (Payment Quarter)

NYU Langone Brooklyn PPS - Project 2.a.i

Enter Reviewer Comment								
5. Ensure that EHR systems used by participating safety net providers meet Meaningful Use and PCMH Level 3 standards and/or APCM by the end of Demonstration Year 3.	3/31/2018	3/31/2018	Completed	Pass & Complete	0.33			
Enter Revie	wer Commer	nt						
6. Perform population health management by actively using EHRs and other IT platforms, including use of targeted patient registries, for all participating safety net providers.			In Process	Pass & Ongoing	N/A			
Enter Revie	wer Commer	nt						
7. Achieve 2014 Level 3 PCMH primary care certification and/or meet state-determined criteria for Advanced Primary Care Models for all participating PCPs, expand access to primary care providers, and meet EHR Meaningful Use standards by the end of DY 3.	3/31/2018	3/31/2018	Completed	Fail	0.00			
Enter Reviewer Comment								
8. Contract with Medicaid Managed Care Organizations and other payers, as appropriate, as an integrated system and establish value-based payment arrangements.			In Process	Pass & Ongoing	N/A			
Enter Revie	wer Commer	nt						
9. Establish monthly meetings with Medicaid MCOs to discuss utilization trends, performance issues, and payment reform.	3/31/2017	3/31/2017	In Process	Pass & Complete	N/A			
Enter Revie								
				Pass & Ongoing	N/A			
Enter Revie	wer Commer	nt						



Save & Return Achievement Value (AV) Scorecard DY3, Q4 January 1, 2018 - March 31, 2018 (Payment Quarter) NYU Langone Brooklyn PPS - Project 2.a.i Print 11. Engage patients in the integrated delivery system through outreach and navigation activities, leveraging community health workers, peers, N/A In Process and culturally competent community-based organizations, as Domain 2 Pay for Reporting - Project 2.a.i Adult Access to Preventive or Ambulatory Care - 20 to 44 years 0.3333333 0.3333333 0.3333333 1 0.25



Save & Return Achievement Value (AV) Scorecard DY3, Q4 January 1, 2018 - March 31, 2018 (Payment Quarter) NYU Langone Brooklyn PPS - Project 2.a.i

Print	VYO Langone Brooklyn PP3 -	rioject z.u.
Enter Reviewer Comment		
	Pass & Ongoing	0.25
Enter Reviewer Comment		
	Pass & Ongoing	0.25
Enter Reviewer Comment		
	Pass & Ongoing	1
Enter Reviewer Comment		
	Pass & Ongoing	1
Enter Reviewer Comment		
	Pass & Ongoing	1
Enter Reviewer Comment		
	Pass & Ongoing	1
Enter Reviewer Comment		
PDI 90– Composite of all measures +/-	Pass & Ongoing	1
Enter Reviewer Comment		
Percent of eligible providers with participating agreements with RHIOs, meeting Meaningful Use criteria and able to participate in bidirectional exchange	Pass & Ongoing	



Save & Return Achievement Value (AV) Scorecard DY3, Q4 January 1, 2018 - March 31, 2018 (Payment Quarter) NYU Langone Brooklyn PPS - Project 2.a.i Print Enter Reviewer Comment Pass & Ongoing 1 Enter Reviewer Comment Pass & Ongoing 0.5 Enter Reviewer Comment Pass & Ongoing 0.5 Enter Reviewer Comment Total 15.00



Save & Return
Print

Achievement Value (AV) Scorecard DY3, Q4 January 1, 2018 - March 31, 2018 (Payment Quarter)

NYU Langone Brooklyn PPS - Project 2.a.i

Domain 2 Pay for Performance - Project 2.a.i	
Adult Access to Preventive or Ambulatory Care - 20 to 44 years	0
	0
	0
	0
	-
	0.25
	0.25
	0
	0
	0
	1
	1
	1
	4
	1
	-
	0.5
	0.5
	0.5
	0.5



Achievement Value (AV) Scorecard DY3, Q4 January 1, 2018 - March 31, 2018 (Payment Quarter)

NYU Langone Brooklyn PPS - Project 2.b.iii

Project Snapshot					

Payment Snapshot	
DY3, Q4 Payment Available	\$ 1,854,773
DY3, Q4 Payment Earned	\$ 1,406,168

	2.b.iii Scoresheet								
Domain	Component	Review Status	AVs Available	Net AVs Awarded	Percentage AV	Domain Funding % (DY3)	Domain Funding % (DY3, Q4)	Payment Available (\$)	Net Payment Earned (\$)
	Domain 1 Organizational	Complete	5.00	5.00	100%				471,054
Domain 1	Project Implementation Speed	Complete	1.00	0.67	67%	40%	27%	494,606	
	Patient Engagement Speed	Complete	1.00	1.00	100%				
	Domain 1 Subtotal		7.00	6.67	95%	40%	27%	494,606	471,054
Domain 2	Domain 2 Pay for Reporting (P4R)	Complete	15.00	15.00	100%	10%	7%	123,652	123,652
Domain 2	Domain 2 Pay for Performance (P4P)	Complete	8.00	5.25	66%	50%	67%	1,236,515	811,463
	Domain 2 Subtotal			20.25	88%	60%	73%	1,360,167	935,115
	Total	Complete	30.00	26.92	90%	100%	100%	1,854,773	1,406,168

Total Project 2.b.iii AVs Awarded: 26.92 out of 30

Hide Reviewer Comments

	Domain 1 Project Milestones Project 2.b.iii							
AV Driving	Project Requirement and Metric/Deliverable		Committed Due Date	Milestone Status	Reviewer Status	AVs Awarded		
	Module 1 - Major risks to implementation and mitigation strategies	Ongoing	N/A	In Process	Pass & Ongoing	N/A		
	Enter Reviewer Comment							



Save & Return

Print

Achievement Value (AV) Scorecard DY3, Q4 January 1, 2018 - March 31, 2018 (Payment Quarter)

NYU Langone Brooklyn PPS - Project 2.b.iii

Module 2 - Project Implementation Speed	Ongoing	N/A	In Process	Pass & Ongoing	0.67
Enter Revie	ewer Commer	nt			
				Pass & Ongoing	1
Enter Revie	ewer Commen	nt			
Total					1.67

	Domain 1 Project Prescribed M	ilestones - Pr	oject 2.b.iii			
AV Driving	Project Requirement and Metric/Deliverable	Required Due Date	Committed Due Date	Milestone Status	Reviewer Status	AVs Awarded
	Establish ED care triage program for at-risk populations	3/31/2018	3/31/2018	Completed	Pass & Complete	0.33
	Enter Revie	wer Commer	nt			
•	 Participating EDs will establish partnerships to community primary care providers with an emphasis on those that are PCMHs and have open access scheduling. Achieve NCQA 2014 Level 3 Medical Home standards or NYS Advanced Primary Care Model standards by the end of DSRIP Year 3. Develop process and procedures to establish connectivity between the emergency department and community primary care providers. 	3/31/2018	3/31/2018	Completed	Fail	0.00
	Enter Revie	wer Commen	nt			



Save & Return

Achievement Value (AV) Scorecard DY3, Q4 January 1, 2018 - March 31, 2018 (Payment Quarter)

NYU Langone Brooklyn PPS - Project 2.b.iii

-	Print					
	3. For patients presenting with minor illnesses who do not have a primary care provider: a. Patient navigators will assist the presenting patient to receive an immediate appointment with a primary care provider, after required medical screening examination, to validate a non-emergency need. b. Patient navigator will assist the patient with identifying and accessing needed community support resources. c. Patient navigator will assist the member in receiving a timely appointment with that provider's office (for patients with a primary care	3/31/2018	3/31/2018	Completed	Pass & Complete	0.33
		wer Commen	nt			
		1	l			
•	4. Established protocols allowing ED and first responders - under supervision of the ED practitioners - to transport patients with non-acute disorders to alternate care sites including the PCMH to receive more appropriate level of care. (This requirement is optional.)	3/31/2017	3/31/2017	Completed		N/A
						N/A

	Domain 2 Pay for Reporting Project 2.b.iii					
AV Driving	Measure	Reviewer Status	AVs Awarded			
	Adult Access to Preventive or Ambulatory Care - 20 to 44 years		0.3333333			
	Enter Reviewer Comment					



Save & Return Achievement Value (AV) Scorecard DY3, Q4 January 1, 201 NY	8 - March 31, 2018 (Paymo J Langone Brooklyn PPS - I	
Enter Reviewer Comment		
	Pass & Ongoing	0.3333333
Enter Reviewer Comment		
	Pass & Ongoing	1
Enter Reviewer Comment		
	Pass & Ongoing	0.25
Enter Reviewer Comment		
	Pass & Ongoing	0.25
Enter Reviewer Comment		
	Pass & Ongoing	0.25
Enter Reviewer Comment		
	Pass & Ongoing	0.25
Enter Reviewer Comment		
	Pass & Ongoing	1
Enter Reviewer Comment		
	Pass & Ongoing	



Save & Return Achievement Value (AV) Scorecard DY3, Q4 January 1, 2018 - March 31, 2018 (Payment Quarter) NYU Langone Brooklyn PPS - Project 2.b.iii Print Enter Reviewer Comment Pass & Ongoing 1 Enter Reviewer Comment Pass & Ongoing 1 Enter Reviewer Comment PDI 90- Composite of all measures +/-Pass & Ongoing 1 Enter Reviewer Comment Percent of eligible providers with participating agreements with RHIOs, meeting Meaningful Use criteria and able Pass & Ongoing 1 to participate in bidirectional exchange Enter Reviewer Comment Pass & Ongoing 1 Enter Reviewer Comment Pass & Ongoing 1 Enter Reviewer Comment Pass & Ongoing 1 Enter Reviewer Comment Pass & Ongoing

Save & Return Print	Achievement Value (AV) Scorecard DY3, Q4 January 1, 2018 NYU	8 - March 31, 2018 (Payme Langone Brooklyn PPS - P	
_			1
			0.5
			0.5

Domain 2 Pay for Performance Project 2.b.iii					
	Adult Access to Preventive or Ambulatory Care - 20 to 44 years		0		
			-		
			0		
			0		
			U		
			0		
			0.25		



Save &	Return Achievement Value (AV) Scorecard DY3, Q4 January 1, 2018 - March 31, 2018 (Payment	-
Pr	int NYU Langone Brooklyn PPS - Proj	ject 2.b.iii
	Enter Reviewer Comment	
	Fail	0
	Enter Reviewer Comment	
	Fail	0
	Enter Reviewer Comment	
	Pass & Ongoing	1
	Enter Reviewer Comment	
	Pass & Ongoing	1
	Enter Reviewer Comment	
	Pass & Ongoing	1
	Enter Reviewer Comment	
	Pass & Ongoing	1
	Enter Reviewer Comment	
	Pass & Ongoing	0.5
	Enter Reviewer Comment	
	Pass & Ongoing	0.5
	Enter Reviewer Comment	
	Total	5.25



Achievement Value (AV) Scorecard DY3, Q4 January 1, 2018 - March 31, 2018 (Payment Quarter)

NYU Langone Brooklyn PPS - Project 2.b.ix

Project Snapshot					

Payment Snapshot	
DY3, Q4 Payment Available	\$ 1,666,911
DY3, Q4 Payment Earned	\$ 1,284,911

	2.b.ix Scoresheet								
Domain	Component	Review Status	AVs Available	Net AVs Awarded	Percentage AV	Domain Funding % (DY3)	Domain Funding % (DY3, Q4)	Payment Available (\$)	Net Payment Earned (\$)
	Domain 1 Organizational	Complete	5.00	5.00	100%	40%	27%	444,510	444,510
Domain 1	Project Implementation Speed	N/A	0.00	0.00	0%				
	Patient Engagement Speed	Complete	1.00	1.00	100%				
	Domain 1 Subtotal		6.00	6.00	100%	40%	27%	444,510	444,510
Domain 2	Domain 2 Pay for Reporting (P4R)	Complete	15.00	15.00	100%	10%	7%	111,127	111,127
Domain 2	Domain 2 Pay for Performance (P4P)	Complete	8.00	5.25	66%	50%	67%	1,111,274	729,274
	Domain 2 Subtotal		23.00	20.25	88%	60%	73%	1,222,402	840,401
	Total Complete		29.00	26.25	91%	100%	100%	1,666,911	1,284,911

Total Project 2.b.ix AVs Awarded: 26.25 out of 29

Hide Reviewer Comments

Domain 1 Project Milestones Project 2.b.ix							
AV Driving	Project Requirement and Metric/Deliverable Required Due Date Due Date		Milestone Status	Reviewer Status	AVs Awarded		
	Module 1 - Major risks to implementation and mitigation strategies	Ongoing	N/A	In Process	Pass & Ongoing	N/A	
	Enter Reviewer Comment						

Save & Return

Achievement Value (AV) Scorecard DY3, Q4 January 1, 2018 - March 31, 2018 (Payment Quarter)

NYU Langone Brooklyn PPS - Project 2.b.ix

E	Print					
	Module 2 - Project Implementation Speed	Ongoing	N/A	In Process	Pass & Ongoing	0.00
	Enter Reviewer Comment					
					Pass & Ongoing	1
	Enter Reviewer Comment					
Total					1.00	

	Domain 1 Project Prescribed Milestones - Project 2.b.ix							
AV Driving	Project Requirement and Metric/Deliverable	Required Due Date	Committed Due Date	Milestone Status	Reviewer Status	AVs Awarded		
•	1. Establish appropriately sized and staffed observation (OBS) units in close proximity to ED services, unless the services required are better provided in another unit. When the latter occurs, care coordination must still be provided.	9/30/2017	9/30/2017	Completed	Pass & Complete	N/A		
	Enter Reviewer Comment							
•	2. Create clinical and financial model to support the need for the unit.	9/30/2017	9/30/2017	Completed	Pass & Complete	N/A		
	Enter Reviewer Comment							
	3. Utilize care coordination services to ensure safe discharge either to the community or a step down level of service, such as behavioral health or assisted living/SNF.	3/31/2017	3/31/2017	Completed	Pass & Complete	N/A		
	Enter Reviewer Comment							



	Save & Return Achievement Value Print	(AV) Scorecard	d DY3, Q4 Jaı		- March 31, 2018 (Payme Langone Brooklyn PPS - I	
•	4. Ensure that all PPS safety net providers are actively sharing EHR systems with local health information exchange/RHIO/SHIN-NY and sharing health information among clinical partners, including Direct exchange (secure messaging), alerts and patient record look up by the end of Demonstration Year (DY) 3.	9/30/2017	9/30/2017	Completed		N/A
_						N/A
	Domain 2 Pay for Repor	rting Project	2.b.ix			
	Adult Access to Preventive or Ambulatory Care - 20 to 44 years					0.333333
	, ,					
						0.333333
						0.333333



Print		
Children's Access to Primary Care- 12 to 24 months	Pass & Ongoing	0.25
Enter Reviewer Comment		
	Pass & Ongoing	0.25
Enter Reviewer Comment		
	Pass & Ongoing	0.25
Enter Reviewer Comment		
	Pass & Ongoing	0.25
Enter Reviewer Comment		
	Pass & Ongoing	1
Enter Reviewer Comment		
	Pass & Ongoing	1
Enter Reviewer Comment		
	Pass & Ongoing	1
Enter Reviewer Comment		
	Pass & Ongoing	1
Enter Reviewer Comment		



Save & Return

Print		
PDI 90— Composite of all measures +/-	Pass & Ongoing	1
Enter Reviewer Comment		
Percent of eligible providers with participating agreements with RHIOs, meeting Meaningful Use criteria and able to participate in bidirectional exchange	Pass & Ongoing	1
Enter Reviewer Comment		
	Pass & Ongoing	1
Enter Reviewer Comment		
	Pass & Ongoing	1
Enter Reviewer Comment		
	Pass & Ongoing	1
Enter Reviewer Comment		
	Pass & Ongoing	1
Enter Reviewer Comment		
	Pass & Ongoing	1
Enter Reviewer Comment		
	Pass & Ongoing	0.5
Enter Reviewer Comment		

Save & Return Achievement Value (AV) Scorecard DY3, Q4 January 1, 201 NYC	8 - March 31, 2018 (Payme I Langone Brooklyn PPS - P	
Primary Care - Usual Source of Care - Q4	Pass & Ongoing	0.5
Enter Reviewer Comment		
Total		15.00

	Domain 2 Pay for Performance Project 2.b.ix		
AV Driving	Measure	Reviewer Status	Avardad
		Fail	
	Enter Reviewer Comment		
		Fail	
	Enter Reviewer Comment		
		Fail	
	Enter Reviewer Comment		
		Fail	
	Enter Reviewer Comment		
		Pass & Ongoing	
	Enter Reviewer Comment		
		Fail	
	Enter Reviewer Comment		
		Fail	
	Enter Reviewer Comment		
		Fail	
	Enter Reviewer Comment		
		Pass & Ongoing	
	Enter Reviewer Comment		
		Pass & Ongoing	
	Enter Reviewer Comment		



Save & Return Print	Achievement Value (AV) Scorecard DY3, Q4 January 1, 2018 NYU	- March 31, 2018 (Payme Langone Brooklyn PPS - P	
Potentially Avoidable Emergency Room Visits		Pass & Ongoing	1
	Enter Reviewer Comment		
		Pass & Ongoing	1
	Enter Reviewer Comment		
		Pass & Ongoing	0.5
	Enter Reviewer Comment		
		Pass & Ongoing	0.5
	Enter Reviewer Comment		
	Total		5.25



Print

Achievement Value (AV) Scorecard DY3, Q4 January 1, 2018 - March 31, 2018 (Payment Quarter)

NYU Langone Brooklyn PPS - Project 2.c.i

	Project Snapshot					
Project Domain System Transformation Projects (Domain 2)						
Project ID 2.c.i						
	To develop a community based health navigation					
Project Title	service to assist patients to access healthcare					
	services efficiently					

Payment Snapshot	
DY3, Q4 Payment Available	\$ 1,746,225
DY3, Q4 Payment Earned	\$ 1,346,048

	2.c.i Scoresheet													
Domain	Component	Review Status	AVs Available	Net AVs Awarded	Percentage AV	Domain Funding % (DY3)	Domain Funding % (DY3, Q4)	Payment Available (\$)	Net Payment Earned (\$)					
	Domain 1 Organizational	Complete	5.00	5.00	100%	40%								
Domain 1	Project Implementation Speed	N/A	0.00	0.00	0%		27%	465,660	465,660					
	Patient Engagement Speed	Complete	1.00	1.00	100%									
	Domain 1 Subtotal		6.00	6.00	100%	40%	27%	465,660	465,660					
Domain 2	Domain 2 Pay for Reporting (P4R)	Complete	15.00	15.00	100%	10%	7%	116,415	116,415					
Domain 2	Domain 2 Pay for Performance (P4P)	Complete	8.00	5.25	66%	50%	67%	1,164,150	763,973					
	Domain 2 Subtotal			20.25	88%	60%	73%	1,280,565	880,388					
	Total	Complete	29.00	26.25	91%	100%	100%	1,746,225	1,346,048					

Total Project 2.c.i AVs Awarded: 26.25 out of 29

Hide Reviewer Comments

	Domain 1 Project Milestones Project 2.c.i							
AV Driving	Project Requirement and Metric/Deliverable	Required Due Date	Committed Due Date	Milestone Status	Reviewer Status	AVs Awarded		
	Module 1 - Major risks to implementation and mitigation strategies	Ongoing	N/A	In Process	Pass & Ongoing	N/A		
	Enter Reviewer Comment							



Save & Return

Module 2 - Project Implementation Speed	Ongoing	N/A	Completed	Pass & Complete	0.00
Enter Reviewer Comment					
				Pass & Ongoing	1
Enter Reviewer Comment					
Total					1.00

	Domain 1 Project Prescribed Milestones - Project 2.c.i							
AV Driving	Project Requirement and Metric/Deliverable	Required Due Date	Committed Due Date	Milestone Status	Reviewer Status	AVs Awarded		
	1. Create community-based health navigation services, with the goal of assisting patients in accessing healthcare services efficiently.	9/30/2017	9/30/2017	Completed	Pass & Ongoing	N/A		
	Enter Revie	ewer Commer	nt					
•	2. Develop a community care resource guide to assist the community resources and ensure compliance with protocols, under direction from a collaborating program oversight group of medical/behavioral health, community nursing, and social support services providers.	3/31/2017	3/31/2017	Completed	Pass & Complete	N/A		
	Enter Revie	ewer Commer	nt					
			Pass & Complete	N/A				
	Enter Reviewer Comment							
					Pass & Ongoing	N/A		
	Enter Revie							



	Save & Return Achievement Value	AVI Scorocare	d DV2 O4 lar	aru 1 2019	March 31, 2018 (Paym	ant Quarta
	Print Print	AV) Scorecure	, D13, Q4 Jul	=	Langone Brooklyn PPS	
	5. Provide community navigators with access to non-clinical resources, such as transportation and housing services.	9/30/2017	9/30/2017	Completed	Pass & Ongoing	N/A
	Enter Revi	ewer Commer	nt			
	6. Establish case loads and discharge processes to ensure efficiency in the system for community navigators who are following patients longitudinally.	3/31/2017	3/31/2017	Completed		N/A
						N/A
						N/A
	Domain 2 Pay for Repo	ting Project	2.c.i			
_	Adult Access to Preventive or Ambulatory Care - 20 to 44 years				Pass & Ongoing	0.33333
						0.33333
	Enter Revi	ewer Commen	nt			



Save & Return Achievement	Value (AV) Scorecard DY3, Q4 January 1, 2018 - March 31, 2018 (Payn NYU Langone Brooklyn PPS	
En	ter Reviewer Comment	
	Pass & Ongoing	1
En	ter Reviewer Comment	
	Pass & Ongoing	0.25
En	ter Reviewer Comment	
	Pass & Ongoing	0.25
En	ter Reviewer Comment	
	Pass & Ongoing	0.25
En	ter Reviewer Comment	-
	Pass & Ongoing	0.25
En	ter Reviewer Comment	
	Pass & Ongoing	1
En	ter Reviewer Comment	
	Pass & Ongoing	1
En	ter Reviewer Comment	
	Pass & Ongoing	



Print	Lungone Brooklyn PP3 -	rroject 2.c
Enter Reviewer Comment		
	Pass & Ongoing	1
Enter Reviewer Comment		
PDI 90– Composite of all measures +/-	Pass & Ongoing	1
Enter Reviewer Comment		
Percent of eligible providers with participating agreements with RHIOs, meeting Meaningful Use criteria and able to participate in bidirectional exchange	Pass & Ongoing	1
Enter Reviewer Comment		
	Pass & Ongoing	1
Enter Reviewer Comment		
	Pass & Ongoing	1
Enter Reviewer Comment		
	Pass & Ongoing	1
Enter Reviewer Comment		
	Pass & Ongoing	1
Enter Reviewer Comment		
	Pass & Ongoing	

Save & Return Print	Achievement Value (AV) Scorecard DY3, Q4 January 1, 2018 NY	: - March 31, 2018 (Payme U Langone Brooklyn PPS -	
	Enter Reviewer Comment		
		Pass & Ongoing	0.5
	Enter Reviewer Comment		
		Pass & Ongoing	0.5
	Enter Reviewer Comment		
	Total		15.00

	Domain 2 Pay for Performance Project 2.c.i		
AV Driving	Measure	Reviewer Status	Avardad
		Fail	
	Enter Reviewer Comment		
		Fail	
	Enter Reviewer Comment		
		Fail	
	Enter Reviewer Comment		
		Fail	
	Enter Reviewer Comment		
		Pass & Ongoing	
	Enter Reviewer Comment		
		Fail	
	Enter Reviewer Comment		_
		Fail	
	Enter Reviewer Comment		_
		Fail	



Save & Return	Achievement Value (AV) Scorecard DY3, Q4 January 1, 202		-
Print	N	YU Langone Brooklyn PPS -	Project 2.c.i
	Enter Reviewer Comment		
		Pass & Ongoing	1
	Enter Reviewer Comment		
		Pass & Ongoing	1
	Enter Reviewer Comment		
		Pass & Ongoing	1
	Enter Reviewer Comment		
		Pass & Ongoing	1
	Enter Reviewer Comment		
		Pass & Ongoing	0.5
	Enter Reviewer Comment		
		Pass & Ongoing	0.5
	Enter Reviewer Comment		
	Total		5.25



Print

Achievement Value (AV) Scorecard DY3, Q4 January 1, 2018 - March 31, 2018 (Payment Quarter)

NYU Langone Brooklyn PPS - Project 3.a.i

Payment Snapshot	
DY3, Q4 Payment Available	\$ 1,143,033
DY3, Q4 Payment Earned	\$ 927,992

	3.a.i Scoresheet									
Domain	Domain Component		AVs Available	Net AVs Awarded	Percentage AV	Domain Funding % (DY3)	Domain Funding % (DY3, Q4)	Payment Available (\$)	Net Payment Earned (\$)	
	Domain 1 Organizational	Complete	5.00	5.00	100%	40%				
Domain 1	Project Implementation Speed	Complete	1.00	0.40	63%		40%	457,213	418,023	
	Patient Engagement Speed	Complete	1.00	1.00	100%					
	Domain 1 Subtotal		7.00	6.40	91%	40%	40%	457,213	418,023	
Domain 3	Domain 3 Pay for Reporting (P4R)	Committee	2.00	2.00	100%	10%	10%	114,303	114,303	
Domain 5	Domain 3 Pay for Performance	Complete	6.50	4.50	69%	50%	50%	571,516	395,665	
	Domain 3 Subtotal			6.50	76%	60%	60%	685,820	509,968	
	Total Complete			12.90	83%	100%	100%	1,143,033	927,992	

Total Project 3.a.i AVs Awarded: 12.9 out of 15.5

Hide Reviewer Comments

	Domain 1 Project Milestones Project 3.a.i								
AV Driving	Project Requirement and Metric/Deliverable	Required Due Date	Committed Due Date	Milestone Status	Reviewer Status	AVs Awarded			
	Module 1 - Major risks to implementation and mitigation strategies	Ongoing	N/A	In Process	Pass & Ongoing	N/A			
	Enter Reviewer Comment								



Save & Return Print

	Module 2 - Project Implementation Speed	Ongoing	N/A	In Process	Pass & Ongoing	0.40	
	Enter Reviewer Comment						
	Module 3 - Patient Engagement Speed	Ongoing	N/A	In Process	Pass & Ongoing	1	
	Enter Reviewer Comment						
Total						1.40	

Domain 1 Project Prescribed Milestones - Project 3.a.i Models 1, 2 and 3									
☑ 3.a.i Model 1 ☐ 3.a.i Model 2 ☑ 3.a.i Model 3									
Model	AV Driving	Project Requirement and Metric/Deliverable	Required Due Date	Committed Due Date	Milestone Status	Reviewer Status	AVs Awarded		
	•	 Co-locate behavioral health services at primary care practice sites. All participating primary care practices must meet 2014 NCQA level 3 PCMH or Advance Primary Care Model standards by DY 3. 	3/31/2018	3/31/2018	Completed	Fail	0		
		Enter Reviewer Comment							
	•	Develop collaborative evidence-based standards of care including medication management and care engagement process.	3/31/2017	3/31/2017	Completed	Pass & Complete	N/A		
3.a.i Model 1		Enter Reviewer Comment							
	•	3. Conduct preventive care screenings, including behavioral health screenings (PHQ-2 or 9 for those screening positive, SBIRT) implemented for all patients to identify unmet needs.	3/31/2018	3/31/2018	Completed	Fail	0		
		Ent	er Reviewer	Comment					



	Print				NYL	I Langone Brooklyn PPS -	Project 3.a.i
		4. Use EHRs or other technical platforms to track all patients engaged in this project.	3/31/2017	3/31/2017	Completed	Pass & Complete	N/A
		En	ter Reviewer	Comment			
		9. Implement IMPACT Model at Primary Care Sites.	3/31/2018	3/31/2018	Completed	Pass & Complete	0.2
		En	ter Reviewer	Comment			
		10. Utilize IMPACT Model collaborative care standards, including developing coordinated evidence-based care standards and policies and procedures for care engagement.	3/31/2017	3/31/2017	Completed	Fail	N/A
		En	ter Reviewer	Comment			
						Fail	N/A
		En	ter Reviewer	Comment			
						Fail	N/A
		En	ter Reviewer	Comment			
						Fail	0
		Enter Reviewer Comment					
•						Pass & Complete	0.2
		En	ter Reviewer	Comment			
1						Pass & Complete	



Save & Return	=
5	

Enter	Revieı	ver Con	nment
-------	--------	---------	-------

	Domain 3 Pay for Performance and Pay for Reporting					
AV Driving	Measure	Reviewer Status	AVs Awarded			
	Follow-up care for Children Prescribed ADHD Medications - Continuation Phase	Pass & Ongoing	0.5			
	P4R Measure DY3Q4					
			0.5			
	P4R Measure DY3Q4					
			1			
	P4R Measure DY3Q4					

Domain 3 Pay for Performance					
AV Driving	Measure	Reviewer Status	Avs		
	Adherence to Antipsychotic Medications for People with Schizophrenia	Fail	0		
	P4P Measure DY3Q4				
	Antidepressant Medication Management - Effective Acute Phase Treatment		0.5		



Save & Return

P	Print		
	Diabetes Monitoring for People with Diabetes and Schizophrenia	Pass & Ongoing	1
	P4P Measure DY3Q4		
		Pass & Ongoing	1
	P4P Measure DY3Q4		
		Pass & Ongoing	0.5
	P4P Measure DY3Q4		
		Pass & Ongoing	0.5
	P4P Measure DY3Q4		
		Pass & Ongoing	0.5
	P4P Measure DY3Q4		
		Pass & Ongoing	0.5
	P4P Measure DY3Q4		
		Fail	0
	P4P Measure DY3Q4		
	Total		4.50



Print

Achievement Value (AV) Scorecard DY3, Q4 January 1, 2018 - March 31, 2018 (Payment Quarter)

NYU Langone Brooklyn PPS - Project 3.c.i

	Project Snapshot						
Project Domain	Clinical Improvement Projects (Domain 3)						
Project ID	3.c.i						
Project Title	Evidence-based strategies for disease management in high risk/affected populations. (adult only)						

Payment Snapshot	
DY3, Q4 Payment Available	\$ 858,969
DY3, Q4 Payment Earned	\$ 842,608

	3.c.i Scoresheet								
Domain	Component	Review Status	AVs Available	Net AVs Awarded	Percentage AV	Domain Funding % (DY3)	Domain Funding % (DY3, Q4)	Payment Available (\$)	Net Payment Earned (\$)
	Domain 1 Organizational	Complete	5.00	5.00	100%	40%	40%	343,588	327,226
Domain 1	Project Implementation Speed	Complete	1.00	0.67	67%				
	Patient Engagement Speed	Complete	1.00	1.00	100%				
	Domain 1 Subtotal		7.00	6.67	95%	40%	40%	343,588	327,226
Domain 3	Domain 3 Pay for Reporting (P4R)	Complete	6.00	6.00	100%	10%	60%	515,382	515,382
Domain 5	Domain 3 Pay for Performance (P4P)		0.00	0.00	N/A	50%	0%	-	-
Domain 2 Subtotal		6.00	6.00	100%	60%	60%	515,382	515,382	
	Total	Complete	13.00	12.67	97%	100%	100%	858,969	842,608

Total Project 3.c.i AVs Awarded: 12.67 out of 13

Hide Reviewer Comments

	Domain 1 Project Milestones Project 3.c.i						
AV Driving	Project Requirement and Metric/Deliverable	Required Due Date	Committed Due Date	Milestone Status	Reviewer Status	AVs Awarded	
	Module 1 - Major risks to implementation and mitigation strategies	Ongoing	N/A	In Process	Pass & Ongoing	N/A	
	Enter Reviewer Comment						



Print

Module 2 - Project Implementation Speed	Ongoing	N/A	In Process	Pass & Ongoing	0.67	
Enter Reviewer Comment						
Module 3 - Patient Engagement Speed	Ongoing	N/A	In Process	Pass & Ongoing	1	
Enter Reviewer Comment						
Total					1.67	

	Domain 1 Project Prescribed Milestones - P	roject 3.c.i					
AV Driving	Project Requirement and Metric/Deliverable	Committed Due Date	Milestone Status	Reviewer Status	AVs Awarded		
	1. Implement evidence-based best practices for disease management, specific to diabetes, in community and ambulatory care settings.	3/31/2018	Completed	Pass & Complete	0.33		
•	Enter Reviewer Comment						
	2. Engage at least 80% of primary care providers within the PPS in the implementation of disease management evidence-based best practices.	3/31/2017	Completed	Pass & Ongoing	N/A		
	Enter Reviewer Comment						
•	3. Develop care coordination teams (including diabetes educators, nursing staff, behavioral health providers, pharmacy, community health workers, and Health Home care managers) to improve health literacy, patient self-efficacy, and patient self-management.	3/31/2017	Completed	Fail	N/A		
	Enter Reviewer Comment						
	4. Develop "hot spotting" strategies, in concert with Health Homes, to implement programs such as the Stanford Model for chronic diseases in high risk neighborhoods.	3/31/2017	Completed	Fail	N/A		
	Enter Reviewer Comment						



Print

5. Ensure coordination with the Medicaid Managed Care organizations serving the target population.	3/31/2018	Completed	Pass & Complete	0.33	
Enter Reviewer Comment					
6. Use EHRs or other technical platforms to track all patients engaged in this project. 3/31/2017 Completed Pass & Complete				N/A	
Enter Reviewer Comment					
7. Meet Meaningful Use and PCMH Level 3 standards and/or APCM by the end of Demonstration Year 3 for EHR systems used by participating safety net providers.	3/31/2017	Completed	Fail	0.00	
Enter Reviewer Comment					
Total				0.67	

	Domain 3 Pay for Performance and Pay for Reporting					
AV Driving	Measure	Reviewer Status	AVs Awarded			
	Comprehensive Diabetes Care: Hemoglobin A1c (HbA1c) Poor Control (>9.0%) ±	Pass & Ongoing	1			
	P4R Measure in DY3Q4					
	Comprehensive Diabetes screening – All Four Tests (HbA1c, lipid profile, dilated eye exam, nephropathy monitor)	Pass & Ongoing	1			
	P4R Measure in DY3Q4					
	Flu Shots for Adults Ages 18 – 64	Pass & Ongoing	1			
	P4R Measure in DY3Q4					
	Health Literacy (QHL13, 14, and 16)	Pass & Ongoing	1			



 Fint		
P4R Measure in DY3Q4		
Medical Assistance with Smoking and Tobacco Use Cessation - Advised to Quit	Pass & Ongoing	0.3333333
P4R Measure in DY3Q4		
Medical Assistance with Smoking and Tobacco Use Cessation - Discussed Cessation Medication	Pass & Ongoing	0.3333333
P4R Measure in DY3Q4		
Medical Assistance with Smoking and Tobacco Use Cessation - Discussed Cessation Strategies	Pass & Ongoing	0.3333333
P4R Measure in DY3Q4		
Prevention Quality Indicator # 1 (DM Short term complication) ±	Pass & Ongoing	1
P4R Measure in DY3Q4		
Total		6.00



Save & Return

Print

Achievement Value (AV) Scorecard DY3, Q4 January 1, 2018 - March 31, 2018 (Payment Quarter)

NYU Langone Brooklyn PPS - Project 3.d.ii

Payment Snapshot	
DY3, Q4 Payment Available	\$ 889,282
DY3, Q4 Payment Earned	\$ 393,825

	3.d.ii Scoresheet									
Domain	Component	Review Status	AVs Available	Net AVs Awarded	Percentage AV	Domain Funding % (DY3)	Domain Funding % (DY3, Q4)	Payment Available (\$)	Net Payment Earned (\$)	
	Domain 1 Organizational	Complete	5.00	5.00	100%	40%				
Domain 1	Project Implementation Speed	Complete	1.00	1.00	100%		40%	355,713	304,897	
	Patient Engagement Speed	Complete	1.00	0.00	0%					
	Domain 1 Subtotal		7.00	6.00	86%	40%	40%	355,713	304,897	
Domain 3	Domain 3 Pay for Reporting (P4R)	Complete	4.00	4.00	100%	10%	10%	88,928	88,928	
Domain 5	Domain 3 Pay for Performance (P4P)	Complete	4.00	0.00	0%	50%	50%	444,641	-	
	Domain 3 Subtotal		8.00	4.00	50%	60%	60%	533,569	88,928	
	Total Complete		15.00	10.00	67%	100%	100%	889,282	393,825	

Total Project 3.d.ii AVs Awarded: 10 out of 15

Hide Reviewer Comments

	Domain 1 Project Milestones Project 3.d.ii						
AV Driving	g Project Requirement and Metric/Deliverable		Committed Due Date	Milestone Status	Reviewer Status	AVs Awarded	
	Module 1 - Major risks to implementation and mitigation strategies	Ongoing	N/A	In Process	Pass & Ongoing	N/A	
	Enter Reviewer Comment						



Save & Return

Print					-
Module 2 - Project Implementation Speed	3/31/2017	3/31/2017	Completed	Pass & Ongoing	1.00
				Fail	0
Enter Revie	ewer Commer	nt			
Total					1.00

	Domain 1 Project Prescribed M	lilestones - P	roject 3.d.ii				
AV Driving	Project Requirement and Metric/Deliverable	Required Due Date	Committed Due Date	Milestone Status	Reviewer Status	AVs Awarded	
	1. Expand asthma home-based self-management program to include home environmental trigger reduction, self-monitoring, medication use, and medical follow-up. 3/31/2018 3/31/2018 0		Completed	Pass & Complete	0.33		
	Enter Reviewer Comment						
	 Establish procedures to provide, coordinate, or link the client to resources for evidence-based trigger reduction interventions. Specifically, change the patient's indoor environment to reduce exposure 	3/31/2017	3/31/2017	Completed	Pass & Complete	N/A	
	Enter Reviewer Comment						
					Pass & Complete	N/A	
	Enter Revie	wer Commer	nt				

AVs

Awarded

Reviewer Status



Save & Return

AV **Dri**ving

Achievement Value (AV) Scorecard DY3, Q4 January 1, 2018 - March 31, 2018 (Payment Quarter)

NYU Langone Brooklyn PPS - Project 3.d.ii

	Print					
•	4. Implement training and asthma self-management education services, including basic facts about asthma, proper medication use, identification and avoidance of environmental exposures that worsen asthma, self-monitoring of asthma symptoms and asthma control, and using written asthma action plans.	3/31/2017	3/31/2017	Completed	Pass & Complete	N/A
	Enter Revie	wer Commer	pt			
	5. Ensure coordinated care for asthma patients includes social services and support.	3/31/2018	3/31/2018	Completed	Pass & Complete	0.33
	Enter Revie	wer Commer	nt			
	6. Implement periodic follow-up services, particularly after ED or hospital visit occurs, to provide patients with root cause analysis of what happened and how to avoid future events.	3/31/2017	3/31/2017	Completed	Pass & Ongoing	N/A
	Enter Revie	wer Commer	nt			
	7. Ensure communication, coordination, and continuity of care with Medicaid Managed Care plans, Health Home care managers, primary care providers, and specialty providers.	3/31/2018	3/31/2018	Completed	Pass & Complete	0.33
	Enter Revie	wer Commer	nt			
	8. Use EHRs or other technical platforms to track all patients engaged in this project.	3/31/2017	3/31/2017	Completed	Pass & Complete	N/A
	Enter Reviewer Comment					
	Total					1.00
		10.0				
	Domain 3 Pay for Performance	and Pay for	Reporting			

Measure



Save & Return	Achievement Value (AV) Scorecard DY3, Q4 January 1, 2018 -		
Print	NYU L	Langone Brooklyn PPS - Pi	roject 3.d.ii
Asthma Medication Ratio (5 – 64 Years)			1
			0.5
			0.5
			1
			1
			-
Doi	main 3 Pay for Performance and Pay for Reporting		
Asthma Medication Ratio (5 – 64 Years)			0
			0
			0



Print

Achievement Value (AV) Scorecard DY3, Q4 January 1, 2018 - March 31, 2018 (Payment Quarter)

NYU Langone Brooklyn PPS - Project 4.b.i

	Project Snapshot					
Project Domain	Domain 4: Population-wide Projects: New York's					
Project ID	4.b.i					
	Promote Tobacco Use Cessation, especially among					
Project Title	low SES populations and those with poor mental					
	health					

Payment Snapshot	
DY3, Q4 Payment Available	\$ 765,869
DY3, Q4 Payment Earned	\$ 765,869

	4.b.i Scoresheet								
Domain	Component	Review Status	AVs Available	Net AVs Awarded	Percentage AV	Domain Funding % (DY3)	Domain Funding % (DY3, Q4)	Payment Available (\$)	Net Payment Earned (\$)
	Domain 1 Organizational	Complete	5.00	5.00	100%	40%	40%	306,347	
Domain 1	Project Implementation Speed	N/A	0.00	0.00	0%				306,347
	Patient Engagement Speed	N/A	0.00	0.00	0%				
	Domain 1 Subtotal		5.00	5.00	100%	40%	40%	306,347	306,347
Domain 4	Domain 4 Pay for Reporting (P4R)	Complete	17.00	17.00	100%	60%	60%	459,521	459,521
Domain 4	Domain 4 Pay for Performance (P4P)	N/A	N/A	N/A	N/A	0%	0%	-	-
	Domain 4 Subtotal		17.00	17.00	100%	60%	60%	459,521	459,521
	Total Complete			22.00	100%	100%	100%	765,869	765,869

Total Project 4.b.i AVs Awarded: 22 out of 22

Hide Reviewer Comments

	Domain 4 Pay for Performance and Pay for Reporting - Project 4.b.i (all Milestones are P4R in DY2)						
AV Driving	Measure	Reviewer Status	AVs Awarded				
	Percentage of premature death (before age 65 years)	Pass & Ongoing	1				
	Enter Reviewer Comment						

Print		
Percentage of premature death (before age 65 years) – Ratio of Black non-Hispanics to White non-Hispanics	Pass & Ongoing	1
Enter Reviewer Comment		
	Pass & Ongoing	1
Enter Reviewer Comment		
	Pass & Ongoing	1
Enter Reviewer Comment		
	Pass & Ongoing	1
Enter Reviewer Comment		
	Pass & Ongoing	1
Enter Reviewer Comment		
	Pass & Ongoing	1
Enter Reviewer Comment		
	Pass & Ongoing	1
Enter Reviewer Comment		
	Pass & Ongoing	1
Enter Reviewer Comment		



Print		-
Percentage of children and adolescents who are obese	Pass & Ongoing	1
Enter Reviewer Comment		
	Pass & Ongoing	1
Enter Reviewer Comment		
	Pass & Ongoing	1
Enter Reviewer Comment		
	Pass & Ongoing	1
Enter Reviewer Comment		
	Pass & Ongoing	1
Enter Reviewer Comment		
	Pass & Ongoing	1
Enter Reviewer Comment		
	Pass & Ongoing	1
Enter Reviewer Comment		
	Pass & Ongoing	1
Enter Reviewer Comment		



17.00

Save & Return

Achievement Value (AV) Scorecard DY3, Q4 January 1, 2018 - March 31, 2018 (Payment Quarter)

NYU Langone Brooklyn PPS - Project 4.b.i

Print

Total



Print

Achievement Value (AV) Scorecard DY3, Q4 January 1, 2018 - March 31, 2018 (Payment Quarter)

NYU Langone Brooklyn PPS - Project 4.c.ii

Project Snapshot					
Project Domain	Domain 4: Population-wide Projects: New York's				
Project ID	4.c.ii				
Project Title	Increase early access to, and retention in, HIV care				

Payment Snapshot	
DY3, Q4 Payment Available	\$ 632,855
DY3, Q4 Payment Earned	\$ 632,855

	4.c.ii Scoresheet								
Domain	Component	Review Status	AVs Available	Net AVs Awarded	Percentage AV	Domain Funding % (DY3)	Domain Funding % (DY3, Q4)	Payment Available (\$)	Net Payment Earned (\$)
	Domain 1 Organizational	Complete	5.00	5.00	100%	40%	40%	253,142	
Domain 1	Project Implementation Speed	N/A	0.00	0.00	0%				253,142
	Patient Engagement Speed	N/A	0.00	0.00	0%				
	Domain 1 Subtotal		5.00	5.00	100%	40%	40%	253,142	253,142
Domain 4	Domain 4 Pay for Reporting (P4R)	Complete	11.00	11.00	100%	60%	60%	379,713	379,713
Domain 4	Domain 4 Pay for Performance (P4P)	N/A	N/A	N/A	N/A	0%	0%	-	-
	Domain 4 Subtotal		11.00	11.00	100%	60%	60%	379,713	379,713
	Total Complete			16.00	100%	100%	100%	632,855	632,855

Total Project 4.c.ii AVs Awarded: 16 out of 16

Hide Reviewer Comments

	Domain 4 Pay for Performance and Pay for Reporting - Project 4.c.ii (all Milestones are P4R in DY2)						
AV Driving	Measure	Reviewer Status	AVs Awarded				
	Age-adjusted preventable hospitalizations rate per 10,000 - Aged 18+ years – Ratio of Hispanics to White non-Hispanics	Pass & Ongoing	1				
	Enter Reviewer Comment						



New York State Department of Health Delivery System Reform Incentive Payment (DSRIP) Program

Print	TO Lungone Brooklyn PF3 -	roject 4.cm
Newly diagnosed HIV case rate per 100,000	Pass & Ongoing	1
Enter Reviewer Comment		
	Pass & Ongoing	1
Enter Reviewer Comment		
	Pass & Ongoing	1
Enter Reviewer Comment		
	Pass & Ongoing	1
Enter Reviewer Comment		
	Pass & Ongoing	1
Enter Reviewer Comment		
	Pass & Ongoing	1
Enter Reviewer Comment		
	Pass & Ongoing	1
Enter Reviewer Comment		
	Pass & Ongoing	1
Enter Reviewer Comment		
	Newly diagnosed HIV case rate per 100,000 Enter Reviewer Comment Enter Reviewer Comment	Newly diagnosed HIV case rate per 100,000 Enter Reviewer Comment Pass & Ongoing Enter Reviewer Comment Pass & Ongoing



Save & Return Achievement Value (AV) Scorecard DY3, Q4 January 1, 2018 - March 31, 2018 (Payment Quart NYU Langone Brooklyn PPS - Project 4				
Age-adjusted preventable hospitalizations rate per 10,000 - Aged 18+ years		1		
Enter Reviewer Comment				
	Pass & Ongoing	1		
Enter Reviewer Comment				
Total		11.00		