

Achievement Value (AV) Scorecard Mount Sinai PPS, LLC

General Instructions									
Step	Description/Link	Image							
1. Enable Content	Click "Enable Content" at the top of the screen to enable macros.	SECURITY WARNING Macros have been disabled. Enable Content							
2. Review AV Scorecard Overview	The AV scorecard Overview is a summary of the report	Click to Access AV Scorecard Overview							

	Functionality	
Step	Description/Link	Image
1. Print	All tabs include a print button in the upper left hand corner. The AV Scorecard Overview tab also includes a "Print All" button which will print all relevany reports.	Print All
Access Detailed Project Reports and return to AV Scorecard Overview	The AV Scorecard Overview tab is the landing page from which detailed project reports can be viewed. From the AV Scorecard Overview" click the relevant project button to access the project tab. From the project tab click "Save and Return" to access the AV Scorecard Overview	Project Link (click on the purple link below to access each belowfolds project report) Domain 1- Organizational [All Projecto] AV Adjustments (Column 1) 2 a 1 2 a 10 3 a 10 4 a 2 a 10 5 a 10
3. Show or Hide reviewer comments	Each project tab includes a Show/Hide Reviewer Comments button on the left hand side of the screen. Click "Show Reviewer Comments" to show comments and "Hide Reviewer Comments" to hide comments.	Hide Reviewer Comments



Print Summary

Print All


Achievement Value (AV) Scorecard Mount Sinai PPS, LLC

	PPS Information						
Quarter	DY3, Q4 January 1, 2018 - March 31, 2018 (Payment Quarter)						
PPS	Mount Sinai PPS, LLC						
PPS Number	34						

Achievement Value (AV) Scorecard Summary									
Project Link (click on the purple link below to access		AV [Data		Payme	ent Data			
each individual project report)	AVs Available	AVs Awarded	AV Adjustment	Net AVs Awarded	DY3, Q4 Payment Available	DY3, Q4 Payment Earned			
Domain I Organizational (All Projects)	5.00	5.00	0.00	5.00		nds are embedded oject's payment			
2.a.i	29.00	24.33	0.00	24.33	\$ 4,789,884	\$ 3,051,334			
2.b.iv	29.00	25.00	0.00	25.00	\$ 3,437,982	\$ 2,291,988			
2.b.viii	29.00	24.00	0.00	24.00	\$ 3,726,771	\$ 2,318,880			
2.c.i	29.00	25.00	0.00	25.00	\$ 3,141,429	\$ 2,094,286			
3.a.i	17.00	11.86	0.00	11.86	\$ 2,045,037	\$ 1,400,224			
3.a.iii	17.00	12.00	0.00	12.00	\$ 1,710,116	\$ 1,184,866			
3.b.i	15.00	13.80	0.00	13.80	\$ 1,549,293	\$ 1,443,056			
3.c.i	13.00	11.67	0.00	11.67	\$ 1,610,317	\$ 1,487,626			
4.b.ii	22.00	22.00	0.00	22.00	\$ 1,023,527	\$ 1,023,527			



Print Summary Print All					A			(AV) Scorecard t Sinai PPS, LLC
4.c.ii	16.00	16.00	0.00	16.00	\$	1,136,717	\$	1,136,717
AV Adjustments (Column F)								
Total	216.00	185.66	0.00	185.66	Ś	24.171.073	Ś	17.432.504





Print

Domain I Organizational Scoresheet										
Domain I Organizational	Review Status	AVs Available	AVs Awarded	Adjustments	Net AVs	AV Percentage				
Workforce Strategy	Complete	1.00	1.00	0.00	1.00	100%				
Section 01 - Budget	Complete	1.00	1.00	0.00	1.00	100%				
Section 02 - Governance	Complete	1.00	1.00	0.00	1.00	100%				
Section 03 - Financial Sustainability	Complete	1.00	1.00	0.00	1.00	100%				
Section 04 - Cultural Competency & Health Literacy	Complete	1.00	1.00	0.00	1.00	100%				
Section 05 - IT Systems and Processes	Complete	N/A	N/A	N/A	N/A	N/A				
Section 06 - Performance Reporting	Complete	N/A	N/A	N/A	N/A	N/A				
Section 07 - Practitioner Engagement	Complete	N/A	N/A	N/A	N/A	N/A				
Section 08 - Population Health Management	Complete	N/A	N/A	N/A	N/A	N/A				
Section 09 - Clinical Integration	Complete	N/A	N/A	N/A	N/A	N/A				
Section 10 - General Project Reporting	Complete	N/A	N/A	N/A	N/A	N/A				

	Workforce Strategy									
Workforce Strategy		Workforce Strategy Spending (Baseline)	Ongoing	N/A	Completed					
Budget Updates	dget									



	Define target workforce state (in line with DSRIP program's goals)	N/A	N/A	In Process	Pass & Ongoing
	Create a workforce transition roadmap for achieving defined target workforce	N/A	N/A	In Process	Pass & Ongoing
dditional /orkforce :rategy	3. Perform detailed gap analysis between current state assessment of workforce and projected future state	N/A	N/A	In Process	Pass & Ongoing
udget					
Updates (non AV- driving)	4. Produce a compensation and benefit analysis, covering impacts on both retrained and redeployed staff, as well as new hires, particularly focusing on full and partial placements	6/30/2016	N/A	Completed	Pass & Complete
	5. Develop training strategy	N/A	N/A	In Process	Pass & Ongoing
	Major Risks to Implementation & Risk Mitigation Strategies	N/A	N/A	In Process	Pass & Ongoing



	Major Dependencies on Organizational Workstreams	N/A	N/A	In Process	
		I	ı	ı	,
Additional	Roles and Responsibilities	N/A	N/A	In Process	
Workforce Strategy			I		N/A
Topic Areas	Key Stakeholders	N/A	N/A	In Process	
					,
	IT Expectations	N/A	N/A	In Process	
	Progress Reporting	N/A	N/A	In Process	
		Total			1

	Section 01 - Budget								
Process Measure	AV Driving	Milestone	Required Due Date	Committed Due Date	Milestone Status	Reviewer Status	AV Awarded		
		Module 1.1 - PPS Budget Report (Baseline)	Ongoing	N/A	Completed	Pass & Complete			
		Module 1.2 - PPS Budget Report (Quarterly	Ongoing	N/A	In Process	Pass & Ongoing			



=

	Print					
Quarterly Project						
Reports, Project		Module 1.3 - PPS Flow of Funds (Baseline)	Ongoing	N/A	Completed	1
Budget and Flow of						
		Quarterly Progress Reports	N/A	N/A	In Process	

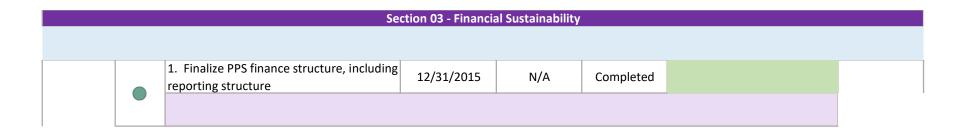
	Section 02 - Governance							
		1. Finalize governance structure and subcommittee structure	6/30/2015	N/A	Completed			
Governance		2. Establish a clinical governance structure, including clinical quality	12/31/2015	N/A	Completed			
Structure Updates		committees for each DSRIP project						
		3. Finalize bylaws and policies or Committee Guidelines where applicable	9/30/2015	N/A	Completed			



Governance Process		Establish governance structure reporting and monitoring processes	12/31/2015	N/A	Completed	Pass & Complete	
Jpdate							
Additional Governance Milestones (non AV-	•	5. Finalize community engagement plan, including communications with the public and non-provider organizations (e.g. schools, churches, homeless services,	6/30/2016	N/A	Completed	Pass & Complete	
	•	6. Finalize partnership agreements or contracts with CBOs	N/A	N/A	Completed	Pass & Complete	
	•	7. Finalize agency coordination plan aimed at engaging appropriate public sector agencies at state and local levels (e.g. local departments of health and	N/A	N/A	Completed	Pass & Complete	N/A
riving)							
		8. Finalize workforce communication and engagement plan	6/30/2016	N/A	Completed	Pass & Complete	
		9. Inclusion of CBOs in PPS Implementation	N/A	N/A	Completed	Pass & Complete	
		Major Risks to Implementation & Risk Mitigation Strategies	N/A	N/A	In Process	Pass & Ongoing	



	•	Major Dependencies on Organizational Workstreams	N/A	N/A	In Process	
		Roles and Responsibilities	N/A	N/A	In Process	
Additional						
Governance Topic Areas		Key Stakeholders	N/A	N/A	In Process	IV/A
		IT Expectations	N/A	N/A	In Process	
		Progress Reporting	N/A	N/A	In Process	





	2. Perform network financial health current state assessment and develop financial sustainability strategy to address key issues.	3/31/2016	N/A	Completed	Pass & Complete
Financial					
Stability Update	3. Finalize Compliance Plan consistent with New York State Social Services Law 363-d	12/31/2015	N/A	Completed	Pass & Complete
	4. Develop a Value Based Needs Assessment "VNA"	3/31/2017	N/A	Completed	Pass & Complete
	Major Risks to Implementation & Risk Mitigation Strategies	N/A	N/A	In Process	Pass & Ongoing
	Major Dependencies on Organizational Workstreams	N/A	N/A	In Process	Pass & Ongoing
	Roles and Responsibilities	N/A	N/A	In Process	Pass & Ongoing
Additional Financial					
Stability Topic Areas	Key Stakeholders	N/A	N/A	In Process	Pass & Ongoing
				-	

1



Save & Return

Print				Mount	Sinai PPS, LLC - Domain 1 Org
	IT Expectations	N/A	N/A	In Process	Pass & Ongoing
	Progress Reporting	N/A	N/A	In Process	Pass & Ongoing
		Total			

		Section 04	- Cultural Compe	tency & Health	Literacy		
Process Measure	AV Driving	Milestone	Required Due Date	Committed Due Date	Milestone Status	Reviewer Status	AV Awarded
		Finalize cultural competency / health literacy strategy.	12/31/2015	N/A	Completed	Pass & Complete	
Cultural							
Competency /Health Literacy	•	2. Develop a training strategy focused on addressing the drivers of health disparities (beyond the availability of language-appropriate material).	6/30/2016	N/A	Completed	Pass & Complete	1
		Major Risks to Implementation & Risk Mitigation Strategies	N/A	N/A	In Process	Pass & Ongoing	
		Major Dependencies on Organizational Workstreams	N/A	N/A	In Process	Pass & Ongoing	



	_					
Additional Cultural Competency	•	Roles and Responsibilities	N/A	N/A	In Process	
/Health Literacy		Key Stakeholders	N/A	N/A	In Process	
Topic Areas						
		IT Expectations	N/A	N/A	In Process	
		Progress Reporting	N/A	N/A	In Process	

Section 05 - IT Systems and Processes							
•	1. Perform current state assessment of IT capabilities across network, identifying any critical gaps, including readiness for data sharing and the implementation of interoperable IT platform(s).	9/30/2016	N/A	Complete			
	Develop an IT Change Management Strategy.	12/31/2016	N/A	Complete			



Print

IT Systoms						
IT Systems – and Processes	•	3. Develop roadmap to achieving clinical data sharing and interoperable systems across PPS network	N/A	N/A	In Process	Pass & Ongoing
		4. Develop a specific plan for engaging attributed members in Qualifying Entities	N/A	N/A	In Process	Pass & Ongoing
		5. Develop a data security and confidentiality plan.	6/30/2016	N/A	Complete	Pass & Complete
		Major Risks to Implementation & Risk Mitigation Strategies	N/A	N/A	In Process	Pass & Ongoing
_		Major Dependencies on Organizational Workstreams	N/A	N/A	In Process	Pass & Ongoing
Additional IT Systems and		Roles and Responsibilities	N/A	N/A	In Process	Pass & Ongoing
Processes Topic Areas						
		Key Stakeholders	N/A	N/A	In Process	Pass & Ongoing



Save & Return

E.	Print					,
		Progress Reporting	N/A	N/A	In Process	Pass & Ongoing
				ı		
			Total			

		Sec	ction 06 - Perforn	nance Reporting			
Process Measure	AV Driving	Milestone	Required Due Date	Committed Due Date	Milestone Status	Reviewer Status	AV Awarded
	•	Establish reporting structure for PPS-wide performance reporting and communication.	N/A	N/A	In Process	Pass & Ongoing	N/A
Performanc e Reporting	•	2. Develop training program for organizations and individuals throughout the network, focused on clinical quality and performance reporting.	N/A	N/A	In Process	Pass & Ongoing	N/A
		Major Risks to Implementation & Risk Mitigation Strategies	N/A	N/A	In Process	Pass & Ongoing	
		Major Dependencies on Organizational Workstreams	N/A	N/A	In Process	Pass & Ongoing	
			ı				
		Roles and Responsibilities	N/A	N/A	In Process	Pass & Ongoing	



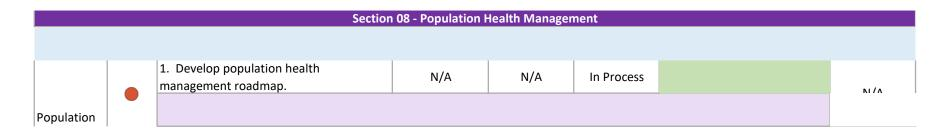
	Print					t Sinai PPS, LLC - Domain 1 Orga
Additional Performanc e Reporting Topic Areas	•					
		Key Stakeholders	N/A	N/A	In Process	Pass & Ongoing
	•	IT Expectations	N/A	N/A	In Process	Pass & Ongoing
		Progress Reporting	N/A	N/A	In Process	Pass & Ongoing
			Total			

		Sec	tion 07 - Practitio	ner Engagement			
Process Measure	AV Driving	Milestone	Required Due Date	Committed Due Date	Milestone Status	Reviewer Status	AV Awarded
Practitioner Engagement	•	1. Develop Practitioners communication and engagement plan.	N/A	N/A	In Process	Pass & Ongoing	
	•	2. Develop training / education plan targeting practioners and other professional groups, designed to educate them about the DSRIP program and your PPS-specific quality improvement agenda.	N/A	N/A	In Process	Pass & Ongoing	N/A
		Major Risks to Implementation & Risk Mitigation Strategies	N/A	N/A	In Process	Pass & Ongoing	



Print

		Maior Donordonaise on Organizational				
		Major Dependencies on Organizational Workstreams	N/A	N/A	In Process	
ditional ctitioner	•	Roles and Responsibilities	N/A	N/A	In Process	
ngagement opic Areas	•	Key Stakeholders	N/A	N/A	In Process	
	•	IT Expectations	N/A	N/A	In Process	
-		Progress Reporting	N/A	N/A	In Process	



Save & Return Print

Health	2. Finalize PPS-wide bed reduction plan.	N/A	N/A	In Process		NI/A
	Major Risks to Implementation & Risk Mitigation Strategies	N/A	N/A	In Process		
	Major Dependencies on Organizational Workstreams	N/A	N/A	In Process		
	Roles and Responsibilities	N/A	N/A	In Process		
Additional Population						13775
Health Topic Areas	Key Stakeholders	N/A	N/A	In Process		NA
	IT Expectations	N/A	N/A	In Process		
	Progress Reporting	N/A	N/A	In Process		



Process Measure	AV Driving	Milestone	Required Due Date	Committed Due Date	Milestone Status	Reviewer Status	AV Awarded
		1. Perform a clinical integration 'needs assessment'.	12/31/2016	N/A	Completed	Pass & Complete	NI/A
Clinical							
Integration		2. Develop a Clinical Integration strategy.	N/A	N/A	In Process	Pass & Ongoing	NI/A
		Major Risks to Implementation & Risk Mitigation Strategies	N/A	N/A	In Process	Pass & Ongoing	
-		Major Dependencies on Organizational Workstreams	N/A	N/A	In Process	Pass & Ongoing	
		Roles and Responsibilities	N/A	N/A	In Process	Pass & Ongoing	
Additional Clinical							
Integration Topic Areas		Key Stakeholders	N/A	N/A	In Process	Pass & Ongoing	IN/A
		IT Expectations	N/A	N/A	In Process	Pass & Ongoing	
		Progress Reporting	N/A	N/A	In Process	Pass & Ongoing	



Save & Return		Achievement Value (AV) Scorecard DY3, Q4 January 1, 2018 - March 31, 2	
	Print	Mount Sinai PPS, LLC - Domain 1 Orga	ınizational AVs
		Total	0



Save & Return

Print

Achievement Value (AV) Scorecard DY3, Q4 January 1, 2018 - March 31, 2018 (Payment Quarter)

Mount Sinai PPS, LLC AV Adjustments

	AV	' Adjustment	Scoresheet						
	AVs Per	Ava Barr Total		Total AV	Awarded	Adiusted	Net AVs Awarded		
Adjustment	Project	Projects	Total AVs Available	Net	Percentage		Net	Percentage AV	
		Selected		Awarded	AV	AVS	Awarded		
Organizational Adjustments (applied to all projects)	5.00	10.00	50.00	50.00	100%	0.00	50.00	100%	
Project Adjustments (applied to one project only)	Various	10.00	166.00	135.66	82%	0.00	135.66	82%	
Total			216.00	185.66	86%	0.00	185.66	86%	

□ Organizational

☐ Project Adjustments

No AV Adjustments



Please note that there are no AV adjustments for Mount Sinai PPS, LLC in DY2, Q1

4,789,884 3,051,334



Save & Return

Print

Achievement Value (AV) Scorecard DY3, Q4 January 1, 2018 - March 31, 2018 (Payment Quarter)

Mount Sinai PPS, LLC - Project 2.a.i

Project Snapshot		Payment Snapshot	
	DY3, Q4 Payment Availabl		\$
	DY3, Q4 Payment Earned		\$

			2.a.i Scores	heet					
Domain	Component	Review Status	AVs Available	Net AVs Awarded	Percentage AV	Domain Funding % (DY3)	Domain Funding % (DY3, Q4)	Payment Available (\$)	Net Payment Earned (\$)
	Domain 1 Organizational	Complete	5.00	5.00	100%				
Domain 1	Project Implementation Speed	Complete	1.00	0.33	33%	40%	27%	1,277,303	1,135,380
	Patient Engagement Speed	N/A	0.00	0.00	0%				
	Domain 1 Subtotal		6.00	5.33	89%	40%	27%	1,277,303	1,135,380
Domain 2	Domain 2 Pay for Reporting (P4R)	Complete	15.00	15.00	100%	10%	7%	319,326	319,326
Domain 2	Domain 2 Pay for Performance (P4P	Complete	8.00	4.00	50%	50%	67%	3,193,256	1,596,628
	Domain 2 Subtotal		23.00	19.00	83%	60%	73%	3,512,582	1,915,954
	Total	Complete	29.00	24.33	84%	100%	100%	4,789,884	3,051,334

Total Project 2.a.i AVs Awarded: 24.33 out of 29

Hide Reviewer Comments

	Domain 1 Project Milestones Project 2.a.i							
AV Driving	Project Requirement and Metric/Deliverable	Required Due Date	Committed Due Date	Milestone Status	Reviewer Status	AVs Awarded		
	Module 1 - Major risks to implementation and mitigation strategies	Ongoing	N/A		Pass & Ongoing	N/A		
	Enter Reviewer Comment							




Print

Achievement Value (AV) Scorecard DY3, Q4 January 1, 2018 - March 31, 2018 (Payment Quarter) Mount Sinai PPS, LLC - Project 2.a.i

Module 2 - Project Implementation Speed	Ongoing	N/A	In Process	Pass & Ongoing	0.33
Enter Revie	wer Commer	nt			
Total					0.33

	Domain 1 Project Prescribed M	lilestones P	roject 2.a.i			
AV Driving	Project Requirement and Metric/Deliverable	Required Due Date	Committed Due Date	Milestone Status	Reviewer Status	AVs Awarded
•	1. All PPS providers must be included in the Integrated Delivery System. The IDS should include all medical, behavioral, post-acute, long-term care, and community-based service providers within the PPS network; additionally, the IDS structure must include payers and social service organizations, as necessary to support its strategy.			In Process	Pass & Ongoing	N/A
	Enter Revie	wer Commer	nt			
	2. Utilize partnering HH and ACO population health management systems and capabilities to implement the PPS' strategy towards evolving into an IDS.	3/31/2017	3/31/2017	In Process	Pass & Complete	N/A
	Enter Revie	wer Commer	nt			
	3. Ensure patients receive appropriate health care and community support, including medical and behavioral health, post-acute care, long term care and public health services.	3/31/2017	3/31/2017	In Process	Pass & Complete	N/A
	Enter Revie	wer Commer	nt			
•	4. Ensure that all PPS safety net providers are actively sharing EHR systems with local health information exchange/RHIO/SHIN-NY and sharing health information among clinical partners, including directed exchange (secure messaging), alerts and patient record look up, by the end of Demonstration Year (DY) 3.	3/31/2018	3/31/2018	Completed	Pass & Complete	





Achievement Value (AV) Scorecard DY3, Q4 January 1, 2018 - March 31, 2018 (Payment Quarter)

Mount Sinai PPS, LLC - Project 2.a.i

	wer Commer	nt			
5. Ensure that EHR systems used by participating safety net providers meet Meaningful Use and PCMH Level 3 standards and/or APCM by the end of Demonstration Year 3.	3/31/2018	3/31/2018	Completed	Fail	0.00
Enter Revie	wer Commer	nt			
6. Perform population health management by actively using EHRs and other IT platforms, including use of targeted patient registries, for all participating safety net providers.			In Process	Pass & Ongoing	N/A
Enter Revie	wer Commer	nt			
7. Achieve 2014 Level 3 PCMH primary care certification and/or meet state-determined criteria for Advanced Primary Care Models for all participating PCPs, expand access to primary care providers, and meet EHR Meaningful Use standards by the end of DY 3.	3/31/2018	3/31/2018	Completed	Fail	0.00
Enter Revie	wer Commer	nt		Pass & Ongoing	
8. Contract with Medicaid Managed Care Organizations and other payers, as appropriate, as an integrated system and establish value-based payment arrangements.			In Process	Pass & Ongoing	N/A
Enter Revie	wer Commer	nt			
9. Establish monthly meetings with Medicaid MCOs to discuss utilization trends, performance issues, and payment reform.	3/31/2017	3/31/2017	In Process	Pass & Complete	N/A
Enter Revie	wer Commer	nt			
				Pass & Ongoing	N/A
Enter Revie	wer Commer	nt			



Save & Return Achievement Value (AV) Scorecard DY3, Q4 January 1, 2018 - March 31, 2018 (Payment Quarter) Mount Sinai PPS, LLC - Project 2.a.i Print 11. Engage patients in the integrated delivery system through outreach and navigation activities, leveraging community health workers, peers, N/A In Process and culturally competent community-based organizations, as Domain 2 Pay for Reporting - Project 2.a.i Adult Access to Preventive or Ambulatory Care - 20 to 44 years 0.3333333 0.3333333 0.3333333 1 0.25



Save & Return Achievement Value (AV) Scorecard DY3, Q4 January 1, 2018 - March 31, 2018 (Payment Quarter) Mount Sinai PPS, LLC - Project 2.a.i

Print	Mount Sinai PPS, LLC -	Project 2.a.i
Enter Reviewer Comment		
	Pass & Ongoing	0.25
Enter Reviewer Comment	_	
	Pass & Ongoing	0.25
Enter Reviewer Comment	_	
	Pass & Ongoing	1
Enter Reviewer Comment		
	Pass & Ongoing	1
Enter Reviewer Comment		
	Pass & Ongoing	1
Enter Reviewer Comment		
	Pass & Ongoing	1
Enter Reviewer Comment		
PDI 90– Composite of all measures +/-	Pass & Ongoing	1
Enter Reviewer Comment		
Percent of eligible providers with participating agreements with RHIOs, meeting Meaningful Use criteria and able to participate in bidirectional exchange	Pass & Ongoing	



15.00

Save & Return Achievement Value (AV) Scorecard DY3, Q4 January 1, 2018 - March 31, 2018 (Payment Quarter) Mount Sinai PPS, LLC - Project 2.a.i Print Enter Reviewer Comment Pass & Ongoing 1 Enter Reviewer Comment Pass & Ongoing 0.5 Enter Reviewer Comment Pass & Ongoing 0.5 Enter Reviewer Comment

Total



Save & Return

Print

Achievement Value (AV) Scorecard DY3, Q4 January 1, 2018 - March 31, 2018 (Payment Quarter)

Mount Sinai PPS, LLC - Project 2.a.i

	Print	
	Domain 2 Pay for Performance - Project 2.a.i	
	Adult Access to Preventive or Ambulatory Care - 20 to 44 years	0.3333333
		0.3333333
		0.3333333
		1
		0
		0
		0
		0
		0
		1
		1
		0
		U
		0
		, and the second
		0
		0.5
-		0.5



Achievement Value (AV) Scorecard DY3, Q4 January 1, 2018 - March 31, 2018 (Payment Quarter)

Mount Sinai PPS, LLC - Project 2.b.iv

Project Snapshot

Payment Snapshot	
DY3, Q4 Payment Available	\$ 3,437,982
DY3, Q4 Payment Earned	\$ 2,291,988

	2.b.iv Scoresheet								
Domain	Component	Review Status	AVs Available	Net AVs Awarded	Percentage AV	Domain Funding % (DY3)	Domain Funding % (DY3, Q4)	Payment Available (\$)	Net Payment Earned (\$)
	Domain 1 Organizational	Complete	5.00	5.00	100%	40%			916,795
Domain 1	Project Implementation Speed	N/A	0.00	0.00	0%		27%	916,795	
	Patient Engagement Speed	Complete	1.00	1.00	100%				
	Domain 1 Subtotal		6.00	6.00	100%	40%	27%	916,795	916,795
Domain 2	Domain 2 Pay for Reporting (P4R)	Complete	15.00	15.00	100%	10%	7%	229,199	229,199
Domain 2	Domain 2 Pay for Performance (P4P)	Complete	8.00	4.00	50%	50%	67%	2,291,988	1,145,994
	Domain 2 Subtotal		23.00	19.00	83%	60%	73%	2,521,187	1,375,193
	Total	Complete	29.00	25.00	86%	100%	100%	3,437,982	2,291,988

Total Project 2.b.iv AVs Awarded: 25 out of 29

Hide Reviewer Comments

	Domain 1 Project Milestones Project 2.b.iv						
AV Driving	Project Requirement and Metric/Deliverable	Required Due Date	Committed Due Date	Milestone Status	Reviewer Status	AVs Awarded	
	Module 1 - Major risks to implementation and mitigation strategies	Ongoing	N/A	In Process	Pass & Ongoing	N/A	
	Enter Reviewer Comment						



Achievement Value (AV) Scorecard DY3, Q4 January 1, 2018 - March 31, 2018 (Payment Quarter)

Mount Sinai PPS, LLC - Project 2.b.iv

E	Print					
	Module 2 - Project Implementation Speed	3/31/2017	3/31/2017	Completed	Pass & Complete	0.00
	Enter Revie	ewer Commer	nt			
					Pass & Ongoing	1
	Enter Revie	ewer Commer	nt			
	Total					1.00

	Domain 1 Project Prescribed M	ilestones - Pr	oject 2.b.iv			
AV Driving	Project Requirement and Metric/Deliverable	Required Due Date	Committed Due Date	Milestone Status	Reviewer Status	AVs Awarded
	1. Develop standardized protocols for a Care Transitions Intervention Model with all participating hospitals, partnering with a home care service or other appropriate community agency.	3/31/2017	3/31/2017	Completed	Pass & Complete	N/A
	Enter Reviewer Comment					
	2. Engage with the Medicaid Managed Care Organizations and Health Homes to develop transition of care protocols that will ensure appropriate post-discharge protocols are followed.	9/30/2017	9/30/2017	Completed	Pass & Complete	N/A
	Enter Revie	ewer Commer	nt			
	3. Ensure required social services participate in the project.	9/30/2017	9/30/2017	Completed	Pass & Complete	N/A
	Enter Reviewer Comment					
	4. Transition of care protocols will include early notification of planned discharges and the ability of the transition care manager to visit the patient in the hospital to develop the transition of care services.	3/31/2017	3/31/2017	Completed	Pass & Complete	



	Save & Return Achievement Value (A	AV) Scorecard	d DY3, Q4 Jar	nuary 1, 2018	- March 31, 2018 (Paymo Mount Sinai PPS, LLC - I	
	Enter Revie	wer Commer	nt			
	5. Protocols will include care record transitions with timely updates provided to the members' providers, particularly primary care provider.	3/31/2017	3/31/2017	Completed		N/A
						N/A
						N/A
	Domain 2 Pay for Reporti	ing Project 2	2.b.iv			
	Adult Access to Preventive or Ambulatory Care - 20 to 44 years					0.3333333
						0.3333333
_						0.3333333



Save & Return Achievement Value (AV) Scorecard DY3, Q4 January 1, 2018 - March 31, 2018 (Payment Quarter) Mount Sinai PPS, LLC - Project 2.b.iv

E	Print		•
	CAHPS Measures - Care Coordination with provider up-to-date about care received from other providers	Pass & Ongoing	1
	Enter Reviewer Comment		
		Pass & Ongoing	0.25
	Enter Reviewer Comment		
		Pass & Ongoing	0.25
	Enter Reviewer Comment		
		Pass & Ongoing	0.25
	Enter Reviewer Comment		
		Pass & Ongoing	0.25
	Enter Reviewer Comment		
		Pass & Ongoing	1
	Enter Reviewer Comment		
		Pass & Ongoing	1
	Enter Reviewer Comment		
		Pass & Ongoing	1
	Enter Reviewer Comment		



Achievement Value (AV) Scorecard DY3, Q4 January 1, 2018 - March 31, 2018 (Payment Quarter) Mount Sinai PPS, LLC - Project 2.b.iv

E	Print		
	Medicaid spending on Primary Care and community based behavioral health care	Pass & Ongoing	1
	Enter Reviewer Comment		
	PDI 90– Composite of all measures +/-	Pass & Ongoing	1
	Enter Reviewer Comment		
	Percent of eligible providers with participating agreements with RHIOs, meeting Meaningful Use criteria and able to participate in bidirectional exchange	Pass & Ongoing	1
	Enter Reviewer Comment		
		Pass & Ongoing	1
	Enter Reviewer Comment		
		Pass & Ongoing	1
	Enter Reviewer Comment		
		Pass & Ongoing	1
	Enter Reviewer Comment		
		Pass & Ongoing	1
	Enter Reviewer Comment		
		Pass & Ongoing	1
	Enter Reviewer Comment		



Save & Return Achievement Value (AV) Scorecard DY3, Q4 January 1, 2018 - March 31, 2018 (Payment Quarter) Mount Sinai PPS, LLC - Project 2.b.iv Primary Care - Length of Relationship - Q3 Pass & Ongoing 0.5 Enter Reviewer Comment Pass & Ongoing 0.5 Enter Reviewer Comment Total

	Domain 2 Pay for Performance Project 2.b.iv		
AV Driving	Measure	Reviewer Status	AVS
		Pass & Ongoing	
	Enter Reviewer Comment		
		Pass & Ongoing	
	Enter Reviewer Comment		
		Pass & Ongoing	
	Enter Reviewer Comment		
		Pass & Ongoing	
	Enter Reviewer Comment		
		Fail	
	Enter Reviewer Comment		
		Fail	
	Enter Reviewer Comment		
		Fail	
	Enter Reviewer Comment		
-		Fail	
	Enter Reviewer Comment		
		Pass & Ongoing	



Save & Return	Achievement Value (AV) Scorecard DY3, Q4 January 1, 20	018 - March 31, 2018 (Payme Mount Sinai PPS, LLC - F	-
Print		Wiodill Silidi FF 5, LLC - F	Toject Z.b.iv
	Enter Reviewer Comment		
		Fail	0
	Enter Reviewer Comment		
		Fail	0
	Enter Reviewer Comment		
		Fail	0
	Enter Reviewer Comment		
		Pass & Ongoing	0.5
	Enter Reviewer Comment		
		Pass & Ongoing	0.5
	Enter Reviewer Comment		
	Total		4.00



Print

Achievement Value (AV) Scorecard DY3, Q4 January 1, 2018 - March 31, 2018 (Payment Quarter)

Mount Sinai PPS, LLC - Project 2.b.viii

Project Snapshot					
Project Domain	System Transformation Projects (Domain 2)				
Project ID	2.b.viii				
Project Title	Hospital-Home Care Collaboration Solutions				

Payment Snapshot	
DY3, Q4 Payment Available	\$ 3,726,771
DY3, Q4 Payment Earned	\$ 2,318,880

	2.b.viii Scoresheet								
Domain	Component	Review Status	AVs Available	Net AVs Awarded	Percentage AV	Domain Funding % (DY3)	Domain Funding % (DY3, Q4)	Payment Available (\$)	Net Payment Earned (\$)
	Domain 1 Organizational	Complete	5.00	5.00	100%		27%	993,806	828,171
Domain 1	Project Implementation Speed	N/A	0.00	0.00	0%	40%			
	Patient Engagement Speed	Complete	1.00	0.00	0%				
	Domain 1 Subtotal		6.00	5.00	83%	40%	27%	993,806	828,171
Domain 2	Domain 2 Pay for Reporting (P4R)	Complete	15.00	15.00	100%	10%	7%	248,451	248,451
Domain 2	Domain 2 Pay for Performance (P4P)	Complete	8.00	4.00	50%	50%	67%	2,484,514	1,242,257
	Domain 2 Subtotal		23.00	19.00	83%	60%	73%	2,732,965	1,490,708
Total Complete		29.00	24.00	83%	100%	100%	3,726,771	2,318,880	

Total Project 2.b.viii AVs Awarded: 24 out of 29

Hide Reviewer Comments

	Domain 1 Project Milestones Project 2.b.viii								
AV Driving	Project Requirement and Metric/Deliverable	Required Due Date	Committed Due Date	Milestone Status	Reviewer Status	AVs Awarded			
	Module 1 - Major risks to implementation and mitigation strategies	Ongoing	N/A	In Process	Pass & Ongoing	N/A			
	Enter Reviewer Comment								



Save & Return

Achievement Value (AV) Scorecard DY3, Q4 January 1, 2018 - March 31, 2018 (Payment Quarter) Mount Sinai PPS, LLC - Project 2.b.viii

Print

	Module 2 - Project Implementation Speed	Ongoing	N/A	In Process	Pass & Ongoing	0.00
	Enter Reviewer Comment					
					Fail	0
	Enter Reviewer Comment					
Total					0.00	

	Domain 1 Project Prescribed Milestones - Project 2.b.viii								
AV Driving	Project Requirement and Metric/Deliverable	Required Due Date	Committed Due Date	Milestone Status	Reviewer Status	AVs Awarded			
	1. Assemble Rapid Response Teams (hospital/home care) to facilitate patient discharge to home and assure needed home care services are in place, including, if appropriate, hospice.	9/30/2017	9/30/2017	Completed	Pass & Complete	N/A			
	Enter Revie	wer Commer	t						
•	2. Ensure home care staff have knowledge and skills to identify and respond to patient risks for readmission, as well as to support evidence-based medicine and chronic care management.	3/31/2017	3/31/2017	Completed	Pass & Complete	N/A			
	Enter Reviewer Comment								
	3. Develop care pathways and other clinical tools for monitoring chronically ill patients, with the goal of early identification of potential instability and intervention to avoid hospital transfer.	3/31/2017	3/31/2017	Completed	Pass & Complete				
	Enter Revie	wer Commer	t						



Save & Return

Achievement Value (AV) Scorecard DY3, Q4 January 1, 2018 - March 31, 2018 (Payment Quarter)

Mount Sinai PPS, LLC - Project 2.b.viii

Print	,	, ,	• •	Mount Sinai PPS, LLC - Pro	oject 2.b.v	
4. Educate all staff on care pathways and INTERACT-like principles.	3/31/2017	3/31/2017	Completed	Pass & Complete	N/A	
Enter Revie	wer Commer	nt				
5. Develop Advance Care Planning tools to assist residents and families in expressing and documenting their wishes for near end of life and end of life care.	3/31/2017	3/31/2017	Completed	Pass & Complete		
Enter Revie	wer Commer	nt				
				Pass & Complete		
Enter Reviewer Comment						
7. Educate patient and family/caretakers, to facilitate participation in planning of care.	3/31/2017	3/31/2017	Completed	Pass & Complete	N/A	
Enter Reviewer Comment						
8. Integrate primary care, behavioral health, pharmacy, and other services into the model in order to enhance coordination of care and medication management.	9/30/2017	9/30/2017	Completed	Pass & Complete	N/A	
Enter Reviewer Comment						
				Pass & Complete	N/A	
Enter Reviewer Comment						
				Pass & Complete		



Save & Return Achievement Value (AV) Scorecard DY3, Q4 January 1, 2018 Print	3 - March 31, 2018 (Payment Quarter) Mount Sinai PPS, LLC - Project 2.b.viii
	N/A
Domain 2 Pay for Reporting Project 2.b.viii	
Adult Access to Preventive or Ambulatory Care - 20 to 44 years	0.3333333
	0.3333333
	0.3333333
	1



Save & Return

Achievement Value (AV) Scorecard DY3, Q4 January 1, 2018 - March 31, 2018 (Payment Quarter)

Mount Sinai PPS, LLC - Project 2.b.viii

E	Print	Wibuilt Siliui PP3, LLC - PI	oject 2.b.viii
	Children's Access to Primary Care- 12 to 24 months	Pass & Ongoing	0.25
	Enter Reviewer Comment		
		Pass & Ongoing	0.25
	Enter Reviewer Comment		
		Pass & Ongoing	0.25
	Enter Reviewer Comment		
		Pass & Ongoing	0.25
	Enter Reviewer Comment		
		Pass & Ongoing	1
	Enter Reviewer Comment		
		Pass & Ongoing	1
	Enter Reviewer Comment		
		Pass & Ongoing	1
	Enter Reviewer Comment		
		Pass & Ongoing	1
	Enter Reviewer Comment		



Save & Return

Achievement Value (AV) Scorecard DY3, Q4 January 1, 2018 - March 31, 2018 (Payment Quarter)

Mount Sinai PPS, LLC - Project 2.b.viii

Print	iviount Sinai PPS, LLC - Pr	oject 2.b.vIII
PDI 90– Composite of all measures +/-	Pass & Ongoing	1
Enter Reviewer Comment		
Percent of eligible providers with participating agreements with RHIOs, meeting Meaningful Use criteria and able to participate in bidirectional exchange	Pass & Ongoing	1
Enter Reviewer Comment		
	Pass & Ongoing	1
Enter Reviewer Comment		
	Pass & Ongoing	1
Enter Reviewer Comment		
	Pass & Ongoing	1
Enter Reviewer Comment		
	Pass & Ongoing	1
Enter Reviewer Comment		
	Pass & Ongoing	1
Enter Reviewer Comment		
	Pass & Ongoing	0.5
Enter Reviewer Comment		



Save & Return

Achievement Value (AV) Scorecard DY3, Q4 January 1, 2018 - March 31, 2018 (Payment Quarter)

Mount Sinai PPS, LLC - Project 2.b.viii

Primary Care - Usual Source of Care - Q2	Pass & Ongoing	0.5
Enter Reviewer Comment		
Total		15.00

	Domain 2 Pay for Performance Project 2.b.viii		
AV Driving	Measure	Reviewer Status	Avardad
		Pass & Ongoing	
	Enter Reviewer Comment		
		Pass & Ongoing	
	Enter Reviewer Comment		
		Pass & Ongoing	
	Enter Reviewer Comment		
		Pass & Ongoing	
	Enter Reviewer Comment		
		Fail	
	Enter Reviewer Comment		
		Fail	
	Enter Reviewer Comment		
		Fail	
	Enter Reviewer Comment		
		Fail	
	Enter Reviewer Comment		
		Pass & Ongoing	
_	Enter Reviewer Comment		
		Fail	
	Enter Reviewer Comment		



Save & Return Achievement Value (AV) Scorecard DY3, Q4 January 1, 2018 - March 31, 2018 (Payment Quarter) Mount Sinai PPS, LLC - Project 2.b.viii

Potentially Avoidable Emergency Room Visits	Fail	0
Enter Reviewer Comment		
	Fail	0
Enter Reviewer Comment		
	Pass & Ongoing	0.5
Enter Reviewer Comment		
	Pass & Ongoing	0.5
Enter Reviewer Comment		
Total		4.00



Print

Achievement Value (AV) Scorecard DY3, Q4 January 1, 2018 - March 31, 2018 (Payment Quarter)

Mount Sinai PPS, LLC - Project 2.c.i

	Project Snapshot					
Project Domain	System Transformation Projects (Domain 2)					
Project ID 2.c.i						
	To develop a community based health navigation					
Project Title	service to assist patients to access healthcare					
	services efficiently					

Payment Snapshot	
DY3, Q4 Payment Available	\$ 3,141,429
DY3, Q4 Payment Earned	\$ 2,094,286

	2.c.i Scoresheet									
Domain	Component	Review Status	AVs Available	Net AVs Awarded	Percentage AV	Domain Funding % (DY3)	Domain Funding % (DY3, Q4)	Payment Available (\$)	Net Payment Earned (\$)	
	Domain 1 Organizational	Complete	5.00	5.00	100%	40%	% 27%			
Domain 1	Project Implementation Speed	N/A	0.00	0.00	0%			837,714	837,714	
	Patient Engagement Speed	Complete	1.00	1.00	100%					
	Domain 1 Subtotal		6.00	6.00	100%	40%	27%	837,714	837,714	
Domain 2	Domain 2 Pay for Reporting (P4R)	Complete	15.00	15.00	100%	10%	7%	209,429	209,429	
Domain 2	Domain 2 Pay for Performance (P4P)	Complete	8.00	4.00	50%	50%	67%	2,094,286	1,047,143	
	Domain 2 Subtotal		23.00	19.00	83%	60%	73%	2,303,715	1,256,572	
	Total	Complete	29.00	25.00	86%	100%	100%	3,141,429	2,094,286	

Total Project 2.c.i AVs Awarded: 25 out of 29

Hide Reviewer Comments

	Domain 1 Project Milestones Project 2.c.i							
AV Driving	Project Requirement and Metric/Deliverable		Committed Due Date	Milestone Status	Reviewer Status	AVs Awarded		
	Module 1 - Major risks to implementation and mitigation strategies	Ongoing	N/A	In Process	Pass & Ongoing	N/A		
	Enter Reviewer Comment							



Save & Return

Achievement Value (AV) Scorecard DY3, Q4 January 1, 2018 - March 31, 2018 (Payment Quarter)

Mount Sinai PPS, LLC - Project 2.c.i

Print					
Module 2 - Project Implementation Speed	Ongoing	N/A	Completed	Pass & Complete	0.00
Enter Reviewer Comment					
				Pass & Ongoing	1
Enter Revie	wer Commen	nt			
Total					1.00

	Domain 1 Project Prescribed Milestones - Project 2.c.i								
AV Driving	Project Requirement and Metric/Deliverable	Required Due Date	Committed Due Date	Milestone Status	Reviewer Status	AVs Awarded			
	1. Create community-based health navigation services, with the goal of assisting patients in accessing healthcare services efficiently.			In Process	Pass & Ongoing	N/A			
	Enter Reviewer Comment								
•	2. Develop a community care resource guide to assist the community resources and ensure compliance with protocols, under direction from a collaborating program oversight group of medical/behavioral health, community nursing, and social support services providers. 3/31/2017 Completed				Pass & Complete	N/A			
	Enter Revie	ewer Commer	nt						
	Pass & Complete N/A								
	Enter Reviewer Comment								
					Pass & Ongoing	N/A			
	Enter Revie								



Save & Return Achievement Value (A	AV) Scorecard	d DY3, Q4 Jaı	nuary 1, 2018	- March 31, 2018 (Paymo Mount Sinai PPS, LLC	
Print					
5. Provide community navigators with access to non-clinical resources, such as transportation and housing services.			In Process	Pass & Ongoing	N/A
Enter Revie	wer Commen	nt			
6. Establish case loads and discharge processes to ensure efficiency in the					
system for community navigators who are following patients longitudinally.	3/31/2017	3/31/2017	Completed		N/A
					N/A
					N/A
Domain 2 Pay for Report	ting Project	2.c.i			
Adult Access to Preventive or Ambulatory Care - 20 to 44 years				Pass & Ongoing	0.3333333
					0.3333333
Enter Revie	wer Commer	nt			



Save & Return	Achievement Value (AV) Scorecard DY3, Q4 January 1, 2018	- March 31, 2018 (Payme Mount Sinai PPS, LLC -	
Print	Enter Reviewer Comment		
		Pass & Ongoing	1
	Enter Reviewer Comment		
		Pass & Ongoing	0.25
	Enter Reviewer Comment		
		Pass & Ongoing	0.25
	Enter Reviewer Comment		
		Pass & Ongoing	0.25
	Enter Reviewer Comment		
		Pass & Ongoing	0.25
	Enter Reviewer Comment		
		Pass & Ongoing	1
	Enter Reviewer Comment		
		Pass & Ongoing	1
	Enter Reviewer Comment		
		Pass & Ongoing	



New York State Department of Health Delivery System Reform Incentive Payment (DSRIP) Program

Achievement Value (AV) Scorecard DY3, Q4 January 1, 2018 - March 31, 2018 (Payment Quarter) Mount Sinai PPS, LLC - Project 2.c.i

Print	iviount Sinai PPS, LLC -	Project 2.c.i
Enter Reviewer Comment		
	Pass & Ongoing	1
Enter Reviewer Comment		
PDI 90– Composite of all measures +/-	Pass & Ongoing	1
Enter Reviewer Comment		
Percent of eligible providers with participating agreements with RHIOs, meeting Meaningful Use criteria and able to participate in bidirectional exchange	Pass & Ongoing	1
Enter Reviewer Comment		
	Pass & Ongoing	1
Enter Reviewer Comment		
	Pass & Ongoing	1
Enter Reviewer Comment		
	Pass & Ongoing	1
Enter Reviewer Comment		
	Pass & Ongoing	1
Enter Reviewer Comment		
	Pass & Ongoing	
		1

Save & Return Print	Achievement Value (AV) Scorecard DY3, Q4 January 1, 2018	- March 31, 2018 (Payme Mount Sinai PPS, LLC -	
	Enter Reviewer Comment		
		Pass & Ongoing	0.5
	Enter Reviewer Comment		
		Pass & Ongoing	0.5
	Enter Reviewer Comment		
	Total		15.00

AV Driving	Domain 2 Pay for Performance Project 2.c.i Measure	Reviewer Status	AVS
AV Driving	ivieasure		Awardad
		Pass & Ongoing	
	Enter Reviewer Comment		
		Pass & Ongoing	
	Enter Reviewer Comment		
		Pass & Ongoing	
	Enter Reviewer Comment		
		Pass & Ongoing	
	Enter Reviewer Comment		
		Fail	
	Enter Reviewer Comment		
		Fail	
	Enter Reviewer Comment		
		Fail	
	Enter Reviewer Comment		
		Fail	



Save & Return	Achievement Value (AV) Scorecard DY3, Q4 January 1, 20		-
Print		Mount Sinai PPS, LLC -	Project 2.c.
	Enter Reviewer Comment		
		Pass & Ongoing	1
	Enter Reviewer Comment		
		Fail	0
	Enter Reviewer Comment		
		Fail	0
	Enter Reviewer Comment		
		Fail	0
	Enter Reviewer Comment		
		Pass & Ongoing	0.5
	Enter Reviewer Comment		
		Pass & Ongoing	0.5
	Enter Reviewer Comment		
	Total		4.00



Print

Achievement Value (AV) Scorecard DY3, Q4 January 1, 2018 - March 31, 2018 (Payment Quarter)

Mount Sinai PPS, LLC - Project 3.a.i

	Project Snapshot					
Project Domain Clinical Improvement Projects (Domain 3)						
Project ID 3.a.i						
Project Title	Integration of primary care and behavioral health services					

Payment Snapshot	
DY3, Q4 Payment Available	\$ 2,045,037
DY3, Q4 Payment Earned	\$ 1,400,224

			3.a.i Scores	neet						
Domain	Component	Review Status	AVs Available	Net AVs Awarded	Percentage AV	Domain Funding % (DY3)	Domain Funding % (DY3, Q4)	Payment Available (\$)	Net Payment Earned (\$)	
	Domain 1 Organizational	Complete	5.00	5.00	100%	40%	40% 40%			
Domain 1	Project Implementation Speed	Complete	1.00	0.86	86%			818,015	684,461	
	Patient Engagement Speed	Complete	1.00	0.00	0%					
	Domain 1 Subtotal		7.00	5.86	84%	40%	40%	818,015	684,461	
Domain 3	Domain 3 Pay for Reporting (P4R)	Complete	2.00	2.00	100%	10%	10%	204,504	204,504	
Domain 3	Domain 3 Pay for Performance		8.00	4.00	50%	50%	50%	1,022,519	511,259	
	Domain 3 Subtotal			6.00	60%	60%	60%	1,227,022	715,763	
Total Complete		17.00	11.86	70%	100%	100%	2,045,037	1,400,224		

Total Project 3.a.i AVs Awarded: 11.8571428571429 out of 17

Hide Reviewer Comments

Domain 1 Project Milestones Project 3.a.i							
AV Driving	Project Requirement and Metric/Deliverable	Required Due Date	Committed Due Date	Milestone Status	Reviewer Status	AVs Awarded	
	Module 1 - Major risks to implementation and mitigation strategies	Ongoing	N/A	In Process	Pass & Ongoing	N/A	
	Enter Reviewer Comment						

1



Save & Return Print

Achievement Value (AV) Scorecard DY3, Q4 January 1, 2018 - March 31, 2018 (Payment Quarter) Mount Sinai PPS, LLC - Project 3.a.i

Module 2 - Project Implementation Speed	Ongoing	N/A	In Process	Pass & Ongoing	0.86		
Enter Revie	ewer Commer	nt					
Module 3 - Patient Engagement Speed	Ongoing	N/A	In Process	Fail	0		
Enter Reviewer Comment							

Total

	Domain 1 Project Prescribed Milestones - Project 3.a.i Models 1, 2 and 3									
	☑ 3.a.i Model 1 ☑ 3.a.i Model 2 ☑ 3.a.i Model 3									
Model	AV Project Requirement and Metric/Deliverable Driving		Required Due Date	Committed Due Date	Milestone Status	Reviewer Status	AVs Awarded			
	•	 Co-locate behavioral health services at primary care practice sites. All participating primary care practices must meet 2014 NCQA level 3 PCMH or Advance Primary Care Model standards by DY 3. 	3/31/2018	3/31/2018	Completed	Pass & Complete	0.14285714			
		Enter Reviewer Comment								
		Develop collaborative evidence-based standards of care including medication management and care engagement process.	3/31/2017	3/31/2017	Completed	Pass & Complete	N/A			
3.a.i Model 1		Enter Reviewer Comment								
		3. Conduct preventive care screenings, including behavioral health screenings (PHQ-2 or 9 for those screening positive, SBIRT) implemented for all patients to identify unmet needs.	3/31/2018	3/31/2018	Completed	Pass & Complete	0.14285714			
		Ent	er Reviewer	Comment						



Achievement Value (AV) Scorecard DY3, Q4 January 1, 2018 - March 31, 2018 (Payment Quarter) Mount Sinai PPS, LLC - Project 3.a.i

	Print					Widuit Sinui PPS, LLC -	rroject S.u.r	
		4. Use EHRs or other technical platforms to track all patients engaged in this project.	3/31/2017	3/31/2017	Completed	Pass & Complete	N/A	
		En	ter Reviewer	Comment				
						Pass & Complete	0.14285714	
		En	ter Reviewer	Comment				
		6. Develop collaborative evidence-based standards of care including medication management and care engagement process.	3/31/2017	3/31/2017	Completed	Pass & Complete	N/A	
		En	ter Reviewer	Comment				
3.a.i Model 2		7. Conduct preventive care screenings, including behavioral health screenings (PHQ-2 or 9 for those screening positive, SBIRT) implemented for all patients to identify unmet needs.	3/31/2018	3/31/2018	Completed	Pass & Complete	0.14285714	
		Enter Reviewer Comment						
						Pass & Complete	N/A	
		En	ter Reviewer	Comment				
		9. Implement IMPACT Model at Primary Care Sites.	3/31/2018	3/31/2018	Completed	Pass & Complete	0.14285714	
		Enter Reviewer Comment						
	•	10. Utilize IMPACT Model collaborative care standards, including developing coordinated evidence-based care standards and policies and procedures for care engagement.	3/31/2017	3/31/2017	Completed	Pass & Complete		



Save & Return Achievement Value (AV) Scorecard DY3, Q4 January 1, 2018 - March 31, 2018 (Payment Quarter) Mount Sinai PPS, LLC - Project 3.a.i Print 11. Employ a trained Depression Care Manager meeting 3/31/2017 3/31/2017 Completed N/A requirements of the IMPACT model. N/A 0 0.14285714 N/A **Domain 3 Pay for Reporting** Follow-up care for Children Prescribed ADHD Medications - Continuation Phase 0.5



Save & Return

Achievement Value (AV) Scorecard DY3, Q4 January 1, 2018 - March 31, 2018 (Payment Quarter)

Mount Sinai PPS, LLC - Project 3.a.i

Follow-up care for Children Prescribed ADHD Medications - Initiation Phase

0.5

Domain 3 Pay for Performance

Adherence to Antipsychotic Medications for People with Schizophrenia

0.5

	Adherence to Antinough etic Medications for Deeple with Schizenbronic	0
	Adherence to Antipsychotic Medications for People with Schizophrenia	0
		0.5
		0.5
		1
		•
_		0
		0
		0.5
_		0.5
		0.5
		0.5



Save & Return Achievement Value (AV) Scorecard DY3, Q4 January 1, 2018 - March 31, 2018 (Payment					
Print	Mount Sinai PPS, LLC - I	Project 3.a.i			
Initiation of Alcohol and Other Drug Dependence Treatment (1 visit within 14 days)		0.5			
P4P Measure DY3, Q4					
	Fail	0			
P4P Measure DY3, Q4					
Total		4.00			



Save & Return

Print

Achievement Value (AV) Scorecard DY3, Q4 January 1, 2018 - March 31, 2018 (Payment Quarter)

Mount Sinai PPS, LLC - Project 3.a.iii

Payment Snapshot	
DY3, Q4 Payment Available	\$ 1,710,116
DY3, Q4 Payment Earned	\$ 1,184,866

	3.a.iii Scoresheet								
Domain	Component	Review Status	AVs Available	Net AVs Awarded	Percentage AV	Domain Funding % (DY3)	Domain Funding % (DY3, Q4)	Payment Available (\$)	Net Payment Earned (\$)
	Domain 1 Organizational	Complete	5.00	5.00	100%	40%	40%	684,046	
Domain 1	Project Implementation Speed	Complete	1.00	1.00	100%				586,325
	Patient Engagement Speed	Complete	1.00	0.00	0%				
	Domain 1 Subtotal		7.00	6.00	86%	40%	40%	684,046	586,325
Domain 3	Domain 3 Pay for Reporting (P4R)	Complete	2.00	2.00	100%	10%	10%	171,012	171,012
Domain 5	Domain 3 Pay for Performance (P4P)	Complete	8.00	4.00	50%	50%	50%	855,058	427,529
	Domain 3 Subtotal			6.00	60%	60%	60%	1,026,069	598,541
Total Complete		Complete	17.00	12.00	71%	100%	100%	1,710,116	1,184,866

Total Project 3.a.iii AVs Awarded: 12 out of 17

Hide Reviewer Comments

	Domain 1 Project Milestones Project 3.a.iii							
AV Driving	Project Requirement and Metric/Deliverable	Required Due Date	Committed Due Date	Milestone Status	Reviewer Status	AVs Awarded		
	Module 1 - Major risks to implementation and mitigation strategies	Ongoing	N/A	In Process	Pass & Ongoing	N/A		
	Enter Reviewer Comment							



Save & Return

Achievement Value (AV) Scorecard DY3, Q4 January 1, 2018 - March 31, 2018 (Payment Quarter)

Mount Sinai PPS, LLC - Project 3.a.iii

rillit								
•	Module 2 - Project Implementation Speed	Ongoing	N/A	In Process	Pass & Ongoing	1.00		
	Enter Revie							
					Fail	0		
Enter Reviewer Comment								
	Total					1.00		

	Domain 1 Project Prescribed M	ilestones - Pr	oject 3.a.iii			
AV Driving	Project Requirement and Metric/Deliverable	Required Due Date	Committed Due Date	Milestone Status	Reviewer Status	AVs Awarded
•	Develop a medication adherence program to improve behavioral health medication adherence through culturally-competent health literacy initiatives including methods based on the Fund for Public Health NY's Medication Adherence Project (MAP).	3/31/2018	3/31/2018	Completed	Pass & Complete	0.50
	Enter Revie					
	2. Form care teams including practitioners, care managers including Health Home care managers, social workers and pharmacists who are engaged with the behavioral health population.	3/31/2017	3/31/2017	Completed	Pass & Complete	N/A
	Enter Revie					
					Pass & Complete	N/A
	Enter Revie					
					Pass & Complete	



Save & Return Achievement Value (AV) Scorecard DY3, Q4 January 1, 2018	- March 31, 2018 (Paymer Mount Sinai PPS, LLC - Pr	
Print		
Domain 3 Pay for Reporting		
Follow-up care for Children Prescribed ADHD Medications - Continuation Phase		0.5
		0.5
		1
Domain 3 Pay for Performance		
Adherence to Antipsychotic Medications for People with Schizophrenia		0



Save & Return

Achievement Value (AV) Scorecard DY3, Q4 January 1, 2018 - March 31, 2018 (Payment Quarter)

Mount Sinai PPS, LLC - Project 3.a.iii

Print		
Antidepressant Medication Management - Effective Acute Phase Treatment	Pass & Ongoing	0.5
P4P Measure DY3, Q4		
	Pass & Ongoing	0.5
P4P Measure DY3, Q4		
	Pass & Ongoing	1
P4P Measure DY3, Q4		
	Fail	0
P4P Measure DY3, Q4		
	Fail	0
P4P Measure DY3, Q4		
	Pass & Ongoing	0.5
P4P Measure DY3, Q4		
	Pass & Ongoing	0.5
P4P Measure DY3, Q4		
	Pass & Ongoing	0.5
P4P Measure DY3, Q4		



F	Save & Return Achievement Value (AV) Scorecard DY3, Q4 January 1, 2018 Print	- March 31, 2018 (Paymei Mount Sinai PPS, LLC - Pi	•		
	Initiation of Alcohol and Other Drug Dependence Treatment (1 visit within 14 days)		0.5		
	P4P Measure DY3, Q4				
		Fail	0		
	P4P Measure DY3, Q4				
	Total		4.00		



Print

Achievement Value (AV) Scorecard DY3, Q4 January 1, 2018 - March 31, 2018 (Payment Quarter)

Mount Sinai PPS, LLC - Project 3.b.i

	Project Snapshot					
Project Domain Clinical Improvement Projects (Domain 3)						
Project ID 3.b.i						
Project Title	Evidence-based strategies for disease management in high risk/affected populations. (adult only)					

Payment Snapshot	
DY3, Q4 Payment Available	\$ 1,549,293
DY3, Q4 Payment Earned	\$ 1,443,056

	3.b.i Scoresheet										
Domain	Component	Review Status	AVs Available	Net AVs Awarded	Percentage AV	Domain Funding % (DY3)	Domain Funding % (DY3, Q4)	Payment Available (\$)	Net Payment Earned (\$)		
	Domain 1 Organizational	Complete	5.00	5.00	100%	40%					
Domain 1	Project Implementation Speed	Complete	1.00	0.80	80%		40%	619,717	513,480		
	Patient Engagement Speed	Complete	1.00	0.00	0%						
	Domain 1 Subtotal		7.00	5.80	83%	40%	40%	619,717	513,480		
Domain 3	Domain 3 Pay for Reporting (P4R)	Complete	8.00	8.00	100%	10%	60%	929,576	929,576		
Domain 5	Domain 3 Pay for Performance (P4P)	Complete	0.00	0.00	N/A	50%	0%	-	-		
	Domain 3 Subtotal			8.00	100%	60%	60%	929,576	929,576		
	Total	Complete	15.00	13.80	92%	100%	100%	1,549,293	1,443,056		

Total Project 3.b.i AVs Awarded: 13.8 out of 15

Hide Reviewer Comments

	Domain 1 Project Milestones Project 3.b.i					
AV Driving	Project Requirement and Metric/Deliverable		Committed Due Date	Milestone Status	Reviewer Status	AVs Awarded
	Module 1 - Major risks to implementation and mitigation strategies	Ongoing	N/A	In Process	Pass & Ongoing	N/A
Enter Reviewer Comment						



Save & Return

Achievement Value (AV) Scorecard DY3, Q4 January 1, 2018 - March 31, 2018 (Payment Quarter)

Mount Sinai PPS, LLC - Project 3.b.i

12	Print					
	Module 2 - Project Implementation Speed	Ongoing	N/A	In Process	Pass & Ongoing	0.80
	Enter Reviewer Comment					
					Fail	0
	Enter Revie	ewer Commen	nt			
Total					0.80	

	Domain 1 Project Prescribed Milestones - Project 3.b.i							
AV Driving	Project Requirement and Metric/Deliverable	Required Due Date	Committed Due Date	Milestone Status	Reviewer Status	AVs Awarded		
	1. Implement program to improve management of cardiovascular disease using evidence-based strategies in the ambulatory and community care setting.	3/31/2018	3/31/2018	Completed	Pass & Complete	0.10		
	Enter Revie	Enter Reviewer Comment						
•	2. Ensure that all PPS safety net providers are actively connected to EHR systems with local health information exchange/RHIO/SHIN-NY and share health information among clinical partners, including direct exchange (secure messaging), alerts and patient record look up, by the end of DY 3.	3/31/2018	3/31/2018	Completed	Fail	0.00		
	Enter Reviewer Comment							
	3. Ensure that EHR systems used by participating safety net providers meet Meaningful Use and PCMH Level 3 standards and/or APCM by the end of Demonstration Year 3.	3/31/2018	3/31/2018	Completed	Fail	0.00		
	Enter Revie							
					Pass & Complete			



Achievement Value (AV) Scorecard DY3, Q4 January 1, 2018 - March 31, 2018 (Payment Quarter) Mount Sinai PPS, LLC - Project 3.b.i

	Print				,	.,	
	Enter Reviewer Comment						
	5. Use the EHR to prompt providers to complete the 5 A's of tobacco control (Ask, Assess, Advise, Assist, and Arrange).	3/31/2018	3/31/2018	Completed	Pass & Complete	0.10	
	Enter Revie	wer Commer	nt				
	6. Adopt and follow standardized treatment protocols for hypertension and elevated cholesterol.	3/31/2017	3/31/2017	Completed	Pass & Complete	N/A	
	Enter Revie	wer Commer	nt				
•	7. Develop care coordination teams including use of nursing staff, pharmacists, dieticians and community health workers to address lifestyle changes, medication adherence, health literacy issues, and patient self-efficacy and confidence in self-management.	3/31/2017	3/31/2017	Completed	Pass & Complete	N/A	
	Enter Revie	wer Commer	nt				
	8. Provide opportunities for follow-up blood pressure checks without a copayment or advanced appointment.	3/31/2018	3/31/2018	Completed	Pass & Complete	0.10	
	Enter Reviewer Comment						
	9. Ensure that all staff involved in measuring and recording blood pressure are using correct measurement techniques and equipment.	3/31/2017	3/31/2017	Completed	Pass & Complete	N/A	
	Enter Reviewer Comment						
	10. Identify patients who have repeated elevated blood pressure readings in the medical record but do not have a diagnosis of hypertension and schedule them for a hypertension visit.	3/31/2018	3/31/2018	Completed	Pass & Complete	0.10	
	Enter Revie	wer Commer	nt				
					Pass & Complete		



Achievement Value (AV) Scorecard DY3, Q4 January 1, 2018 - March 31, 2018 (Payment Quarter) Mount Sinai PPS, LLC - Project 3.b.i

F	Print				Mount Sinai PPS, LLC -	Project 3.b.i
	Enter Revie	wer Commer	nt			
	12. Document patient driven self-management goals in the medical record and review with patients at each visit.	3/31/2018	3/31/2018	Completed	Pass & Complete	0.10
	Enter Revie	wer Commer	nt			
	13. Follow up with referrals to community based programs to document participation and behavioral and health status changes.	3/31/2018	3/31/2018	Completed	Pass & Complete	0.10
	Enter Revie	wer Commer	nt			
	14. Develop and implement protocols for home blood pressure monitoring with follow up support.	3/31/2017	3/31/2017	Completed	Pass & Complete	N/A
	Enter Revie	wer Commer	nt			
	15. Generate lists of patients with hypertension who have not had a recent visit and schedule a follow up visit.	3/31/2017	3/31/2017	Completed	Pass & Complete	N/A
	Enter Reviewer Comment					
	16. Facilitate referrals to NYS Smoker's Quitline.	3/31/2017	3/31/2017	Completed	Pass & Complete	N/A
	Enter Revie	wer Commer	nt			
	17. Perform additional actions including "hot spotting" strategies in high risk neighborhoods, linkages to Health Homes for the highest risk	3/31/2018	3/31/2018	Completed	Pass & Complete	0.10
	Enter Reviewer Comment					
	18. Adopt strategies from the Million Hearts Campaign.	3/31/2017	3/31/2017	Completed	Pass & Complete	N/A
	Enter Reviewer Comment					
	19. Form agreements with the Medicaid Managed Care organizations serving the affected population to coordinate services under this project.	3/31/2018	3/31/2018	Completed	Pass & Complete	



Save & Return Achievement Value (AV) Scorecard DY3, Q4 January 1,	2018 - March 31, 2018 (Payment Quarter) Mount Sinai PPS, LLC - Project 3.b.i
	N/A
Domain 3 Pay for Performance and Pay for Reporting	
Aspirin Use	0.5
	0.5
	1
	1
	1



Save & Return

Achievement Value (AV) Scorecard DY3, Q4 January 1, 2018 - March 31, 2018 (Payment Quarter)

Mount Sinai PPS, LLC - Project 3.b.i

Print	,	•
Medical Assistance with Smoking and Tobacco Use Cessation - Advised to Quit	Pass & Ongoing	0.3333333
P4R Measure DY3, Q4		
	Pass & Ongoing	0.3333333
P4R Measure DY3, Q4		
	Pass & Ongoing	0.3333333
P4R Measure DY3, Q4		
	Pass & Ongoing	0.5
P4R Measure DY3, Q4		
	Pass & Ongoing	0.5
P4R Measure DY3, Q4		
	Pass & Ongoing	1
P4R Measure in DY3, Q4		
	Pass & Ongoing	1
P4R Measure DY3, Q4		
Total		8.00



Print

Achievement Value (AV) Scorecard DY3, Q4 January 1, 2018 - March 31, 2018 (Payment Quarter)

Mount Sinai PPS, LLC - Project 3.c.i

Project Snapshot					
Project Domain Clinical Improvement Projects (Domain 3)					
Project ID 3.c.i					
Project Title	Evidence-based strategies for disease management in high risk/affected populations. (adult only)				

Payment Snapshot	
DY3, Q4 Payment Available	\$ 1,610,317
DY3, Q4 Payment Earned	\$ 1,487,626

	3.c.i Scoresheet								
Domain	Component	Review Status	AVs Available	Net AVs Awarded	Percentage AV	Domain Funding % (DY3)	Domain Funding % (DY3, Q4)	Payment Available (\$)	Net Payment Earned (\$)
	Domain 1 Organizational	Complete	5.00	5.00	100%	40%	40% 40%		521,436
Domain 1	Project Implementation Speed	Complete	1.00	0.67	67%			644,127	
	Patient Engagement Speed	Complete	1.00	0.00	0%				
	Domain 1 Subtotal		7.00	5.67	81%	40%	40%	644,127	521,436
Domain 3	Domain 3 Pay for Reporting (P4R)	Complete	6.00	6.00	100%	10%	60%	966,190	966,190
Domain 5	Domain 3 Pay for Performance (P4P)		0.00	0.00	N/A	50%	0%	-	-
	Domain 2 Subtotal			6.00	100%	60%	60%	966,190	966,190
	Total Complete		13.00	11.67	90%	100%	100%	1,610,317	1,487,626

Total Project 3.c.i AVs Awarded: 11.67 out of 13

Hide Reviewer Comments

	Domain 1 Project Milestones Project 3.c.i							
AV Driving	Project Requirement and Metric/Deliverable	Required Due Date	·		Reviewer Status	AVs Awarded		
	Module 1 - Major risks to implementation and mitigation strategies	Ongoing	N/A	In Process	Pass & Ongoing	N/A		
	Enter Reviewer Comment							



Print

Achievement Value (AV) Scorecard DY3, Q4 January 1, 2018 - March 31, 2018 (Payment Quarter) Mount Sinai PPS, LLC - Project 3.c.i

	Module 2 - Project Implementation Speed	Ongoing	N/A	In Process	Pass & Ongoing	0.67	
	Enter Reviewer Comment						
	Module 3 - Patient Engagement Speed	Ongoing	N/A	In Process	Fail	0	
Enter Reviewer Comment							
Total						0.67	

	Domain 1 Project Prescribed Milestones - P	roject 3.c.i						
AV Driving	Project Requirement and Metric/Deliverable	Committed Due Date	Milestone Status	Reviewer Status	AVs Awarded			
	1. Implement evidence-based best practices for disease management, specific to diabetes, in community and ambulatory care settings.	3/31/2018	Completed	Pass & Complete	0.33			
	Enter Reviewer Comment							
	2. Engage at least 80% of primary care providers within the PPS in the implementation of disease management evidence-based best practices.	3/31/2017	Completed	Pass & Complete	N/A			
	Enter Reviewer Comment							
•	3. Develop care coordination teams (including diabetes educators, nursing staff, behavioral health providers, pharmacy, community health workers, and Health Home care managers) to improve health literacy, patient self-efficacy, and patient self-management.	3/31/2017	Completed	Pass & Complete	N/A			
	Enter Reviewer Comment							
	4. Develop "hot spotting" strategies, in concert with Health Homes, to implement programs such as the Stanford Model for chronic diseases in high risk neighborhoods.	3/31/2017	Completed	Pass & Complete	N/A			
	Enter Reviewer Comment							



Print

Achievement Value (AV) Scorecard DY3, Q4 January 1, 2018 - March 31, 2018 (Payment Quarter) Mount Sinai PPS, LLC - Project 3.c.i

5. Ensure coordination with the Medicaid Managed Care organizations serving the target population.	3/31/2018	Completed	Pass & Complete	0.33		
Enter Reviewer Comment						
6. Use EHRs or other technical platforms to track all patients engaged in this project. 3/31/2017 Completed Pass & Complete						
Enter Reviewer Comment						
7. Meet Meaningful Use and PCMH Level 3 standards and/or APCM by the end of Demonstration Year 3 for EHR systems used by participating safety net providers.	3/31/2018	Completed	Fail	0.00		
Enter Reviewer Comment						
Total						

	Domain 3 Pay for Performance and Pay for Reporting						
AV Driving	Measure	Reviewer Status	AVs Awarded				
	Comprehensive Diabetes Care: Hemoglobin A1c (HbA1c) Poor Control (>9.0%) ±	Pass & Ongoing	1				
	P4R Measure in DY3, Q4						
	Comprehensive Diabetes screening – All Four Tests (HbA1c, lipid profile, dilated eye exam, nephropathy monitor)	Pass & Ongoing	1				
	P4R Measure in DY3, Q4						
	Flu Shots for Adults Ages 18 – 64	Pass & Ongoing	1				
	P4R Measure in DY3, Q4						
	Health Literacy (QHL13, 14, and 16)	Pass & Ongoing	1				



Save & Return

Achievement Value (AV) Scorecard DY3, Q4 January 1, 2018 - March 31, 2018 (Payment Quarter)

Mount Sinai PPS, LLC - Project 3.c.i

Trine						
P4R Measure in DY3, Q4						
Medical Assistance with Smoking and Tobacco Use Cessation - Advised to Quit	Pass & Ongoing	0.3333333				
P4R Measure in DY3, Q4						
Medical Assistance with Smoking and Tobacco Use Cessation - Discussed Cessation Medication	Pass & Ongoing	0.3333333				
P4R Measure in DY3, Q4						
Medical Assistance with Smoking and Tobacco Use Cessation - Discussed Cessation Strategies	Pass & Ongoing	0.3333333				
P4R Measure in DY3, Q4						
Prevention Quality Indicator # 1 (DM Short term complication) ±	Pass & Ongoing	1				
P4R Measure in DY3, Q4						
Total		6.00				



Print

Achievement Value (AV) Scorecard DY3, Q4 January 1, 2018 - March 31, 2018 (Payment Quarter)

Mount Sinai PPS, LLC - Project 4.b.ii

	Project Snapshot						
Project Domain	Domain 4: Population-wide Projects: New York's						
Project ID	4.b.ii						
	Increase Access to High Quality Chronic Disease						
Project Title	Preventive Care and Management in Both Clinical						
	and Community Settings						

Payment Snapshot	
DY3, Q4 Payment Available	\$ 1,023,527
DY3, Q4 Payment Earned	\$ 1,023,527

	4.b.ii Scoresheet								
Domain	Component	Review Status	AVs Available	Net AVs Awarded	Percentage AV	Domain Funding % (DY3)	Domain Funding % (DY3, Q4)	Payment Available (\$)	Net Payment Earned (\$)
	Domain 1 Organizational	Complete	5.00	5.00	100%	40%	40% 40	409,411	
Domain 1	Project Implementation Speed	N/A	0.00	0.00	0%				409,411
	Patient Engagement Speed	N/A	0.00	0.00	0%				
	Domain 1 Subtotal		5.00	5.00	100%	40%	40%	409,411	409,411
Domain 4	Domain 4 Pay for Reporting (P4R)	Complete	17.00	17.00	100%	60%	60%	614,116	614,116
Domain 4	Domain 4 Pay for Performance (P4P)	N/A	N/A	N/A	N/A	0%	0%	-	-
	Domain 4 Subtotal			17.00	100%	60%	60%	614,116	614,116
	Total	Complete	22.00	22.00	100%	100%	100%	1,023,527	1,023,527

Total Project 4.b.ii AVs Awarded: 22 out of 22

Hide Reviewer Comments

	Domain 4 Pay for Performance and Pay for Reporting							
AV Driving	Measure	Reviewer Status	AVs Awarded					
	Percentage of premature death (before age 65 years)	Pass & Ongoing	1					
	Enter Reviewer Comment							



Save & Return

Achievement Value (AV) Scorecard DY3, Q4 January 1, 2018 - March 31, 2018 (Payment Quarter)

Mount Sinai PPS, LLC - Project 4.b.ii

Print		•
Percentage of premature death (before age 65 years) – Ratio of Black non-Hispanics to White non-Hispanics	Pass & Ongoing	1
Enter Reviewer Comment		
	Pass & Ongoing	1
Enter Reviewer Comment		
	Pass & Ongoing	1
Enter Reviewer Comment		
	Pass & Ongoing	1
Enter Reviewer Comment		
	Pass & Ongoing	1
Enter Reviewer Comment		
	Pass & Ongoing	1
Enter Reviewer Comment		
	Pass & Ongoing	1
Enter Reviewer Comment		
	Pass & Ongoing	1
Enter Reviewer Comment		



Save & Return

Achievement Value (AV) Scorecard DY3, Q4 January 1, 2018 - March 31, 2018 (Payment Quarter)

Mount Sinai PPS, LLC - Project 4.b.ii

E .	Print		.,
	Percentage of children and adolescents who are obese	Pass & Ongoing	1
	Enter Reviewer Comment		
		Pass & Ongoing	1
	Enter Reviewer Comment		
		Pass & Ongoing	1
	Enter Reviewer Comment		
		Pass & Ongoing	1
	Enter Reviewer Comment		
		Pass & Ongoing	1
	Enter Reviewer Comment		
		Pass & Ongoing	1
	Enter Reviewer Comment		
		Pass & Ongoing	1
	Enter Reviewer Comment		
		Pass & Ongoing	1
	Enter Reviewer Comment		



Save & Return

Achievement Value (AV) Scorecard DY3, Q4 January 1, 2018 - March 31, 2018 (Payment Quarter)

Mount Sinai PPS, LLC - Project 4.b.ii

Print

Total 17.00



Print

Achievement Value (AV) Scorecard DY3, Q4 January 1, 2018 - March 31, 2018 (Payment Quarter)

Mount Sinai PPS, LLC - Project 4.c.ii

Project Snapshot					
Project Domain	Domain 4: Population-wide Projects: New York's				
Project ID	4.c.ii				
Project Title	Increase early access to, and retention in, HIV care				

Payment Snapshot	
DY3, Q4 Payment Available	\$ 1,136,717
DY3, Q4 Payment Earned	\$ 1,136,717

4.c.ii Scoresheet										
Domain	Component	Review Status	AVs Available	Net AVs Awarded	Percentage AV	Domain Funding % (DY3)	Domain Funding % (DY3, Q4)	Payment Available (\$)	Net Payment Earned (\$)	
	Domain 1 Organizational	Complete	5.00	5.00	100%	40%	40%	454,687		
Domain 1	Project Implementation Speed	N/A	0.00	0.00	0%				454,687	
	Patient Engagement Speed	N/A	0.00	0.00	0%					
	Domain 1 Subtotal			5.00	100%	40%	40%	454,687	454,687	
Domain 4	Domain 4 Pay for Reporting (P4R)	Complete	11.00	11.00	100%	60%	60%	682,030	682,030	
Domain 4	Domain 4 Pay for Performance (P4P)	N/A	N/A	N/A	N/A	0%	0%	-	-	
	Domain 4 Subtotal			11.00	100%	60%	60%	682,030	682,030	
	Total	Complete	16.00	16.00	100%	100%	100%	1,136,717	1,136,717	

Total Project 4.c.ii AVs Awarded: 16 out of 16

Hide Reviewer Comments

Domain 4 Pay for Performance and Pay for Reporting - Project 4.c.ii (all Milestones are P4R in DY2)					
AV Driving	Measure	Reviewer Status	AVs Awarded		
	Age-adjusted preventable hospitalizations rate per 10,000 - Aged 18+ years – Ratio of Hispanics to White non-Hispanics	Pass & Ongoing	1		
	Enter Reviewer Comment				



Save & Return Achievement Value (AV) Scorecard DY3, Q4 January 1, 2018 - March 31, 2018 (Payment Quarter) Mount Sinai PPS, LLC - Project 4.c.ii Print Newly diagnosed HIV case rate per 100,000 Pass & Ongoing 1 Enter Reviewer Comment Pass & Ongoing 1

Enter Reviewer Comment



Save & Return Achievement Value (AV) Scorecard DY3, Q4 January 1, 2018 Print	3 - March 31, 2018 (Payme Mount Sinai PPS, LLC -	-
Age-adjusted preventable hospitalizations rate per 10,000 - Aged 18+ years		1
Enter Reviewer Comment		
	Pass & Ongoing	1
Enter Reviewer Comment		
Total		11.00