

Achievement Value (AV) Scorecard Bronx Partners for Healthy Communities

	General Instructions	
Step	Description/Link	Image
1. Enable Content	Click "Enable Content" at the top of the screen to enable macros.	SECURITY WARNING Macros have been disabled. Enable Content
2. Review AV Scorecard Overview	The AV scorecard Overview is a summary of the report	Click to Access AV Scorecard Overview

	Functionality	
Step	Description/Link	Image
1. Print	All tabs include a print button in the upper left hand corner. The AV Scorecard Overview tab also includes a "Print All" button which will print all relevany reports.	Print All
	The AV Scorecard Overview tab is the landing page from which detailed project reports can be viewed. From the AV Scorecard Overview" click the relevant project button to access the project tab. From the project tab click "Save and Return" to access the AV Scorecard Overview	Project Link (click on the purple fink below to access each below/dull project report) Domain 1- Organizational [All Projects] All Adjustments (column 1) 2-31 2-31 3-34 3-34 2-34 2-34 2-34 3-34
3. Show or Hide reviewer comments	Each project tab includes a Show/Hide Reviewer Comments button on the left hand side of the screen. Click "Show Reviewer Comments" to show comments and "Hide Reviewer Comments" to hide comments.	Hide Reviewer Comments



Print Summary

Print All

Achievement Value (AV) Scorecard Bronx Partners for Healthy Communities

	PPS Information
Quarter	DY3,Q4 January 1, 2018 - March 31, 2018 (Payment Quarter)
PPS	Bronx Partners for Healthy Communities
PPS Number	36

4	chievement \	/alue (AV) Sco	recard Summa	ary		
Project Link (click on the purple link below to access		AV I	Data		Payme	ent Data
each individual project report)	AVs Available	AVs Awarded	AV Adjustment	Net AVs Awarded	DY3, Q4 Payment Available	DY3, Q4 Payment Earned
Domain I Organizational (All Projects)	5.00	5.00	0.00	5.00		nds are embedded oject's payment
2.a.i	29.00	23.00	0.00	23.00	\$ 5,647,527	\$ 3,043,390
2.a.iii	30.00	23.60	0.00	23.60	\$ 4,547,563	\$ 2,410,209
2.b.iii	29.00	24.00	0.00	24.00	\$ 4,101,661	\$ 2,392,636
2.b.iv	30.00	25.00	0.00	25.00	\$ 4,155,608	\$ 2,424,104
3.a.i	17.00	14.00	0.00	14.00	\$ 2,494,644	\$ 2,040,262
3.b.i	15.00	15.00	0.00	15.00	\$ 1,878,971	\$ 1,878,971
3.c.i	13.00	13.00	0.00	13.00	\$ 1,976,043	\$ 1,976,043
3.d.ii	12.00	10.00	0.00	10.00	\$ 2,018,626	\$ 1,379,395
4.a.iii	16.00	16.00	0.00	16.00	\$ 1,426,873	\$ 1,426,873



Print Summary Print All				Bro		(AV) Scorecard by Communities
4.c.ii	16.00	16.00	0.00	16.00	\$ 1,355,529	\$ 1,355,529
AV Adjustments (Column F)						
Total	207.00	179.60	0.00	179.60	\$ 29,603,046	\$ 20,327,412



Print

Domain I Organizational Scoresheet									
Domain I Organizational	Review Status	AVs Available	AVs Awarded	Adjustments	Net AVs	AV Percentage			
Workforce Strategy	Complete	1.00	1.00	0.00	1.00	100%			
Section 01 - Budget	Complete	1.00	1.00	0.00	1.00	100%			
Section 02 - Governance	Complete	1.00	1.00	0.00	1.00	100%			
Section 03 - Financial Sustainability	Complete	1.00	1.00	0.00	1.00	100%			
Section 04 - Cultural Competency & Health Literacy	Complete	1.00	1.00	0.00	1.00	100%			
Section 05 - IT Systems and Processes	Complete	N/A	N/A	N/A	N/A	N/A			
Section 06 - Performance Reporting	Complete	N/A	N/A	N/A	N/A	N/A			
Section 07 - Practitioner Engagement	Complete	N/A	N/A	N/A	N/A	N/A			
Section 08 - Population Health Management	Complete	N/A	N/A	N/A	N/A	N/A			
Section 09 - Clinical Integration	Complete	N/A	N/A	N/A	N/A	N/A			
Section 10 - General Project Reporting	Complete	N/A	N/A	N/A	N/A	N/A			

	Workforce Strategy							
	•							
Workforce Strategy Budget Updates		Workforce Strategy Spending (Baseline)	Ongoing	N/A	Completed			



Save & Return Print

	Define target workforce state (in line with DSRIP program's goals)	N/A	N/A	In Process	Pass & Ongoing
	Create a workforce transition roadmap for achieving defined target workforce	N/A	N/A	In Process	Pass & Ongoing
dditional 'orkforce rategy	3. Perform detailed gap analysis between current state assessment of workforce and projected future state	N/A	N/A	In Process	Pass & Ongoing
ıdget					
pdates on AV- riving)	4. Produce a compensation and benefit analysis, covering impacts on both retrained and redeployed staff, as well as new hires, particularly focusing on full and partial placements	6/30/2016	N/A	Completed	Pass & Complete
	5. Develop training strategy	9/30/2016	N/A	Completed	Pass & Complete
	Major Risks to Implementation & Risk Mitigation Strategies	N/A	N/A	In Process	Pass & Ongoing



Print

	Major Dependencies on Organizational Workstreams	N/A	N/A	In Process	
Additional	Roles and Responsibilities	N/A	N/A	In Process	
Workforce					N/A
Strategy Topic Areas	Key Stakeholders	N/A	N/A	In Process	
			I		
	IT Expectations	N/A	N/A	In Process	
	Progress Reporting	N/A	N/A	In Process	
		Total			1

			Section 01 -	Budget			
Process Measure	AV Driving	Milestone	Required Due Date	Committed Due Date	Milestone Status	Reviewer Status	AV Awarded
		Module 1.1 - PPS Budget Report (Baseline)	Ongoing	N/A	Completed	Pass & Complete	
		Module 1.2 - PPS Budget Report (Quarterly	Ongoing	N/A	In Process	Pass & Ongoing	



	Print			2.0		y communices Bomain 1 or	3
Quarterly Project							
Reports, Project		Module 1.3 - PPS Flow of Funds (Baseline)	Ongoing	N/A	Completed		1
Budget and Flow of							
	_						
		Quarterly Progress Reports	N/A	N/A	In Process		

	Section 02 - Governance					
		1. Finalize governance structure and sub- committee structure	6/30/2015	N/A	Completed	
Governance		2. Establish a clinical governance structure, including clinical quality	12/31/2015	N/A	Completed	
Structure Updates		committees for each DSRIP project				
		3. Finalize bylaws and policies or Committee Guidelines where applicable	9/30/2015	N/A	Completed	



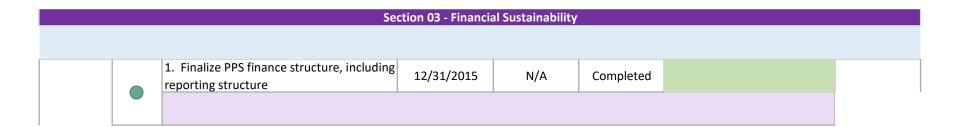
Print

		4. Establish governance structure		_			
Governance		reporting and monitoring processes	12/31/2015	N/A	Completed	Pass & Complete	
Process Jpdate							
	•	5. Finalize community engagement plan, including communications with the public and non-provider organizations (e.g. schools, churches, homeless services,	6/30/2016	N/A	Completed	Pass & Complete	
		6. Finalize partnership agreements or contracts with CBOs	N/A	N/A	Completed	Pass & Complete	
dditional – overnance filestones non AV-							
	•	7. Finalize agency coordination plan aimed at engaging appropriate public sector agencies at state and local levels (e.g. local departments of health and	N/A	N/A	Completed	Pass & Complete	N/A
riving)							
		8. Finalize workforce communication and engagement plan	3/31/2016	N/A	Completed	Pass & Complete	
		9. Inclusion of CBOs in PPS Implementation	6/30/2016	N/A	Completed	Pass & Complete	
		Major Risks to Implementation & Risk Mitigation Strategies	N/A	N/A	In Process	Pass & Ongoing	



Save & Return Print

Additional Governance Topic Areas	Major Dependencies on Organizational Workstreams	N/A	N/A	In Process	
	Roles and Responsibilities	N/A	N/A	In Process	
	Key Stakeholders	N/A	N/A	In Process	111/
	IT Expectations	N/A	N/A	In Process	
	Progress Reporting	N/A	N/A	In Process	





Print

	•	2. Perform network financial health current state assessment and develop financial sustainability strategy to address key issues.	3/31/2016	N/A	Completed	Pass & Complete
Financial						
Stability Update		Finalize Compliance Plan consistent with New York State Social Services Law 363-d	12/31/2015	N/A	Completed	Pass & Complete
		4. Develop a Value Based Needs Assessment "VNA"	3/31/2017	N/A	Completed	Pass & Complete
		Major Risks to Implementation & Risk Mitigation Strategies	N/A	N/A	In Process	Pass & Ongoing
		Major Dependencies on Organizational Workstreams	N/A	N/A	In Process	Pass & Ongoing
		Roles and Responsibilities	N/A	N/A	In Process	Pass & Ongoing
Additional Financial						
Stability Topic Areas		Key Stakeholders	N/A	N/A	In Process	Pass & Ongoing

1



Save & Return Print

N/A	N/A	In Process	Pass & Ongoing
			. add & ongoing
N/A	N/A	In Process	Pass & Ongoing
	N/A Total		

		Section 04	- Cultural Compe	tency & Health	Literacy		
Process Measure	AV Driving	Milestone	Required Due Date	Committed Due Date	Milestone Status	Reviewer Status	AV Awarded
		Finalize cultural competency / health literacy strategy.	12/31/2015	N/A	Completed	Pass & Complete	
Cultural							
Competency /Health Literacy		2. Develop a training strategy focused on addressing the drivers of health disparities (beyond the availability of language-appropriate material).	6/30/2016	N/A	Completed	Pass & Complete	1
		Major Risks to Implementation & Risk Mitigation Strategies	N/A	N/A	In Process	Pass & Ongoing	
		Major Dependencies on Organizational Workstreams	N/A	N/A	In Process	Pass & Ongoing	



Save & Return Print

Additional		Roles and Responsibilities	N/A	N/A	In Process	
Cultural Competency						
/Health Literacy Topic Areas		Key Stakeholders	N/A	N/A	In Process	19/75
		IT Expectations	N/A	N/A	In Process	
_						
		Progress Reporting	N/A	N/A	In Process	

	Section 05 - IT Systems and Processes							
•	1. Perform current state assessment of IT capabilities across network, identifying any critical gaps, including readiness for data sharing and the implementation of interoperable IT platform(s).	12/31/2015	N/A	Complete				
	Develop an IT Change Management Strategy.	3/31/2016	N/A	Complete				



Save & Return Print

'					
IT Systems and Processes	3. Develop roadmap to achieving clinical data sharing and interoperable systems across PPS network	N/A	N/A	In Process	Pass & Ongoing
	4. Develop a specific plan for engaging attributed members in Qualifying Entities	N/A	N/A	In Process	Pass & Ongoing
`					
	5. Develop a data security and confidentiality plan.	6/30/2016	N/A	Complete	Pass & Complete
\					
	Major Risks to Implementation & Risk Mitigation Strategies	N/A	N/A	In Process	Pass & Ongoing
\					
	Major Dependencies on Organizational Workstreams	N/A	N/A	In Process	Pass & Ongoing
\					
Additional IT Systems and	Roles and Responsibilities	N/A	N/A	In Process	Pass & Ongoing
Processes Topic Areas					
	Key Stakeholders	N/A	N/A	In Process	Pass & Ongoing



Print						
	Progress Reporting	N/A	N/A	In Process	Pass & Ongoing	
		Total				

		Sec	ction 06 - Perforn	nance Reporting			
Process Measure	AV Driving	Milestone	Required Due Date	Committed Due Date	Milestone Status	Reviewer Status	AV Awarded
	•	Establish reporting structure for PPS-wide performance reporting and communication.	3/31/2016	N/A	Completed	Pass & Complete	N/A
Performanc e Reporting	•	2. Develop training program for organizations and individuals throughout the network, focused on clinical quality and performance reporting.	6/30/2016	N/A	Completed	Pass & Complete	N/A
		Major Risks to Implementation & Risk Mitigation Strategies	N/A	N/A	In Process	Pass & Ongoing	
		Major Dependencies on Organizational Workstreams	N/A	N/A	In Process	Pass & Ongoing	
		Roles and Responsibilities	N/A	N/A	In Process	Pass & Ongoing	



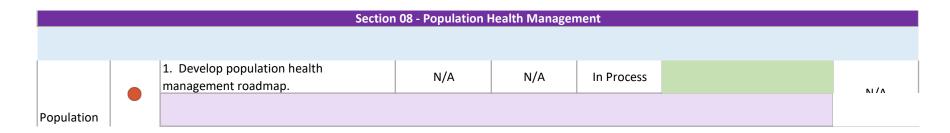
	Print			Bronx Par	tners for Healthy	y Communities - Domain 1 Orgo
Additional Performanc						
e Reporting Topic Areas		Key Stakeholders	N/A	N/A	In Process	Pass & Ongoing
		IT Expectations	N/A	N/A	In Process	Pass & Ongoing
		Progress Reporting	N/A	N/A	In Process	Pass & Ongoing
			Total			

Section 07 - Practitioner Engagement										
Process Measure	AV Driving	Milestone	Required Due Date	Committed Due Date	Milestone Status	Reviewer Status	AV Awarded			
	•	1. Develop Practitioners communication and engagement plan.	3/31/2016	N/A	Completed	Pass & Complete				
Practitioner Engagement	•	2. Develop training / education plan targeting practioners and other professional groups, designed to educate them about the DSRIP program and your PPS-specific quality improvement agenda.	6/30/2016	N/A	Completed	Pass & Complete	N/A			
		Major Risks to Implementation & Risk Mitigation Strategies	N/A	N/A	In Process	Pass & Ongoing				



Save & Return Print

Additional Practitioner Engagement Topic Areas						ı
	Major Dependencies on Organizational Workstreams	N/A	N/A	In Process		
		ı		1		
	Roles and Responsibilities	N/A	N/A	In Process		
						ı
	Key Stakeholders	N/A	N/A	In Process		
						ı.
	IT Expectations	N/A	N/A	In Process		
						ı
	Progress Reporting	N/A	N/A	In Process		



Save & Return Print

Health		2. Finalize PPS-wide bed reduction plan.	N/A	N/A	In Process		
			,	,			NI/A
		Major Risks to Implementation & Risk Mitigation Strategies	N/A	N/A	In Process		
		Major Dependencies on Organizational Workstreams	N/A	N/A	In Process		19/0
		Roles and Responsibilities	N/A	N/A	In Process		
Additional Population							
Health Topic Areas		Key Stakeholders	N/A	N/A	In Process		
		IT Expectations	N/A	N/A	In Process		
		Progress Reporting	N/A	N/A	In Process		



Print

Process Measure	AV Driving	Milestone	Required Due Date	Committed Due Date	Milestone Status	Reviewer Status	AV Awarded
		1. Perform a clinical integration 'needs assessment'.	12/31/2016	N/A	Completed	Pass & Complete	N/A
Clinical							N/A
Integration		2. Develop a Clinical Integration strategy.	3/31/2016	N/A	Completed	Pass & Complete	N/A
							,//.
		Major Risks to Implementation & Risk Mitigation Strategies	N/A	N/A	In Process	Pass & Ongoing	
		Major Dependencies on Organizational Workstreams	N/A	N/A	In Process	Pass & Ongoing	
		Roles and Responsibilities	N/A	N/A	In Process	Pass & Ongoing	
Additional Clinical							N/A
Integration Topic Areas		Key Stakeholders	N/A	N/A	In Process	Pass & Ongoing	,
		IT Expectations	N/A	N/A	In Process	Pass & Ongoing	
		Progress Reporting	N/A	N/A	In Process	Pass & Ongoing	



Save & Return	Achievement Value (AV) Scorecard DY3,Q4 January 1, 2018 - March 31, 20				
Print	Bronx Partners for Healthy Communities - Domain 1 Organiz				
	Total	0			



Save & Return

Print

Achievement Value (AV) Scorecard DY3,Q4 January 1, 2018 - March 31, 2018 (Payment Quarter)

Bronx Partners for Healthy Communities AV Adjustments

AV Adjustment Scoresheet									
	AVs Per	Total	Total AVs	Total AV	Awarded	Adiusted	Net A	AVs Awarded	
Adjustment	Project	Projects	Available	Net	Percentage	Aujusteu AVs	Net	Percentage AV	
	Project	Selected Av	Available	Awarded	orded AV Awar		Awarded	reiteiltage AV	
Organizational Adjustments (applied to all projects)	5.00	10.00	50.00	50.00	100%	0.00	50.00	100%	
Project Adjustments (applied to one project only)	Various	10.00	157.00	129.60	83%	0.00	129.60	83%	
Total			207.00	179.60	87%	0.00	179.60	87%	

□ Organizational

☐ Project Adjustments

No AV Adjustments



Please note that there are no AV adjustments for Bronx Partners for Healthy Communities in DY2, Q1

5,647,527 3,043,390



Save & Return

Print

Achievement Value (AV) Scorecard DY3,Q4 January 1, 2018 - March 31, 2018 (Payment Quarter)

Bronx Partners for Healthy Communities - Project 2.a.i

Project Snapshot	Payment Snapshot				
	DY3, Q4 Payment Available	\$			
	DY3, Q4 Payment Earned	\$			

			2.a.i Scores	heet					
Domain	Component	Review Status	AVs Available	Net AVs Awarded	Percentage AV	Domain Funding % (DY3)	Domain Funding % (DY3, Q4)	Payment Available (\$)	Net Payment Earned (\$)
	Domain 1 Organizational	Complete	5.00	5.00	100%	40%	27%		
Domain 1	Project Implementation Speed	Complete	1.00	0.00	0%			1,506,007	1,255,006
	Patient Engagement Speed	N/A	0.00	0.00	0%				
	Domain 1 Subtotal		6.00	5.00	83%	40%	27%	1,506,007	1,255,006
Domain 2	Domain 2 Pay for Reporting (P4R)	Complete	15.00	15.00	100%	10%	7%	376,502	376,502
Domain 2	Domain 2 Pay for Performance (P4P	Complete	8.00	3.00	38%	50%	67%	3,765,018	1,411,882
Domain 2 Subtotal			23.00	18.00	78%	60%	73%	4,141,520	1,788,384
	Total	Complete	29.00	23.00	79%	100%	100%	5,647,527	3,043,390

Total Project 2.a.i AVs Awarded: 23 out of 29

Hide Reviewer Comments

	Domain 1 Project Milestones Project 2.a.i							
AV Driving	Project Requirement and Metric/Deliverable	Required Due Date	Committed Due Date	Milestone Status	Reviewer Status	AVs Awarded		
	Module 1 - Major risks to implementation and mitigation strategies	Ongoing	N/A		Pass & Ongoing	N/A		
	Enter Reviewer Comment							



Achievement Value (AV) Scorecard DY3,Q4 January 1, 2018 - March 31, 2018 (Payment Quarter) Bronx Partners for Healthy Communities - Project 2.a.i

Print

Module 2 - Project Implementation Speed	Ongoing	N/A	In Process	Pass & Ongoing	0.00
Enter Revie	wer Commen	nt			
Total					0.00

	Domain 1 Project Prescribed M	lilestones P	roject 2.a.i					
AV Driving	Project Requirement and Metric/Deliverable	Required Due Date	Committed Due Date	Milestone Status	Reviewer Status	AVs Awarded		
	1. All PPS providers must be included in the Integrated Delivery System. The IDS should include all medical, behavioral, post-acute, long-term care, and community-based service providers within the PPS network; additionally, the IDS structure must include payers and social service organizations, as necessary to support its strategy.			In Process	Pass & Ongoing	N/A		
	Enter Reviewer Comment							
	2. Utilize partnering HH and ACO population health management systems and capabilities to implement the PPS' strategy towards evolving into an IDS.	3/31/2017	3/31/2017	In Process	Pass & Complete	N/A		
	Enter Reviewer Comment							
	3. Ensure patients receive appropriate health care and community support, including medical and behavioral health, post-acute care, long term care and public health services.	3/31/2017	3/31/2017	In Process	Pass & Complete	N/A		
	Enter Reviewer Comment							
•	4. Ensure that all PPS safety net providers are actively sharing EHR systems with local health information exchange/RHIO/SHIN-NY and sharing health information among clinical partners, including directed exchange (secure messaging), alerts and patient record look up, by the end of Demonstration Year (DY) 3.	3/31/2018	3/31/2018	Completed	Fail			



Save & Return Print

	Enter Revie	wer Commer	nt			
	5. Ensure that EHR systems used by participating safety net providers meet Meaningful Use and PCMH Level 3 standards and/or APCM by the end of Demonstration Year 3.	3/31/2018	3/31/2018	Completed	Fail	0.00
	Enter Revie	wer Commer	nt			
	6. Perform population health management by actively using EHRs and other IT platforms, including use of targeted patient registries, for all participating safety net providers.			In Process	Pass & Ongoing	N/A
	Enter Revie	wer Commer	nt			
•	7. Achieve 2014 Level 3 PCMH primary care certification and/or meet state-determined criteria for Advanced Primary Care Models for all participating PCPs, expand access to primary care providers, and meet EHR Meaningful Use standards by the end of DY 3.	3/31/2018	3/31/2018	Completed	Fail	0.00
	Enter Revie	wer Commer	nt			
	8. Contract with Medicaid Managed Care Organizations and other payers, as appropriate, as an integrated system and establish value-based payment arrangements.			In Process	Pass & Ongoing	N/A
	Enter Revie	wer Commer	nt			
	9. Establish monthly meetings with Medicaid MCOs to discuss utilization trends, performance issues, and payment reform.	3/31/2017	3/31/2017	In Process	Pass & Complete	N/A
	Enter Revie	wer Commer	nt			
					Pass & Ongoing	N/A
	Enter Revie	wer Commer	nt			



Save & Return Achievement Value (AV) Scorecard DY3,Q4 January 1, 2018 - March 31, 2018 (Payment Quarter) Bronx Partners for Healthy Communities - Project 2.a.i Print 11. Engage patients in the integrated delivery system through outreach and navigation activities, leveraging community health workers, peers, N/A In Process and culturally competent community-based organizations, as Domain 2 Pay for Reporting - Project 2.a.i Adult Access to Preventive or Ambulatory Care - 20 to 44 years 0.3333333 0.3333333 0.3333333 1 0.25



able to participate in bidirectional exchange

New York State Department of Health Delivery System Reform Incentive Payment (DSRIP) Program

Pass & Ongoing

Save & Return Achievement Value (AV) Scorecard DY3,Q4 January 1, 2018 - March 31, 2018 (Payment Quarter) Bronx Partners for Healthy Communities - Project 2.a.i Print Enter Reviewer Comment Pass & Ongoing 0.25 Enter Reviewer Comment Pass & Ongoing 0.25 Enter Reviewer Comment Pass & Ongoing 1 Enter Reviewer Comment PDI 90- Composite of all measures +/-Pass & Ongoing 1

Enter Reviewer Comment

Percent of eligible providers with participating agreements with RHIOs, meeting Meaningful Use criteria and



15.00

Save & Return Achievement Value (AV) Scorecard DY3,Q4 January 1, 2018 - March 31, 2018 (Payment Quarter) Bronx Partners for Healthy Communities - Project 2.a.i Print Enter Reviewer Comment Pass & Ongoing 1 Enter Reviewer Comment Pass & Ongoing 0.5 Enter Reviewer Comment Pass & Ongoing 0.5 Enter Reviewer Comment

Total



Save & Return

Print

	Domain 2 Pay for Performance - Project 2.a.i	
	Adult Access to Preventive or Ambulatory Care - 20 to 44 years	0
		0
		0
		0
_		1
		0
		0
		0
		0
		1
		0
		1
		0
		0
		0
		0



Print

Achievement Value (AV) Scorecard DY3,Q4 January 1, 2018 - March 31, 2018 (Payment Quarter)

Bronx Partners for Healthy Communities - Project 2.a.iii

	Project Snapshot			
Project Domain	System Transformation Projects (Domain 2)			
Project ID	2.a.iii			
	Health Home At-Risk Intervention Program:			
Project Title	Proactive management of higher risk patients not			
	currently eligible for Health Homes through access			

Payment Snapshot	
DY3, Q4 Payment Available	\$ 4,547,563
DY3, Q4 Payment Earned	\$ 2,410,209

	2.a.iii Scoresheet								
Domain	Component	Review Status	AVs Available	Net AVs Awarded	Percentage AV	Domain Funding % (DY3)	Domain Funding % (DY3, Q4)	Payment Available (\$)	Net Payment Earned (\$)
	Domain 1 Organizational	Complete	5.00	5.00	100%				
Domain 1	Project Implementation Speed	Complete	1.00	0.60	60%	40%	27%	1,212,684	970,147
	Patient Engagement Speed	Complete	1.00	0.00	0%				
	Domain 1 Subtotal		7.00	5.60	80%	40%	27%	1,212,684	970,147
Domain 2	Domain 2 Pay for Reporting (P4R)	Complete	15.00	15.00	100%	10%	7%	303,171	303,171
Domain 2	Domain 2 Pay for Performance (P4P)	Complete	8.00	3.00	38%	50%	67%	3,031,709	1,136,891
	Domain 2 Subtotal		23.00	18.00	78%	60%	73%	3,334,880	1,440,062
	Total	Complete	30.00	23.60	79%	100%	100%	4,547,563	2,410,209

Total Project 2.a.iii AVs Awarded: 23.6 out of 30

Hide Reviewer Comments

	Domain 1 Project Milesto	nes Project	2.a.iii			
AV Driving	Project Requirement and Metric/Deliverable	Required Due Date	Committed Due Date	Milestone Status	Reviewer Status	AVs Awarded
	Module 1 - Major risks to implementation and mitigation strategies	Ongoing	N/A	Completed	Pass & Ongoing	N/A
	Enter Revie	wer Commer	nt			



je.	Print					
	Module 2 - Project Implementation Speed	Ongoing	N/A	Completed	Pass & Ongoing	0.60
	Enter Revie	wer Commer	nt			
					Fail	0
	Enter Revie	wer Commen	nt			
	Total					0.60

	Domain 1 Project Prescribed M	ilestones - Pr	oject 2.a.iii			
AV Driving	Project Requirement and Metric/Deliverable	Required Due Date	Committed Due Date	Milestone Status	Reviewer Status	AVs Awarded
	Develop a Health Home At-Risk Intervention Program, utilizing participating HHs as well as PCMH/APC PCPs in care coordination within the program.	3/31/2017	3/31/2017	Completed	Pass & Complete	N/A
	Enter Revie	wer Commer	nt			
•	2. Ensure all primary care providers participating in the project meet NCQA (2011) accredited Patient Centered Medical Home, Level 3 standards and will achieve NCQA 2014 Level 3 PCMH and/or Advanced Primary Care accreditation by Demonstration Year (DY) 3.	3/31/2018	3/31/2018	Completed	Fail	0.00
	Enter Revie	wer Commer	nt			
•	3. Ensure that all participating safety net providers are actively sharing EHR systems with local health information exchange/RHIO/SHIN-NY and sharing health information among clinical partners, including direct exchange (secure messaging), alerts and patient record look up.	3/31/2018	3/31/2018	Completed	Pass & Complete	0.20
	Enter Revie	wer Commer	nt			



Print

	11111					
	4. Ensure that EHR systems used by participating safety net providers meet Meaningful Use and PCMH Level 3 standards and/or APCM.	3/31/2018	3/31/2018	Completed	Fail	0.00
	Enter Revie	wer Commen	nt			
	5. Perform population health management by actively using EHRs and other IT platforms, including use of targeted patient registries, for all participating safety net providers.	3/31/2018	3/31/2018	Completed	Pass & Complete	0.20
	Enter Revie	wer Commer	nt			
	6. Develop a comprehensive care management plan for each patient to engage him/her in care and to reduce patient risk factors.	3/31/2018	3/31/2018	Completed	Pass & Complete	0.20
	Enter Revie	ewer Commer	nt			
	7. Establish partnerships between primary care providers and the local Health Home for care management services. This plan should clearly delineate roles and responsibilities for both parties.	3/31/2017	3/31/2017	Completed	Pass & Complete	N/A
	Enter Revie	wer Commen	nt			
•	8. Establish partnerships between the primary care providers, in concert with the Health Home, with network resources for needed services. Where necessary, the provider will work with local government units (such as SPOAs and public health departments).	3/31/2017	3/31/2017	Completed	Pass & Complete	N/A
	Enter Reviewer Comment					
•	9. Implement evidence-based practice guidelines to address risk factor reduction as well as to ensure appropriate management of chronic diseases. Develop educational materials consistent with cultural and linguistic needs of the population.	3/31/2017	3/31/2017	Completed	Pass & Complete	N/A
		wer Commen	nt			
	Total					0.60

Save & Return

	Print Partners	s for Healthy Communities - Project 2.a.iii
	Domain 2 Pay for Reporting Project 2.a.iii	
•	Adult Access to Preventive or Ambulatory Care - 20 to 44 years	0.3333333
		0.3333333
		0.3333333
		1
		0.25
		0.25
		0.25



Save & Return

Print		
Children's Access to Primary Care- 12 to 19 years	Pass & Ongoing	0.25
Enter Reviewer Comment		
	Pass & Ongoing	1
Enter Reviewer Comment		
	Pass & Ongoing	1
Enter Reviewer Comment		
	Pass & Ongoing	1
Enter Reviewer Comment		
	Pass & Ongoing	1
Enter Reviewer Comment		
PDI 90– Composite of all measures +/-	Pass & Ongoing	1
Enter Reviewer Comment		
Percent of eligible providers with participating agreements with RHIOs, meeting Meaningful Use criteria and able to participate in bidirectional exchange	Pass & Ongoing	1
Enter Reviewer Comment		
	Pass & Ongoing	1
Enter Reviewer Comment		



	Save & Return Achievement Value (AV) Scorecard DY3,Q4 January 1, 2018 Bronx Partners for	- March 31, 2018 (Payme Healthy Communities - P	
	Percent of total Medicaid provider reimbursement received through sub-capitation or other forms of non-FFS reimbursement		1
_			1
			1
			1
			0.5
			0.5
			0.5
	Domain 2 Pay for Performance Project 2.a.iii		
	Adult Access to Preventive or Ambulatory Care - 20 to 44 years		0

Adult Access to Preventive or Ambulatory Care - 45 to 64 years	Fail	0
Enter Reviewer Comment		
	Fail	0
Enter Reviewer Comment		
	Pass & Ongoing	1
Enter Reviewer Comment		
	Fail	0
Enter Reviewer Comment		
	Fail	0
Enter Reviewer Comment		
	Fail	0
Enter Reviewer Comment		
	Fail	0
Enter Reviewer Comment		
	Pass & Ongoing	1
Enter Reviewer Comment		
	Fail	0
Enter Reviewer Comment		
	Pass & Ongoing	1
Enter Reviewer Comment		
	Fail	0
Enter Reviewer Comment		
	Fail	0
Enter Reviewer Comment		
	Fail	0
Enter Reviewer Comment		
Total		3.00



Save & Return

Print

Achievement Value (AV) Scorecard DY3,Q4 January 1, 2018 - March 31, 2018 (Payment Quarter)

Bronx Partners for Healthy Communities - Project 2.b.iii

Project Snapshot

Payment Snapshot	
DY3, Q4 Payment Available	\$ 4,101,661
DY3, Q4 Payment Earned	\$ 2,392,636

	2.b.iii Scoresheet								
Domain	Component	Review Status	AVs Available	Net AVs Awarded	Percentage AV	Domain Funding % (DY3)	Domain Funding % (DY3, Q4)	Payment Available (\$)	Net Payment Earned (\$)
	Domain 1 Organizational	Complete	5.00	5.00	100%	40% 27%		1,093,776	1,093,776
Domain 1	Project Implementation Speed	N/A	0.00	0.00	0%		27%		
	Patient Engagement Speed	Complete	1.00	1.00	100%				
	Domain 1 Subtotal			6.00	100%	40%	27%	1,093,776	1,093,776
Domain 2	Domain 2 Pay for Reporting (P4R)	Complete	15.00	15.00	100%	10%	7%	273,444	273,444
	Domain 2 Pay for Performance (P4P)	Complete	8.00	3.00	38%	50%	67%	2,734,441	1,025,415
	Domain 2 Subtotal		23.00	18.00	78%	60%	73%	3,007,885	1,298,859
Total Complete		29.00	24.00	83%	100%	100%	4,101,661	2,392,636	

Total Project 2.b.iii AVs Awarded: 24 out of 29

Hide Reviewer Comments

	Domain 1 Project Milestones Project 2.b.iii							
AV Driving	Project Requirement and Metric/Deliverable	Required Due Date	Committed Due Date	Milestone Status	Reviewer Status	AVs Awarded		
	Module 1 - Major risks to implementation and mitigation strategies	Ongoing	N/A	In Process	Pass & Ongoing	N/A		
	Enter Reviewer Comment							



Save & Return Print

	Module 2 - Project Implementation Speed	Ongoing	N/A	In Process	Pass & Ongoing	0.00
	Enter Reviewer Comment					
					Pass & Ongoing	1
Enter Reviewer Comment						
Total					1.00	

Domain 1 Project Prescribed Milestones - Project 2.b.iii							
AV Driving	Project Requirement and Metric/Deliverable	Required Due Date	Committed Due Date	Milestone Status	Reviewer Status	AVs Awarded	
	1. Establish ED care triage program for at-risk populations			In Process	Pass & Ongoing	N/A	
	Enter Revie	wer Commer	nt				
	 Participating EDs will establish partnerships to community primary care providers with an emphasis on those that are PCMHs and have open access scheduling. Achieve NCQA 2014 Level 3 Medical Home standards or NYS Advanced Primary Care Model standards by the end of DSRIP Year 3. Develop process and procedures to establish connectivity between the emergency department and community primary care providers. 			In Process	Pass & Ongoing	N/A	
	Enter Reviewer Comment						



Print						
3. For patients presenting with minor illnesses who do not have a						
primary care provider:						
a. Patient navigators will assist the presenting patient to receive an						
immediate appointment with a primary care provider, after required						
medical screening examination, to validate a non-emergency need.			In Process	ompleted	N/A	
b. Patient navigator will assist the patient with identifying and accessing						
needed community support resources.						
c. Patient navigator will assist the member in receiving a timely						
appointment with that provider's office (for patients with a primary care						
Enter Reviewer Comment						
4. Established protocols allowing ED and first responders - under						
supervision of the ED practitioners - to transport patients with non-acute	2/24/2047	2/24/2047	C - t		N1 /A	
disorders to alternate care sites including the PCMH to receive more	3/31/2017	3/31/2017	Completed	ompleted	N/A	
appropriate level of care. (This requirement is optional.)						
					N/A	
					N/A	

	Domain 2 Pay for Reporting Project 2.b.iii					
AV Driving	Measure	Reviewer Status	AVs Awarded			
	Adult Access to Preventive or Ambulatory Care - 20 to 44 years		0.3333333			
	Enter Reviewer Comment					



Save & Return Print	Achievement Value (AV) Scorecard DY3,Q4 January 1, 20 Bronx Partners	18 - March 31, 2018 (Paym for Healthy Communities -	
	Enter Reviewer Comment		
		Pass & Ongoing	0.3333333
	Enter Reviewer Comment		
		Pass & Ongoing	1
	Enter Reviewer Comment		
		Pass & Ongoing	0.25
	Enter Reviewer Comment		
		Pass & Ongoing	0.25
	Enter Reviewer Comment		
		Pass & Ongoing	0.25
	Enter Reviewer Comment		
		Pass & Ongoing	0.25
	Enter Reviewer Comment		
		Pass & Ongoing	1
	Enter Reviewer Comment		
		Pass & Ongoing	



Save & Return Achievement Value (AV) Scorecard DY3,Q4 January 1, 2018 - March 31, 2018 (Payment Quarter) Bronx Partners for Healthy Communities - Project 2.b.iii Print Enter Reviewer Comment Pass & Ongoing 1 Enter Reviewer Comment Pass & Ongoing 1 Enter Reviewer Comment PDI 90- Composite of all measures +/-Pass & Ongoing 1 Enter Reviewer Comment Percent of eligible providers with participating agreements with RHIOs, meeting Meaningful Use criteria and able Pass & Ongoing 1 to participate in bidirectional exchange Enter Reviewer Comment Pass & Ongoing 1 Enter Reviewer Comment Pass & Ongoing 1 Enter Reviewer Comment Pass & Ongoing 1 Enter Reviewer Comment Pass & Ongoing

Save & Return Print	Achievement Value (AV) Scorecard DY3,Q4 January 1, 2018 - March 31, 2018 (Payment Quarter) Bronx Partners for Healthy Communities - Project 2.b.iii
	1
	0.5
	0.5

Domain 2 Pay for Performance Project 2.b.iii					
Adult Access to Preventive or Ambulatory Care - 20 to 44 years		0			
		-			
		0			
		0			
		U			
		1			
		_			
		0			



Save & Return	Achievement Value (AV) Scorecard DY3,Q4 January		
Print	Bronx Parti	ners for Healthy Communities - P	roject 2.b.iii
	Enter Reviewer Comment		
		Fail	0
	Enter Reviewer Comment		
		Fail	0
	Enter Reviewer Comment		
		Pass & Ongoing	1
	Enter Reviewer Comment		
		Fail	0
	Enter Reviewer Comment		
		Pass & Ongoing	1
	Enter Reviewer Comment		
		Fail	0
	Enter Reviewer Comment		
		Fail	0
	Enter Reviewer Comment		
		Fail	0
	Enter Reviewer Comment		
	Total		3.00



Save & Return

Print

Achievement Value (AV) Scorecard DY3,Q4 January 1, 2018 - March 31, 2018 (Payment Quarter)

Bronx Partners for Healthy Communities - Project 2.b.iv

Project Snapshot					

Payment Snapshot	
DY3, Q4 Payment Available	\$ 4,155,608
DY3, Q4 Payment Earned	\$ 2,424,104

	2.b.iv Scoresheet								
Domain	Component	Review Status	AVs Available	Net AVs Awarded	Percentage AV	Domain Funding % (DY3)	Domain Funding % (DY3, Q4)	Payment Available (\$)	Net Payment Earned (\$)
	Domain 1 Organizational	Complete	5.00	5.00	100%	40%	27%	1,108,162	1,108,162
Domain 1	Project Implementation Speed	Complete	1.00	1.00	100%				
	Patient Engagement Speed	Complete	1.00	1.00	100%				
	Domain 1 Subtotal		7.00	7.00	100%	40%	27%	1,108,162	1,108,162
Domain 2	Domain 2 Pay for Reporting (P4R)	Complete	15.00	15.00	100%	10%	7%	277,041	277,041
Domain 2	Domain 2 Pay for Performance (P4P)	Complete	8.00	3.00	38%	50%	67%	2,770,405	1,038,902
	Domain 2 Subtotal			18.00	78%	60%	73%	3,047,446	1,315,942
	Total	Complete	30.00	25.00	83%	100%	100%	4,155,608	2,424,104

Total Project 2.b.iv AVs Awarded: 25 out of 30

Hide Reviewer Comments

	Domain 1 Project Milestones Project 2.b.iv						
AV Driving	Project Requirement and Metric/Deliverable	Required Due Date	Committed Due Date	Milestone Status	Reviewer Status	AVs Awarded	
	Module 1 - Major risks to implementation and mitigation strategies	Ongoing	N/A	In Process	Pass & Ongoing	N/A	
	Enter Reviewer Comment						



J.	Print					
	Module 2 - Project Implementation Speed	3/31/2017	3/31/2017	Completed	Pass & Complete	1.00
	Enter Revie	ewer Commer	nt			
					Pass & Ongoing	1
	Enter Revie	ewer Commen	nt			
	Total					2.00


	Domain 1 Project Prescribed M	ilestones - Pr	oject 2.b.iv				
AV Driving	Project Requirement and Metric/Deliverable	Required Due Date	Committed Due Date	Milestone Status	Reviewer Status	AVs Awarded	
	1. Develop standardized protocols for a Care Transitions Intervention Model with all participating hospitals, partnering with a home care service or other appropriate community agency.	3/31/2017	3/31/2017	Completed	Pass & Complete	N/A	
	Enter Reviewer Comment						
	2. Engage with the Medicaid Managed Care Organizations and Health Homes to develop transition of care protocols that will ensure appropriate post-discharge protocols are followed.	9/30/2017	9/30/2017	Completed	Pass & Complete	0.50	
	Enter Reviewer Comment						
	3. Ensure required social services participate in the project.	9/30/2017	9/30/2017	Completed	Pass & Complete	0.50	
Enter Reviewer Comment							
	4. Transition of care protocols will include early notification of planned discharges and the ability of the transition care manager to visit the patient in the hospital to develop the transition of care services.	3/31/2017	3/31/2017	Completed	Pass & Complete		



	Save & Return Print Achievement Value ((AV) Scorecar			3 - March 31, 2018 (Payn r Healthy Communities			
	Enter Reviewer Comment							
	5. Protocols will include care record transitions with timely updates provided to the members' providers, particularly primary care provider.	3/31/2017	3/31/2017	Completed		N/A		
						N/A		
_						N/A		
	Domain 2 Pay for Report	ing Project ?	2.b.iv					
	Adult Access to Preventive or Ambulatory Care - 20 to 44 years					0.3333333		
						0.3333333		
						0.3333333		



E	Print		
	CAHPS Measures - Care Coordination with provider up-to-date about care received from other providers	Pass & Ongoing	1
	Enter Reviewer Comment		
		Pass & Ongoing	0.25
	Enter Reviewer Comment		
		Pass & Ongoing	0.25
	Enter Reviewer Comment		
		Pass & Ongoing	0.25
	Enter Reviewer Comment		
		Pass & Ongoing	0.25
	Enter Reviewer Comment		
		Pass & Ongoing	1
	Enter Reviewer Comment		
		Pass & Ongoing	1
	Enter Reviewer Comment		
		Pass & Ongoing	1
	Enter Reviewer Comment		





E	Print		
	Medicaid spending on Primary Care and community based behavioral health care	Pass & Ongoing	1
	Enter Reviewer Comment		
	PDI 90– Composite of all measures +/-	Pass & Ongoing	1
	Enter Reviewer Comment		
	Percent of eligible providers with participating agreements with RHIOs, meeting Meaningful Use criteria and able to participate in bidirectional exchange	Pass & Ongoing	1
	Enter Reviewer Comment		
		Pass & Ongoing	1
	Enter Reviewer Comment		
		Pass & Ongoing	1
	Enter Reviewer Comment		
		Pass & Ongoing	1
	Enter Reviewer Comment		
		Pass & Ongoing	1
	Enter Reviewer Comment		
		Pass & Ongoing	1
	Enter Reviewer Comment		



Save & Return Achievement Value (AV) Scorecard DY3,Q4 January 1, 2018 - March 31, 2018 (Payment Bronx Partners for Healthy Communities - Proj			
Primary Care - Length of Relationship - Q3	Pass & Ongoing	0.5	
Enter Reviewer Comment			
	Pass & Ongoing	0.5	
Enter Reviewer Comment			
Total		15.00	

	Domain 2 Pay for Performance Project 2.b.iv		
AV Driving	Measure	Reviewer Status	AVS
		Fail	
	Enter Reviewer Comment		
		Fail	
	Enter Reviewer Comment		
		Fail	
	Enter Reviewer Comment		
		Pass & Ongoing	
	Enter Reviewer Comment		
		Fail	
	Enter Reviewer Comment		
		Fail	
	Enter Reviewer Comment		
		Fail	
	Enter Reviewer Comment		
		Fail	
	Enter Reviewer Comment		
		Pass & Ongoing	



	Save & Return Achiev	ement Value (AV) Scorecard DY3,0	-	· -	-
<u></u>	Print		Bronx Partners for F	lealthy Communities - P	roject 2.b.iv
		Enter Reviewer Comment			
				Fail	0
		Enter Reviewer Comment			
				Pass & Ongoing	1
		Enter Reviewer Comment			
				Fail	0
		Enter Reviewer Comment			
				Fail	0
		Enter Reviewer Comment			
				Fail	0
		Enter Reviewer Comment			
		Total			3.00



Print

Achievement Value (AV) Scorecard DY3,Q4 January 1, 2018 - March 31, 2018 (Payment Quarter)

Bronx Partners for Healthy Communities - Project 3.a.i

	Project Snapshot					
Project Domain	Clinical Improvement Projects (Domain 3)					
Project ID 3.a.i						
Project Title	Integration of primary care and behavioral health services					

Payment Snapshot	
DY3, Q4 Payment Available	\$ 2,494,644
DY3, Q4 Payment Earned	\$ 2,040,262

	3.a.i Scoresheet											
Domain	Component	Review Status	AVs Available	Net AVs Awarded	Percentage AV	Domain Funding % (DY3)	Domain Funding % (DY3, Q4)	Payment Available (\$)	Net Payment Earned (\$)			
	Domain 1 Organizational	Complete	5.00	5.00	100%	40%						
Domain 1	Project Implementation Speed	Complete	1.00	0.00	0%		40%	997,858	855,306			
	Patient Engagement Speed	Complete	1.00	1.00	100%							
	Domain 1 Subtotal		7.00	6.00	86%	40%	40%	997,858	855,306			
Domain 3	Domain 3 Pay for Reporting (P4R)	Complete	2.00	2.00	100%	10%	10%	249,464	249,464			
Domain 5	Domain 3 Pay for Performance	Complete	8.00	6.00	75%	50%	50%	1,247,322	935,491			
	Domain 3 Subtotal			8.00	80%	60%	60%	1,496,786	1,184,956			
Total Complete		17.00	14.00	82%	100%	100%	2,494,644	2,040,262				

Total Project 3.a.i AVs Awarded: 14 out of 17

Hide Reviewer Comments

	Domain 1 Project Milestones Project 3.a.i							
AV Driving	Project Requirement and Metric/Deliverable	Required Due Date	Committed Due Date	Milestone Status	Reviewer Status	AVs Awarded		
	Module 1 - Major risks to implementation and mitigation strategies	Ongoing	N/A	In Process	Pass & Ongoing	N/A		
	Enter Revie							



Print

	Module 2 - Project Implementation Speed	Ongoing	N/A	In Process	Pass & Ongoing	0.00		
	Enter Reviewer Comment							
	Module 3 - Patient Engagement Speed	Ongoing	N/A	In Process	Pass & Ongoing	1		
	Enter Reviewer Comment							
Total						1		

Domain 1 Project Prescribed Milestones - Project 3.a.i Models 1, 2 and 3								
☑ 3.a.i Model 1 ☑ 3.a.i Model 2 ☑ 3.a.i Model 3								
Model	AV Driving	Project Requirement and Metric/Deliverable	Required Due Date	Committed Due Date	Milestone Status	Reviewer Status	AVs Awarded	
	•	 Co-locate behavioral health services at primary care practice sites. All participating primary care practices must meet 2014 NCQA level 3 PCMH or Advance Primary Care Model standards by DY 3. 	3/31/2018	3/31/2018	Completed	Fail	0	
		Enter Reviewer Comment						
	•	Develop collaborative evidence-based standards of care including medication management and care engagement process.	3/31/2017	3/31/2017	Completed	Pass & Complete	N/A	
3.a.i Model 1		Enter Reviewer Comment						
		3. Conduct preventive care screenings, including behavioral health screenings (PHQ-2 or 9 for those screening positive, SBIRT) implemented for all patients to identify unmet needs.			In Process	Pass & Ongoing	N/A	
		Ent	ter Reviewer	Comment				



E de e	Print				•	•	•	
		4. Use EHRs or other technical platforms to track all patients engaged in this project.	3/31/2017	3/31/2017	Completed	Pass & Complete	N/A	
		En	Enter Reviewer Comment					
						Fail	0	
		En	ter Reviewer	Comment				
		6. Develop collaborative evidence-based standards of care including medication management and care engagement process.	3/31/2017	3/31/2017	Completed	Pass & Complete	N/A	
		En	ter Reviewer	Comment				
3.a.i Model 2		7. Conduct preventive care screenings, including behavioral health screenings (PHQ-2 or 9 for those screening positive, SBIRT) implemented for all patients to identify unmet needs.			In Process	Pass & Ongoing	N/A	
		En	ter Reviewer	Comment				
						Pass & Complete	N/A	
		En	ter Reviewer	Comment	·			
		9. Implement IMPACT Model at Primary Care Sites.			In Process	Pass & Ongoing	N/A	
		En	ter Reviewer	Comment				
	•	10. Utilize IMPACT Model collaborative care standards, including developing coordinated evidence-based care standards and policies and procedures for care engagement.	3/31/2017	3/31/2017	Completed	Pass & Complete		



Sa	ave & Returr		Achievement Value	(AV) Scorecar			- March 31, 2018 (Paym or Healthy Communities	
	Print				2.0.		or meaning communities	
		11. Employ a trained Depression requirements of the IMPACT me		3/31/2017	3/31/2017	Completed		N/A
								N/A
								0
								N/A
								N/A
			Domain 3 Pay fo	r Reporting				
			,					
Fo	llow-up care	for Children Prescribed ADHD	Medications - Continuation	Phase				0.5



Save & Return Achievement Value (AV) Scorecard DY3,Q4 January 1, 2018 - March 31, 2018 (Payment Quarter) Bronx Partners for Healthy Communities - Project 3.a.i Print Follow-up care for Children Prescribed ADHD Medications - Initiation Phase 0.5 1 **Domain 3 Pay for Performance** Adherence to Antipsychotic Medications for People with Schizophrenia 1 0 0 1 0 1 0.5 0.5 0.5



Save & Return	Achievement Value (AV) Scorecard DY3,Q4 January 1, 2018	- March 31, 2018 (Payme	nt Quarter)			
Print	Bronx Partners for Healthy Communitie					
Initiation of Alcohol and Oth	ner Drug Dependence Treatment (1 visit within 14 days)		0.5			
	DAD 14 DV3 O 4					

	Total		6.00
	P4P Measure DY3Q4		
		Pass & Ongoing	1
	P4P Measure DY3Q4		
	Initiation of Alcohol and Other Drug Dependence Treatment (1 visit within 14 days)		0.5



Print

Achievement Value (AV) Scorecard DY3,Q4 January 1, 2018 - March 31, 2018 (Payment Quarter)

Bronx Partners for Healthy Communities - Project 3.b.i

Project Snapshot						
Project Domain	Clinical Improvement Projects (Domain 3)					
Project ID	3.b.i					
Project Title	Evidence-based strategies for disease management in high risk/affected populations. (adult only)					

Payment Snapshot	
DY3, Q4 Payment Available	\$ 1,878,971
DY3, Q4 Payment Earned	\$ 1,878,971

Domain	Component	Review Status	AVs Available	Net AVs Awarded	Percentage AV	Domain Funding % (DY3)	Domain Funding % (DY3, Q4)	Payment Available (\$)	Net Payment Earned (\$)		
	Domain 1 Organizational	Complete	5.00	5.00	100%	40%					
Domain 1	Project Implementation Speed	Complete	1.00	1.00	100%		40%	751,589	751,589		
	Patient Engagement Speed	Complete	1.00	1.00	100%						
	Domain 1 Subtotal		7.00	7.00	100%	40%	40%	751,589	751,589		
Domain 3	Domain 3 Pay for Reporting (P4R)	Complete	8.00	8.00	100%	10%	60%	1,127,383	1,127,383		
Domain 5	Domain 3 Pay for Performance (P4P)	Complete	0.00	0.00	N/A	50%	0%	-	-		
	Domain 3 Subtotal		8.00	8.00	100%	60%	60%	1,127,383	1,127,383		
Total Complete		15.00	15.00	100%	100%	100%	1,878,971	1,878,971			

Total Project 3.b.i AVs Awarded: 15 out of 15

Hide Reviewer Comments

	Domain 1 Project Milestones Project 3.b.i							
AV Driving	iving Project Requirement and Metric/Deliverable		Committed Due Date	Milestone Status	Reviewer Status	AVs Awarded		
	Module 1 - Major risks to implementation and mitigation strategies	Ongoing	N/A	In Process	Pass & Ongoing	N/A		
	Enter Reviewer Comment							



Save & Return

E	Print					
	Module 2 - Project Implementation Speed	Ongoing	N/A	In Process	Pass & Ongoing	1.00
	Enter Reviewer Comment					
					Pass & Ongoing	1
	Enter Reviewer Comment					
	Total					2.00

	Domain 1 Project Prescribed M	lilestones - P	roject 3.b.i			
AV Driving	Project Requirement and Metric/Deliverable	Required Due Date	Committed Due Date	Milestone Status	Reviewer Status	AVs Awarded
	1. Implement program to improve management of cardiovascular disease using evidence-based strategies in the ambulatory and community care setting.	3/31/2018	3/31/2018	Completed	Pass & Complete	0.10
	Enter Revie	wer Commer	nt			
	2. Ensure that all PPS safety net providers are actively connected to EHR systems with local health information exchange/RHIO/SHIN-NY and share health information among clinical partners, including direct exchange (secure messaging), alerts and patient record look up, by the end of DY 3.	3/31/2018	3/31/2018	Completed	Pass & Complete	0.10
	Enter Reviewer Comment					
	3. Ensure that EHR systems used by participating safety net providers meet Meaningful Use and PCMH Level 3 standards and/or APCM by the end of Demonstration Year 3.	3/31/2018	3/31/2018	Completed	Pass & Complete	0.10
	Enter Revie					
		Pass & Complete				



	Print							
	Enter Revie	wer Commer	nt					
	5. Use the EHR to prompt providers to complete the 5 A's of tobacco control (Ask, Assess, Advise, Assist, and Arrange).	3/31/2018	3/31/2018	Completed	Pass & Complete	0.10		
	Enter Revie	wer Commer	nt					
	6. Adopt and follow standardized treatment protocols for hypertension and elevated cholesterol.	3/31/2017	3/31/2017	Completed	Pass & Complete	N/A		
	Enter Revie	wer Commer	nt					
•	7. Develop care coordination teams including use of nursing staff, pharmacists, dieticians and community health workers to address lifestyle changes, medication adherence, health literacy issues, and patient self-efficacy and confidence in self-management.	3/31/2017	3/31/2017	Completed	Pass & Complete	N/A		
	Enter Revie	wer Commer	nt					
	8. Provide opportunities for follow-up blood pressure checks without a copayment or advanced appointment.	3/31/2018	3/31/2018	Completed	Pass & Complete	0.10		
	Enter Revie	wer Commer	nt					
	9. Ensure that all staff involved in measuring and recording blood pressure are using correct measurement techniques and equipment.	3/31/2017	3/31/2017	Completed	Pass & Complete	N/A		
	Enter Revie	wer Commer	nt					
	10. Identify patients who have repeated elevated blood pressure readings in the medical record but do not have a diagnosis of hypertension and schedule them for a hypertension visit.	3/31/2018	3/31/2018	Completed	Pass & Complete	0.10		
	Enter Revie	wer Commer	nt					
					Pass & Complete			



Print

Print						
Enter Revie	wer Commer	nt				
12. Document patient driven self-management goals in the medical record and review with patients at each visit.	3/31/2018	3/31/2018	Completed	Pass & Complete	0.10	
Enter Revie	wer Commer	nt				
13. Follow up with referrals to community based programs to document participation and behavioral and health status changes.	3/31/2018	3/31/2018	Completed	Pass & Complete	0.10	
Enter Revie	wer Commer	it				
14. Develop and implement protocols for home blood pressure monitoring with follow up support.	3/31/2017	3/31/2017	Completed	Pass & Complete	N/A	
Enter Revie	wer Commer	nt				
15. Generate lists of patients with hypertension who have not had a recent visit and schedule a follow up visit.	3/31/2017	3/31/2017	Completed	Pass & Complete	N/A	
Enter Reviewer Comment						
16. Facilitate referrals to NYS Smoker's Quitline.	3/31/2017	3/31/2017	Completed	Pass & Complete	N/A	
Enter Reviewer Comment						
17. Perform additional actions including "hot spotting" strategies in high risk neighborhoods, linkages to Health Homes for the highest risk	3/31/2018	3/31/2018	Completed	Pass & Complete	0.10	
Enter Revie	wer Commer	nt				
18. Adopt strategies from the Million Hearts Campaign.	3/31/2017	3/31/2017	Completed	Pass & Complete	N/A	
Enter Revie	wer Commer	nt				
19. Form agreements with the Medicaid Managed Care organizations serving the affected population to coordinate services under this project.	3/31/2018	3/31/2018	Completed	Pass & Complete		



Save & Return	Achievement Value (AV) Scorecard DY3,Q4 January 1, 2018 - March 31, 2018 (Payme Bronx Partners for Healthy Communities - I	
Print		
		N/A
	Domain 3 Pay for Performance and Pay for Reporting	
Aspirin Use		0.5
		0.5
		1
		1
		1



New York State Department of Health Delivery System Reform Incentive Payment (DSRIP) Program

Print	·	-
Medical Assistance with Smoking and Tobacco Use Cessation - Advised to Quit	Pass & Ongoing	0.3333333
P4R Measure DY3Q4		
	Pass & Ongoing	0.3333333
P4R Measure DY3Q4		
	Pass & Ongoing	0.3333333
P4R Measure DY3Q4		
	Pass & Ongoing	0.5
P4R Measure DY3Q4		
	Pass & Ongoing	0.5
P4R Measure DY3Q4		
	Pass & Ongoing	1
P4R Measure in DY3Q4		
	Pass & Ongoing	1
P4R Measure DY3Q4		
Total		8.00



Print

Achievement Value (AV) Scorecard DY3,Q4 January 1, 2018 - March 31, 2018 (Payment Quarter)

Bronx Partners for Healthy Communities - Project 3.c.i

Project Snapshot					
Project Domain Clinical Improvement Projects (Domain 3)					
Project ID	3.c.i				
Project Title	Evidence-based strategies for disease management in high risk/affected populations. (adult only)				

Payment Snapshot	
DY3, Q4 Payment Available	\$ 1,976,043
DY3, Q4 Payment Earned	\$ 1,976,043

	3.c.i Scoresheet								
Domain	Component	Review Status	AVs Available	Net AVs Awarded	Percentage AV	Domain Funding % (DY3)	Domain Funding % (DY3, Q4)	Payment Available (\$)	Net Payment Earned (\$)
	Domain 1 Organizational	Complete	5.00	5.00	100%	40%		790,417	
Domain 1	Project Implementation Speed	Complete	1.00	1.00	100%		40%		790,417
	Patient Engagement Speed	Complete	1.00	1.00	100%				
	Domain 1 Subtotal		7.00	7.00	100%	40%	40%	790,417	790,417
Domain 3	Domain 3 Pay for Reporting (P4R)	Complete	6.00	6.00	100%	10%	60%	1,185,626	1,185,626
Domain 5	Domain 3 Pay for Performance (P4P)		0.00	0.00	N/A	50%	0%	-	-
	Domain 2 Subtotal		6.00	6.00	100%	60%	60%	1,185,626	1,185,626
	Total	Complete	13.00	13.00	100%	100%	100%	1,976,043	1,976,043

Total Project 3.c.i AVs Awarded: 13 out of 13

Hide Reviewer Comments

	Domain 1 Project Milestones Project 3.c.i						
AV Driving Project Requirement and Metric/Deliverable		Required Due Date	Committed Due Date	Milestone Status	Reviewer Status	AVs Awarded	
	Module 1 - Major risks to implementation and mitigation strategies	Ongoing	N/A	In Process	Pass & Ongoing	N/A	
Enter Reviewer Comment							



Print

Module 2 - Project Implementation Speed	Ongoing	N/A	In Process	Pass & Ongoing	1.00	
Enter Reviewer Comment						
Module 3 - Patient Engagement Speed	Ongoing	N/A	In Process	Pass & Ongoing	1	
Enter Reviewer Comment						
Total					2.00	

	Domain 1 Project Prescribed Milestones - P	roject 3.c.i					
AV Driving	Project Requirement and Metric/Deliverable	Committed Due Date	Milestone Status	Reviewer Status	AVs Awarded		
	1. Implement evidence-based best practices for disease management, specific to diabetes, in community and ambulatory care settings.	3/31/2018	Completed	Pass & Complete	0.33		
	Enter Reviewer Comment						
	2. Engage at least 80% of primary care providers within the PPS in the implementation of disease management evidence-based best practices.	3/31/2017	Completed	Pass & Complete	N/A		
	Enter Reviewer Comment						
•	3. Develop care coordination teams (including diabetes educators, nursing staff, behavioral health providers, pharmacy, community health workers, and Health Home care managers) to improve health literacy, patient self-efficacy, and patient self-management.	3/31/2017	Completed	Pass & Complete	N/A		
	Enter Reviewer Comment						
	4. Develop "hot spotting" strategies, in concert with Health Homes, to implement programs such as the Stanford Model for chronic diseases in high risk neighborhoods.	3/31/2017	Completed	Pass & Complete	N/A		
	Enter Reviewer Comment						



Print

5. Ensure coordination with the Medicaid Managed Care organizations serving the target population.	3/31/2018	Completed	Pass & Complete	0.33	
Enter Reviewer Comment					
6. Use EHRs or other technical platforms to track all patients engaged in this project.	3/31/2017	Completed	Pass & Complete	N/A	
Enter Reviewer Comment					
7. Meet Meaningful Use and PCMH Level 3 standards and/or APCM by the end of Demonstration Year 3 for EHR systems used by participating safety net providers.	3/31/2018	Completed	Pass & Complete	0.33	
Enter Reviewer Comment					
Total				1.00	

	Domain 3 Pay for Performance and Pay for Reporting					
AV Driving	Measure	Reviewer Status	AVs Awarded			
	Comprehensive Diabetes Care: Hemoglobin A1c (HbA1c) Poor Control (>9.0%) ±	Pass & Ongoing	1			
	P4R Measure in DY3Q4					
	Comprehensive Diabetes screening – All Four Tests (HbA1c, lipid profile, dilated eye exam, nephropathy monitor)	Pass & Ongoing	1			
	P4R Measure in DY3Q4					
	Flu Shots for Adults Ages 18 – 64	Pass & Ongoing	1			
	P4R Measure in DY3Q4					
	Health Literacy (QHL13, 14, and 16)	Pass & Ongoing	1			



P.	Print		
	P4R Measure in DY3Q4		
	Medical Assistance with Smoking and Tobacco Use Cessation - Advised to Quit	Pass & Ongoing	0.3333333
	P4R Measure in DY3Q4		
	Medical Assistance with Smoking and Tobacco Use Cessation - Discussed Cessation Medication	Pass & Ongoing	0.3333333
	P4R Measure in DY3Q4		
	Medical Assistance with Smoking and Tobacco Use Cessation - Discussed Cessation Strategies	Pass & Ongoing	0.3333333
	P4R Measure in DY3Q4		
	Prevention Quality Indicator # 1 (DM Short term complication) ±	Pass & Ongoing	1
	P4R Measure in DY3Q4		
	Total		6.00



Save & Return

Print

Achievement Value (AV) Scorecard DY3,Q4 January 1, 2018 - March 31, 2018 (Payment Quarter)

Bronx Partners for Healthy Communities - Project 3.d.ii

Payment Snapshot	
DY3, Q4 Payment Available	\$ 2,018,626
DY3, Q4 Payment Earned	\$ 1,379,395

	3.d.ii Scoresheet								
Domain	Component	Review Status	AVs Available	Net AVs Awarded	Percentage AV	Domain Funding % (DY3)	Domain Funding % (DY3, Q4)	Payment Available (\$)	Net Payment Earned (\$)
	Domain 1 Organizational	Complete	5.00	5.00	100%	40%	40%		
Domain 1	Project Implementation Speed	N/A	0.00	0.00	0%			807,451	672,875
	Patient Engagement Speed	Complete	1.00	0.00	0%				
	Domain 1 Subtotal		6.00	5.00	83%	40%	40%	807,451	672,875
Domain 3	Domain 3 Pay for Reporting (P4R)	Complete	4.00	4.00	100%	10%	10%	201,863	201,863
Domain 5	Domain 3 Pay for Performance (P4P)		2.00	1.00	50%	50%	50%	1,009,313	504,657
	Domain 2 Subtotal			5.00	83%	60%	60%	1,211,176	706,519
	Total	Complete	12.00	10.00	83%	100%	100%	2,018,626	1,379,395

Total Project 3.d.ii AVs Awarded: 10 out of 12

Hide Reviewer Comments

	Domain 1 Project Milestones Project 3.d.ii								
AV Driving	Project Requirement and Metric/Deliverable	Required Due Date	Committed Due Date	Milestone Status	Reviewer Status	AVs Awarded			
	Module 1 - Major risks to implementation and mitigation strategies	Ongoing	N/A	In Process	Pass & Ongoing	N/A			
	Enter Reviewer Comment								



Save & Return

	Print					
	Module 2 - Project Implementation Speed	3/31/2017	3/31/2017	Completed	Pass & Ongoing	0.00
					Fail	0
	Enter Reviewer Comment					
Total						0.00

	Domain 1 Project Prescribed M	lilestones - P	roject 3.d.ii					
AV Driving	Project Requirement and Metric/Deliverable	Required Due Date	Committed Due Date	Milestone Status	Reviewer Status	AVs Awarded		
	Expand asthma home-based self-management program to include							
	home environmental trigger reduction, self-monitoring, medication use,	9/30/2017	9/30/2017	Completed	Pass & Complete	N/A		
	and medical follow-up.							
Enter Reviewer Comment								
	2. Establish procedures to provide, coordinate, or link the client to							
	resources for evidence-based trigger reduction interventions.	3/31/2017	3/31/2017	Completed	Pass & Complete	N/A		
	Specifically, change the patient's indoor environment to reduce exposure							
	Enter Reviewer Comment							
					Pass & Complete	N/A		
	Enter Revie							



E	Print		Bron	x Partners fo	r Healthy Communities - I	Project 3.d.ii		
•	4. Implement training and asthma self-management education services, including basic facts about asthma, proper medication use, identification and avoidance of environmental exposures that worsen asthma, self-monitoring of asthma symptoms and asthma control, and using written asthma action plans.	3/31/2017	3/31/2017	Completed	Pass & Complete	N/A		
	5. Ensure coordinated care for asthma patients includes social services	9/30/2017	9/30/2017	Completed	Pass & Complete	N/A		
	and support. Enter Reviewer Comment							
	6. Implement periodic follow-up services, particularly after ED or hospital visit occurs, to provide patients with root cause analysis of what happened and how to avoid future events.	3/31/2017	3/31/2017	Completed	Pass & Complete	N/A		
	Enter Reviewer Comment							
	7. Ensure communication, coordination, and continuity of care with Medicaid Managed Care plans, Health Home care managers, primary care providers, and specialty providers.	9/30/2017	9/30/2017	Completed		N/A		
						N/A		

	Domain 3 Pay for Performance and Pay for Reporting						
AV Dri	ng Measure	Reviewer Status	AVs Awarded				
	Asthma Medication Ratio (5 – 64 Years)						



Save & Return	Achievement Value (AV) Scorecard DY3,Q4 January 1, 2018 - March 31, 2018 (Paymen Bronx Partners for Healthy Communities - Pr	
Print		
		0.5
		0.5
		0.5
		1
		1
		1
Do	omain 3 Pay for Performance and Pay for Reporting	
Asthma Medication Ratio (5 – 64 Years)		0
		0.5
		0.5



Print

Achievement Value (AV) Scorecard DY3,Q4 January 1, 2018 - March 31, 2018 (Payment Quarter)

Bronx Partners for Healthy Communities - Project 4.a.iii

Project Snapshot							
Project Domain	Domain 4: Population-wide Projects: New York's						
Project ID	4.a.iii						
Project Title	Strengthen Mental Health and Substance Abuse Infrastructure Across Systems						

Payment Snapshot	
DY3, Q4 Payment Available	\$ 1,426,873
DY3, Q4 Payment Earned	\$ 1,426,873

		heet							
Domain	Component	Review Status	AVs Available	Net AVs Awarded	Percentage AV	Domain Funding % (DY3)	Domain Funding % (DY3, Q4)	Payment Available (\$)	Net Payment Earned (\$)
	Domain 1 Organizational	Complete	5.00	5.00	100%	40%	40%		
Domain 1	Project Implementation Speed	N/A	0.00	0.00	0%			570,749	570,749
	Patient Engagement Speed	N/A	0.00	0.00	0%				
	Domain 1 Subtotal		5.00	5.00	100%	40%	40%	570,749	570,749
Domain 4	Domain 4 Pay for Reporting (P4R)	Complete	11.00	11.00	100%	60%	60%	856,124	856,124
Domain 4	Domain 4 Pay for Performance (P4P)	N/A	N/A	N/A	N/A	0%	0%	-	-
	Domain 4 Subtotal			11.00	100%	60%	60%	856,124	856,124
	Total	Complete	16.00	16.00	100%	100%	100%	1,426,873	1,426,873

Total Project 4.a.iii AVs Awarded: 16 out of 16

Hide Reviewer Comments

	Domain 4 Pay for Performance and Pay for Reporting - Project 4.a.iii (all Milestones are P4R in DY2)							
AV Driving	Measure	Reviewer Status	AVs Awarded					
	Age-adjusted preventable hospitalizations rate per 10,000 - Aged 18+ years – Ratio of Hispanics to White non-Hispanics	Pass & Ongoing	1					
	Enter Reviewer Comment							



Save & Return

<u> </u>	Print	,	•
	Age-adjusted suicide death rate per 100,000	Pass & Ongoing	1
	Enter Reviewer Comment		
		Pass & Ongoing	1
	Enter Reviewer Comment		
		Pass & Ongoing	1
	Enter Reviewer Comment		
		Pass & Ongoing	1
	Enter Reviewer Comment		
		Pass & Ongoing	1
	Enter Reviewer Comment		
		Pass & Ongoing	1
	Enter Reviewer Comment		
		Pass & Ongoing	1
	Enter Reviewer Comment		
		Pass & Ongoing	1
	Enter Reviewer Comment		



Save & Return Achievement Value (AV) Scorecard DY3,Q4 January 1, 2018 - March 31, 2018 (Payment Quart Bronx Partners for Healthy Communities - Project 4.				
	Age-adjusted preventable hospitalizations rate per 10,000 - Aged 18+ years		1	
	Enter Reviewer Comment			
		Pass & Ongoing	1	
	Enter Reviewer Comment			
	Total		11.00	



Print

Achievement Value (AV) Scorecard DY3,Q4 January 1, 2018 - March 31, 2018 (Payment Quarter)

Bronx Partners for Healthy Communities - Project 4.c.ii

Project Snapshot				
Project Domain Domain 4: Population-wide Projects: New York's				
Project ID	4.c.ii			
Project Title	Increase early access to, and retention in, HIV care			

Payment Snapshot	
DY3, Q4 Payment Available	\$ 1,355,529
DY3, Q4 Payment Earned	\$ 1,355,529

	4.c.ii Scoresheet								
Domain	Component	Review Status	AVs Available	Net AVs Awarded	Percentage AV	Domain Funding % (DY3)	Domain Funding % (DY3, Q4)	Payment Available (\$)	Net Payment Earned (\$)
	Domain 1 Organizational	Complete	5.00	5.00	100%	40%	40%	542,212	
Domain 1	Project Implementation Speed	N/A	0.00	0.00	0%				542,212
	Patient Engagement Speed	N/A	0.00	0.00	0%				
	Domain 1 Subtotal		5.00	5.00	100%	40%	40%	542,212	542,212
Domain 4	Domain 4 Pay for Reporting (P4R)	Complete	11.00	11.00	100%	60%	60%	813,317	813,317
Domain 4	Domain 4 Pay for Performance (P4P)	N/A	N/A	N/A	N/A	0%	0%	-	-
	Domain 4 Subtotal			11.00	100%	60%	60%	813,317	813,317
Total Complete		16.00	16.00	100%	100%	100%	1,355,529	1,355,529	

Total Project 4.c.ii AVs Awarded: 16 out of 16

Hide Reviewer Comments

Domain 4 Pay for Performance and Pay for Reporting - Project 4.c.ii (all Milestones are P4R in DY2)					
AV Driving	Measure	Reviewer Status	AVs Awarded		
	Age-adjusted preventable hospitalizations rate per 10,000 - Aged 18+ years – Ratio of Hispanics to White non-Hispanics	Pass & Ongoing	1		
	Enter Reviewer Comment				



Print		
Newly diagnosed HIV case rate per 100,000	Pass & Ongoing	1
Enter Reviewer Comment		
	Pass & Ongoing	1
Enter Reviewer Comment		
	Pass & Ongoing	1
Enter Reviewer Comment		
	Pass & Ongoing	1
Enter Reviewer Comment		
	Pass & Ongoing	1
Enter Reviewer Comment		
	Pass & Ongoing	1
Enter Reviewer Comment		
	Pass & Ongoing	1
Enter Reviewer Comment		
	Pass & Ongoing	1
Enter Reviewer Comment		



Save & Return Achievement Value (AV) Scorecard DY3,Q4 January 1, 2018 - March 31, 2018 (Payment Quarter) Bronx Partners for Healthy Communities - Project 4.c.ii				
	Age-adjusted preventable hospitalizations rate per 10,000 - Aged 18+ years		1	
	Enter Reviewer Comment			
		Pass & Ongoing	1	
	Enter Reviewer Comment			
	Total		11.00	