

## **Medicaid EHR Incentive Program**

## **Meaningful Use Attestation Tip Sheets**

Eligible Professional

June 2017

### **Contents**

What are the deadline dates for attestation?	3
Where is the Meaningful Use Workbook?	4
Why is the Measures Tab not generating?	5
Is the Federal Information Tab all I have to complete?	.10
I am unable to complete the Measures in MEIPASS. Where do I complete the Measures and Objective information?	
Why is MEIPASS not allowing the Patient Volume Reporting Period I chose?	.13
Where can I find the Hardship Exemption?	14
What are the next steps after completing MEIPASS Attestation and sending MU Workbook email?	15
What are the next steps after you send in hard copy of MEIPASS Attestation and Meaningful Use Workbook?	16
When can I attest for 2016 payment year once the 2015 payment year is complete?	.17
Can I attest for both 2015 and 2016 payment years simultaneously?	.18
Can I send in multiple workbooks with the CMS registered email address?	.19
How do I attest in MEIPASS?	.20
Error message with CEHRT Registration ID?	.22
How do I register with CMS?	.23
What Stage (MU1 or MU2) do I enter for Stage Information on the MU Workbook?	25
Should my EHR Reporting Period be the same as my Patient Volume Reporting Period?	.26
Questions?	27



### What are the deadline dates for attestation?

2016 AIU deadline is 5/31/2017 2015 MU deadline is 6/30/2017 2016 MU deadline is 9/15/2017



## Where is the Meaningful Use Workbook?

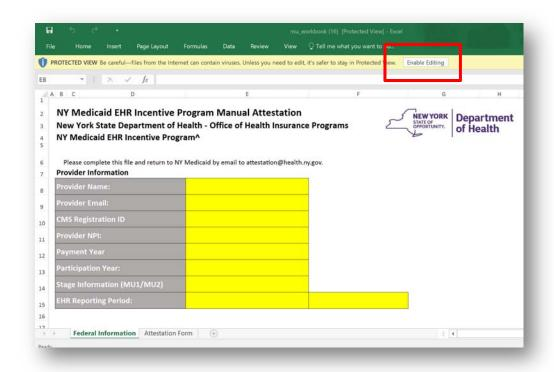
The Meaningful Use Workbook can be found on the EHR Incentive Program website at: <a href="https://health.ny.gov/health\_care/medicaid/redesign/ehr/meaningfuluseworkbook.htm">https://health.ny.gov/health\_care/medicaid/redesign/ehr/meaningfuluseworkbook.htm</a>



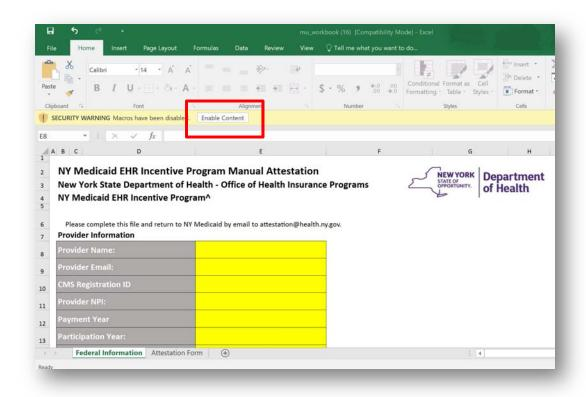
## Why is the Measures Tab not generating?

In order to populate the Measures tab please ensure that you have enabled content in the workbook. (See example 1) Also, please ensure that you utilize the drop down menus on the Payment Year, Participation Year, and Stage Information by clicking in the respective yellow box. (See example 2)

#### Example 1:

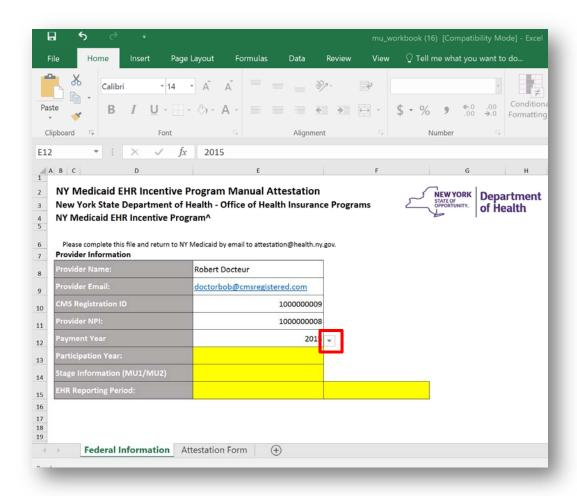


Click the Enable Editing button.

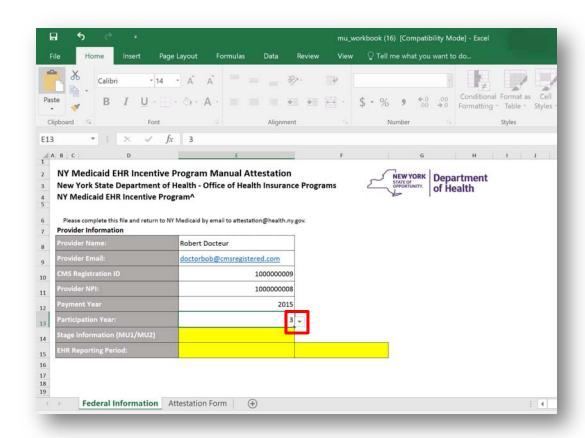


Click the Enable Content button.

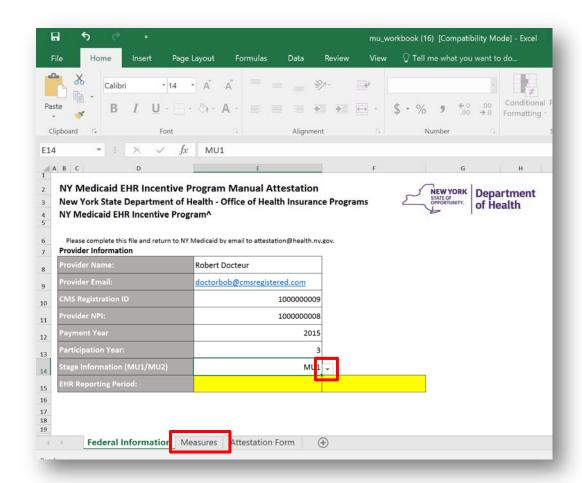
#### Example 2:









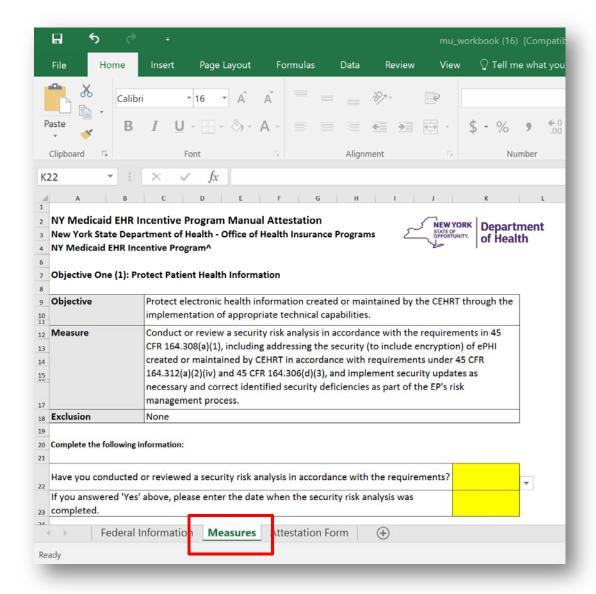




### Is the Federal Information Tab all I have to complete?

No. Please complete the Federal Information tab as well as the Measures Tab once populated. (See Example 3)

#### Example 3:





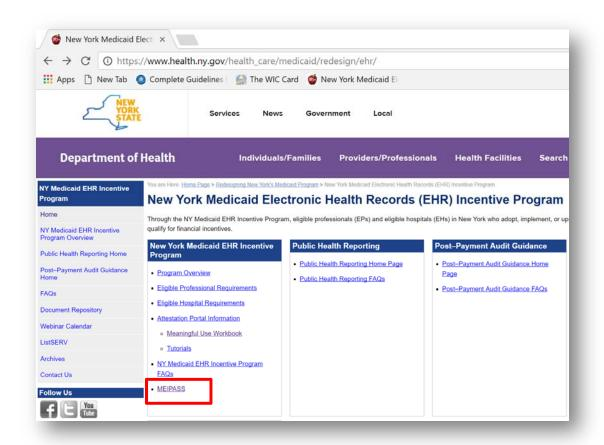
## I am unable to complete the Measures in MEIPASS. Where do I complete the Measures and Objective information?

You will not be able to complete the Measures and Objectives information in MEIPASS. You will need to visit our website at

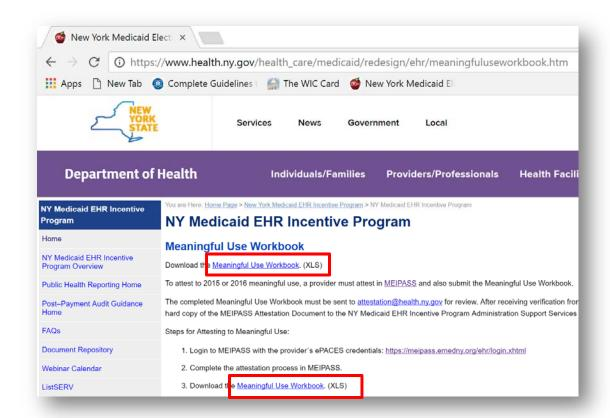
https://www.health.ny.gov/health\_care/medicaid/redesign/ehr/meaningfuluseworkbook.htm and download the Excel workbook.

Once the Federal Information tab has been completed, the Measures tab will populate. Please complete the questions in the Measures tab. (See example 4 for link to workbook.)

#### Example 4:









## Why is MEIPASS not allowing the Patient Volume Reporting Period I chose?

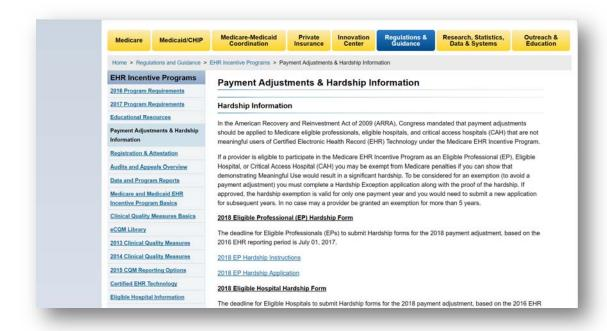
There are two options when choosing the Patient Volume Reporting Period:

- 1. You can choose to use the previous calendar year for your Patient Volume Reporting Period. For example, if you are attesting for payment year 2015 you can pick any continuous 90 day period within the 2014 calendar year.
- 2. If you choose to use the preceding 12 months from the date of attestation for your Patient Volume Reporting Period you would choose any continuous 90 day period between the dates you are attesting to 12 months back. For example, if you are attesting for payment year 2015 on 4/6/2017, you could choose any continuous 90 day period from 4/6/2016 4/6/2017.



## Where can I find the Hardship Exemption?

To complete and submit the Hardship Exemption to avoid the Medicare Payment Adjustment please visit: <a href="https://www.cms.gov/regulations-and-quidance/legislation/ehrincentiveprograms/paymentadical-hardship.html">https://www.cms.gov/regulations-and-quidance/legislation/ehrincentiveprograms/paymentadical-hardship.html</a>





## What are the next steps after completing MEIPASS Attestation and sending MU Workbook email?

After completing and emailing the Meaningful Use Workbook to us please wait for a confirmation email. Once you receive a confirmation email please print the attestation in MEIPASS, sign, and date the last page. Please, also, print the entire Meaningful Use workbook, attach it to the attestation and mail it to:

NY Medicaid EHR Incentive Program Administrative Support Service P.O. Box 809 Rensselaer, NY 12144–0809



## What are the next steps after you send in hard copy of MEIPASS Attestation and Meaningful Use Workbook?

After submitting your hard copy of the MEIPASS attestation and Meaningful Use Workbook we will review the information sent to us. There will be a confirmation email sent after we have reviewed the attestation. If we need additional information we will reach out to you.



# When can I attest for 2016 payment year once the 2015 payment year is complete?

The 2016 payment year can be submitted once the 2015 payment year is completed and processed. A confirmation email will be sent to the CMS registered email address to notify the 2016 payment year can be submitted.



## Can I attest for both 2015 and 2016 payment years simultaneously?

No. Please do separate attestations for the 2015 and 2016 payment year. The 2015 payment year attestation must be completed and processed before the submitting the 2016 payment year attestation.



## Can I send in multiple workbooks with the CMS registered email address?

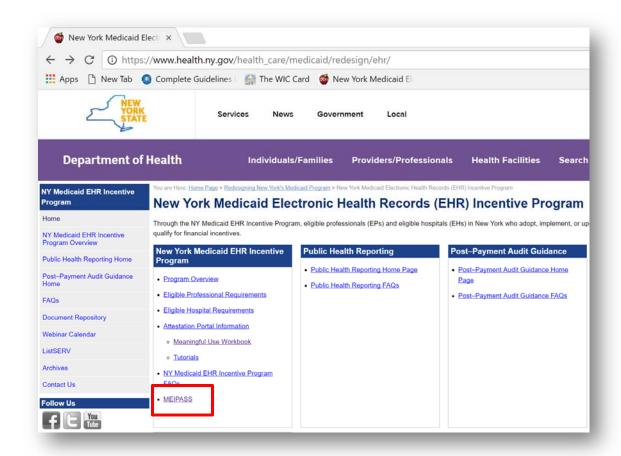
We encourage you to send separate individual workbooks via email with the CMS registered email address. However, if you are sending multiple workbooks in one email, please contact the

New York Medicaid EHR Incentive Program at 877-646-5410 Option 2.



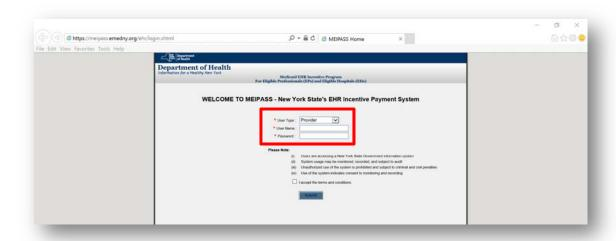
#### How do I attest in MEIPASS?

How to access MEIPASS Portal: Please visit the New York EHR Incentive Program website <a href="https://www.health.ny.gov/ehr">https://www.health.ny.gov/ehr</a>





#### Or MEIPASS Portal https://meipass.emedny.org/ehr/login.xhtml



#### **MEIPASS Portal Reminders:**

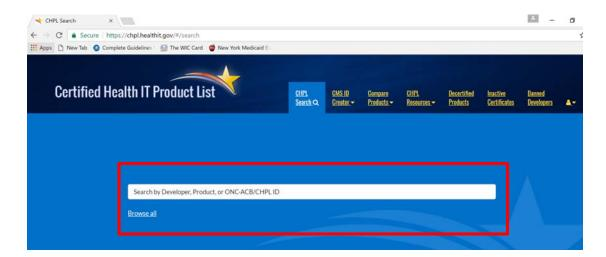
- Your ePACES login credentials are used to access MEIPASS. If there are any questions about the User Name and Password, please contact the MEIPASS Call Center at 877-646-5410 Option 1.
- If there are any updates to the CMS registered email address and physical address on MEIPASS Portal, please contact the CMS Help Desk 888-734-6433.



## **Error message with CEHRT Registration ID?**

First navigate to <a href="http://chpl.healthit.gov">http://chpl.healthit.gov</a>

Search for the CEHRT Registration ID to ensure the ID is valid. If the ID isn't valid, contact the EHR Vendor.



CMS CEHRT Qualifications: <a href="https://www.cms.gov/Regulations-and-duidance/Legislation/EHRIncentivePrograms/Certification.html">https://www.cms.gov/Regulations-and-duidance/Legislation/EHRIncentivePrograms/Certification.html</a>



### How do I register with CMS?

#### CMS Registration:

- A provider can only choose either the Medicaid EHR Incentive or the Medicare EHR
  Incentive. The choice to enroll in the Medicaid incentive is made by registering for the
  EHR Incentive on the Centers for Medicare and Medicaid Services (CMS) and selecting
  the Medicaid EHR Incentive.
- When providers register on CMS they can elect where their incentive payment will be assigned, what contact information will be provided in the MEIPASS information, and what ONC (Office of the National Coordinator) certified EHR technology the provider is electing to use.

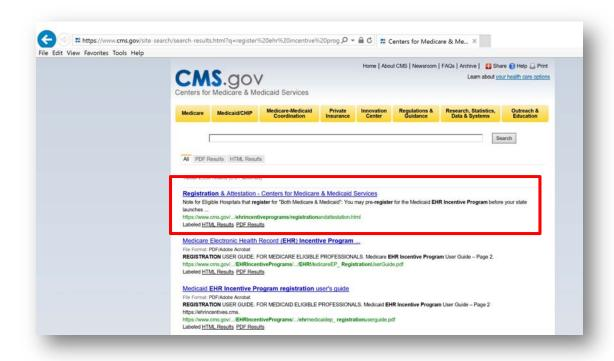
CMS Website: https://www.cms.gov/

#### Step 1:





#### Step 2:

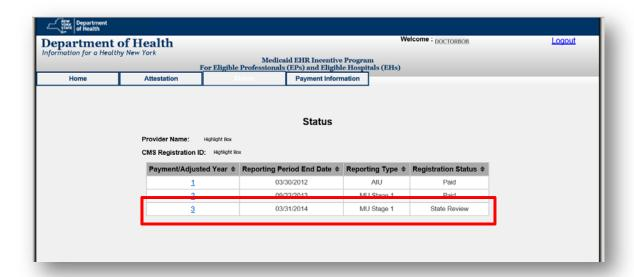


#### Step 3:



## What Stage (MU1 or MU2) do I enter for Stage Information on the MU Workbook?

To locate the Stage (MU1 or MU2) for Stage Information on MU Workbook, please log-in to the MEIPASS Portal to verify under Reporting Type.



# Should my EHR Reporting Period be the same as my Patient Volume Reporting Period?

No. The EHR Reporting Period must fall within the Payment Year. The Patient Volume Reporting can be either:

Any 90 days within the previous calendar year

OR

Any 90 days within the preceding 12 months from the date of attestation

#### Example 1:

2015 Payment Year

EHR Reporting Period: Any consecutive 90-day period in 2015 calendar year

Patient Volume Reporting Period:

Previous Calendar Year = Any 90 days within the 2014 Year

OR

Preceding 12 Months from the date of attestation (XX/XX/2016-XX-XX/2017)

#### Example 2:

2016 Payment Year

EHR Reporting Period: Any consecutive 90-day period in 2016 calendar year

Patient Volume Reporting Period:

Previous Calendar Year = Any 90 days within the 2015 Year

OR

Preceding 12 Months from the date of attestation (XX/XX/2016-XX-XX/2017)



### **Questions?**

Contact the NY Medicaid EHR Incentive Program Support Line.

Hours: Monday - Friday, 8:30am - 5:00pm Eastern Standard Time

Phone: 1-877-646-5410

- Option 1 ETIN certification, ePACES, and MEIPASS credentials
- Option 2 Program Policies, Patient Volume, Meaningful Use, and Attestation Review
- Option 3 Public Health Reporting Guidance, Registration, and Status

Visit <a href="https://health.ny.gov/ehr">https://health.ny.gov/ehr</a> for more information about the program.

