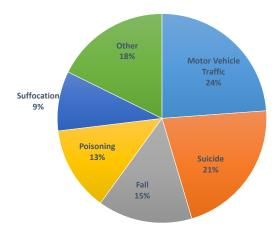
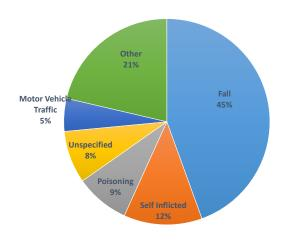
## Leading Causes of All Injury

# Deaths, Hospitalizations, and Emergency Department (ED)<sup>†</sup> Visits St. Lawrence County Residents, 2012-2014



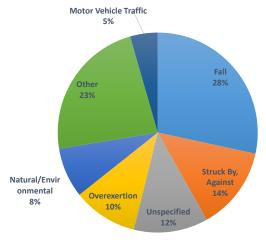
#### **Deaths**

- Motor Vehicle Traffic Injuries are the leading cause of injury related death in St. Lawrence County.
- •Annually, 10 St. Lawrence County Residents die due to traffic related injuries.
  - 7 Unspecified Persons
  - \* Occupants
  - \* Pedestrians
  - \* Bicyclists
  - 0 Motorcyclists



### Hospitalizations

- Motor Vehicle Traffic Injuries are a leading cause of injury related hospitalizations in St. Lawrence County.
- Annually, 40 St. Lawrence County Residents are hospitalized due to traffic related injuries.
  - 27 Occupants
  - 8 Motorcyclists
  - 3 Unspecified Persons
  - 2 Pedestrians
  - 0 Bicyclists



## **Emergency Department (ED)**<sup>†</sup> Visits

- Motor Vehicle Traffic Injuries are a leading cause of injury related emergency department visits in St. Lawrence County.
- Annually, 645 St. Lawrence County Residents are treated and released from an emergency department due to traffic related injuries.
  - 499 Occupants
  - 70 Unspecified Persons
  - 37 Motorcyclists
  - 23 Pedestrians
  - 8 Bicyclists

<sup>†</sup> The incidence of ED visits does not include patients that were subsequently admitted into the hospital

<sup>\*</sup>Data based on frequencies less than six not reported